1. Public Notice Rules Committee

Documents:

4-15-24 RULES.DOC

2. A-15-24

Documents:

4-15-24R.DOCX A-15-24 NCWEB.PDF

3. NCL\_COMMITTEES Rules 04.15.2024

Documents:

NCL\_COMMITTEES RULES 04.15.2024.PDF



#### PLEASE TAKE NOTICE THAT

# THE NASSAU COUNTY LEGISLATURE WILL HOLD A MEETING OF THE RULES COMMITTEE ON

**MONDAY, APRIL 15, 2024 AT 1:00 PM** 

IN

### THE PETER J. SCHMITT MEMORIAL LEGISLATIVE CHAMBER THEODORE ROOSEVELT EXECUTIVE AND LEGISLATIVE BUILDING 1550 FRANKLIN AVENUE, MINEOLA, NEW YORK 11501

As per the Nassau County Fire Marshal's Office, the Peter J. Schmitt Memorial Legislative Chamber has a maximum occupancy of 200 people.

Attendees who would like to address the Legislature must submit a slip to the Clerk's office staff. Public comment is limited to three minutes per person. At meetings of the full Legislature, public comment will be heard only during the pre-calendar public comment period and during public hearings that are on the calendar. At meetings of the Legislature's committees, there is no pre-calendar public comment period. Public comment will be heard on agenda items. Public comment on any item may be emailed to the Clerk of the Legislature at <a href="LegPublicComment@nassaucountyny.gov">LegPublicComment@nassaucountyny.gov</a> and will be made part of the formal record of this Legislative meeting.

The Nassau County Legislature is committed to making its public meetings accessible to individuals with disabilities and every reasonable accommodation will be made so that they can participate. Please contact the Office of the Clerk of the Legislature at 571-4252, or the Nassau County Office for the Physically Challenged at 227-7101 or TDD Telephone No. 227-8989 if any assistance is needed. Every Legislative meeting is streamed live on http://www.nassaucountyny.gov/agencies/Legis/index.html

MICHAEL C. PULITZER Clerk of the Legislature Nassau County, New York

DATED: APRIL 8, 2024 Mineola, NY

Scan the QR code to submit written public comment, which will be incorporated into the record of this meeting.



# NASSAU COUNTY LEGISLATURE

# 15th TERM MEETING AGENDA

# RULES COMMITTEE

APRIL 15, 2024 1:00 PM

Howard Kopel – Chairman
Thomas McKevitt – Vice Chairman
John Ferretti
James Kennedy
Delia DeRiggi-Whitton– Ranking
Siela A. Bynoe
Arnold W. Drucker

Michael C. Pulitzer, Clerk of the Legislature

Scan the QR code to submit written public comment, which will be incorporated into the record of this meeting.



Clerk Item No.	Proposed By	Assigned To	Summary
80-24	PW	R	RESOLUTION NO. – 2024 A RESOLUTION MAKING CERTAIN DETERMINATIONS PURSUANT TO THE STATE ENVIRONMENTAL QUALITY REVIEW ACT AND AUTHORIZING THE COUNTY EXECUTIVE ON BEHALF OF THE COUNTY OF NASSAU TO EXECUTE A STORAGE SPACE LEASE AGREEMENT BETWEEN THE COUNTY OF NASSAU, AS TENANT, AND 1001 REALTY LLC FOR USE BY THE COUNTY OF NASSAU DISTRICT ATTORNEY'S OFFICE. 80-24(PW)
A-15-24	PR	R	RULES RESOLUTION NO. –2024 A RESOLUTION AUTHORIZING THE COMMISSIONER OF SHARED SERVICES TO AWARD AND EXECUTE A PURCHASE ORDER BETWEEN THE COUNTY OF NASSAU, ACTING ON BEHALF OF THE NASSAU COUNTY POLICE DEPARTMENT, AND PHILIPS HEALTHCARE. A-15-24 THE FOLLOWING ITEMS MAY BE UNTABLED
A-1-24	PR	R	RULES RESOLUTION NO2024  A RESOLUTION AUTHORIZING THE COMMISSIONER OF SHARED SERVICES TO AWARD AND EXECUTE A BLANKET PURCHASE ORDER BETWEEN THE COUNTY OF NASSAU, ACTING ON BEHALF OF THE NASSAU COUNTY POLICE DEPARTMENT, AND JASPER ENGINES AND TRANSMISSIONS. A-1-24
A-6-24	PR	R	RULES RESOLUTION NO. –2024 A RESOLUTION AUTHORIZING THE COMMISSIONER OF SHARED SERVICES TO APPROVE ADDITIONAL FUNDING FOR A BLANKET PURCHASE ORDER BETWEEN THE COUNTY OF NASSAU, ACTING ON BEHALF OF THE NASSAU COUNTY DEPARTMENT OF PUBLIC WORKS AND CROSS ISLAND WELDING AND EQUIPMENT REPAIR. A-6-24
A-13-24	PR	R	RULES RESOLUTION NO. –2024  A RESOLUTION AUTHORIZING THE COMMISSIONER OF SHARED SERVICES TO AWARD AND EXECUTE A BLANKET PURCHASE ORDER BETWEEN THE COUNTY OF NASSAU, ACTING ON BEHALF OF THE DEPARTMENT OF PUBLIC WORKS, AND AN EXCELSIOR ELEVATOR CORPORATION. A-13-24

RULES 1

Clerk Item	Proposed By	Assigned To	<u>Summary</u>
No.			
A-14-24	PR	R	RULES RESOLUTION NO. –2024
			A RESOLUTION AUTHORIZING THE COMMISSIONER OF SHARED SERVICES TO
			A WARD AND EXECUTE A BLANKET PURCHASE ORDER BETWEEN THE COUNTY
			OF NASSAU, ACTING ON BEHALF OF THE DEPARTMENT OF PUBLIC WORKS AND
			FORWARD DOOR OF NEW YORK CORP. A-14-24
E-53-24	PD	R	RULES RESOLUTION NO. –2024
			A RESOLUTION AUTHORIZING THE COUNTY EXECUTIVE TO
			EXECUTE AN AMENDMENT TO A PERSONAL SERVICES AGREEMENT
			BETWEEN THE COUNTY OF NASSAU, ACTING ON BEHALF OF THE NASSAU
			COUNTY POLICE DEPARTMENT AND CRIME VICTIMS CENTER, INC. E-53-24
E-70-24	PW	R	RULES RESOLUTION NO. –2024
			A RESOLUTION AUTHORIZING THE COUNTY EXECUTIVE TO EXECUTE A
			PERSONAL SERVICES AGREEMENT BETWEEN THE COUNTY OF NASSAU,
			ACTING ON BEHALF OF THE NASSAU COUNTY DEPARTMENT OF PUBLIC
			WORKS, AND THE GORDIAN GROUP, INC. E-70-24

RULES 2



# Nassau County Shared Services, Office of Purchasing

# RECEIVED NASSAU CHEMI Y TLERN OF THE LEGISLATURE

Subject: Cardiac Monitors 12: 07 (S/B 46514-07133-127/RQPD23000094)  Department: Department of Shared	Staff Sur	nmary A-15-2024
Department: Department of Shared Services  Department of Purchasing	Date.	
Office of Purchasing Department Head Name:	February 9, 2024,	
Mai:	Vendor Name: Philips Healthcare	
Department Head of A	Contract Number:	
Cad Signature	(	
Department Head Signature	Contract Mon	
	Anette Sullivan, Buyer	e;
Date & Init. Interna	l Approvals	
Approval CPO	Data	
130934° Com	Date & Init.	A ===
Significant Adverse Information Identified? [Yes X_/ Narrative	M 1 8 22	Approval Budget
Bandant Adverse Information Identificate	The A	County Exec.
Narrative [Yes X_/	No (II Vec	reality Exec.
	(m res, attach memo.)	
Purpose: To authorize and award a purchase order for carbinate and a purchase and a		
Department Department		
purchase order for ca	ardiac monitors	
	monitors for the Nassa	au County Date
Discussion: This solicitation was advertised in Newsday, the Nassau County Bid Solicitation Board. Minority Affair.  12 Vendors viewed the bid  Woman owned business		Tanty Fonce
the Nassau County Bid Solicit		
the Nassau County Bid Solicitation was advertised in Newsday,  Leading the Nassau County Bid Solicitation Board. Minority Affair,  Leading the Vendors viewed the bid  Woman owned business	the New York State Control	
Vendors viewed the bid	s was notified of this solicitation	t Reporter and posted to
- Woman owned business	a sonerial	don.
— Woman owned business — Minority (African — Service Disabled (Veteran) owned business1 3_Vendors bid on this solicitation	/Amori-	
Justiness 1	Veteran O 4 Small Br	Usinesa
Vendors bid	_ Veteran Owned Business	Toniess
3 Vendors bid on this solicitation	- cromess	1
	inority 1 S- 11-	
The identify a	_0 Vetons	usiness
The identified responsible bidder, Philips Healthcare, is not li  Impact on Funding/Term: The many transfer of the forty. The many transfer of the forty. The forty Transfer of	veterans	
Healthcare, is not li	Sto 4	·
Impact on Fundance	sted in the above categories	
Impact on Funding/Term: The maximum amount authorize Forty-Two Thousand Nine Hundred Eighty-Six Dollars and two PWCAPCAP 00005.  Recommendation: Department of GU	0.4400,	1
PWCAPCAP 00005 Nime Hundred Eighty-Six Data	ed under this	1
Dollars and two	enty-five cents (the care	shall be True Tour
Poo	(\$2,042,986.2°)	25) from capital 6
<b>Recommendation:</b> Department of Shared Services, Office of Philips Healthcare as the lowest responsible bidder meeting spe		ouplial funds
mips Healthcare as the lowest response of Services, Office of the		
responsible bidder meeting en	urchasing recommends an	
show one	cilications.	ward be given to,
	1.6	
Rev. 10 to a	IN SURANCE	E Aggs
Rev. 10/2021	$\Lambda$ $\Lambda$	IN MOVES!
	4/1	* 1/1.
	J. J. W.	4/4/24
	•	E APPROVED!

#### COUNTY OF NASSAU

#### INTER - DEPARTMENTAL MEMO

TO:

CLERK OF THE COUNTY LEGISLATURE

A-15-2024

FROM:

MELISSA GALLUCCI - COMMISSIONER OF SHARED SERVICES

DATE:

February 9, 2024

SUBJECT: RESOLUTION - THE NASSAU COUNTY POLICE DEPARTMENT

THIS RESOLUTION IS RECOMMENDED BY THE COMMISSIONER OF SHARED SERVICES TO AUTHORIZE AN AWARD AND TO EXECUTE A PURCHASE ORDER IN THE AMOUNT OF TWO MILLION FORTY-TWO THOUSAND NINE HUNDRED EIGHTY-SIX DOLLARS AND TWENTY FIVE CENTS (\$2,042,986.25) FOR CARDIAC MONITORS FOR THE NASSAU COUNTY POLICE DEPARTMENT TO PHILIPS HEALTHCARE.

THE ABOVE-DESCRIBED RESOLUTION AND SUPPORTING DOCUMENTATION ATTACHED HERETO IS FORWARDED FOR YOUR REVIEW AND APPROVAL AND SUBSEQUENT TRANSMITTAL TO THE RULES COMMITTEE FOR INCLUSION IN ITS AGENDA.

MELISSA GALLUCCI COMMISSIONER OF SHARED SERVICES

VB: gb

ENCL:

(1) STAFF SUMMARY

- (2) DISCLOSURE STATEMENT
- (3) RESOLUTION
- (4) BID SUMMARY
- (5) BID PROPOSAL
- (6) CERTIFICATE OF LIABILITY INSURANCE
- (7) RECOMMENDATION OF AWARD
- (8) POLITICAL CONTRIBUTION FORM



A RESOLUTION AUTHORIZING THE COMMISSIONER OF SHARED SERVICES TO AWARD AND EXECUTE A PURCHASE ORDER BETWEEN THE COUNTY OF NASSAU, ACTING ON BEHALF OF THE NASSAU COUNTY POLICE DEPARTMENT, AND PHILIPS HEALTHCARE.

WHEREAS, the NASSAU COUNTY DEPARTMENT OF SHARED SERVICES, OFFICE OF PURCHASING has received competitive bids under sealed bid solicitation # 46514-07133-127 FOR CARDIAC MONITORS for the Nassau County Police Department, as more particularly described in the bid document; and

WHEREAS, the Commissioner of Shared Services is representing to the Rules Committee that <a href="PHILIPS HEALTHCARE">PHILIPS HEALTHCARE</a> submitted the lowest responsible bid and meets all specifications for the product and/or services described in the said bid document as determined by the Commissioner of Shared Services.

## BRUCE A. BLAKEMAN COUNTY EXECUTIVE

#### COUNTY OF NASSAU Purchase Department

Date:

March 15, 2024

To: From: Robert Cleary, Chief Procurement Officer Claudia Colasurdo, Technical Coordinator

Re:

Adverse information memo for:

Staff Summary A-15-2024 Cardiac Monitors

Adverse information that was uncovered was related to: Philips HealthCare.

An online search found newspaper items regarding potential adverse information related to Philip's Health Care, goods, and services.

Attached is the vendor's response to the various articles identified.

Upon review Purchasing has determined that none of the matters raised are material with respect to the proposed contract. The issues identified do not relate to services to be procured through this contract, and all matters have been resolved amicably.

Learn more about LSEG

Healthcare & Pharmaceuticals | Product Liability | Corporate Structure | Lawsuits | Health

#### Philips to pay \$62 mln to resolve charges it violated US law

Reuters



 $Q \equiv$ 



The seal of the U.S. Securities and Exchange Commission (SEC) is seen at their headquarters in Washington, D.C., U.S., May 12, 2021. Picture taken May 12, 2021. REUTERS/Andrew Ketly Purchase Licensing Rights [2]

Companies

Law Firms



Koninklijke Philips NV

Follow

WASHINGTON, May 11 (Reuters) - Dutch medical device maker Philips (PHG.AS) (2) will pay \$62 million (56 million euros) to resolve charges it violated the Foreign Corrupt Practices Act over its conduct related to sales of medical equipment to China, the U.S. Securities and Exchange Commission said on Thursday.

Philips said the settlement related to allegations of "irregularities in the medical device industry" in China between 2014 and 2019, for which it took a provision in the fourth quarter of last year.

"Without admitting or denying the SEC's allegations, Philips will pay a total amount of approximately \$62 million in disgorgement, civil penalties, and pre-judgment interest", the company said in a statement released on Friday.

The U.S. Department of Justice (DoJ) had now closed its parallel inquiry into the matter, the Amsterdam-based company added.

In its 2022 annual report Philips said it had made a provision of 60 million euros regarding SEC and DoJ investigations into alleged tender irregularities it said it was addressing in China, Brazil and Bulgaria.

Advertisement · Scroll to continue

(1 euro = \$1.1008)

Reporting by Rami Ayyub

Our Standards: The Thomson Reuters Trust Principles.

**Purchase Licensing Rights** 

#### Read Next

Healthcare & Pharmaceuticals

Roche cutting jobs in product development - media

12:23 PM UTC

Public Heal**th** 

Moderna shares slide on concerns over drop in RSV vaccine efficacy

9:43 PM UTC

Corporate Structure

Bayer CEO says company stands behind glyphosate

9:00 PM UTC

Markets

Astrazeneca says Catalent deal shows need for in-house capacity

February 8, 2024

Learn more about LSEG

Healthcare & Pharmaceuticals ] Product Liability | Regulatory Oversight | Regulatory | Approvals

#### US FDA says 561 deaths related to Philips machines since 2021

#### Reuters

January 31, 2024 3:57 PM EST · Updated 9 days ago
















Signage is seen outside of the Food and Drug Administration (FDA) headquarters in White Oak, Maryland, U.S., August 29, 2020. REUTERS/Andrew Kelly//File Photo Purchase Licensing Rights (2)

#### Companies



Koninklijke Philips NV

Follow



U.S. Food and Drug Administration

Follow

Jan 31 (Reuters) - The U.S. Food and Drug Administration said on Wednesday there have been 561 deaths reported since 2021 related to the use of Philips' (PHG.AS) (2) recalled ventilators and machines for treating obstructive sleep apnea.

The health regulator added that in 2023, between July and September, it received more than 7,000 medical device reports, including 111 reports of deaths retained to the use of these machines.

"Philips Respironics received and continues to receive device associated complaints that have subsequently been filed as medical device reports with the U.S. health regulator," the company said.

The FDA said the medical device reports had limitations and the incidence or cause of an event cannot typically be determined from this system alone due to under-reporting of events, inaccuracies and lack of verification that the device caused the events,

Advertisement · Scroll to continue

"Philips investigates all received complaints and allegations of malfunction, serious injury or death...and has found no conclusive data linking these devices and the deaths reported," the company said.

The company faces cases brought by patients who said their health has suffered due to the use of the devices, and also following the outcome of an investigation by the U.S. Department of Justice into the handling of the recall.

Advertisement · Scroll to continue

Earlier this week, Philips said it <u>would not sell</u> new devices to treat sleep apnea in the U.S. in the coming years as it works to comply with a settlement with the FDA. Philips said it had reached what is known as a consent decree that spells out the improvements it needs to make at its Respironics plants in the U.S.

The agreement followed the recall of millions of breathing devices and ventilators used to treat sleep apnea in 2021 because of concerns that foam used to reduce noise from the devices could degrade and become toxic, carrying potential cancer risks.

Reporting by Christy Santhosh and Pratik Jain in Bengaluru; Editing by Krishna Chandra Eluri and Shilpi Majumdar

Our Standards: The Thomson Reuters Trust Principles. [1]

Purchase Licensing Rights



#### **COUNTY OF NASSAU**

#### POLITICAL CAMPAIGN CONTRIBUTION DISCLOSURE FORM

1. Has the vendor or any corporate officers of the vendor provided campaign contributions pursuant to the New York State Election Law in (a) the period beginning April 1, 2016 and ending on the date of this disclosure, or (b), beginning April 1, 2018, the period beginning two years prior to the date of this disclosure and ending on the date of this disclosure, to the campaign committees of any of the following Nassau County elected officials or to the campaign committees of any candidates for any of the following Nassau County elected offices: the County Executive, the County Clerk, the Comptroller, the District Attorney, or any County Legislator?

YES [] NO	O [X] If yes, to what campaign committee?			
	cally signed and certified at the date and time n [ED.MACKIN@PHILIPS.COM]	e indicated by:		
Dated:	02/09/2024 03:36:16 pm	Vendor:	Philips North America	
		Title:	Account Manager	

#### **Business History Form**

The contract shall be awarded to the responsible proposer who, at the discretion of the County, taking into consideration the reliability of the proposer and the capacity of the proposer to perform the services required by the County, offers the best value to the County and who will best promote the public interest.

In addition to the submission of proposals, each proposer shall complete and submit this questionnaire. The questionnaire shall be filled out by the owner of a sole proprietorship or by an authorized representative of the firm, corporation or partnership submitting the Proposal.

NOTE: All questions require a response, even if response is "none" or "not-applicable." No blanks.

(USE ADDITIONAL SHEETS IF NECESSARY TO FULLY ANSWER THE FOLLOWING QUESTIONS).

Date:	01/16/	2024						
1)	Proposer's	Legal Name	e:	Philips North Am	erica			
2)	Address of	Place of Bu	siness:	222 Jacobs St, 3rd	d Floor			
•	City:	Cambridge	e		State/Province/ Territory:	MA	Zip/Postal Code:	02141
	Country:	US						
3)	Mailing Ado	dress (if dif	ferent):					
	City:				State/Province/ Territory:		Zip/Postal Code:	
	Country:							
	Phone:							
	Does the b	usiness owi	n or rent	its facilities?	Rent		If other, please prov	vide details:
4)	Dun and Br	radstreet ni	umber:	00-129-1111				
5)	Federal I.D.	. Number:		13-3429115				
6)	The propos	ser is a:	Other		(Describe	e) <u>LLC</u>		
7)	YES [X] NO Philips rent	[] If yes, pl	ease pro ice from	vide details: multiple locations	uipment expenses with within the US and interi	nationally.		red with other

8)	Does this business control one or more other businesses? YES [ ] NO [X] If yes, please provide details:
9)	Does this business have one or more affiliates, and/or is it a subsidiary of, or controlled by, any other business? YES [X] NO [] If yes, please provide details:
	Philips North America LLC, which does business under the name Philips Healthcare, is a subsidiary of Koninklijke Philips Electronics NV (KPENV).
10)	Has the proposer ever had a bond or surety cancelled or forfeited, or a contract with Nassau County or any other government entity terminated?
	YES [] NO [X] If yes, state the name of bonding agency, (if a bond), date, amount of bond and reason for such cancellation or forfeiture: or details regarding the termination (if a contract).
11)	Has the proposer, during the past seven years, been declared bankrupt? YES [] NO [X] If yes, state date, court jurisdiction, amount of liabilities and amount of assets
12)	In the past five years, has this business and/or any of its owners and/or officers and/or any affiliated business, been the subject of a criminal investigation and/or a civil anti-trust investigation by any federal, state or local prosecuting or investigative agency? And/or, in the past 5 years, have any owner and/or officer of any affiliated business been the subject of a criminal investigation and/or a civil anti-trust investigation by any federal, state or local prosecuting or investigative agency, where such investigation was related to activities performed at, for, or on behalf of an affiliated business.
	YES [] NO [X] If yes, provide details for each such investigation, an explanation of the circumstances and corrective action taken.
13)	In the past 5 years, has this business and/or any of its owners and/or officers and/or any affiliated business been the subject of an investigation by any government agency, including but not limited to federal, state and local regulatory agencies? And/or, in the past 5 years, has any owner and/or officer of an affiliated business been the subject of an investigation by any government agency, including but not limited to federal, state and local regulatory agencies, for matters pertaining to that individual's position at or relationship to an affiliated business.  YES [X] NO [] If yes, provide details for each such investigation, an explanation of the circumstances and corrective action taken.
	Philips is involved in lawsuits, claims investigations, and proceedings, including patent, commercial and environmental matters, which arise in the ordinary course of business. There are no such matters pending that the company expects to be material in relation to its business, financial condition, or results of operations.
14)	Has any current or former director, owner or officer or managerial employee of this business had, either before or during such person's employment, or since such employment if the charges pertained to events that allegedly occurred during the time of employment by the submitting business, and allegedly related to the conduct of that business:  a) Any felony charge pending?
	YES [] NO [X] If yes, provide details for each such investigation, an explanation of the circumstances and corrective action taken.
	b) Any misdemeanor charge pending?

which	the past 10 years, you been convicted, after trial or by plea, of any felony and/or any other crime, an element of relates to truthfulness or the underlying facts of which related to the conduct of business?  ] NO [X] If yes, provide details for each such investigation, an explanation of the circumstances and corrective
-	the past 5 years, been convicted, after trial or by plea, of a misdemeanor? ] NO [X] If yes, provide details for each such investigation, an explanation of the circumstances and corrective
	the past 5 years, been found in violation of any administrative, statutory, or regulatory provisions? ] NO [X] If yes, provide details for each such investigation, an explanation of the circumstances and corrective
impo	e past (5) years, has this business or any of its owners or officers, or any other affiliated business had any sanct sed as a result of judicial or administrative proceedings with respect to any professional license held? ] NO [X] If yes, provide details for each such investigation, an explanation of the circumstances and corrective
state YES [	or local taxes or other assessed charges, including but not limited to water and sewer charges? ] NO [X] If yes, provide details for each such year. Provide a detailed response to all
state YES [ quest	or local taxes or other assessed charges, including but not limited to water and sewer charges?  ] NO [X] If yes, provide details for each such year. Provide a detailed response to all ions checked 'YES'. If you need more space, photocopy the appropriate page and attach it to the questionnair ict of Interest:  Please disclose any conflicts of interest as outlined below. NOTE: If no conflicts exist, please expressly state conflict exists."  (i) Any material financial relationships that your firm or any firm employee has that may create a conflict of
state YES [ quest	NO [X] If yes, provide details for each such year. Provide a detailed response to all ions checked 'YES'. If you need more space, photocopy the appropriate page and attach it to the questionnair of the interest:  Please disclose any conflicts of interest as outlined below. NOTE: If no conflicts exist, please expressly state conflict exists."  (i) Any material financial relationships that your firm or any firm employee has that may create a conflict of interest or the appearance of a conflict of interest in acting on behalf of Nassau County.  In conflict exists  (ii) Any family relationship that any employee of your firm has with any County public servant that may create conflict of interest or the appearance of a conflict of interest in acting on behalf of Nassau County.
state YES [ quest	or local taxes or other assessed charges, including but not limited to water and sewer charges?  NO [X] If yes, provide details for each such year. Provide a detailed response to all items checked 'YES'. If you need more space, photocopy the appropriate page and attach it to the questionnair limited in the properties of interest.  Please disclose any conflicts of interest as outlined below. NOTE: If no conflicts exist, please expressly state conflict exists."  (i) Any material financial relationships that your firm or any firm employee has that may create a conflict of interest or the appearance of a conflict of interest in acting on behalf of Nassau County.  no conflict exists  (ii) Any family relationship that any employee of your firm has with any County public servant that may create and conflict exists.

Page **3** of **6** Rev. 3-2016

chould a	conflict	arica	we woul	d notif	u tha	County
Siloulu a	COMMICE	anse,	we woul	u noun	v uie	County

A. Include a resume or detailed description of the Proposer's professional qualifications, demonstrating extensive experience in your profession. Any prior similar experiences, and the results of these experiences, must be identified.

Have you previously uploaded the below information under in the Document Vault? YES [] NO [X]

Is the proposer an individual?

YES [] NO [X] Should the proposer be other than an individual, the Proposal MUST include:

i) Date of formation;

05/15/1891

ii) Name, addresses, and position of all persons having a financial interest in the company, including shareholders, members, general or limited partner. If none, explain.

Philips Holdings USA is the sole member of Philips North America LLC, a publicly traded company is the owner of Philips LLC. The attached file details the chief officers and board of directors responsible for management of the organization.

- 1 File(s) uploaded: C Suite and Supervisory Board .pptx
- iii) Name, address and position of all officers and directors of the company. If none, explain.

Joseph Innamorati, Vice President, business address 222 Jacobs Street, Cambridge MA 02141

Jeff DiLullo, Chief Region Officer, North America, business address 222 Jacobs Street, Cambridge MA 02141

Ling Liu, Financial Leader, North America, business address 222 Jacobs Street, Cambridge MA 02141

- 1 File(s) uploaded: C Suite and Supervisory Board .pptx
- iv) State of incorporation (if applicable);

DE

v) The number of employees in the firm;

68000

vi) Annual revenue of firm;

19630000000

vii) Summary of relevant accomplishments

Please review recent accomplishments and financial results here:

https://www.philips.com/a-w/about/news/archive/corpcomms/news/press/2024/philips-fourth-quarter-results-2023.html

viii) Copies of all state and local licenses and permits.

Page **4** of **6** Rev. 3-2016

В,	Indicate number of years in business.
	133

C. Provide any other information which would be appropriate and helpful in determining the Proposer's capacity and reliability to perform these services.

More information, regarding the business, leadership, strategy and financials etc. is available in the Philips Annual Report located here: https://www.results.philips.com/

D. Provide names and addresses for no fewer than three references for whom the Proposer has provided similar services or who are qualified to evaluate the Proposer's capability to perform this work.

Company	Fire Department City of New York (FDNY)		
Contact Person	Steve Perrone		
Address	34-11 47th Ave., , NY 11101		
City	Long Island City	State/Province/Territory	NY
Country	US	_	
Telephone	(718) 391-9472		
Fax#		_	
E-Mail Address	steven.perrone@fdny.nyc.gov	<del></del>	
		<del></del>	
Company	CHS Mobile Integrated Healthcare		
Contact Person	Blake Nelson		
Address	280 Calkins Road		
City	Rochester	State/Province/Territory	NY
Country	US	<del></del>	
Telephone	(585) 334-4190	<del>_</del> .	
Fax #		<del></del>	
E-Mail Address	bnelson@chsmobilehealth.org		
Company	Glenwood Fire Co.		
Contact Person	Paul Ditrano		
Address	72 Schoolhouse Rd.		
City	Glenwood Landing	State/Province/Territory	NY
Country	US	_	
Telephone	(516) 676-2822		
Fax #			
E-Mail Address	pditrano@glenwoodfd.org	<u> </u>	
		· <del>····</del>	

l,	Ed Mackin		, hereby acknowledge that a materially false statement
will	fully or fraudulently made in connec	tion with this form may r	esult in rendering the submitting business entity and/or any
affil	iated entities non-responsible, and, i	in addition, may subject	me to criminal charges.
i,	Ed Mackin		, hereby certify that I have read and understand all the
iten	ns contained in this form; that I supp	lied full and complete ar	swers to each item therein to the best of my knowledge,
info	rmation and belief; that I will notify	the County in writing of a	any change in circumstances occurring after the submission of
this	form; and that all information suppl	ied by me is true to the <mark>l</mark>	pest of my knowledge, information and belief. I understand that
the	County will rely on the information s	supplied in this form as a	dditional inducement to enter into a contract with the
subi	mitting business entity.		
CER	TIFICATION		
			MADE IN CONNECTION WITH THIS QUESTIONNAIRE MAY
RES	ULT IN RENDERING THE SUBMITTING	BUSINESS ENTITY NOT	RESPONSIBLE WITH RESPECT TO THE PRESENT BID OR FUTURE
BIDS	S, AND, IN ADDITION, MAY SUBJECT	THE PERSON MAKING TH	IE FALSE STATEMENT TO CRIMINAL CHARGES.
Nan	ne of submitting business:	Philips Healthcare	
	tronically signed and certified at the	date and time indicated	by:
Ed N	Mackin ED.MACKIN@PHILIPS.COM		and the second s
			•
Acc	ount Manager - Fire/EMS		
Title	2		
02/0	09/2024 05:01:30 pm		
Date	9		

Page **6** of **6** Rev. 3-2016



# **Executive Committee**

Roy Jakobs,	CEO and Chairman of the Board
Willem Appelo	EVP and COO
Abhijit Bhattacharya	EVP and CFO
Steve C. de Baca	EVP and Chief Patient Safety and Quality Officer
Jeff DiLullo	EVP and Chief Region Leader, Philips North America
Marnix van Ginnekin	EVP and Chief ESG & Legal Officer
Andy Ho	EVP and Chief Region Leader, Philips Greater China
Deeptha Khanna	EVP and Chief Business Leader, Personal Health
Bert van Meurs	EVP and Chief Business Leader of IGT
Edwin Paalvast	EVP and Chief of International Region
Shez Partovi	EVP, CIO and Chief Business Leader of Enterprise Informatics
Heidi Sichien	EVP and CPO
Julia Strandberg	EVP and Chief Business Leader Connected Care



# Supervisory Board

Feike Sijbesma	Former CEO of Koninkijke DSM NV (Honorary Chairman) and former non-executive Director of Unilever NV.
	Chairman of the Corporate Governance and Nomination & Selection Committee
	Member of the Supervisory Board since 2020
Chua Sock Koong	Former Group CEO of Singapore Telecommunications Limited
	Member of the Supervisory Board since 2021
Liz Doherty	Former CFO and board member of Reckitt Benckiser Group PLC, former CFO of Brambles Ltd.
	Chalmoman of the Audit Committee.
	Member of the Supervisory Board since 2019
Marc Harrison	Member of the Supervisory Board since 2018
	Former President and Chief Executive Officer of Intermountain Healthcare
	Member of the Supervisory Board since 2018
Peter Löscher	Former President and CEO of Siemens AG.
	Member of the Supervisory Board since 2020
Indra Nooyî	Former CFO, President, Chairman and CEO of PepsiCo.
	Member of the Supervisory Board since 2021
Sanjay Poonen	Former Chief Operating Officer at VMware and President at SAP. Currently CEO and President of Cohesity and member of the Board of Directors of Snyk.
	Member of the Supervisory Board since 2022
David Pyott	Former Chairman and Chief Executive Officer of Allergan, Inc. and former Lead Director of Avery Dennison Corporation.
	Chairman of the Quality & Regulatory Committee
	Member of the Supervisory Board since 2015
Paul Stoffels	Former CEO of Virco, Chairman of Tibotec, worldwide Chair of Pharmaceuticals at Johnson & Johnson
	Member of the Supervisory Board since 2018
Herna Verhagen	Currently CEO of PostNL, member of the Supervisory Board of ING Groep N.V
	Member of the Supervisory Board since 2022

### **Department of State Division of Corporations**

**Entity Information** 

Return to Results

**Entity Details** 

Return to Search

**ENTITY NAME: PHILIPS NORTH AMERICA LLC** DOS ID: 5139233 FOREIGN LEGAL NAME: FICTITIOUS NAME: ENTITY TYPE: FOREIGN LIMITED LIABILITY COMPANY **DURATION DATE/LATEST DATE OF DISSOLUTION:** SECTIONOF LAW: 802 LLC - LIMITED LIABILITY COMPANY LAW **ENTITY STATUS: ACTIVE** DATE OF INITIAL DOS FILING: 05/18/2017 **REASON FOR STATUS: EFFECTIVE DATE INITIAL FILING: 05/18/2017** INACTIVE DATE: FOREIGN FORMATION DATE: 08/06/1987 **STATEMENT STATUS: CURRENT COUNTY: ALBANY** NEXT STATEMENT DUE DATE; 05/31/2025 JURISDICTION: DELAWARE, UNITED STATES NFP CATEGORY: ENTITY DISPLAY HASSE HISTORY FILING HISTORY MERGER HISTORY ASSUMED HAME HISTORY Service of Process on the Secretary of State as Agent The Post Office address to which the Secretary of State shall mail a copy of any process against the corporation served upon the Secretary of State by personal delivery: Name: C/O CORPORATION SERVICE COMPANY Address: 80 STATE STREET, ALBANY, NY, UNITED STATES, 12207 Electronic Service of Process on the Secretary of State as agent: Not Permitted Chief Executive Officer's Name and Address Name: Address: Principal Executive Office Address Address: Registered Agent Name and Address Name:

Address:		
Entity Primary Location N	lame and Address	
Name:		
Address:		
Farmcorpflag		
Is The Entity A Farm C	orporation: NO	
Stock Information	. ж ж. мака колука (в имены заван колуж (г изека ком том тура).	
Share Value	Number Of Shares	Vakie Per Share



# KONINKLIJKE PHILIPS NV

FORM 6-K (Report of Foreign Issuer Pursuant to Rule 13a-16 or 15d-16)

## Filed 01/29/24 for the Period Ending 01/29/24

Telephone 31 20 59 77777

> CIK 0000313216

Symbol PHG

SIC Code 3844 - X-Ray Apparatus and Tubes and Related Irradiation Apparatus

Advanced Medical Equipment & Technology Industry

Sector Healthcare

Fiscal Year 12/31

#### Powered by EDGAR Online

#### SECURITIES AND EXCHANGE COMMISSION

Washington, D.C. 20549 FORM 6-K REPORT OF FOREIGN ISSUER

Pursuant to Rule 13a-16 or 15d-16 of the Securities Exchange Act of 1934

January 29, 2024

#### KONINKLIJKE PHILIPS N.V.

(Exact name of registrant as specified in its charter)

Royal Philips (Translation of registrant's name into English)

The Netherlands (Jurisdiction of incorporation or organization)

Breitner Center, Amstelplein 2, 1096 BC Amsterdam, The Netherlands (Address of principal executive offices)

Indicate by check mark whether the registrant files or will file annual reports under cover Form 20-F or Form 40-F. Form 20-F 🗵 Form 40-F 🗆

Indicate by check mark if the registrant is submitting the Form 6-K in paper as permitted by Regulation S-T Rule 101(b)(1):  $\Box$ 

Indicate by check mark if the registrant is submitting the Form 6-K in paper as permitted by Regulation S-T Rule 101(b) (7):  $\Box$ 

Indicate by check mark whether the registrant by furnishing the information contained in this Form is also thereby furnishing the information to the Commission pursuant to Rule 12g3-2(b) under the Securities Exchange Act of 1934.

Yes 
No

Name and address of person authorized to receive notices and communications from the Securities and Exchange Commission: M.J. van Ginneken Koninklijke Philips N.V.

Amstelplein 2 1096 BC Amsterdam – The Netherlands

This report comprises a copy of the following report:

"Philips' Fourth Quarter Results 2023", dated January 29, 2024.

Pursuant to the requirements of the Securities Exchange Act of 1934, the registrant has duly caused this report to be signed on its behalf, by the undersigned, thereunto duly authorized at Amsterdam, on the 29th day of January 2024.

KONINKLIJKE PHILIPS N.V.

/s/ M,J. van Ginneken (Chief Legal Officer)



Philips delivers strong full-year results; agrees with FDA on terms of consent decree focused on Philips Respironics in the US

Amsterdam, January 29, 2024

- Delivers strong sales growth, improved profitability, and strong cash flow in 2023 through solid execution of first year of 2023-2025 plan
- Agrees with FDA on terms of consent decree focused on Philips Respironics in the US, providing clarity and a roadmap to demonstrate compliance and to
  restore the business
- Reiterates confidence in delivering the 2023-2025 plan; further performance improvement in 2024

#### FY and Q4 Group performance highlights

- Group sales amounted to EUR 18.2 billion in 2023; EUR 5.1 billion in Q4
- . Comparable sales growth of 7% in 2023; 3% in Q4, excluding provisions charged to sales, mainly connected with the Respirances consent decree
- . Comparable order intake was -5% in 2023; -3% in Q4; absolute order book remains strong
- . Income from operations was EUR -115 million in 2023; EUR 24 million in Q4, including charges of EUR 363 million connected with the Respirouses consent decree
- Adjusted EBITA margin increased to 10.5% of sales in 2023; 12.5% in Q4, excluding provisions charged to sales, mainly connected with the Respironics consent decree\*
- Free cash flow increased to EUR 1,582 million in 2023; increased to EUR 1,128 million in Q4
- Restructuring and productivity plan on track, with savings of EUR 956 million in 2023; EUR 271 million in Q4
- Proposed dividend maintained at EUR 0.85 per share, to be distributed in shares
- Philips expects to deliver 3-5% comparable sales growth and Adjusted EBITA margin of \$1-11.5% in 2024

\*Sec table below

Sales - as reported in millions of EUR  Comparable sales growth - excluding provisions charged to soles b  Comparable sales growth - excluding provisions charged to soles b
The state of the s
Comparable sales growth
AND 10 100 AND 10 AND 1
Adjusted EBITA margin - excluding provisions charged to sales 11  Adjusted EBITA margin   10.5%   12.5%    Adjusted EBITA margin   10.6%   12.9%

<sup>1)</sup> Excluding provisions charged to sales of EUR 174 million in Q4 2023 mainly in connection with the Respironics consent decree.

#### Roy Jakobs, CEO of Royal Philips:

"Our strong results in 2023 were driven by solid execution of the first year of our three-year plan to create value with sustainable impact. While there is more work to be done, the progress we achieved in a volatile world laws a solid foundation for sustained performance.

Patient safety and quality remain Philips' highest priority across the company. Resolving the consequences of the Respironics recall for our patients and customers is a key focus area and I acknowledge and apologize for the distress and concern caused. We are fully committed to complying with the consent decree, which is an important step and provides a clear path forward.

We saw strong growth throughout the year based on the actions we have taken to improve supply chain reliability and simplify our organization. Our order book is strong, and we are focused on improving order intake. Our new operating model enabled more effective ways of working across the company, and drove significant productivity improvements.

We continue to partner with many healthcare systems around the world, supporting them to become more efficient, and addressing their resourcing and productivity challenges with our Al-powered innovations. This includes our newly launched next-generation ultrasound systems, and our unique mobile MRI system with helium-free operations.

We are confident in our plan to help consumers lead healthy lives and healthcare providers deliver efficient, high-quality care to patients in a sustainable way. Based on our ongoing actions to enhance execution, we expect further performance improvement in 2024."

#### Philips Respironics consent decree

- Philips agrees on the terms of a consent decree with the US Department of Justice (DOI), representing the US Food and Drug Administration (FDA). The consent decree primarily focuses on Philips Respironies' business operations in the US.
- The consent decree is being finalized and will be submitted to the relevant US court for approval. The decree will provide Philips Respironies with a readmap of defined actions, milestones, and deliverables to demonstrate compliance with regulatory requirements and to restore the business.
- In the US, Philips Respirances will continue to service sleep and respiratory care devices already with healthcare providers and patients, and supply accessories (including patient interfaces), consumables (including patient circuits), and replacement parts (including repair kits). Until the relevant requirements of the consent decree are met. Philips Respirances will not sell new CPAP or BiPAP sleep therapy devices or other respiratory care devices in the US.
- Outside the US, Phillips Respirantics will continue to provide new sleep and respiratory care devices, accessories (including patient interfaces), consumables (including patient circuits), replacement parts (including repair kits) and services, subject to certain requirements.
- As a consequence of addressing this consent decree, which is a multi-year plan, Philips recorded a provision of EUR 363 million in Q4 2023 that relates to remediation activities, inventory write-downs and onerous contract provisions. In 2024, Philips expects around 100 basis points of costs that relate to remediation activities and disgorgement payments for Philips Respirances asless in the US.
- Further details will become available once the consent decree has been finalized and submitted to the relevant US court for approval.

#### Outlook

Philips reiterates confidence in delivering the plan for 2023-2025, acknowledging that uncertainties remain. For full-year 2024, Philips expects to deliver 3-5% comparable sales growth and an Adjusted EBITA margin of 11-11.5%. The free cash flow from Philips' businesses is expected to amount to EUR 0.8-1 billion. This only excludes the remaining cash-out related to the previously amounced resolution of the economic loss class action in the US.

The previously stated 2023-2025 Group financial outlook of mid-single-digit comparable sales growth, low-teens Adjusted EBITA margin, and EUR 1.4-1.6 billion free cash flow now takes the consent decree into account and remains unchanged. It excludes the investigation by the US DOI related to the Respironics field action and the impact of the ongoing litigation.

#### Segment performance

Diagnosis & Treatment comparable sales increased by 11% in 2023, with double-digit growth in Image Guided Therapy and Precision Diagnosis. The Adjusted EBITA margin improved to 11.6%, compared to 9.5% in 2022, driven by increased sales and pricing & productivity measures, partly offset by cost inflation. In Q4, Diagnosis & Treatment segment comparable sales increased 5%, with high-single-digit growth in Image Guided Therapy. The Adjusted EBITA margin was 10.4%, compared to 12.2% in Q4 2022, due to an unfavorable mix and phasing of production and costs.

Connected Care comparable sales increased by 5%\*) in 2023, driven by double-digit growth in Monitoring. The Adjusted EBITA margin increased to 6.9%\*), compared to 2.1% in 2022, driven by increased sales and productivity measures, partly offset by cost inflation. In Q4, comparable sales were flat\*), with high-single-digit growth in Enterprise Informatics. The Adjusted EBITA margin was 13.3%\*), compared to 11.6% in 2022, mainly driven by pricing & productivity measures, partly offset by cost inflation.

Personal Health comparable sales growth was 3% in 2023, strongly driven by Personal Care. The Adjusted EBITA margin improved to 16.6%, compared to 14.8% in 2022, as a result of increased sales and pricing & productivity measures. In Q4, compared to 17.0% in Q4 2022, mainly driven by Personal Care. The Adjusted EBITA margin increased to 19.9%, compared to 17.0% in Q4 2022, mainly driven by increased sales and pricing & productivity measures.

#### Productivity

Supported by significant change management efforts, to date Phillips has reduced the workforce by around 8,000 roles, out of 10,000 roles in total planned by 2025. For the full year, total savings amounted to EUR 956 million. In Q4, operating model productivity savings amounted to EUR 149 million. Procurement savings amounted to EUR 64 million, and other productivity programs delivered savings of EUR 58 million, resulting in total savings of EUR 271 million.

#### Customer, innovation and ESG highlights

- Clastoniers, innovation and a solutions improved the lives of 1.9 billion people, including 222 million people in underserved communities. In addition, Philips was again recognized with a prestigious 'A' score for its climate action leadership by global environmental non-profit CDP (formerly Carbon Disclosure Project).
- Philips was recognized as one of the top health technology companies for its sustainability performance in the global 2023 Dow Jones Sustainability Indices (DJSI) list.
- As part of its program to expand access to maternal health. Philips is developing an Al-powered ultrasound solution that aims to address the shortage of healthcare workers by putting a diagnostic tool previously reserved for export technicians in the hands of midwives. The program received total funding of USD 60 million from the Bill & Melinda Gales Foundation.
- Philips' 8-year, USD 115 million partnership with NYU Langone Health in the US is aimed at advancing patient safety, quality and outcomes through innovation. Philips will provide AI-enabled solutions, including its latest hospital patient monitoring, diagnostic imaging, digital pathology and enterprise informatics solutions.
- Philips and Norwegian Vestre Viken Health Trust deployed Al-enabled clinical care providing access to an Al-based bone fracture radiology application that will help radiologists serve the needs of around half a million people across 22 Norwegian municipalities.
- Philips introduced Philips HealthSuite Imaging, a cloud-based next generation of Philips Vue PACS that offers A1-enabled workflow orchestration, high-speed remote access for diagnostic reading, and integrated reporting to enable healthcare facilities across the world to improve operational efficiency and enhance patient care.
- . Philips faunched the premium \$9000 shavers with close-shave blade technology. These shavers are available in the US, Western Europe, and China, where they have carned the JD S+ Brand award.

#### Capital allocation

Philips intends to submit to the 2024 Annual General Meeting of Shareholders a proposal to declare a dividend of EUR 0.85 per common share and to distribute such dividend in shares.

In the fourth quarter, Philips completed the cancellation of 15,134,054 of its shares, resulting in 906,403,156 outstanding shares as of December 31, 2023. The cancelled shares were acquired as part of the EUR 1.5 billion share repurchase program for capital reduction purposes that was announced on July 26, 2021. Philips will complete the share repurchase program in April 2024, which is expected to result in a further cancellation of 4.4 million shares in Q2 2024.

#### Conference call and audio webcast

Roy Jakobs, CEO, and Abhijit Bhattacharya, CFO, will host a conference call for investors and analysts at 10:00 am CET today to discuss the full year 2023 results. A live webcast of the conference call will be available on the Philips Investor Relations website and can be accessed here.

Excluding provisions charged to sales of EUR 174 million in Q4 2023 mainly in connection with the Respironics consent decrea.

#### Fourth-quarter highlights

#### Philips performance

#### Key data in millions of EUR unless otherwise stated

Q4 2	2022	Q4 2023
Sales	5,422	5,062
Nominal sales growth	1000	(7)
Comparable sales growth 1/2)	300	(1)%
Comparable order intake <sup>a</sup>	(8)*•	(3):
Income from operations	171	24
THE RESERVE OF THE PARTY OF THE	3.2%	0.574
Financial exponses, net	(78)	(92)
Investments in associates, not of income taxes	(86)	(26)
Income lay (expense) benefit	(120)	132
and the contract of the contra	(113)	38
Discontinued operations, net of income toxes	8	
Net income	(105)	38
Emultigs per common share (EPS)		San Landard
Income from continuing operations attributable to shareholders <sup>4</sup> (in EUR) - diluted	0.12)	0.04
Adjusted income from continuing operations attributable to shareholders <sup>4</sup> (in EUR) - diluted <sup>1</sup>	0.39	0.41
Net income attributable to shareholders (in EUR) - diluted (	0.11)	0.04
ERITA <sup>1)</sup>	301	106
us a % of sales	5.636	2.191
Adjusted EBITA 11	651	653
	2.036	12.9%
Adjusted EBITDA <sup>15</sup>	K91	\$9 <b>6</b>
as a % of sales	G. 196	17.796

- 1) Non-IFRS financial measure, Refer to Reconciliation of non-IFRS information,
- 2) Excluding provisions charged to sales of EUR 174 million in Q4 2023 mainly in connection with the Respironics consent decree, comparable sales growth was 3% and Adjusted EBITA as a % of sales was 12.5%. The provisions charged to sales similarly affect other metrics as a percentage of sales in the above table.
- 3) Comparable order intake is presented when discussing the Philips Group's performance. For the definition of this measure, refer to chapter 12.4, Other Key Performance Indicators, of the Annual Report 2022.
- As Shareholders refers to shareholders of Koninklijke Philips N.V. Per share and weighted average share calculations have been adjusted retrospectively for all periods presented to reflect the issuance of shares for the share dividend in respect of 2022.

#### Sales per geographic area<sup>1)</sup> in millions of EUR unless otherwise stated

Philips Group <sup>3</sup> )	5,422	5,062 (7)% (1)%
Growth geographics	1,524	1,486 (2,76 7%
Total mature geographics	3,898	3,575 (6)% (4)%
Other mature geographies	471	408 (137%
North America	2.283	2,004 (12)% (6)%
Western Europe	1.144	1.163 2% 3%
	Q4 2022	Q4 2023 nominal comparable <sup>2)</sup>
		% change

- 1) Sales per geographic area is reported based on country of destination
- 2) Non-FRS financial measure, Refer to Reconciliation of non-FRS information.

  3) Evolution provisions observed to refer of FUR 174 million in Oct 2007 provide in con-
- 3) Excluding provisions charged to sales of EUR 174 million in  $Q4\ 2023$  mainly in connection with the Respironics consent decree, comparable sales growth was 3%.

Amounts may not add up due to rounding

- Comparable sales declined by 1%. Excluding provisions charged to sales of EUR 174 million, mainly in
  connection with the Respirences consent decree, the increase was 3%. This growth was driven by highsingle-digit growth in the Personal Health segment and mid-single-digit growth in the Diagnosis &
  Treatment segment.
- Adjusted BBITA increased to EUR 653 million and the margin improved to 12.9%, Excluding
  provisions charged to sales of EUR 174 million, mainly in connection with the Respironics consent
  decree, Adjusted EBITA amounted to 12.5%, compared to 12.0% in Q4 2022, mainly driven by pricing
  & productivity measures, partly offset by cost inflation.
- Restructuring, acquisition-related and other charges were EUR 547 million, compared to EUR 350
  million in Q4 2022. Q4 2023 includes charges of EUR 363 million in connection with the Respirences
  consent decree and EUR 52 million Respirences field-action running remediation costs. In addition, it
  includes charges in relation to quality remediation actions of EUR 100 million.
- Financial income and expenses resulted in a net expense of EUR 92 million, compared to EUR 78
  million in Q4 2022, mainly from net foreign exchange results including Argentina.
- Investments in associates includes impairments and share of results of associates. Q4 2022 mainly included an impairment of EUR 66 million.
- Income tax expense decreased by EUR 252 million year-on-year, mainly due to lower income before
  tax, one-off recognition of tax credits and higher tax incentives in 2023.
- Net income increased compared to Q4 2022, mainly driven by lower tax charges.

 Comparable sales in mature geographics decreased by 4%. Excluding provisions charged to sales of EUR 174 million, mainly in connection with the Respironies consent decree, mature geographics increased by 1%. In growth geographics, sales increased by 7% on a comparable basis, mainly driven by double-digit growth in Middle East & Turkey, Central & Eastern Europe and Latin America, partly offset by Russia & Central Asia.

#### Cash and cash equivalents balance in millions of EUR

Ner capital exponditures         (227)         rf.8           Öther each flows transletions         25         3           Treasury shares transletions         (149)         448           Changes in delet         260         (15           Other cash flow items         (69)         (3           Net cash flows from discontinued operations         28         2	MATERIAL CONTROL OF THE CONTROL OF T	Q4 2022	Q-J 2023
Prec enth flow!         303         1,12           Net cash flows from operating activities         540         1,21           Net caphile expenditures         (227)         162           Other cash flows from investing activities         25         6           Ticeasury shares transactions         (149)         440           Changes in det         240         15           Other cash flow items         (69)         163           Net cash flows from discontinued operations         28         24	Beginning cash balance	776	1.155
Net capital expenditures         \$40         1,31           Net capital expenditures         (227)         17.5           Other cach flows from investing activities         23         15.5           Thensary shares transactions         (149)         4.40           Changes in debt         260         15           Other cach flow items         600         1,5           Net cach flows from discontinued operations         28         2	Free cash flow!)		1,128
Net capital exponditures         (277)         (186           Other cash flows from investing activities         25         "3"           Treasury shares transactions         (149)         (40           Clausges in cled         240         (37           Other cash flow items         (60)         (33           Net cash flows from discontinued operations         28         24		540	1,310
Other each flows from investing serivities         25         3           Trensury shares transactions         (149)         424           Changes in debt         240         15           Other each flow items         (69)         13           Net each flows from discontinued operations         28         2	Net capital expenditures	(237)	(182)
Treasury shores transactions         (149)         (420)           Changes in debt         240         15           Other cash flow items         (69)         1,8,3           Net cash flows from discontinued operations         22         2	Other each flows from investing activities	25	E G
Changes in debt 240 (5 Changes in debt 240 Km	Trensury shares transactions	(140)	(403)
Other cash flow items (69) (3. Net cash flows from discontinued operations 28		240	(57)
Net each flows from discontinued operations 28 House 1997 2	Other cash flow items	(60)	(32)
Engling cash balance	Net each flows from discontinued operations		20
Esterning than business	Eneling cash balance	1,172	1,869

 $<sup>\</sup>begin{tabular}{ll} 1) & \textbf{Non-IFRS} & \textbf{Imancial measure.} & \textbf{Refer to Reconciliation of non-IFRS information.} \\ \end{tabular}$ 

#### position of not debt to group equity 6 in multions of EUR unless otherwise stated

	September 30, 2023	December 31, 2023
Long-term debt	7.273	7.035
Short-term debt	888	634
Total debt	5,162	7,689
Cash and cash equivalents	1.155	1,869
Net deht	7,407	5,820
Shareholders' equity	L2,675	12.028
Non-controlling interests	37	, 33
Group equity	12,712	12,061
Net debt : group equity ratio <sup>1)</sup>	36:64	33:67

 $<sup>1)\ \ \</sup>mbox{Non-IFRS}$  financial measure. Refer to Reconciliation of non-IFRS information.

- Net cash flows from operating activities increased significantly, mainly driven by improved working capital management. Not cash flows included a cash-out related to the previously announced resolution of the economic loss class action in the US.
   Treasury shares transactions includes share repurchases as part of the EUR 1.5 billion share repurchase program for capital reduction purposes that was announced on July 26, 2021, and share repurchases for
- Long-Term incentive plans, as well as related withholding tax.

  Changes in debt in Q4 2022 included the draw-down of EUR 500 million under the EUR i billion
- credit facility that was announced in October 2022, partly offset by a commercial paper repayment of EUR 200 million.

#### Performance per segment

#### Diagnosis & Treatment

#### Key data in millions of EUR unless otherwise stated

	Q4 2022	Q-1 2023
Sales	2,550	2.497
Soles growth		
Moninal sales growth	13%	(2)%
Comparable sales growth <sup>1</sup>	6°a	5%
Income from operations	186	(32
us a % of sales	7,3%	3,39%
EBITA <sup>L</sup>	232	163
as a % of sales	9.1%	6.590
Adjusted EBITA1	311	259
as a % of sales	12.3%	10.4%
Adjusted EBITDA <sup>13</sup>	3/3	309
as a % of sales	14.6%	12 456

<sup>1)</sup> Non-IERS (insocial measure Refer to Reconciliation of non-IERS information.

#### Connected Care

#### Key data in millions of EUR unless otherwise stated

	(14 2022	Q4 2023
Sales	1,622	1,353
Sales growth		Patalibili yasir
Nominal sales growth	13°a	(17)*•
Companible sales growth 1/2	dea	(11)9•
Income from operations	(97)	(332)
as a % of sales	(6.60%	(24.5)78
EBITA).	(19)	(287)
as a % of sales	p1.3496	(21.3%
Adjusted EBITA <sup>1)</sup>	188	203
as a % of sales <sup>2)</sup>	11.6%	15.006
Adjusted EBITDAD	245	275
us a % of sales	15.1%	20.3%

042022

#### Personal Health

#### Key data in millions of EUR unless otherwise stated

The state of the s	Q4 2022 Q	1 2023
Sales		
Sales growth		150
Nominal sales growth	O <sup>®</sup> o	L°a.
Comparable sales growth <sup>1</sup> ,	(4)° -	74.
Income from operations	173	208
as a % of sales	16.496	19.556
BBITAD	177 [	211
us a % of sales	16.8%	19.7%
Adjusted EBITA11	160	213
as a % of sales	17.0%	Charact.
Adjusted EBITDAD	208	2.13
us a % of sales	19.7%	

<sup>1)</sup> Non-IFRS financial measure. Refer to Reconciliation of non-IFRS information.

#### Other

#### Key data in millions of EUR

	Q-  2022
Sales	194
Income from operations	(91) 16
EBITA <sup>1</sup> )	(88)
Adjusted EBITA <sup>D</sup> of:	(28)
1P Royalties	109 5
haiovation	(33)
Central costs	(73) (69)
Other	an Eller III
Adjusted FBTTDAI)	64 69

<sup>1)</sup> Non-IFRS financial measure. Refer to Reconciliation of non-IFRS information.

- Comparable sales increased by 5%, with high-single-digit growth in Image Guided Therapy.
- Comparable sales in growth geographics showed mid-single-digit growth, mainly driven by double-digit growth in Middle East & Turkey, Central & Eastern Europe and Latin America, and low-singledigit growth in China, partly offset by Russia & Central Asia. Mature geographics recorded mid-singledigit growth, driven by all regions.
- Adjusted EBITA was EUR 259 million and the margin amounted to 10.4%, compared to 12.2% in Q4 2022, mainly due to an unfavorable mix and phasing of production and costs.
- Restructuring, acquisition-related and other charges amounted to EUR 96 million, compared to EUR 78 million in Q4 2022, Q4 2023 includes EUR 81 million charges in relation to quality remediation actions. In Q1 2024, restructuring, acquisition-related and other charges are expected to total approximately EUR 15 million.
- Comparable sales decreased by 11%. Excluding provisions charged to sales of EUR 174 million, mainly in connection with the Respironies consent decree, growth was flat, with high-single-digit growth in Enterprise Informatics.
- Comparable sales in mature geographics showed a double-digit decline, caused by a double-digit decline in North America due to the provisions charged to sales of EUR 174 million, mainly in connection with the Respironics consent decree. Growth geographics showed a mid-single-digit decline, mainly due to a double-digit decline in China, partly offset by double-digit growth in Latin America.
- Adjusted EBITA increased to EUR 203 million and the margin improved to 15.0%. Excluding provisions charged to sales of BUR 174 million, mainly in connection with the Respironics consent decree, Adjusted EBITA amounted to 13.3%, compared to 11.6% in Q4 2022, mainly driven by pricing & productivity measures, partly offset by cost inflation.
- Restructuring, acquisition-related and other charges were EUR 490 million, compared to EUR 207 million in Q4 2022, Q4 2023 includes charges of EUR 363 million in connection with the Respirances consent decree and EUR 52 million Respironies field-action running remediation costs. In addition, it includes BUR 31 million provision for a legal matter and EUR 19 million for quality remediation actions. In Q1 2024, restricturing, acquisition-related and other charges are expected to total approximately EUR 100 million. This includes the costs in relation to the Respironies consent decree.
  - Comparable sales increased by 7%, mainly driven by Personal Care.
- Comparable sales in growth geographics showed double-digit growth, mainly driven by Middle East & Turkey and China. Mature geographics recorded low-single-digit growth, mainly driven by Western Europe.
- Adjusted EBITA increased to EUR 213 million and the margin improved to 19.9%, compared to 17.0% in Q4 2022, mainly driven by increased sales and pricing & productivity measures.

- · Sales decreased by EUR 51 million, mainly due to the phasing of royalty income within the year.
- Adjusted EBITA increased by EUR 5 million, mainly driven by cost savings, partly offset by lower royalty income.
- Restructuring, acquisition-related and other charges amounted to a gain of EUR 40 million, compared to EUR 61 million cost in Q4 2022, Q4 2023 includes a gain of EUR 35 million due to a divestment. In Q1 2024, restructuring, acquisition-related and other charges are expected to total approximately EUR 5

<sup>1)</sup> Non-IFRS financial measure, Refer to Reconciliation of non-IFRS information.

<sup>2)</sup> Excluding provisions charged to sales of EUR 174 million in Q4 2023 mainly in connection with the Respironics consent decree, comparable sales growth was 0% and Adjusted EBITA as a % of sales was 13.3%. The provisions charged to sales similarly affect other metrics as a percentage of sales in the

#### Proposed dividend distribution

A proposal will be submitted to the Annual General Meeting of Shareholders, to be held on May 7, 2024, to declare a distribution of EUR 0.85 per common share, in common shares, against retained earnings.

If the above dividend proposal is adopted, the shares will be traded ex-dividend as of May 9, 2024, at the New York Stock Exchange and Euronext Amsterdam. In compliance with the listing requirements of the New York Stock Exchange and Euronext Amsterdam, the dividend record date will be May 10, 2024.

The number of share dividend rights entitled to one new common share will be determined based on the volume-weighted average price of all traded common shares of Koninklijke Philips N.V. at Euronext Amsterdam on May 9, 10 and 13, 2024. The company will calculate the number of share dividend rights entitled to one new common share (the ratio), such that the gross dividend in shares will be approximately equal to EUR 0.85. The ratio and the number of shares to be issued will be announced on May 15, 2024. Distribution of the dividend (up to EUR 770 million), with delivery of new common shares and settlement of any fractions in cash, will take place from May 16, 2024.

Further details will be given in the agenda with explanatory notes for the 2024 Annual General Meeting of Shareholders. All information included here remains provisional until then.

#### Full-year highlights

#### Philips performance

Key data in millions of EUR unless otherwise stated

	January to	December
	2022	2023
Saics	17,827	18,169
Nominal sales growth	4%	2°•
Comparable sales growth 10.	(3)%	6%
Comparable order intake <sup>3)</sup>	(3)%	(5)%
Income from operations	(1,529)	(115)
as a H of sales	(8.6)%	{0.6}°•
Financial expenses, net	(200)	(H4)
Investments in associates, net of income taxes	(2)	(98)
Income tax (expense) benefit	113	73
Income from continuing operations	(1,618)	(454)
Discontinued operations, net of income taxes	13	(30)
Net income	(1,605)	(463)
Earnings per common share (EPS)		
Income from continuing operations to shareholders <sup>4</sup> (in EUR) - diluted	(1.76)	(0.50)
Adjusted income from continuing operations attributable to shareholders (in EUR) - diluted (1)	0.92	1.25
Net income attributable to shareholders per common share (in EUR) - diluted	(1.75)	(0.51)
EBITAD	192	183
as a % of sales	1.1%	1.6° w
Adjusted EBITA1	1.318	1.921
as a % of sales <sup>2)</sup>	7.40 ₪	10.6%
Adjusted EBITDAD	2.305	2,845
cus a % of sales	12.9%	15.7%

- 1) Non-IFRS financial measure. Refer to Reconciliation of non-IFRS information.
- 2) Excluding provisions charged to sales of EUR 174 million in Q4 2023 mainly in connection with the Respironics consent decree, comparable sales growth was 7% and Adjusted EBITA as n % of sales was 10.5%. The provisions charged to sales similarly affect other metrics as a percentage of sales in the above table.
- 3) Comparable order intake is presented when discussing the Philips Group's performance. For the definition of this measure, refer to chapter 12.4, Other Key Performance Indicators, of the Annual Report 2022.
- Appendix 2022.
  49 Shareholders refers to shareholders of Koninklijke Philips N.V. Per share and weighted average share calculations have been adjusted retrospectively for all periods presented to reflect the issuance of shares for the share dividend in respect of 2022.

Cash and each equivalents balance in millions of EUR

,	January to December	
-	2022	2023
Beginning cash and cash equivalents belonce	2,303	1,172
Free cash flow ()	(961)	1.582
Net cash flows from operating activities	(173)	2,134
Net capital expenditures	(788)	(554)
Other cash flows from investing activities	(698)	(81)
Trensury shares transactions	(174)	(662)
Changes in debt	1,092	(181)
Dividend paid to shareholders	(412)	(2)
Other eash flow items	34	(81)
Net cash flows discontinued operations	(12)	123
Ending cash and cash equivalents balance	6,172	1,869

<sup>1)</sup> Non-IFRS financial measure. Refer to Reconciliation of non-IFRS information.

#### Composition of net debt to group equity by in millions of EUR unless otherwise stated

December :	31, 2022	December 31, 2023
Long-term debt	7.270	7,035
Short-term debt	931	654
Total debt	8,201	7.689
Cosh and eash equivalents	1,172	1,869
Net debt	7,028	5,820
Shareholders' equity	13,249	12,028
Non-controlling interests	34	-33
Group equity	13,283	12,061
Net debt: group equity ruffo <sup>1)</sup>	35:65	33:67

<sup>1)</sup> Non-IFRS financial measure, Refer to Reconciliation of non-IFRS information.

- Comparable sales increased by 6%. Excluding provisions charged to sales of EUR 174 million, mainly
  in connection with the Respironics consent decree, comparable sales growth was 7%. This was mainly
  driven by double-digit growth in the Diagnosis & Treatment segment and mid-single-digit growth in the
  Connected Care segment.
- Income from operations improved to a loss of EUR 115 million, including charges of EUR 575 million Respironics litigation provision, EUR 363 million in connection with the Respironics consent decree, and EUR 224 million Respironics field-action running remediation costs, from a loss of EUR 1,529 million in 2022, which included a charge of EUR 1.5 billion related to goodwill and R&D impairments.
- Adjusted EBITA increased to EUR 1,921 million and the margin improved to 10.6%. Excluding
  provisions charged to sales of EUR 174 million, mainly in connection with the Respironics consent
  decree, Adjusted EBITA amounted to 10.5%, compared to 7.4% in 2022, as a result of increased sales
  and writing & productivity measures partly offset by cost in flation.
- and pricing & productivity measures, partly offset by cost inflation.

  Restricturing, acquisition-related and other charges amounted to EUR 1.739 million, compared to EUR 1,127 million in 2022, 2023 includes charges of EUR 575 million Respironics litigation provision, EUR 363 million in connection with the Respironics consent decree, and EUR 224 million Respironics field-action running remediation costs. In addition, it includes EUR 285 million restructuring charges, mainly related to workforce reduction, and charges in relation to quality remediation actions of EUR 175
- Financial income and expenses resulted in a net expense of EUR 314 million, compared to a not
  expense of EUR 200 million in 2022, 2023 includes higher interest expense, fair value losses on
  minority investments and net foreign exchange losses compared to 2022.
- Income tax expense increased by EUR 40 million year-on-year, mainly due to the tax effect on the
  economic loss class-action settlement provision relating to the Respirance recall, partly offset by oneoff recognition of tax credits in 2023.
- Net income in 2023 improved, driven by higher carnings, offset by EUR 575 million Respironics litigation provision. Net income in 2022 included a charge of EUR 1.5 billion related to goodwill and R&D impairments.
- Net cash flows from operating activities increased, mainly as a result of higher earnings and improved
  working capital management. Net each flows included a cosh-out related to the previously amounced
  resolution of the economic loss class action in the US.
- Net capital expenditures decreased, driven by lower investments in fixed assets and cash proceeds from
  the sale of real estate.
- Other cash flows from investing activities showed an outflow of EUR \$2 million in 2023, compared to EUR 698 million in 2022, which included the acquisitions of Vesper Medical and Cardiologs.
- Treasury shares transactions meintly includes share reputchases for capital reduction and for Long-Term Incentive purposes, as well as related withholding tax.
- Changes in debt in 2022 mainly included new bonds issued of EUR 2 billion, parity offset by bond repayments of EUR 1.2 billion.
- The 2022 dividend was distributed in May 2023 fully in common shares.
- Not each flows from discontinued operations in 2023 reflects a tax refund related to a previously divested business.
- The decrease in net debt to group equity is mainly due to net cash inflows, partly offset by currency translation reductions of equity.

#### Performance per segment

#### Diagnosis & Treatment

Key data in millions of EUR unless otherwise stated

- Marie - Colores - Colore	January to	
	2022	2023
Sales	8,290	
Sulus growth		
Nominal sales growth	6ºè	G.
Comparable sales growth <sup>1</sup>	(1)%•	1956
Income from operations	538	720
us a % of sales	6.5%	8,214
EBITAD	652	SIG
as a % of sales	7.9%	9.3%
Adjusted EBTTA11	788	1,026
as a % of sales	9.5%	11.6%
Adjusted EBITDA1>	1,008	1,239
us a % of sales	12.2%	[4.15s]

<sup>1)</sup> Non-IFRS financial measure, Refer to Reconciliation of non-IFRS information.

Connected Care

Key data in millions of EUR unless otherwise stated

	January to December	
-	2022	2023
Sales	5,268	5,138
Sales growth		
Nominal soles growth	(2)°•	(2)%
Comparable sales growth 1:21	(9)°÷	150
Income from operations	(2,347)	(l.159)
us a % of sales	(44 6)%	(23.3)°e
EBITA <sup>1</sup> /	(764)	(1,020)
as a % of sales	(14.5)%	(19.9)°a
Adjusted EBITA1	111	369
es a % of sales2t	2.100	7.2%
Adjusted EBITDAD	394	623
us a % of sales	7.5°s	12.1%

<sup>1)</sup> Non-IFRS financial measure, Refer to Reconciliation of non-IFRS information.

#### Personal Health

Key data in millions of EUR unless otherwise stated

Jac	anuary to December	
<del></del>	2022	2023
Sales	3,626	3,602
Sales growth		
Nominal sales growth	ǰ5	ON•
Comparable sales growth <sup>1</sup> 1	0%	3%
Income from operations	515	552
as a % of sales	14.2%	15.3%
EBITA <sup>1)</sup>	531	557
us a % of sules	14.6° b	J.S.7%é
Adjusted EBTTA <sup>11</sup>	5.3 B	397
as 4 % of sales	14.8%	16.6%
Adjusted EBTIDA <sup>I</sup> 1	652	698
as a % of sales	18.000	19,4%

<sup>1)</sup> Non-IFRS financial measure. Refer to Reconciliation of non-IFRS information.

#### Other

Key data in millions of EUR

lains.		ary to December	
	2022	2023	
Sales	643	612	
Income from operations	(235)	(183)	
EBITA <sup>1</sup> I	(227)	(179)	
Adjusted EBITAD of:	(119)		
IP Royalties	322	309	
Innovation	(163)	(142)	
Central costs	(258)	(249)	
Other	(189	~	
Adjusted EBITDA <sup>1)</sup>	250	284	

<sup>1)</sup> Non-IFRS financial measure. Refer to Reconciliation of non-IFRS information.

- Comparable sales increased by 11%, driven by double-digit growth in Image Guided Therapy and Precision Diagnosis.
- Comparable sales in mature and growth geographics showed double-digit growth, with strong contributions from North America, Western Europe and China.
- Adjusted EBITA increased to EUR 1,026 million and the margin improved to 11.6%, compared to 9.5% in 2022, driven by increased sales and pricipe & productivity measures, partly offset by cost inflation.
- in 2022, driven by increased sales and pricing & productivity measures, partly offset by cost inflation.

  Restructuring, acquisition-related and other charges amounted to EUR 2.10 million, compared to EUR 136 million in 2022, 2023 includes EUR 31 million charges in relation to quality remediation actions and EUR 73 million restructuring charges, mainly related to workforce reduction.
- Comparable sales increased by 1%. Excluding provisions charged to sales of EUR 174 million, mainly
  in connection with the Respironics consent decree, growth was 5%, driven by double-digit growth in
  Monitoring.
- Comparable sales in growth geographies showed high-single-digit growth, driven by double-digit
  growth in Latin America and high-single-digit growth in China. In mature geographies, growth was flat.
  Excluding provisions charged to sales of EUR 174 million, mainly in connection with the Respironies
  consent decree, mature geographies showed mid-single digit growth, mainly driven by mid-single-digit
  growth in North America and high-single-digit growth in other mature geographies.
- Income from operations improved to a loss of EUR 1,199 million, including charges of EUR 575
  million Respironics litigation provision. EUR 363 million in connection with the Respironics consent
  decree, and EUR 224 million Respironics field-action running remediation costs, from a loss of EUR
  2,347 million in 2022, which included a EUR 1.3 billion goodwill impairment in Sleep & Respiratory
  Care.
- Adjusted EBITA increased to EUR 369 million and the margin improved to 7.2%. Excluding provisions
  charged to sales of EUR 174 million, mainly in connection with the Respironics consent decree.
   Adjusted EBITA margin amounted to 6.9%, compared to 2.1% in 2022, driven by increased sales and
  productivity measures, partly offset by cost inflation.
- Restructuring, acquisition-related and other charges were EUR 1,390 million, compared to EUR 875
  million in 2022, 2023 includes charges of EUR 575 million Respironies litigation provision, EUR 363
  million in connection with the Respironies consent decree, and EUR 224 million Respironies fieldaction running remediation costs. In addition, it includes EUR 64 million restructuring charges, mainly
  related to workforce reduction, and charges in relation to quality remediation actions of EUR 94
  million.
- Comparable sales increased by 3%, strongly driven by Personal Care.
- Comparable sales in mature geographics showed low-single-digit growth, driven by mid-single-digit growth in Western Europe, partly offset by a decline in North America. Growth geographics recorded mid-single-digit growth, driven by double-digit growth in Middle East & Turkey and high-single-digit growth in China, partly offset by a decline in Russia & Central Asia.
- Adjusted BBITA increased to EUR 597 million and the margin improved to 16.6%, compared to 14.8% in 2022, as a result of increased sales and pricing & productivity measures.
- Restructuring, acquisition-related and other charges amounted to EUR 31 million, compared to EUR 7 million in 2022, 2023 includes a EUR 23 million investment re-measurement loss and restructuring charges of EUR 9 million, mainly related to workforce reduction.
- Sales decreased by EUR 31 million, mainly due to lower royalties.
- Adjusted EBITA increased by EUR 48 million, mainly due to cost savings, partly offset by lower royalty income.
- Restructuring, acquisition-related and other charges amounted to EUR 108 million, in line with 2022, 2023 includes EUR 139 million restructuring charges, mainly related to workforce reduction, and a gain of EUR 35 million due to a divestment.

Non-FRS linearcial measure, Refer to Reconculation of non-FRS information.
2. Excluding provisions charged to sales of EUR 174 million in Q4 2023 mainly in connection with the Respironics consent decree, comparable sales growth was 5% and Adjusted EBITA as a % of sales was 6.9%. The provisions charged to sales similarly affect other metrics as a percentage of sales in the above table.

## Forward-looking statements and other important information

## Forward-looking statements

This document and the related oral presentation, including responses to questions following the presentation, contain certain forward-looking statements with respect to the financial condition, results of operations and business of Philips and certain of the plans and objectives of Philips with respect to these items. Examples of forward-looking statements include statements made about our strategy, estimates of sales growth, future Adjusted EBITA \*), future restructuring and acquisition related charges and other costs, future developments in Philips' organic business and the completion of acquisitions and divestments. Forward-looking statements can be identified generally as those containing words such as "anticipates", "assumes", "believes", "estimates", "expects", "should", "will", "will likely result", "forecast", "outlook", "projects", "may" or similar expressions. By their nature, these statements involve risk and uncertainty because they relate to future events and circumstances and there are many factors that could cause actual results and developments to differ materially from those expressed or implied by these statements.

These factors include but are not limited to: Philips' ability to gain leadership in health informatics in response to developments in the health technology industry; Phillips' ability to transform its business model to health technology solutions and services; macroeconomic and geopolitical changes; integration of acquisitions and their delivery on business plans and value creation expectations; securing and maintaining Philips' intellectual property rights, and unauthorized use of third-party intellectual property rights; Philips' ability to meet expectations with respect to ESG-related matters; failure of products and services to meet quality or security standards, adversely affecting patient safety and customer operations; breaches of cybersecurity; challenges in connection with Philips strategy to improve execution and other business performance initiatives; the resilience of our supply chain; attracting and retaining personnel; challenges to drive operational excellence and speed in bringing innovations to market; compliance with regulations and standards including quality, product safety and (cyber) security; compliance with business conduct rules and regulations including privacy and uncoming ESG disclosure and due diligence requirements; treasury and financing risks; tax risks; reliability of internal controls, financial reporting and management process; global inflation. As a result, Philips' actual future results may differ materially from the plans, goals and expectations set forth in such forward-looking statements. For a discussion of factors that could cause future results to differ from such forward-looking statements, see also the Risk management chapter included in the Annual Report 2022. Reference is also made to section Risk management in the Philips semi-annual report 2023

#### Israel

The risk factors discussed in Philips' Annual Report 2022 (section 6.3) include the strategic risk that the company's global operations are exposed to geopolitical and macroeconomic changes. The current situation in Israel further increases economic and political uncertainty and may affect the company's results of operations, financial position and cash flows. Philips is present in Israel with several subsidiaries, mainly in Diagnosis & Treatment and Connected Care, that are primarily involved in manufacturing and research and development (R&D) activities. Please refer to our 2022 Country Activity and Tax Report (p. 37) for further information on our activities in Israel.

### Respironics

Philips has recognized a provision related to the voluntary recall notification in the US/field safety notice outside the US for certain sleep and respiratory care products, based on Philips' best estimate for the expected field actions. Future developments are subject to uncertainties, which require management to make estimates and assumptions. Actual outcomes in future periods may differ from these estimates and affect the company's results of operations, financial position and cash flows. Furthermore, Philips is a defendant in several class-action lawsuits and individual personal injury claims, and is in the process of finalizing a consent decree with the FDA. Given the uncertain nature of the relevant events, and of their potential financial and operational impact and associated obligations, if any, the company has not made any legal provisions in the accounts for these matters, except for the following. In the first quarter of 2023, Philips Respironics recorded a provision in connection with an anticipated resolution of the economic loss class action pending in the US. The provision is subject to final court approval of the negotiated settlement agreement and is based on

Philips' best estimate for the expected settlement amounts, which is, in part, based on the expected number of claims ultimately filed pursuant the settlement once it is approved. Actual outcomes in future periods of the above matters may differ from these estimates and affect the company's results of operations, financial positions and eash flows.

#### Third-party market share data

Statements regarding market share, contained in this document, including those regarding Phillips' competitive position, are based on outside sources such as specialized research institutes, industry and dealer panels in combination with management estimates. Where information is not yet available to Phillips, market share statements may also be based on estimates and projections prepared by management and/or based on outside sources of information. Management's estimates of rankings are based on order intake or sales, depending on the business.

## Market Abuse Regulation

This press release contains inside information within the meaning of Article 7(1) of the EU Market Abuse Regulation.

#### Use of non-IFRS information

In presenting and discussing the Philips Group's financial position, operating results and cash flows, management uses certain non-IFRS financial measures. These non-IFRS financial measures should not be viewed in isolation as alternatives to the equivalent IFRS measure and should be used in conjunction with the most directly comparable IFRS measures. Non-IFRS financial measures do not have standardized meaning under IFRS and therefore may not be comparable to similar measures presented by other issuers. A reconciliation of these non-IFRS measures to the most directly comparable IFRS measures is contained in this document. Further information on non-IFRS measures can be found in the Annual Report 2022.

#### Presentation

All amounts are in millions of euros unless otherwise stated. Due to rounding, amounts may not add up precisely to totals provided. All reported data is unaudited. Financial reporting is in accordance with the accounting policies as stated in the Annual Report 2022. Prior-period amounts have been reclassified to conform to the current-period presentation.

Philips has realigned the composition of its reporting segments effective from April 1, 2023. The most notable change is the shift of the previous Enterprise Diagnostic Informatics business from the Diagnostis & Treatment segment to the Connected Care segment. This business, together with other informatics solutions in the Connected Care segment, now forms the Enterprise Informatics business. Accordingly, the comparative figures for the affected segments have been restated. The restatement has been published on the Philips Investor Relations website and can be accessed here.

Per share calculations have been adjusted retrospectively for all periods presented to reflect the issuance of shares for the share dividend in respect of 2022.

<sup>\*)</sup> Non-IFRS financial measure. Refer to Reconciliation of non-IFRS information

## Condensed consolidated statements of income

in millions of EUR unless otherwise stated

Company of the Compan	Q4 Janua	ry to Decemb	ber
	2022 2023 2	2022	2023
Sales	5,422 5,062 1	7,827	18,169
Cost of sales	(3,201) (3,263) (10	(633)	(10,721)
Gross margin		7,194	7,448
Selling expenses	(1,283) [[(,128)]] [(4,128)]	.621)	(4,524)
General and administrative expenses	()95) ((4))	(671)	(698)
Research and development expenses	(501) (449) : (2	.091)	(1,590)
Impairment of goodwill	(27) (8) (1	,357)	······ (8):
Other business income	26	127	112
Other business expenses	(70) E-11-11 (6)	(109)	(645)
Income from operations	171 : 24 (1	.529)	(115)
Financial income	W 1878 178	58	63
Financial expenses	(92) (109)	(258)	(376)
Investment in associates, not of income taxes	(36) ====-(26)	(2)	(98)
Income before taxes	7 (20) (1	,731)	(526)
Income (ax (expense) benefit	(420) 1000 000 132 1	113	73
Income from continuing operations	(113) 38 (1	(618)	(454)
Discontinued operations, net of income laxes	The control of the co	13	(10)
Net income	(195)	,605)	(463)
a commence and an anti-commence and an anti-commenc	The many constitution of the same of the manufacture and the manufacture of the same of the same of the manufacture of the same of the sam		
Attribution of act income	2 Maria 1980 - 1980 - 1980 - 1980 - 1980 - 1980 - 1980 - 1980 - 1980 - 1980 - 1980 - 1980 - 1980 - 1980 - 1980	an area programming	
Net income attributable to shareholders <sup>1)</sup>	(106) 39 (1	,608)	(466)
Net income attributable to non-controlling interests	· comment of the control of the cont	3	3 2
Income from continuing operations attributable to shareholders 1)		.622)	(446)
Earnings per common share	**************************************		
Weighted average number of common shares outstanding (after deduction of treasury shares) during the period (in the			3,574,757
- basic	and the contract of the contra	0,951	917,419
- diluted		0.951	917.440
Income from continuing operations attributable to shareholders (in EUR)2)	Page 8 agree	7-7-	
- basic	(0.12)	(1.76)	(0,50)
- diluted	and the contract of the contra	(1.76)	(0.50)
Net income attributable to shareholders (in EUR)2.		. 7	V
- basic	(0.11)	(1.75)	(0.51)
- diluted		(1.75)	
- ditures	(Att)	11.101	(0.51)

<sup>1)</sup> Shareholders refers to shareholders of Koninklijke Philips N.V.
2) Per share calculations have been adjusted retrospectively for all periods presented to reflect the issuance of shares for the share dividend in respect of 2022.

## Condensed statements of comprehensive income

## In millions of EUR

1 March 1 March 1 March 1 March 2 Marc	January to December
, , , , , , , , , , , , , , , , , , , ,	2022 2023
Not income for the period	(1,605) (463)
Pensions and other post employment plans:  Remeasurement, before tax	101 (26)
Income lax effect on remeasurements	(co) = 3
Pinancial assets fair value through OCI:	FE - 18 4 BAN TO DE BETTE DE COMPTE DE LA LABORITATION DE COMPTE DE CONTRACTOR DE CONT
Net ourrent-period change, before tax	(32)
Income tax effect on net current-period change	1 5
Total of Rems that will not be reclassified to Jacome statement	49 2 3 3 3 3 3 3 3 3 3 3 3 3 3 3 3 3 3 3
Currency translation differences:  Net current-period change, before tax	748 (379).
Income tax effect on net current-period change	2
Reclassification adjustment for (gain) loss realized	- (26)
Reclassification adjustment for (gain) loss realized, in discontinued operations	
Cush flow hedges:  Net current-period change, before tax	(29)
Income lax effect on net current-period change	(10)
Reclassification adjustment for (gain) loss realized	63
Total of items that are or may be reclassified to Income Statement	774 (597)
Other comprehensive become for the period	823 (637).
Total comprehensive income for the period	(782)
Total comprehensive income (loss) attributable to:	
Shoreholders of Koninklijke Philips N.V.	(786)
Non-controlling interests	4

## Condensed consolidated balance sheets

in millions	of	E	JΒ
-------------	----	---	----

Non-current assets:		
Property, plant and equipment	2,638	2.483
Goodwill	10,238	9,876
Intongible assets excluding geodwill	3,526	3.190
Non-current receivables	279	193
Investments in associates	537 \ \ \ \ \ \ \ \ \ \ \ \ \ \ \ \ \ \ \	186
Other non-current financial ussets	66D	
	4	
Non-current derivative l'inancial assets		
Deformed lax assets	2,419	2.627
Other non-current assets	98	93
Total non-current assets	29,429	19,466
Current assets:		
Inventories	4,049	3:491
Other current financial assets	11 (12)	
Offer current assets	490	500
Current derivative financial assets	123	
Income har receivable	222	220
Current recoivables	4,(15	3.733
Assets classified as held for sale	77	79
Cash and cash equivalents	1,172	(1
	10,259	1.869 9.940
Total current assets		
Total assets	30,688	29,406
Equity:		7 (m. 1914) 2 (m. 1914)
Equity.	13,249	12,028
Common shares	/78	188
Copital in excess of par value	5,023	3,827
Reserves	1,488	
Other	6,558	5,139
Non-controlling interests	34	
Group equity	13,283	12,061
минеруфа).	1 1 1 1 1 1 1 1 1 1 1 1 1 1 1 1 1 1 1	
Non-current liabilities:	\$1.00 mm m	
Long-term debt	7,270	7,035
Non-current derivative financial liabilities	4	3
Long-term provisions	1,097	L035
Deferred tax liabilities	91	71
Non-current contract liabilities	315	469
Non-current tax liabilities	435 Vanisa	390
Other non-current liabilities	60	54
Conta non-current Habilities	9,471	9.058
10-14 ROH-CHTTAL INCOLLEC	3,411	-3.U.So
Current liabilities;		
Short-term debt	931	654
Current derivative financial liabilities	207	7
Income (ax payable	40 >====================================	89
Ассоция payable	1,968	1.917
Accrued liabilities	1,626	1,887
Current contract liabilities	1,6%	
Short-term provisions	1,018	1,463
Dividend payable	The state of the s	11
Liabilities directly associated with assets held for sale	The second secon	
Other current fiabilities	448	414
	7,934	N.187
Fotal current liabilities		

## Condensed consolidated statements of cash flows

in millions of EUR

	January to D	
	2022	202
Cush flows from operating activities:		
Net income (loss)	(1,605)	(46
Results of discontinued operations - net of income tax	(13)	,
Adjustments to reconcile net fusome to net each provided by (used for) operating activities:		
Depreciation, amortization and impainment of assets	i,602	1,2
Impairment of goodwill	1,357	
Shore-based compensation	95	harry, adding
Not loss (gain) on sale of assets	(115)	60
Interest income	(25)	, i i
Interest expense on debt, barrowings and other liabilities	226	
Investments in associates, net of income taxes	112	· · · · · · · · · · · · · · · · · · ·
Income taxes	(113)	(
Decreme (increase) in working capital:	(462)	
Decrease tincrense) in receivables and ather current assets	(342)	2
Decrease (increase) in involuncies	(572)	2
Increase (decrease) in accounts payable, accrued and other current liabilities	52	3
Decrease (increase) in non-current receivables and other assets	1	
Increase (decrease) in other liabilities	(84)	, gilling i karaling Ø
Increase (decrease) in provisions	(199)	
Other items	(39)	\$100 miles
Interest received	15	
Interest poid	(205)	(25
Dividends received from investments in associates	12	
Income taxes paid	(333)	(15
Net cash provided by (used for) operating activities	(173)	2,1
Cash Nows from investing activities:		
Net capital expenditures	(78B)	155
Purchuse of intangible assets	(105)	
Expenditures on development assets	(257)	Ω6
Capital expenditures an property: plant and equipment	(444)	ė.
Proceeds from siles of property, plant and equipment	18	
Net proceeds from (eash used for) derivatives and current financial assets	(72)	
Purchase of other non-current [mancial assets	(116)	
Proceeds from other non-current financial assets	78	
Purchase of businesses, net of eash acquired	(712)	
Net proceeds from sale of interests in businesses, net of cash disposed of	124	
Not cash provided by (used for) investing activities	(1,187)	( <b>c</b>
Cash flows from financing activities:		
Proceeds from issuance of (payments on) short-term debt	47	
Principal payments on stion-term portion of long-term debt	(1,472)	(7:
Proceeds from issuages of long-term debt	2,516	
Re-issuance of Irrasury shares	12	
Perchase of treasury shares	(187)	(66
Dividend paid to shareholders <sup>1)</sup>	(412)	lg
Dividend paid to shareholders of non-controlling interests	(6)	
tof cash provided by (used for) financing activities	500	(8
fet cash prayided by (used for) continuing operations	(1,160)	
fet cash provided by (used for) discontinued operations	((2)	
fet eash provided by (used for) continuing and discontinued operations	(1,172)	7
(Tiect of changes in exchange rates on cash and cash equivalents	41	······································
ash and cash equivalents at the beginning of the period	2.303	
Cash and cash equivalents at the end of the period	1,172	

 $<sup>\</sup>begin{tabular}{ll} 1) & Shareholders refers to shareholders of Koninklijke Philips N.V. \\ \end{tabular}$ 

For a number of reasons, principally the effects of translation differences, certain items in the statements of cash flows do not correspond to the differences between the balance sheet amounts for the respective items. Amounts may not add up-due to rounding.

## Condensed consolidated statements of change in equity

In millions of EUR

	Artenti dinere	Capital In Secus of	The washing the thirty of the state of the s	OSA TOWN HEERS S	Carefrey Installates affected	5 Retired technic	Treather a tree a tree a	(Ion street walked cooking	-ieruthkalinei illueste	Group Chird
				reserves		etl	ter			
Bulance as of January 1, 2022 Total comprehensive income (loss) Dividend distributed	177	4,646	(344)	(25) 23	1.117 749	9,344 (1,527) (741)	(476)	14,139 (786) (412)	36 4 (6)	14,475 (782) (418)
Transfer of gain on disposal of equity investments at FVTOCI to retained earnings			(I)			1				-
Purchase of ireasury shares Re-issuance of ireasury shares		(43)		9 -19:11:11		(28)	(24) 77	(24)		(24)
Forward contracts						76	(140)	(64)		(64)
Share call options							(12)	(6)		(6)
Cancellation of treasury shares	(2)	********				(298)	299			
Share-based compensation plans		95						. 95		95
Income tax share-based compensation plans	.,	1						1	···	1
Bulance as of December 31, 2022	178	5,025	(376)	(2)	1,866	6.832	(275)	13.2.19	34	13.283
Bulance as of January 1, 2023	178	5,025	(376)	(2)	1,366	6.832	(275)	13.2.19	31	13,283
Total comprehensive income (loss)  Dividend distributed		741	(17)	8	(604)	(438) (816)		(1,101)	(3)	(1.100)
Transfer of gain on disposal of equity investments at IVTOCI to retained earthings			· · · · · · · · · · · · · · · · · · ·			(4)				
Purchase of treasury shares						- 2000 1 100 100 200 200				
Re-issuance of treasury shares		(29)				(24)				
Forward contracts Share call options						463	(60R)	(49)		(143)
Cancellation of treasury shares	(A)					(563)	566			
Share-based compensation plans		gs				, Langue Marie		EN		68
Income fax share-based compensation plans										2-
Bulance as of December 31, 2023	-183	5.827	(390)		1.163	5.402	(262)	12,028	33	12.066

## Reconciliation of non-IFRS information

Certain non-IFRS financial measures are presented when discussing the Philips Group's performance:

- · Comparable sales growth
- Adjusted income from continuing operations attributable to shareholders
   Adjusted income from continuing operations attributable to shareholders per common share (in EUR) diluted (Adjusted EPS)
- EBITA
- Adjusted EBITA
   Adjusted EBITDA
- Free eash flow
- Net debt : group equity ratio, refer to Fourth-quarter highlights and Full-year highlights

For the definitions of the non-IFRS financial measures listed above, refer to chapter 12.3, Reconciliation of non-IFRS information, of the Annual Report 2022 and to the Forward-looking statements and other important information.

#### Sales growth composition in %

The second secon	, , , , , , , , , , , , , , , , , , ,	Q4 2033				January to Dec	ember	
	diverg lanjuten	consolidation changes	currency effects	comparable growth	nominal growth	consolidation changes	enmoney effects	comparable growth
2023 versus 2022								
Diagnosis & Treatment	(2.1)º6	0.0%	6.7%	4.6%	6.440	D 2° 5	43%	11,1%
Connected Care	(16.6)*•	0.6%	4.5%	(11.25%	(2.5%)	0.3*•	3.3%	
Personal Health	1,3%	0.0%	5.7%	7.0%	(0.7)**	0,0*\$	3,9%	3.2°•
Philips Group	(66)%	0.3%	5.8%	(0.6)%	1.9%	0.2%	3.9%	6.0%

Adjusted income from continuing operations attributable to shareholders 1) in millions of BUR unless otherwise stated

	Q4		January to E	January to December	
	2022	2023	2022	2023	
Net income	(105)		{1,6(15)	(463)	
Discontinued operations, net of income taxes	(8)		(13)	10	
Income from continuing operations	(113)	38	(1,618)	(454)	
Income from continuing operations attributable to non-controlling interests			(3)	(2)	
Income from continuing operations attributable to shareholders	(113)	39	(1,622)	(450)	
Adjustments for:					
Amortization and impairment of neguired intengible assets	104	74	363	290	
Impelment of goodwil	27		1,357	ÿ.	
Restructuring and acquisition-related charges	117	49	202		
Other items:	233	498	925	1.358	
Respirantes Bilgation provision		part of the second		375	
Respirances field-action consecued to the interpolad consent decises	83	363	250	363	
Respirantes field-action running remadiation costs	63	52	210	224	
Quality remediation actions			39	/23	
investment re-measurement loss					
Portfolio realizament charges			109	200000000000000000000000000000000000000	
R&D project impoirments			134		
Provision for a legal matter b	60	31	69	31	
Impairment of assets in S&RC			39		
Gain on divestment of business		(33)		(3.5)	
Renativing items		(12)	es		
Nel finance expenses			(4)	2 18	
Tax impact of adjusted items and tax only adjusting items	(7)	(293)	(376)	***************************************	
Adjusted income from continuing operations attributable to shareholders <sup>t)</sup>		381		1,148	
Enraings per common share:					
Income from continuing operations attributable to shareholders <sup>5</sup> ) per common share (in EUR) - diluted	(0.12)	0.04	(1.76)	(0.50)	
Adjusted income from continuing operations statistatable to shareholders's per common share (EUR) - diluted	0.39	0.41	0.92	1.25	

 $<sup>^{1)}</sup>$  Shareholders refers to shareholders of Koninklijke Philips N.V.

<sup>1)</sup> Shareholders refers to shareholders of Komistijke Philips N.V.
2) Including provisions charged to sales of EUR 174 million in Q4 2023 mainly in connection with the Respironics consent decree.
3) Shareholders refers to shareholders of Koninklijke Philips N.V. Per share and weighted average share calculations have been adjusted retrospectively for all periods presented to reflect the issuance of shares for the share dividend in respect of 2022.

	Philips Group	Diagnosis & Treatment	Connected Core	Personal Health	Other
Q4 2023				-107-11-11-1	11
Netairone	38				
Discontinual operations, net of income taxes					
Indome lax expense	(132)				
Investments in associates, net of income taxes	26				
Pinancial expenses	109				
Figancial income	(17)			er en en skil delikirkend. Je jamijan ji en jihen	
Income from operations	24	132	(332)	208	16
Amortization and impairment of acquired intangible assets	10 (10 )	24			2
Impairment of goodwill					
EBITA	106	163	(287)		18
Restructuring and acquisition-related charges.			37.	2	(4)
Olber Henris	498	81	453		Q61
Respuests field-schim connected to the unicipated content decises	30		365		
Respiraties field-action running remediation costs	52		52		
Quality remediation actions					
Provision for a legal matter!			3)		
Guin an divestment of historiess	(35)				(33)
Remoining ilens	(13)		and the second		a
Adjusted EBITA	653	259		2L3	(23)
Depreciation, amortization and impairment of fixed assets and other inlangible assets	253	50 141	82	30	92
Adding back impairment of fixed assets included in Restructuring and acquisition-related charges and Other items	(li)		(10)		- 03.
Adjusted EBITDA	896	309	275	2.43	69
January to December 2023			روست متكلف الكوام فالأرزاء		
Net income	(463)				
Discontinued operations, net of income taxes	Įū.				
Income tax benefit	(73)				
Investments in associates, net of income taxes	98				
Financial expenses	376				
Financial incomit	(63)				
Income from operations	(115)	720	(1.199)	567	
	296	20	178	14	(188)
Amortization and impairment of acquired intangible assets	1 201 1 2 2 2 2 2 2 2 2 2 2 2 2 2 2 2 2		478-	14.,	
Inpainent of goodwil	8	8			***********
EBÍTA	183	816	(1,620)	567	(179)
Restructuring and acquisition-related charges	381	118	115	9	140
Other Henry:	1.358	92	1,275	22	(32)
Respirantes Utigation provision	575		375		diamenta de
Respirates field-action consected to the unterpoted covery decreal:	363				
Respirantes field-action running realediction costs	234		-224		
Quality remediation actions	175				
Provision for a legal matter!)	31		31		
Investment re-mensurement loss				25	
Gain on divestment of business	735)				13.57
Requiring thems			μJ	(1)	
Atljusted EBITA		1,026	369	K97	(71)
Depreciation, amortization and impairment of fixed assets and other intangible assets	971	217	267	101	385
Adding back impainment of fixed assets included in Restructuring and acquisition-related charges and Other items		(4)	(14)		(30)
Adjusted EBITDA	2,845	1,239	633	698	284

Net income   105	173 (51) 4 3 177 (88) 10 39 (6) 22
Income tax benefit	177 (88) 10 39
Investments in essociates, net of income taxes   86   7   7   7   7   7   7   7   7   7	177 (88) 10 39
Planecial expenses   92	177 (88) 10 39
Pinancial Income         (1-4)           Income from operations         171         186         (97)           Amostization and impuinment of acquired intangible assets         18         4         51           Importance of quotiviti         27         27         28           EBITA         301         323         (19)           Restructuring and acquisition-related charges         117         18         49           Other iense         233         60         158           Respiratoris field-action provision         35         5         65           Provision for a rigal matter         65         60         60	177 (88) 10 39
Incesse from operations         171         185         97)           Amortization and importance of acquired intangible assets         104         36         51           Importance of goodwill         27         22         22           EBITA         301         232         (19)           Restructuring and ocquisition-related changes         117         18         49           Other lenax         233         60         138           Respiration field-action provision         65         25           Respiration field-action rouning remediation costs         65         66           Provision for a legal matter         69         60	177 (88) 10 39
Americation and impainment of acquired intangible assets         104         46         51           impainment of poculvill         27         27           EBITA         301         232         (10)           Restructuring and ocquisition-related charges         117         18         49           Other spirms (as field-acction provision         23         60         188           Respirantics field-acction remains feel deather coats         65         85           Frontision for a legal matter         69         60	177 (88) 10 39
Importantial of positivitil         27         28           EBITA         30         32         (19)           RESENTACTING and occupitation-related changes         17         18         49           Other items:         23         60         158           Respiration for the compression         65         85           Respiration for a figuration for a figuration for a figuration for a figuration.         69         60	177 (88) 10 39
EBITA         301         332         (19)           Resultating and ocquisition-related charges         117         18         49           Other items         233         60         158           Resultants field-action provistion         65         85           Resultants field-action counting remediation costs         65         65           Provision for a rigal matter         60         60         60	10 39
Restructuring and ocquisition-related changes         117         18         49           Other leans:         233         60         188           Respirantica field-nettion provision         65         85           Respirantics field-nettion counting remediation costs         65         65           Provision for a legal matter         69         65	10 39
Ohe: items:         227         60         158           Respirating field-action provision         63         85           Respirating spell-action rouning remediation costs         61         65           Fravision for a legal matter         69         60	CONTRACTOR OF STREET
Respirantes field-action provision         53         85           Respirantes field-action counting remediation costs         63         63           Provision for a legal matter         69         69	(6) 22
Respirantes field-action counting remediation costs 55 65  Provision for a legal matter 65 65	***************************************
Provision for a legal matter 69 69	
DEPARTMENT OF THE PART OF THE	
Description from the second section of the second section of the second section of the second section of the second section se	
Remaining Items 26 - 10	(6) 22
Adjusted EBITA 651 331 688	180 • (28)
Depreciation, amortization and impoinment of fixed assets and other intangible assets 277 62 71	28 116
Adding back impriment of fixed assets included in Restructuring and acquisitron-related charges and Other items (37) 1 (13)	D (24)
Adjusted EBTDA 891 373 248	208 64
Japany to December 2022	
ayang mpilipanga ngangan amamin an ini ngaga membahanan galamang mengang mengang nganggang mengang mengang salah garang sa	0 1 1 0 <b>0 10 10 10 10 10 10 10 10 10 10 10 10 10</b>
Net income (1,605) Discontinued operations, net of income taxes (15)	
Discounted operation, and of include lasked	
Investments in associates, net of income taxes 2	
Threatments in institutions, just on income unless  258	
Tritagiant (Spiercom	and the second second second
	515 (235)
Americantin and impairment of acquired intangible assets 36 115 226	313 \1235)
Imparment of stophical reading states 3.33 1.33 2.33 1.33 1.33 1.33 1.33 1.33	
I 1557 1.557 Impairment of goodwin 1,557 1.557 I 25 652 [76]	531 (227)
Restructuring and acquisition-related charges         202         3         125           Ollier items:         225         133         750	(4) 46
Otto cuents. 25 15 78  Respirate field-action provision 25 50  50  50  50  50  50  50  50  50  50	(H) H0
RkD project impairment 15 % 59	
Provision for a legal nutter 60 60	
Onally runchiation cations 59 59	,
Impoinment of assets in S&RC 39 59	
Rosaching tiens 63 - 24	(6) 46
Adjusted EBITA 1,318 788 111	538 (119)
Depraciation, amortization and impairment of fixed asserts and other intangible asserts 1,239 302 420	117 406
Adding back impairment of fixed assets included in Restructuring and acquisition-related changes and Other items (252) (83) (136)	{3} {30;
Adjusted EBITDA 2.385 1,668 394	652 250

i) Including provisions charged to sales of EUR 174 million in Q4 2023 mainly in connection with the Respironics consent decree.

## Composition of free cash flow in millions of EUR

	Q1	January to December
•	2022 2023	2022 2023
Net eash provided by operating activities	540	(173) 2.136
Not capital expenditures	(237) (182)	(788) (554)
Purchase of intengible assets	(20)	(105)
Expenditures on development assets	(5")	(257)
Capital expenditures on property: plant and equipment	(164)	(44) (349)
Proceeds from disposals of property, plant and equipment	10	18 [70]
Free cash flow	303 :	(961) 1,582

## Philips statistics

in millions of EUR unless otherwise stated

	2022			2023		
	QJ	Q2	Q3	Q1	Q1 Q2 Q3 Q4	
Sales	3,918	4.177	4.310	5,422	4.470 4.471 5.062	
Neminel sales growth	2*.	(1)°•	-100	[D%	698 7% Pe (7)%	
Comparable sales growth!	(4j\$-0	(7)° è	(5)°.	3%	6°i 9°i 11°i (1)'i	
Comparable order intake <sup>2</sup> )	5*•	[ªè	(6)°.¢	(8)%c	0% (8)% (5)% (5)%	
Gross margin	1,511	1.731	1.730	2,221	1,755 1,961 1,933 1,798	
as a % of sales	58.6%	41.4% 3)	40.1%	41.096	42.186 43.996 43.2% 35,5%	
Selling expenses	(1,066)	(1,115)	(1,157)	(1,283)	(1,079) (1,112) (1,114) (1,220)	
us a % of soles	(27.2)%	(26.7)%	(26.8)%	(23, 7)%	(25.9)%         (24.9)%         (24.9)%           (24.1)%             (24.1)%             (24.1)%                         (24.1)%	
G&A expenses	(155)	(146)	(175)	(195)	(158) (157) (150) (143)	
us a % of sales	(4.0)%	(3.5)%	(4.1)%	r3.6)%	(3.8)% (3.5)% (3.4)% (2.8)%	
R.&J.) expenses	(493)	(486)	(612)	(501)	(528) (468) (445) (419)	
us a % of sales	(12.6)%	(11.6)%	(14.2)%	(9,2)%	(12.7)56 (10.5)76 (10.9)76 (10.9)76	
Income from operations	(181)	u	(1,529)	171	(583) 221 224 24	
as a % of sules	14 9%	123%	135.5)%	5.2%	(14.0)56 4.5% 5.0% 0.5%	
Net income	(151)	(20)	(1,329)	(105)	(665) 7.4 90 38	
Income from continuing operations attributable to shareholders-h per common share in EUR - diluted	(0.17)	(0.03)	(1.44)	(0.12)	(0.72) 0.08 0.10 0.04	
Adjusted income from continuing operations attributable to shareholders <sup>4)</sup> per common share in EUR - diluted <sup>1)</sup>	D. 15	0.14	0.24	0.39	0.28 0.33 0.41	
EBITA1)	(107)	92	(94)	301	(510)	
as a % of sales	(2.7)%	2.2%	(2.2)%	3.6%	12.2724 6.5% 6.6% 5.6% 198	
Adjusted EBITAL	243	216	209	651	358 <sup>-3-1</sup> 453 457 <sup>-3</sup> } 653	
us n % of sales	6.2%	5.2%	4.836	12.09%	E 674 10.194 10.296 12.995	
Adjusted EBITDAD	488	461	466	891	575 681 693 3 1 896	
as a % of sales	12.5% 3)	13.098	10.8%	16.1%	15.886 15.296 13.5% 17.79s	

1) Non-IFRS financial measure. Refer to Reconcitiation of non-IFRS information.
2) Comparable order intake is presented when discussing the Phillips Group's performance. For the definition of this measure, refer to chapter 12.4, Other Key Performance Indicators, of the Annual Report 2022.
3) Contain rounding difference.
4) Shareholders refers to shareholders of Koninklijke Phillips N.V. Per share and weighted average share calculations have been adjusted retrospectively for all periods presented to reflect the issuance of shares for the share dividend in respect of 2022.

Philips statistics in millions of EUR unless otherwise stated

The second of th	2022			2023				
•	January- Mareh	January- Jane	January- September	January- December	January- March	January- June	January- September	January- December
Sales	3,918	8,095	12,405	17,827	4.167	8,636	13.107	18,169
Nominal sales growth	2%	()%•	200	4*.	6%	7*4	6%	2%
Comparable snics growth!	(4)e <sub>v</sub>	(5)%i	(5)°•	(35%	6%	H. S.	994	
Comparable order intake 2)	500	3••	(1)°•	(3 Pu	976	(4)⁴*	(6)%	(5)%
Gross margin	1,511	3,24,3	4,973	7,194		3,717	5,650	7,148
as a % of sales	33.696	J0.1%	40,1%	10,4%	421%	45.6%	45.186	41.UM
Selling expenses	(1.066)	(2,181)	(3,338)	(4,621)	(1,679)	(2,191)	(3.304)	(4.524)
as a % of sales	12".2194	126.9196	126.9196	125.93%	(35.9)%	125.4/16	125,2596	(24.9)%
G&A expenses	(155)	(301)	(476)	(671)	(158)	(3U)	(465)	(608)
as a % of sales	t4 6096	(3 7)96	13.8196	(5.8/%	£ 87%	(5,64%	(3.5)56	(3,3)36
R&D expenses	(493)	(979)	(1,590)	(2,091)	(528)	(596)	(1,441)	(1.890)
as a % of sales	(12.6)%	(12.1)%	(12.89%	(11.7)%	112.71%	J11.5594	ç11.0p%	(10.75%
Income from operations	(181)	(170)	(1,700)	(1,529)	(583)	(362)	(139)	(115)
as a % of sales	(4.61%	(2.1)%	(13.7)96	(8,0)56	(14.0)96	(4.20%	72.1)54	(0.0)11
Net income	(151)	(171)	(1,500)	(1,605)	(665)	(591)	(501)	(463)
Income from continuing operations attributable to shareholders3, per common share in EUR - diluted	(0.17)	(0.19)	(1.64)	(1.76)	(0.72)	(0.64)	(0.54)	(6.56)
Adjusted income from continuing operations attributable to shareholders <sup>31</sup> per common share in EUR - diluted <sup>1)</sup>	0.15	0.29	0.53	0.92	0.21	0.50	683	1.25
EBITA <sup>1)</sup>	(107)	(15)	(109)	192	(510)	-4218) 4)	77	183
as a % of sales	(2.7)96	(0.2)%	r0.91%	1.196	12.2136	12.5196	666	L024
Adjusted EBITA 19	243	-159	667	L,31B	358 11	811.43	1,368	1,921
us a % of sales	6.2%	5.7%	5.4%	7.496	2.0%	9.01	× 796	10.6%
Adjusted EBITDAD	488	948	1,414	2,305	575	1,756	1,949	2,845
as a % of sales	12.5% 41	11.796	11.496	12.9%	13.826	14.593	11.9%	25.796
Number of common shares outstanding (after deduction of treasury shares) at the end of period (in the meands)	869,298	SR5,316	885,348	221'131	851,539	920,035	915,987	986.403
Shareholders' equity per common share in EUR	16.64	16.63	16.31	15.03	13.99	13.18	13.84	13.27
Net debt : group equity ratio1)	28:72	31:69	34:66	35;G\$		37:63	36:64	33.67
Total employees at end of period	78,548	78,831	79,097	77,233	73.712	71,519	70.741	69,656

- 1) Non-IFRS financial measure, Refer to Reconcitiation of non-IFRS information.
- 1) Non-IPRS financial measure, Refer to Reconcibitation of non-IPRS information.
  2) Comparable order intake is presented when discussing the Philips Group's performance. For the definition of this measure, refer to chapter 12.4, Other Key Performance Indicators, of the Annual Report 2022.
  3) Shareholders refers to shareholders of Koninklijke Philips N.V. Per share and weighted average share calculations have been adjusted retrospectively for all periods presented to reflect the issuance of shares for the share dividend in respect of 2022.
  4) Contain rounding difference.

€ 2024 Koninklijke Philips N.V. All rights reserved.

https://www.philips.com/investorrelations





•

.



# KONINKLIJKE PHILIPS NV

FORM 20-F
(Annual and Transition Report (foreign private issuer))

# Filed 02/21/23 for the Period Ending 12/31/22

Telephone 31 20 59 77777

CIK 0000313216

Symbol PHG

SIC Code 3844 - X-Ray Apparatus and Tubes and Related Irradiation Apparatus

Industry Advanced Medical Equipment & Technology

Sector Healthcare

Fiscal Year 12/31

## Powered by EDGAROnline



## **UNITED STATES**

## SECURITIES AND EXCHANGE COMMISSION

	Washingt	ton, D.C. 20549	
	For	m 20-F	
	(M	lark one)	•
☐ REGISTRATION STATEMEN	NT PURSUANT TO SECTIO	N 12(b) OR (g) OF THE SECURIT	TIES EXCHANGE ACT OF 1934
		OR	
ANNUAL REPORT PU	JRSUANT TO SECTION 13	OR 15(d) OF THE SECURITIES E	XCHANGE ACT OF 1934
	For the fiscal year e	ended December 31, 2022	
		OR	
☐ TRANSITION REPORT	PURSUANT TO SECTION 1	13 OR 15(d) OF THE SECURITIES	EXCHANGE ACT OF 1934
		OR	
☐ SHELL COMPANY REPOR	RT PURSUANT TO SECTION	N 13 OR 15(d) OF THE SECURIT	ES EXCHANGE ACT OF 1934
Date of e	event requiring this shell	company report	*****
For the transition peri-	od from	to	<del> </del>
	Commission file	number 001-05146-01	
	KOMINIKELI	VE DUILIDS NIV	

## KONINKLIJKE PHILIPS NV

(Exact name of Registrant as specified in its charter)

## **ROYAL PHILIPS**

(Translation of Registrant's name into English)

## The Netherlands

(Jurisdiction of incorporation or organization)

## Philips Center, Amstelplein 2, 1096 BC Amsterdam, The Netherlands

(Address of principal executive offices)

Marnix van Ginneken, Chief ESG & Legal Officer

# +31 2059 77232, marnix.van.ginneken@philips.com, Philips Center, Amstelplein 2, 1096 BC Amsterdam, The Netherlands

(Name, Telephone, E-mail and/or Facsimile number and Address of Company Contact Person)

Securities registered or to be registered pursuant to Section 12(b) of the Act.

Title of each class	Trading Symbol(s)	Name of each exchange on which registered
Common Shares - par value	PHG	New York Stock Exchange
Euro (EUR) 0.20 per share		

Securities registered or to be registered pursuant to Section 12(g) of the Act.

None

(Title of class)

Securities for which there is a reporting obligation pursuant to Section 15(d) of the Act.

None

(Title of class)

Class
KONINKLUKE PHILIPS NV
Common Shares par value EUR 0.20 per share

Outstanding at December 31, 2022 881.480.527 shares

Indicate by check mark if the registrant is a well-known seasoned issuer, as defined in Rule 405 of the Securities Act. 🖂 Yes 🗆 No

If this report is an annual or transition report, indicate by check mark if the registrant is not required to file reports pursuant to Section 13 or 15(d) of the Securities Exchange Act of 1934.  $\square$  Yes  $\boxtimes$  No

Note - Checking the box above will not relieve any registrant required to file reports pursuant to Section 13 or 15(d) of the Securities Exchange Act of 1934 from their obligations under those Sections.

Indicate by check mark whether the registrant (1) has filed all reports required to be filed by Section 13 or 15(d) of the Securities Exchange Act of 1934 during the preceding 12 months (or for such shorter period that the registrant was required to file such reports), and (2) has been subject to such filing requirements for the past 90 days. 

No

Indicate by check mark whether the registrant has submitted electronically every interactive Data File required to be submitted pursuant to Rule 405 of Regulation S-T (§232.405 of this chapter) during the preceding 12 months (or for such shorter period that the registrant was required to submit such files). 🗵 Yes 🗆 No

Indicate by check mark whether the registrant is a large accelerated filer, an accelerated filer, a non-accelerated filer, or an emerging growth company. See definition of "large accelerated filer," "accelerated filer," and "emerging growth company" in Rule 12b-2 of the Exchange Act.

Large Accelerated Filer  $\boxtimes$  Accelerated filer  $\square$  Non-accelerated filer  $\square$  Emerging growth company  $\square$ 

If an emerging growth company that prepares its financial statements in accordance with U.S. GAAP, indicate by check mark if the registrant has elected not to use the extended transition period for complying with any new or revised financial accounting standards† provided pursuant to Section 13(a) of the Exchange Act. 

□

† The term "new or revised financial accounting standard" refers to any update issued by the Financial Accounting Standards Board to its Accounting Standards Codification after April 5, 2012.

Indicate by check mark whether the registrant has filed a report on and attestation to its management's assessment of the effectiveness of its internal control over financial reporting under Section 404(b) of the Sarbanes-Oxley Act (15 U.S.C. 7262{b}) by the registered public accounting firm that prepared or issued its audit report. ⊠

If securities are registered pursuant to Section 12(b) of the Act, indicate by check mark whether the financial statements of the registrant included in the filing reflect the correction of an error to previously issued financial statements.

Indicate by check mark whether any of those error corrections are restatements that required a recovery analysis of incentive- based compensation received by any of the registrant's executive officers during the relevant recovery period pursuant to §240.10D-1(b).

Indicate by check mark which basis of accounting the registrant has used to prepare the financial statements included in this filing:

U.S. GAAP 
International Financial Reporting Standards as issued by the International Accounting Standards Board 
Other 
Other

If "Other" has been checked in response to the previous question, indicate by check mark which financial statement item the registrant has elected to follow, 🗅 ltem 17 🗆 Item 18

If this is an annual report, indicate by check mark whether the registrant is a shell company (as defined in Rule 12b-2 of the Exchange Act), 🗌 Yes 🛭 No

## **Contents**

- 1 Introduction
- 2 Forward-looking statements
- 3 Form 20-F cross reference table
- 4 Message from the CEO
- 5 Board of Management and Executive Committee
- 6 Strategy and Businesses
  - 6.1 Our strategic focus
  - 6.2 How we create value with sustainable impact
  - 6.3 Materiality analysis
  - 6.4 Our businesses
  - 6.5 Our geographies
  - 6.6 Supply chain and procurement
- 7 Financial performance
  - 7.1 Performance review
  - 7.2 Taxation
- 8 Environmental, Social and Governance
  - 8.1 ESG reporting framework
  - 8.2 Philips' ESG commitments
  - 8.3 Environmental performance
  - 8.4 Social performance
  - 8.5 Governance
  - 8.6 Philips' ESG performance at a glance
- 9 Risk management
  - 9.1 Our approach to risk management
  - 9.2 Risk factors
  - 9.3 Strategic risks
  - 9.4 Operational risks
  - 9.5 Financial risks
  - 9.6. Compliance risks
- 10 Supervisory Board
- 11 Supervisory Board report
  - 11.1 Report of the Corporate Governance and Nomination & Selection Committee
  - 11.2 Report of the Remuneration Committee
  - 11.3 Report of the Audit Committee
  - 11.4 Report of the Quality & Regulatory Committee
- 12 Corporate governance
  - 12.1 Introduction
  - 12.2 Board of Management and Executive Committee
  - 12.3 Supervisory Board
  - 12.4 Other Board-related matters
  - 12.5 General Meeting of Shareholders
  - 12.6 Annual financial statements and external audit
  - 12.7 Stichting Preferente Aandelen Philips
  - 12.8 Major shareholders
  - 12.9 Corporate information
  - 12.10 Additional information
- 13 Group financial statements
  - 13.1 Controls and Procedures
  - 13.2 Reports of the independent auditor
  - 13.3 Independent auditor's report on internal control over financial reporting
  - 13.4 Independent auditor's report on the consolidated financial statements
  - 13.5 Consolidated statements of income
  - 13.6 Consolidated statements of comprehensive income
  - 13.7 Consolidated balance sheets
  - 13.8 Consolidated statements of cash flows

- 13.9 Consolidated statements of changes in equity
- 13.10 Notes to the Consolidated financial statements
- 14 Further information
  - 14.1 Reconciliation of non-IFRS information
  - 14.2 Other Key Performance Indicators
  - 14.3 Investor information
  - 14.4 Definitions and abbreviations
- 15 <u>Exhibits</u>

## 1 Introduction

This document contains information required for the Annual Report on Form 20-F for the year ended December 31, 2022 of Koninklijke Phillips N.V. (the 2022 Form 20-F). Reference is made to the Form 20-F cross reference table herein. Only (f) the information in this document that is referenced in the Form 20-F cross reference table, (ii) this introduction and the cautionary statement "forward-looking statements" on the next two pages and (iii) the Exhibits shall be deemed to be filed with the Securities and Exchange Commission for any purpose. Any additional Information in this document which is not referenced in the Form 20-F cross reference table, or the Exhibits themselves, shall not be deemed to be so incorporated by reference, shall not be part of the 2022 Form 20-F and is furnished to the Securities and Exchange Commission for information only.

## References to Philips

References to the Company or company, to Philips or the (Philips) Group or group, relate to Koninklijke Philips N.V. and its subsidiaries, as the context requires. Royal Philips refers to Koninklijke Philips N.V.

## IFRS based information

The audited consolidated financial statements as of December 31, 2022 and 2021, and for each of the years in the three-year period ended December 31, 2022, included in the 2022 Form 20-F have been prepared in accordance with International Financial Reporting Standards (IFRS) as endorsed by the European Union (EU). All standards and interpretations issued by the International Accounting Standards Board (IASB) and the IFRS interpretations Committee effective 2022 have been endorsed by the EU; consequently, the accounting policies applied by Philips also comply with IFRS as issued by the IASB. These accounting policies have been applied by group entities.

#### Use of non-IFRS information

In presenting and discussing the Philips financial position, operating results and cash flows, management uses certain financial measures that are not measures of financial performance or liquidity under IFRS ('non-IFRS'). These non-IFRS measures should not be viewed in isolation as alternatives to the equivalent IFRS measure and should be used in conjunction with the most directly comparable IFRS measures. Non-IFRS measures do not have standardized meaning under IFRS and therefore may not be comparable to similar measures presented by other issuers. A reconciliation of these non-IFRS measures to the most directly comparable IFRS measures is contained in this document. Reference is made in Reconciliation of non-IFRS information.

### Third-party market share data

Statements regarding market share, contained in this document, including those regarding Philips' competitive position, are based on outside sources such as specialized research institutes, industry and dealer panels in combination with management estimates. Where full year information regarding 2022 is not yet available to Philips, market share statements may also be based on estimates and projections prepared by management and/or based on outside sources of information. Management's estimates of rankings are based on order intake or sales, depending on the business.

### Documents on display

Philips' SEC fillings are publicly available through the SEC's website at www.sec.gov. The SEC website contains reports, proxy and information statements, and other information regarding issuers that file electronically with the SEC. Philips' internet address is www.philips.com/investor. The contents of any websites referred to herein shall not be considered a part of or incorporated by reference into this document.

For definitions and abbreviations reference is made in Definitions and abbreviations

## 2 Forward-looking statements

Pursuant to provisions of the United States Private Securities Litigation Reform Act of 1995, Phillips is providing the following cautionary statement.

This document, including the information referred to in the Form 20-F cross reference table, contains certain forward-looking statements with respect to the financial condition, results of operations and business of Philips and certain of the plans and objectives of Philips with respect to these items, in particular, among other statements, certain statements in item 4 "Information on the Company" with regard to management objectives, market trends, market standing, product volumes, business risks, the statements in item 5 "Operating and financial review and prospects" with regards to trends in results of operations, margins overall, market trends, risk management, exchange rates, the statements in Item 8 "Financial Information" relating to legal proceedings and goodwill and statements in Item 11 "Quantitative and qualitative disclosure about market risks" relating to risk caused by derivative positions, interest rate fluctuations and other financial exposure are forward-looking in nature. Forward-looking statements can be identified generally as those containing words such as "anticipates", "assumes", "believes", "estimates", "expects", "should", "will", "will likely result", "forecast", "noutlook", "projects", "may" or similar expressions. By their nature, these statements involve risk and uncertainty because they relate to future events and circumstances and there are many factors that could cause actual results and developments to differ materially from those expressed or implied by these statements.

These factors include but are not limited to: Philips' ability to gain leadership in health informatics in response to developments in the health technology industry; Philips' ability to transform its business model to health technology solutions and services; macroeconomic and geopolitical changes; integration of acquisitions and their delivery on business plans and value creation expectations; securing and maintaining Philips' intellectual property rights, and unauthorized use of third-party intellectual property rights; ability to meet expectations with respect to ESG-related matters; failure of products and services to meet quality or security standards, adversely affecting patient safety and customer operations; breach of cybersecurity; challenges in connection with Philips' strategy to improve execution and other business performance initiatives; the resilience of Philips' supply chain; attracting and retaining personnel; COVID-19 and other pandemics; challenges to drive operational excellence and speed in bringing innovations to market; compliance with regulations and standards including quality, product safety and (cyber) security; compliance with business conduct rules and regulations including privacy and upcoming ESG disclosure and due diligence requirements; treasury and financing risks; tax risks; reliability of internal controls, financial reporting and management process; global inflation.

As a result, Philips' actual future results may differ materially from the plans, goals and expectations set forth in such forward-looking statements. For a discussion of factors that could cause future results to differ from such forward-looking statements, reference is made to the information in Risk factors.

## 3 Form 20-F cross reference table

Only (i) the information in this document that is referenced in the Form 20-F cross reference table, (ii) the Introduction and the cautionary statements concerning forward-looking statements of this report on pages 5-6, and (iii) the Exhibits shall be deemed to be filed with the Securities and Exchange Commission for any purpose. The content of Philips' websites and other websites referenced herein should not be considered to be a part of or incorporated into the 2022 Form 20-F. Any additional information which is not referenced in the Form 20-F cross reference table or the Exhibits themselves shall not be deemed to be so incorporated by reference, shall not be part of the 2022 Form 20-F and is furnished to the Securities and Exchange Commission for information only.

The table below sets out the location in this document of the information required by SEC Form 20-F. The exact location is included in the column 'Location in this document'. The column "Page" refers to the starting page of the section for reference only (and is not intended to refer to the starting page of the specific subsection, if applicable).

	rm 20-F caption	Location in this document
Part 1		
	entity of directors, senior management and advisors for statistics and expected timetable	Not applicable Not applicable
	y Information	мог аррнсале
	[Reserved]	Not applicable
		THE STREET AND CONTRACTOR OF THE STREET OF T
В (	Capitalization and indebtedness	Not applicable
	Whiteholds are to delete the company and the c	and manufactured that I + 1 M - 1 Mppp - 0.00000 promonomic consequence of decident (4.0 to decident) (1.1 dent., post, entremonomic consequence of the contract of the contra
CI	Reason for the offer and use of proceeds	Not applicable
	119 - St. 118 & St. Marithaux, Communication of the	министрафия при при стор от 1.11.1 ж. — Аста продужение общение общение подавителение поставителения (поставителение).
DI	Risk factors	Chapter 9.2 – Risk factors
	THE PROPERTY OF THE PROPERTY OF THE PARTY OF	Chapter 9.3 – Strategic risks
ners and a contract	Marie and the second	Chapter 9.4 – Operational risks
		Chapter 9.6 – Compliance risks
		Chapter 9,5 – Financial risks
Inf	ormation on the Company	
Al	fistory and development of the company	Chapter 1 – Introduction - Documents on display
	19. 19. 11. 1 to Make	Chapter 6.4 – Our businesses - Our reporting structure in 2022
		Chapter 7.1.2 – Results of operations - Discontinued operations
		Chapter 7.1.3 – Restructuring and acquisition-related charges
	The first control of the second control of t	Chapter 7.1.4 – Acquisitions and divestments
		Chapter 7.1.5 – Cash flows
. 1174		Chapter 12.1 - Introduction
		Chapter 12.9 – Corporate information
	The state of the s	Chapter 14.3.3 – Investor contact- How to reach us
		Note 3 – Discontinued operations and assets classified as held for sale
		Note 4 – Acquisitions and divestments
		Note 5 - Interests in entitles
	The state of the s	Note 30 – Subsequent events
		en e
ВЕ	Susiness Overview	Chapter 1 – Introduction - Third-party market share data
		Chapter 6.1 – Our strategic focus
		Chapter 6.4 – Our businesses
		Chapter 6.5 - Our geographies
		Chapter 6.6.1 — Integrated Supply Chain
		Chapter 7.1 – Performance review
		Chapter 8.5.3 – Quality & Regulatory and patient safety
		Note 2 – Information by segment and main country
		The state of the s
cc	Organizational structure	Chapter 6.4 — Our businesses - Our reporting structure in 2022
		Note 2 – Information by segment and main country
		Note 5 — Interests in entities
		Index of exhibits - Exhibit 8
DF	roperty, plant and equipment	Chapter 6.4.4 – Other- Real estate
		Note 2 – Information by segment and Imain country
		Note 3 — Discontinued operations and assets classified as held for sale - Assets classified as held for sale
	The second secon	Note 10 - Property, plant and equipment
		Note 10 Property, plant and equipment  Note 19 Provisions - Environmental provisions; Other provisions (decommissioning bullet)
		Note 10 Property, plant and equipment Note 19 Provisions - Environmental provisions; Other provisions (decommissioning bullet) Note 24 Contingencies - Environmental remediation
. Un	resolved staff comments	Note 19 – Provisions - Environmental provisions; Other provisions (decommissioning bullet)
	resolved staff comments crating and financial review and prospects	Note 19 - Provisions - Environmental provisions; Other provisions (decommissioning bullet)  Note 24 - Contingencies - Environmental remediation
Op		Note 19 - Provisions - Environmental provisions; Other provisions (decommissioning bullet) Note 24 - Contingencies - Environmental remediation
Op	erating and financial review and prospects	Note 19 – Provisions - Environmental provisions; Other provisions (decommissioning bullet) Note 24 – Contingencies - Environmental remediation Not applicable Chapter 6.4 – Our businesses Chapter 6.6.1 – Integrated Supply Chain
Op	erating and financial review and prospects	Note 19 - Provisions - Environmental provisions; Other provisions (decommissioning bullet) Note 24 - Contingencies - Environmental remediation Not applicable Chapter 6.4 - Our businesses
Op	erating and financial review and prospects	Note 19 – Provisions - Environmental provisions; Other provisions (decommissioning bullet) Note 24 – Contingencies - Environmental remediation Not applicable Chapter 6.4 – Our businesses Chapter 6.6.1 – Integrated Supply Chain
Op	erating and financial review and prospects	Note 19 – Provisions - Environmental provisions; Other provisions (decommissioning bullet)  Note 24 – Contingencies - Environmental remediation  Not applicable  Chapter 6.4 – Our businesses  Chapter 6.6.1 – Integrated Supply Chain  Chapter 7.1 – Performance review
Op	erating and financial review and prospects	Note 19 - Provisions - Environmental provisions; Other provisions (decommissioning bullet) Note 24 - Contingencies - Environmental remediation Not applicable Chapter 5.4 - Our businesses Chapter 6.6.1 - Integrated Supply Chain Chapter 7.1.1 - Parformance review Chapter 7.1.1 - Factors impacting performance
Op	erating and financial review and prospects	Note 19 - Provisions - Environmental provisions; Other provisions (decommissioning bullet) Note 24 - Contingencies - Environmental remediation Not applicable  Chapter 6.4 - Our businesses Chapter 6.5 - Integrated Supply Chain Chapter 7.1 - Performance review Chapter 7.1 - Factors impacting performance Chapter 7.1.2 - Results of operations
Op	erating and financial review and prospects	Note 19 – Provisions - Environmental provisions; Other provisions (decommissioning bullet)  Note 24 – Contingencies - Environmental remediation  Not applicable  Chapter 6.4 – Our businesses Chapter 6.6.1 – Integrated Supply Chain Chapter 7.1 – Performance review Chapter 7.1. – Factors impediting performance Chapter 7.1.2 – Results of operations Chapter 7.1.3 – Results of operations Chapter 7.1.3 – Restructuring and acquisition-related charges
Op	erating and financial review and prospects	Note 19 - Provisions - Environmental provisions; Other provisions (decommissioning bullet)  Note 24 - Contingencies - Environmental remediation  Not applicable  Chapter 5.4 - Our businesses  Chapter 6.6.1 - Integrated Supply Chain  Chapter 7.1.2 - Performance review  Chapter 7.1.2 - Factors impacting performance  Chapter 7.1.2 - Results of operations  Chapter 7.1.3 - Restructuring and acquisition-related charges  Chapter 7.1.4 - Acquisitions and directments
Op	erating and financial review and prospects	Note 19 - Provisions - Environmental provisions; Other provisions (decommissioning bullet) Note 24 - Contingencies - Environmental remediation Not applicable  Chapter 6.4 - Our businesses Chapter 6.6.1 - Integrated Supply Chain Chapter 7.1 Performance review Chapter 7.1 Factors impacting performance Chapter 7.1 Factors impacting performance Chapter 7.1.3 - Rostructuring and acquisition-related charges Chapter 7.1.3 - Rostructuring and acquisition-related charges Chapter 7.1.5 - Aquisitions and divestments Chapter 7.1.5 - Cash flows
Op	erating and financial review and prospects	Note 19 – Provisions - Environmental provisions; Other provisions (decommissioning bullet)  Note 24 – Contingencies - Environmental remediation  Not applicable  Chapter 6.4 – Our businesses Chapter 6.5.1 – Integrated Supply Chain Chapter 7.1. – Performance review Chapter 7.1. – Performance review Chapter 7.1.2 – Results of operations Chapter 7.1.3 – Restructuring and acquisition-related charges Chapter 7.1.3 – Restructuring and acquisition-related charges Chapter 7.1.5 – Cash flows Chapter 7.1.5 – Cash flows Chapter 7.1.5 – Cash obligations  Chapter 7.1.5 – Cash obligations
Op	erating and financial review and prospects	Note 19 - Provisions - Environmental provisions; Other provisions (decommissioning bullet) Note 24 - Contingencies - Environmental remediation Not applicable  Chapter 6.4 - Our businesses Chapter 6.1 - Integrated Supply Chain Chapter 7.1 - Performance review Chapter 7.1 - Factors impacting performance Chapter 7.1.2 - Results of operations Chapter 7.1.3 - Restructuring and acquisition-related charges Chapter 7.1.4 - Acquisitions and divestments Chapter 7.1.5 - Cash flows Chapter 7.1.5 - Cash flows Chapter 7.1.8 - Liquidity position
Op	erating and financial review and prospects	Note 19 - Provisions - Environmental provisions; Other provisions (decommissioning bullet) Note 24 - Contingencies - Environmental remediation Not applicable Chapter 5.4 - Our businesses Chapter 6.6.1 - Integrated Supply Chain Chapter 7.1.2 - Performance review Chapter 7.1.3 - Factors Impacting performance Chapter 7.1.2 - Results of operations Chapter 7.1.3 - Restructuring and acquisition-related charges Chapter 7.1.3 - Restructuring and acquisition-related charges Chapter 7.1.5 - Cash Bows Chapter 7.3.5 - Sustainable Operations - Carbon Footprint and energy efficiency; Waste
Op	erating and financial review and prospects	Note 19 – Provisions - Environmental provisions; Other provisions (decommissioning bullet) Note 24 – Contingencies - Environmental remediation Not applicable  Chapter 6.4 – Our businesses Chapter 6.1 – Integrated Supply Chain Chapter 7.1 – Performance review Chapter 7.1 – Factors impacting performance Chapter 7.1 – Factors impacting performance Chapter 7.1.2 – Results of operations Chapter 7.1.3 – Restructuring and acquisition-related charges Chapter 7.1.4 – Acquisitions and divestments Chapter 7.1.4 – Acquisitions and divestments Chapter 7.1.5 – Cash flows Chapter 7.1.5 – Cash flows Chapter 7.1.6 – Liquidity position Chapter 7.1.1 – Reconciliation of non-IFFS information Chapter 1.4.1 – Reconciliation of non-IFFS information Chapter 14.2 – Other Key Performance Indicators
Op	erating and financial review and prospects	Note 19 - Provisions - Environmental provisions; Other provisions (decommissioning bullet) Note 24 - Contingencies - Environmental remediation Not applicable  Chapter 6.4 - Our businesses Chapter 6.5 - Integrated Supply Chain Chapter 7.1 - Performance review Chapter 7.1 - Performance review Chapter 7.1 - Factors impacting performance Chapter 7.1.9 - Results of operations Chapter 7.1.9 - Results of operations Chapter 7.1.4 - Acquisitions and disentments Chapter 7.1.5 - Cash flows Chapter 7.1.5 - Cash flows Chapter 7.1.6 - Cash obligations Chapter 7.1.8 - Liquidity position Chapter 7.1.9 - Cash soligations Chapter 7.1.9 - Sustainable Operations - Curbon Footprint and energy efficiency; Waste Chapter 1.4 - Reconciliation of non-IFRS information
Op	erating and financial review and prospects	Note 19 - Provisions - Environmental provisions; Other provisions (decomplissioning bullet) Note 24 - Contingencies - Environmental remediation Not applicable Chapter 6.4 - Our businesses Chapter 6.6.1 - Integrated Supply Choin Chapter 7.1 Performance review Chapter 7.1 Performance review Chapter 7.1.2 - Results of operations Chapter 7.1.3 - Restructuring and acquisition-related charges Chapter 7.1.3 - Restructuring and acquisition-related charges Chapter 7.1.5 - Cash flows Chapter 7.1.5 - Cash flows Chapter 7.1.6 - Liquidity position Chapter 7.1.6 - Cash obligations Chapter 8.3.3 - Sustainable Operations - Carbon Footprint and energy efficiency; Waste Chapter 1.4.1 - Reconciliation of non-IPS information Chapter 1.4.1 - Reconciliation of non-IPS information Chapter 1.4.1 - Check Rey Performance Indicators Note 1 - General Information to the Consolidated financial statements - Foreign currency transactions Foreign operations
Op	erating and financial review and prospects	Note 19 - Provisions - Environmental provisions; Other provisions (decommissioning bullet) Note 24 - Contingencies - Environmental remediation Not applicable  Chapter 6.4 - Our businesses Chapter 6.6.1 - Integrated Supply Chain Chapter 7.1 Preformance review Chapter 7.1 Factors impacting performance Chapter 7.1.2 - Results of operations Chapter 7.1.3 - Restructuring and acquisition-related charges Chapter 7.1.3 - Restructuring and acquisition-related charges Chapter 7.1.3 - Acquisitions and divestments Chapter 7.1.3 - Cash Rows Chapter 7.1.4 - Acquisitions and divestments Chapter 7.1.5 - Cash Rows Chapter 7.1.10 - Cash obligations Chapter 7.1.10 - Cash obligations Chapter 7.1.10 - Cash obligations Chapter 1.1.1 - Reconciliation of non-IRSS information Chapter 1.1.1 - Reconciliation of non-IRSS information Chapter 1.1.2 - Other key Performance Indicators Note 1 - General Information to the Conspositated inancial statements - Foreign currency transactions: Foreign operations Note 3 - Discontinued operations and assets classified as held for sale
Op	erating and financial review and prospects	Note 19 - Provisions - Environmental provisions; Other provisions (decommissioning bullet) Note 24 - Contingencies - Environmental remediation Not applicable  Chapter 6.4 - Our businesses Chapter 6.6.1 - Integrated Supply Chain Chapter 7.1 - Performance review Chapter 7.1 - Performance review Chapter 7.1.3 - Restructuring and acquisition-related charges Chapter 7.1.3 - Restructuring and acquisition-related charges Chapter 7.1.4 - Aquisitions and divestments Chapter 7.1.5 - Cash flows Chapter 7.1.5 - Cash flows Chapter 7.1.6 - Liquidity position Chapter 7.1.1 - Justicially position Chapter 7.1.1 - Sustainable Operations - Carbon Footprint and energy efficiency; Waste Chapter 1.4.1 - Reconciliation of non-IFRS information Chapter 14.2 - Other key Performance Indicators Note 1 - Discontinued operations and assets classified as held for sale Note 4 - Acquisitions and divestments
Op	erating and financial review and prospects	Note 19 - Provisions - Environmental provisions; Other provisions (decommissioning bullet) Note 24 - Contingencies - Environmental remediation Not applicable  Chapter 6.4 - Our businesses Chapter 6.1 - Integrated Supply Chain Chapter 7.1 - Performance review Chapter 7.1 - Performance review Chapter 7.1 - Factors impacting performance Chapter 7.1.2 - Results of operations Chapter 7.1.3 - Restructuring and acquisition-related charges Chapter 7.1.3 - Restructuring and acquisition-related charges Chapter 7.1.4 - Acquisitions and divestments Chapter 7.1.4 - Acquisitions and divestments Chapter 7.1.5 - Cash flows Chapter 7.1.5 - Cash flows Chapter 7.1.6 - Liquidity position Chapter 7.1.1 - Reconciliation of non-IFRS information Chapter 8.3.3 - Sustainable Operations - Carbon Pootprint and energy efficiency; Waste Chapter 14.1 - Reconciliation of non-IFRS information Chapter 14.2 - Other Key Performance indicators Note 1 - General information to the Consolidated financial statements - Foreign currency transactions: Foreign operations Note 3 - Discontinued operations adsests classified as held for sale Note 4 - Acquisitions and divestments Note 6 - Income from operations
Op	erating and financial review and prospects	Note 19 - Provisions - Environmental provisions; Other provisions (decomnissioning bullet) Note 24 - Contingencies - Environmental remediation Not applicable Chapter 5.4 - Our businesses Chapter 6.6.1 - Integrated Supply Chain Chapter 7.1.2 - Performance review Chapter 7.1.3 - Factors impacting performance Chapter 7.1.3 - Restructuring and acquisition-related charges Chapter 7.1.3 - Restructuring and acquisition-related charges Chapter 7.1.4 - Acquisitions and divestments Chapter 7.1.5 - Cash flows Chapter 7.1.6 - Cash objections Chapter 7.1.7 - Cash objections Chapter 7.1.8 - Liquidity position Chapter 7.1.8 - Injurial position Chapter 7.1.8 - Reconciliation of non-IFRS information Chapter 1.1.1 - Reconciliation of non-IFRS information Chapter 1.1.1 - Reconciliation of non-IFRS information Chapter 1.1.1 - Reconciliation of non-IFRS information Chapter 1.1.2 - Other Key Performance Indicators Note 3 - Discontinued operations and assets classified as held for sale Note 4 - Acquisitions and divestments Note 5 - Income from operations Note 7 - Finandal income and expenses
Op	erating and financial review and prospects	Note 19 - Provisions - Environmental provisions; Other provisions (decomplesioning bullet) Note 24 - Contingencies - Environmental remediation Not applicable  Chapter 6.4 - Our businesses Chapter 6.6.1 - Integrated Supply Chain Chapter 7.1 Preformance review Chapter 7.1 Factors impacting performance Chapter 7.1.2 - Results of operations Chapter 7.1.3 - Results of operations Chapter 7.1.3 - Restructuring and acquisition-related charges Chapter 7.1.4 - Acquisitions and directments Chapter 7.1.5 - Cash Rows Chapter 7.1.5 - Cash Rows Chapter 7.1.10 - Cash obligations Chapter 7.1.10 - Resoncillation of non-IFRS information Chapter 14.1 - Reconcillation of non-IFRS information Chapter 14.2 - Other key Performance Indicators Note 1 - General Information to the Consolidated financial statements - Foreign currency transactions: Foreign operations Note 3 - Discontinued operations and assets dassified as held for sale Note 4 - Acquisitions and divestments Note 7 - Financial Income and expenses
Op	erating and financial review and prospects	Note 19 - Provisions - Environmental provisions; Other provisions (decommissioning bullet) Note 24 - Contingencies - Environmental remediation Not applicable  Chapter 6.4 - Our businesses Chapter 6.5 - Integrated Supply Chain Chapter 7.1 - Performance review Chapter 7.1 - Performance review Chapter 7.1 - Factors impacting performance Chapter 7.1.9 - Results of operations Chapter 7.1.9 - Results of operations Chapter 7.1.5 - Cash illows Chapter 7.1.5 - Cash flows Chapter 7.1.5 - Cash flows Chapter 7.1.5 - Cash flows Chapter 7.1.5 - Usash flows Chapter 7.1.6 - Sustainable Operations - Carbon Footprint and energy efficiency; Waste Chapter 7.1.6 - Sustainable Operations - Carbon Footprint and energy efficiency; Waste Chapter 14.1 - Reconciliation of non-IFRS information Chapter 14.2 - Other key Performance Indicators Note 1 - General Information to the Consolidated financial statements - Foreign currency transactions: Foreign operations Note 3 - Disconfused operations and assets classified as held for sale Note 4 - Acquisitions and divestments Note 6 - Income from operations Note 7 - Financial income and expenses Note 11 - Goodwill
Op	erating and financial review and prospects	Note 19 - Provisions - Environmental provisions; Other provisions (decommissioning bullet)  Note 24 - Contingencies - Environmental remediation  Not applicable  Chapter 5.4 - Our businesses  Chapter 6.6.1 - Integrated Supply Chain  Chapter 7.1.2 - Performance review  Chapter 7.1.3 - Factors impacting performance  Chapter 7.1.3 - Results of operations  Chapter 7.1.3 - Results of operations  Chapter 7.1.4 - Acquisitions and divestments  Chapter 7.1.5 - Cash flows  Chapter 7.1.5 - Cash flows  Chapter 7.1.6 - Liquidity position  Chapter 7.1.6 - Liquidity position  Chapter 7.1.7 - Cash obligations  Chapter 1.1.1 - Cash obligations  Chapter 1.1.1 - Cosh obligations  Chapter 1.1.2 - Other key Performance indicators  Note 1 - General information to the Consolidated financial statements - Foreign currency transactions: Foreign operations  Note 3 - Discontinued operations and assets classified as held for sale  Note 4 - Acquisitions and divestments  Note 7 - Financial income and expenses  Note 7 - Financial income and expenses  Note 1 - Gondwill  Note 12 - Intangible assets excluding goodwill
Op	erating and financial review and prospects	Note 19 - Provisions - Environmental provisions; Other provisions (decommissioning bullet) Note 24 - Contingencies - Environmental remediation Not applicable  Chapter 6.4 - Our businesses Chapter 6.6.1 - Integrated Supply Chain Chapter 7.1 Performance review Chapter 7.1 Factors impacting performance Chapter 7.1 Factors impacting performance Chapter 7.1.3 - Restructuring and acquisition-related charges Chapter 7.1.4 - Aquisitions and divestments Chapter 7.1.5 - Cash flows Chapter 7.1.5 - Cash flows Chapter 7.1.6 - Liquidity position Chapter 7.1.1 - Facconciliation of non-IFRS information Chapter 7.1.1 - Reconciliation of non-IFRS information Chapter 14.1 - Reconciliation of non-IFRS information Chapter 14.2 - Other key Performance indicators Note 1 - General Information to the Consolidated financial statements - Foreign currency transactions: Foreign operations Note 3 - Discontinued operations and assets classified as held for sale Note 4 - Acquisitions and divestments Note 5 - Income from operations Note 7 - Financial income and expenses Note 8 - Income from operations Note 9 - Income from operations Note 1 - Goodwill Note 12 - Intangible assets excluding goodwill Note 24 - Contingencies Note 24 - Contingencies
Op	erating and financial review and prospects	Note 19 - Provisions - Environmental provisions; Other provisions (decommissioning bullet) Note 24 - Contingencies - Environmental remediation Not applicable  Chapter 6.4 - Our businesses Chapter 6.5 - Integrated Supply Chain Chapter 7.1 - Performance review Chapter 7.1 - Performance review Chapter 7.1 - Factors impacting performance Chapter 7.1 Factors impacting performance Chapter 7.1 Results of operations Chapter 7.1 Acquisitions and directments Chapter 7.1 Acquisitions and directments Chapter 7.1 Acquisitions and directments Chapter 7.1 Liquidity position Chapter 7.1 Usuality position Chapter 7.1 Sustainable Operations - Curbon Footprint and energy efficiency; Waste Chapter 7.1 Sustainable Operations - Curbon Footprint and energy efficiency; Waste Chapter 14.1 - Reconciliation of non-IFRS information Chapter 14.2 - Other key Performance Indicators Note 1 - General Information to the Consolidated financial statements - Foreign currency transactions: Foreign operations Note 3 - Disconfurued operations and assets classified as held for sale Note 4 - Acquisitions and divestments Note 6 - Income from operations Note 7 - Financial income and expenses Note 9 - Income taxes - Deferred tax assets and liabilities Note 11 - Goodwill Note 12 - Intangible assets secluting goodwill Note 29 - Optinition of treasury and other financial risks - Currency risk
Op	erating and financial review and prospects	Note 19 - Provisions - Environmental provisions; Other provisions (decommissioning bullet) Note 24 - Contingencies - Environmental remediation Not applicable  Chapter 6.4 - Our businesses Chapter 6.6.1 - Integrated Supply Chain Chapter 7.1 Performance review Chapter 7.1 Factors impacting performance Chapter 7.1 Factors impacting performance Chapter 7.1.3 - Restructuring and acquisition-related charges Chapter 7.1.4 - Acquisitions and divestments Chapter 7.1.5 - Cash flows Chapter 7.1.5 - Cash flows Chapter 7.1.6 - Cash obligations Chapter 7.1.1 - Facconciliation of non-IFRS information Chapter 7.1.1 - Reconciliation of non-IFRS information Chapter 14.1 - Reconciliation of non-IFRS information Chapter 14.2 - Other key Performance indicators Note 1 - General Information to the Consolidated financial statements - Foreign currency transactions: Foreign operations Note 3 - Discontinued operations and assets classified as held for sale Note 4 - Acquisitions and divestments Note 5 - Income from operations Note 7 - Financial income and expenses Note 8 - Income from operations Note 9 - Income from operations Note 1 - Goodwill Note 12 - Intangible assets excluding goodwill Note 22 - Income taxes - Deferred tax assets and Babilities Note 24 - Condingencies Note 24 - Condingencies
Op AC	erating and financial review and prospects	Note 19 - Provisions - Environmental provisions; Other provisions (decommissioning bullet) Note 24 - Contingencies - Environmental remediation Not applicable  Chapter 6.4 - Our businesses Chapter 6.5 - Integrated Supply Chain Chapter 7.1 - Performance review Chapter 7.1 - Performance review Chapter 7.1 - Factors impacting performance Chapter 7.1 Factors impacting performance Chapter 7.1 Results of operations Chapter 7.1 Acquisitions and directments Chapter 7.1 Acquisitions and directments Chapter 7.1 Acquisitions and directments Chapter 7.1 Liquidity position Chapter 7.1 Usuality position Chapter 7.1 Sustainable Operations - Curbon Footprint and energy efficiency; Waste Chapter 7.1 Sustainable Operations - Curbon Footprint and energy efficiency; Waste Chapter 14.1 - Reconciliation of non-IFRS information Chapter 14.2 - Other key Performance Indicators Note 1 - General Information to the Consolidated financial statements - Foreign currency transactions: Foreign operations Note 3 - Disconfurued operations and assets classified as held for sale Note 4 - Acquisitions and divestments Note 6 - Income from operations Note 7 - Financial income and expenses Note 9 - Income taxes - Deferred tax assets and liabilities Note 11 - Goodwill Note 12 - Intangible assets secluting goodwill Note 29 - Optinition of treasury and other financial risks - Currency risk
Op AC	orating and financial review and prospects  (perating results)	Note 19 - Provisions - Environmental provisions; Other provisions (decomplesioning bullet) Note 24 - Contingencies - Environmental remediation Not applicable Chapter 6.4 - Our businesses Chapter 6.6.1 - Integrated Supply Chain Chapter 7.1 Preformance review Chapter 7.1 Preformance review Chapter 7.1 Factors impacting performance Chapter 7.1.2 - Results of operations Chapter 7.1.3 - Restructuring and acquisition-related charges Chapter 7.1.4 - Acquisitions and divestments Chapter 7.1.3 - Cash Rows Chapter 7.1.5 - Cash Rows Chapter 7.1.5 - Cash Rows Chapter 7.1.10 - Cash obligations Chapter 7.1.10 - Cash obligations Chapter 7.1.10 - Cash obligations Chapter 8.3.3 - Sustainable Operations - Carbon Footprint and energy efficiency; Waste Chapter 14.1 - Reconciliation of non-IRS Information Chapter 14.2 - Other key Performance Indicators Note 1 - General Information to the Consolidated financial statements - Foreign currency transactions: Foreign operations Note 3 - Discontinued operations and assets classified as held for sale Note 4 - Acquisitions and divestments Note 6 - Income from operations Note 7 - Financial Income and expenses Note 8 - Income taxes - Deferred tax assets and liabilities Note 10 - Post-employment benefits Note 12 - Intangible assets excluding goodwill Note 12 - Details of treasury and other financial risks - Currency risk Note 29 - Details of treasury and other financial risks - Currency risk Note 30 - Subsequent events
Op AC	orating and financial review and prospects  (perating results)	Note 19 - Provisions - Environmental provisions; Other provisions (decommissioning bullet) Not applicable  Chapter 6.4 - Our businesses Chapter 6.5.1 - Integrated Supply Chain Chapter 7.1 Performance review Chapter 7.1 Factors impacting performance Chapter 7.1 Factors impacting performance Chapter 7.1.3 - Restructuring and acquisition-related charges Chapter 7.1.3 - Restructuring and departs of the state of t
Op AC	orating and financial review and prospects  (perating results)	Note 19 – Provisions - Environmental provisions; Other provisions (decomplissioning bullet) Note 24 – Contingencies - Environmental remediation Not applicable  Chapter 5.4 – Our businesses Chapter 6.6.1 – Integrated Supply Chain Chapter 7.1. – Performance review Chapter 7.1. – Performance review Chapter 7.1. – Factors Impacting performance Chapter 7.1.3 – Results of operations Chapter 7.1.3 – Results of operations Chapter 7.1.4 – Acquisitions and directments Chapter 7.1.5 – Cash flows Chapter 7.1.5 – Cash flows Chapter 7.1.5 – Cash flows Chapter 7.1.6 – Cash obligations Chapter 7.1.6 – Cash obligations Chapter 7.1.7 – Performance indicators Chapter 14.1 – Reconciliation of non-IPSS information Chapter 14.1 – Reconciliation of non-IPSS information Chapter 14.2 – Other Key Performance indicators Note 1 – General Information to the Consolidated financial statements – Foreign currency transactions: Foreign operations Note 3 – Discontinued operations and assets classified as held for sale Note 4 – Acquisitions and divestments Note 6 – Income from operations Note 7 – Financial income and expenses Note 8 – Income from operations Note 7 – Financial income and expenses Note 8 – Income taxes - Deferred tax assets and liabilities Note 10 – Post-employment benefits Note 20 – Post-employment benefits Note 20 – Post-employment benefits Note 24 – Contingencies Note 29 – Details of treasury and other financial risks - Currency risk Note 20 – Details of treasury and other financial risks - Currency risk Note 21 – Equity Note 18 – Debt
Op AC	orating and financial review and prospects  (perating results)	Note 19 - Provisions - Environmental provisions; Other provisions (decomplissioning bullet) Note 24 - Contingencias - Environmental remediation Not applicable Chapter 5.4 - Our businesses Chapter 6.6.1 - Integrated Supply Chain Chapter 7.1.2 - Performance review Chapter 7.1.3 - Factors impacting performance Chapter 7.1.3 - Results of operations Chapter 7.1.3 - Results of operations Chapter 7.1.3 - Results of operations Chapter 7.1.5 - Cash Indox Chapter 7.1.5 - Cash Indox Chapter 7.1.6 - Acquisitions and directments Chapter 7.1.6 - Liquidity position Chapter 7.1.6 - Cash obligations Chapter 7.1.7 - Cash obligations Chapter 1.1.7 - Cash obligations Chapter 1.1.7 - Check programme indicators Note 1 - General information to from InfiS information Chapter 1.1.7 - Other key Performance indicators Note 1 - General information to the Consolidated financial statements - Foreign currency transactions: Foreign operations Note 3 - Discontinued operations and assets classified as held for sale Note 4 - Acquisitions and divestments Note 6 - Income from operations Note 7 - Financial income and expenses Note 7 - Financial income and expenses Note 1 - Goodwill Note 12 - Goodwill Note 12 - Intangible assets excluding goodwill Note 12 - Intangible assets excluding goodwill Note 20 - Post-employment benefits Note 29 - Destals of treasury and other financial risks - Currency risk Note 30 - Subsequent events
Op AC	orating and financial review and prospects  (perating results)	Note 19 - Provisions - Environmental provisions; Other provisions (decomplesioning bullet) Note 24 - Contingencies - Environmental remediation Not applicable  Chapter 6.4 - Our businesses Chapter 6.6.1 - Integrated Supply Chain Chapter 7.1 Performance review Chapter 7.1 Performance review Chapter 7.1 Factors impacting performance Chapter 7.1.2 - Results of operations Chapter 7.1.3 - Results of operations Chapter 7.1.4 - Acquisitions and directments Chapter 7.1.4 - Acquisitions and directments Chapter 7.1.5 - Cash Rows Chapter 7.1.5 - Cash Rows Chapter 7.1.10 - Cash obligations Chapter 7.1.10 - Cash obligations Chapter 7.1.10 - Cash obligations Chapter 7.1.10 - Reconciliation of non-IFRS information Chapter 14.1 - Reconciliation of non-IFRS information Chapter 14.2 - Other key Performance Indicators Note 1 - General Information to the Consolidated financial statements - Foreign currency transactions: Foreign operations Note 3 - Discontinued operations and assess classified as held for sale Note 4 - Acquisitions and divestments Note 6 - Income from operations Note 7 - Financial Income and expenses Note 7 - Financial Income and expenses Note 8 - Income taxes - Deferred tax assets and liabilities Note 11 - Goodwill Note 20 - Post-employment benefits Note 24 - Contingencies Note 29 - Details of treasury and other financial risks - Currency risk Note 29 - Details of treasury and other financial risks - Currency risk Note 29 - Cash flow statement supplementary Information Note 28 - Cash flow statement supplementary Information
Op AC	erating and financial review and prospects (perating results)	Note 19 - Provisions - Environmental provisions; Other provisions (decomplissioning bullet) Note 24 - Contingencies - Environmental remediation Not applicable Chapter 5.4 - Our businesses Chapter 6.6.1 - Integrated Supply Chain Chapter 7.1.2 - Performance review Chapter 7.1.3 - Factors impacting performance Chapter 7.1.3 - Restructuring and acquisition-related charges Chapter 7.1.3 - Restructuring and acquisition-related charges Chapter 7.1.4 - Acquisitions and divestments Chapter 7.1.5 - Cash flows Chapter 7.1.6 - Cash obligations Chapter 7.1.7 - Cash obligations Chapter 7.1.8 - Liquidity position Chapter 7.1.8 - Reconciliation of non-IPRS information Chapter 1.1.1 - Reconciliation of non-IPRS information Chapter 1.1.1 - Reconciliation of non-IPRS information Chapter 1.1.2 - Other Key Performance Indicators Note 1 - General Information to the Consolidated financial statements - Foreign currency transactions: Foreign operations Note 3 - Discontinued operations and assets classified as held for sale Note 4 - Acquisitions and divestments Note 5 - Income from operations Note 7 - Financial income and expenses Note 8 - Income from operations Note 1 - Goodwill Note 20 - Post-employment benefits Note 24 - Condingencies Note 29 - Details of treasury and other financial risks - Currency risk Note 17 - Equity Note 18 - Debt Note 17 - Equity Note 18 - Debt Note 29 - Details of treasury and other financial risks
Op AC	orating and financial review and prospects  (perating results)	Note 19 - Provisions - Environmental provisions; Other provisions (decomplesioning bullet) Note 42 - Contingencies - Environmental remediation Not applicable  Chapter 5.4 - Our businesses Chapter 6.6.1 - Integrated Supply Chain Chapter 7.1.2 - Performance review Chapter 7.1.3 - Factors impacting performance Chapter 7.1.3 - Factors impacting performance Chapter 7.1.3 - Results of operations Chapter 7.1.4 - Acquisitions and divestments Chapter 7.1.5 - Cash flows Chapter 7.1.5 - Cash flows Chapter 7.1.5 - Cash flows Chapter 7.1.6 - Cash obligations Chapter 7.1.6 - Liquidity position Chapter 7.1.7 - Cash obligations Chapter 1.1.7 - Results of Operations - Carbon Footprint and energy efficiency; Waste Chapter 1.4.7 - Reconciliation of non-IPSS information Chapter 1.4.7 - Reconciliation of non-IPSS information Chapter 1.4.7 - Cher Key Performance indicators Note 1 - General information to the Consolidated financial statements - Foreign currency transactions: Foreign operations Note 3 - Discontinued operations and assets classified as held for sale Note 4 - Acquisitions and divestments Note 6 - Income from operations Note 7 - Financial Income and expenses Note 8 - Income taxes - Deferred tax assets and liabilities Note 10 - Post-employment benefits Note 20 - Post-employment benefits Note 20 - Details of treasury and other financial risks - Currency risk Note 21 - Contingencies Note 13 - Debt Note 23 - Cash flow statement supplementary information Note 29 - Details of treasury and other financial risks Chapter 6.1 - Our strategic focus
Op AC	erating and financial review and prospects (perating results)	Note 19 - Provisions - Environmental provisions; Other provisions (decomnissioning bullet)  Note 24 - Contingencies - Environmental remediation  Not applicable  Chapter 5.4 - Our businesses Chapter 6.6.1 - Integrated Supply Chain Chapter 7.1.2 - Performance review Chapter 7.1.3 - Performance review Chapter 7.1.3 - Results of operations Chapter 7.1.3 - Results of operations Chapter 7.1.4 - Acquisitions and divestments Chapter 7.1.5 - Cash flows Chapter 7.1.5 - Cash flows Chapter 7.1.5 - Cash flows Chapter 7.1.6 - Liquidity position Chapter 7.1.8 - Junidity position Chapter 7.1.8 - Suscitating and acquisition-related charges Chapter 7.1.8 - Suscitations on on-IFRS information Chapter 14.1 - Reconciliation of non-IFRS information Chapter 14.1 - Reconciliation of non-IFRS information Chapter 14.2 - Other Key Performance indicators Note 1 - General information to the Consolidated financial statements - Foreign currency transactions: Foreign operations Note 3 - Discontinued operations and assets classified as held for sale Note 6 - Income from operations Note 7 - Financial Income and expenses Note 8 - Income taxes - Deferred tax assets and liabilities Note 11 - Geodwill Note 12 - Intrangible assets excluding goodwill Note 20 - Post-employment benefits Note 20 - Post-employment benefits Note 21 - Goodwill Note 22 - Details of treasury and other financial risks - Currency risk Note 30 - Subsequent events  Chapter 7.1 - Performance review - from 7.1.2 to 7.1.10 Note 17 - Equity Note 18 - Details of treasury and other financial risks Chapter 6.1 - Our strategic focus Chapter 6.4 - Other - Innovation & Strategy; IP Royalities
Op AC	erating and financial review and prospects (perating results)	Note 19 - Provisions - Environmental provisions; Other provisions (decomplesioning bullet) Note 42 - Contingencies - Environmental remediation Not applicable  Chapter 5.4 - Our businesses Chapter 6.6.1 - Integrated Supply Chain Chapter 7.1.2 - Performance review Chapter 7.1.3 - Factors impacting performance Chapter 7.1.3 - Factors impacting performance Chapter 7.1.3 - Results of operations Chapter 7.1.4 - Acquisitions and divestments Chapter 7.1.5 - Cash flows Chapter 7.1.5 - Cash flows Chapter 7.1.5 - Cash flows Chapter 7.1.6 - Cash obligations Chapter 7.1.6 - Liquidity position Chapter 7.1.7 - Cash obligations Chapter 1.1.7 - Results of Operations - Carbon Footprint and energy efficiency; Waste Chapter 1.4.7 - Reconciliation of non-IPSS information Chapter 1.4.7 - Reconciliation of non-IPSS information Chapter 1.4.7 - Cher Key Performance indicators Note 1 - General information to the Consolidated financial statements - Foreign currency transactions: Foreign operations Note 3 - Discontinued operations and assets classified as held for sale Note 4 - Acquisitions and divestments Note 6 - Income from operations Note 7 - Financial Income and expenses Note 8 - Income taxes - Deferred tax assets and liabilities Note 10 - Post-employment benefits Note 20 - Post-employment benefits Note 20 - Details of treasury and other financial risks - Currency risk Note 21 - Contingencies Note 13 - Debt Note 23 - Cash flow statement supplementary information Note 29 - Details of treasury and other financial risks Chapter 6.1 - Our strategic focus
Op ACC	crating and financial review and prospects (perating results)  quidity and capital resources  quidity and capital resources	Note 19 – Provisions - Environmental provisions; Other provisions (decomnissioning bullet)  Note 24 – Contingencias - Environmental remediation  Not applicable  Chapter 6.4 – Our businesses Chapter 6.4.1 – Integrated Supply Chain Chapter 7.1.2 – Performance review Chapter 7.1.3 – Results of operations Chapter 7.1.3 – Results of operations Chapter 7.1.3 – Restructuring and acquisition-related charges Chapter 7.1.4 – Restructuring and acquisition-related charges Chapter 7.1.5 – Cash flows Chapter 7.1.5 – Cash flows Chapter 7.1.5 – Cash flows Chapter 7.1.6 – Liquidity position Chapter 8.3.3 – Sustainable Operations - Carbon Footprint and energy efficiency; Waste Chapter 1.4.1 – Reconcillation of non-IFS information Chapter 8.3.3 – Sustainable Operations - Carbon Footprint and energy efficiency; Waste Chapter 14.2 – Other Key Performance indicators Note 3 – General Information to the Consolidated financial statements - Foreign currency transactions: Foreign operations Note 3 – Acquisitions and divestments Note 3 – Acquisitions and divestments Note 4 – Acquisitions and divestments Note 6 – Income from operations Note 7 – Financial income and expenses Note 8 – Income taxes - Deferred tax asserts and liabilities Note 11 – Goodwill Note 12 – Intangible ossets excluding goodwill Note 12 – Intangible ossets excluding goodwill Note 29 – Details of treasury and other financial risks - Currency risk Note 29 – Details of treasury and other financial risks - Currency risk Note 29 – Details of treasury and other financial risks - Currency risk Note 29 – Details of treasury and other financial risks Chapter 6.1 – Our strategic focus Chapter 6.4 – Other - Innovation 8. Strategy; IP Royalties Chapter 6.4 – Other - Innovation 8. Strategy; IP Royalties Chapter 6.4 – Other - Innovation 8. Strategy; IP Royalties Chapter 6.4 – Other - Innovation 8. Strategy; IP Royalties Chapter 6.4 – Other - Innovation 8. Strategy; IP Royalties
Op ACC	erating and financial review and prospects (perating results)	Note 19 - Provisions - Environmental provisions; Other provisions; (decomnissioning bullet)  Rate 24 - Contingencies - Environmental remediation  Not applicable  Chapter 6.4 - Our businesses  Chapter 6.4 - Integrated Supply Chain  Chapter 7.1 - Performance review  Chapter 7.1 - Feators impacting performance  Chapter 7.1 - Feators impacting performance  Chapter 7.1.3 - Restructuring and acquisition related charges  Chapter 7.1.3 - Results of operations  Chapter 7.1.4 - Acquisitions and divestments  Chapter 7.1.5 - Cash flows  Chapter 7.1.5 - Cash flows  Chapter 7.1.6 - Lindidity position  Chapter 7.1.1 - Cash obligations  Chapter 7.1.2 - United the Second of Institution of Ins
Op ACC	crating and financial review and prospects (perating results)  quidity and capital resources  quidity and capital resources	Note 19 - Provisions - Environmental provisions; Other provisions; (decommissioning bullet)  Not expiricable  Chapter 6.4 - Our businesses Chapter 6.5.1 - Integrated Supply Choin Chapter 7.1 - Performance review Chapter 7.1 - Performance review Chapter 7.1.2 - Results of operations Chapter 7.1.2 - Results of operations Chapter 7.1.3 - Restructuring and acquisition related charges Chapter 7.1.4 - Acquisitions and divestments Chapter 7.1.5 - Cash flows Chapter 7.1.5 - Liquidity position Chapter 7.1.5 - Liquidity position Chapter 7.1.5 - Sush flows Chapter 7.1.5 - Reconcillation of non-IFRS information Chapter 7.1.5 - Reconcillation of non-IFRS information Chapter 1.4.2 - Other Key Performance indicators Not 1 - General information to the Consolidated financial statements - Foreign currency transactions Foreign operations Not 3 - Discontinued operations and assets classified as held for sale Note 4 - Acquisitions and divestments Note 5 - Income from operations Note 7 - Financial income and expenses Note 8 - Income from operations Note 7 - Financial income and expenses Note 8 - Income taxes - Deferred tax assets and liabilities Note 11 - Goodwill Note 12 - Intragible assets excluding goodwill Note 20 - Post-employment benefits Note 24 - Contingencies Note 3 - Deconfinencies Note 3 - Deconfinencies Chapter 7.1 - Performance review - from 7.1.2 to 7.1.10 Note 17 - Equity Note 17 - Equity Note 18 - Debt Note 29 - Details of treasury and other financial risks - Currency risk Note 29 - Details of treasury and other financial risks Chapter 6.1 - Our strategic focus Chapter 6.4 - Other - Innovation & Strategy; IP Royalties Chapter 6.4 - Other - Innovation & Strategy; IP Royalties Chapter 6.4 - Other - Innovation & Strategy; IP Royalties Chapter 6.4 - Other - Innovation & Strategy; IP Royalties Chapter 6.4 - Other - Innovation & Strategy; IP Royalties Chapter 6.4 - Other - Innovation & Strategy; IP Royalties Chapter 6.4 - Other - Innovation & Strategy; IP Royalties Chapter 6.4 - Other - Innovation & Strategy; IP Royalties
Op ACC	crating and financial review and prospects (perating results)  quidity and capital resources  quidity and capital resources	Rote 19 - Provisions - Environmental provisions; Other provisions; (decommissioning bullet)   Rote 24 - Contingencies - Environmental remediation     Not applicable
Op ACC	crating and financial review and prospects (perating results)  quidity and capital resources  quidity and capital resources	Note 19 - Provisions - Environmental provisions; Other provisions (decommissioning bullet)  Note 24 - Contingencies - Environmental remediation  Not applicable  Chapter 6.4 - Our businesses  Chapter 6.6.1 - Integrated Supply Chain  Chapter 7.1 Performance review  Chapter 7.1 Factors impacting performance  Chapter 7.1 Factors impacting performance  Chapter 7.1 Factors impacting performance  Chapter 7.1 Results of operations  Chapter 7.1 Results of operations  Chapter 7.1 Restructuring and acquisition related charges  Chapter 7.1 Restructuring and acquisition related charges  Chapter 7.1 Cash illows  Chapter 7.1 Liquidity position  Chapter 7.1 Liquidity position  Chapter 7.1 Liquidity position  Chapter 7.1 Reconciliation of non-IFRS information  Chapter 1.4 Reconciliation of non-IFRS information  Note 1 - General information to the Consolidated financial statements - Foreign currency transactions: Foreign operations  Note 3 - Discontinued operations and assets classified as held for sale  Note 3 - Discontinued operations and assets classified as held for sale  Note 4 - Acquisitions and disease therefore that was sets and liabilities  Note 5 - Income from operations  Note 5 - Income from operations  Note 7 - Financial Income and expenses  Note 20 - Post cash greater than the financial risks - Currency risk  Note 21 - Condingencies  Note 22 - Condingencies  Note 23 - Details of treasury and other financial risks - Currency risk  Note 27 - Equity  Note 17 - Performance review - from 7.1.2 to 7.1.10  Note 17 - Equity  Note 18 - Details of treasury and other financial risks  Chapter 7.1 Performance review - from 7.1.2 to 7.1.10  Note 27 - Details of treasury and other financial risks  Chapter 7.1 Performance review - The year 2022; The year 2021  Chapter 7.1 Performance review - The year 2022; The year 202
Op ACC	crating and financial review and prospects (perating results)  quidity and capital resources  quidity and capital resources	Note 19 - Provisions - Environmental provisions; Other provisions (decommissioning builet)  Riche 24 - Contingencies - Environmental remediation  Not applicable  Chapter 6.6.1 - Integrated Supply Chain  Chapter 7.1.3 - Performance review  Chapter 7.1.3 - Factors impacting performance  Chapter 7.1.4 - Factors impacting performance  Chapter 7.1.5 - Results of operations  Chapter 7.1.5 - Results of operations  Chapter 7.1.5 - Cash flows  Chapter 7.1.5 - Cash flows  Chapter 7.1.5 - Cash flows  Chapter 7.1.6 - Cash obligations  Chapter 7.1.10 - Cash obligations  Chapter 7.1.10 - Cash obligations  Chapter 7.1.10 - Cash obligations  Chapter 1.1.1 - Reconciliation of non-IPRS Information  Chapter 1.1.2 - Beconciliation of non-IPRS Information  Chapter 1.1.3 - Sustainable Operations - Carbon Footprint and energy efficiency; Waste  Chapter 1.1.3 - Beconciliation on fon-IPRS Information  Chapter 1.1.4 - Reconciliation of non-IPRS Information  Chapter 1.1.5 - Cash flows  Note 1 - General Information to the Consolidated financial statements - Foreign currency transactions Foreign operations  Note 3 - Discontinued operations and assets classified as held for sale  Note 4 - Acquisitions and divestments  Note 5 - Income from operations  Note 7 - Financial Income and expenses  Note 8 - Income transes - Deferred tax assets and liabilities  Note 10 - Post-employment benefits  Note 10 - Post-employment benefits  Note 20 - Post-employment benefits  Note 21 - Contingencies  Note 30 - Subsequent events  Chapter 7.1 - Performance review - from 7.1.2 to 7.1.10  Note 17 - Equity  Note 18 - Debt  Chapter 6.6 - Our strategic focus  Chapter 6.1 - Our strategic focus  Chapter 6.1 - Our strategic focus  Chapter 6.1 - Integrated Supply Chain  Chapter 7.1.2 - Results of operations - Research and development expenses  Chapter 7.1.2 - Results of operations - Research and development expenses
Op ACC	crating and financial review and prospects (perating results)  quidity and capital resources  quidity and capital resources	Note 19 - Provisions - Environmental provisions; Other provisions (decomnissioning bullet)  Note 24 - Contingencies - Environmental remediation  Not applicable  Chapter 6.4 - Our businesses  Chapter 6.6.1 - Integrated Supply Chain  Chapter 7.1 Performance review  Chapter 7.1 Factors impacting performance  Chapter 7.1 Factors impacting performance  Chapter 7.1 Factors impacting performance  Chapter 7.1 Results of operations  Chapter 7.1 Results of operations  Chapter 7.1 Restructuring and acquisition related charges  Chapter 7.1 Restructuring and acquisition related charges  Chapter 7.1 Cash illows  Chapter 7.1 Liquidity position  Chapter 7.1 Liquidity position  Chapter 7.1 Liquidity position  Chapter 7.1 Reconciliation of non-IFRS information  Chapter 1.4 Cherk key Performance indicatos  Note 1 - General information to the Consolidated financial statements - Foreign queriency transactions: Foreign operations  Note 3 - Discontinued operations and assets classified as held for sale  Note 3 - Discontinued operations  Note 3 - Income from operations  Note 3 - Income taxes - Defrered tax assets and Babilities  Note 3 - Income taxes - Defrered tax assets and Babilities  Note 11 - Goodwill  Note 12 - Intangible assets excluding goodwill  Note 12 - Intangible assets excluding goodwill  Note 13 - Details of transarry and other financial risks - Currency risk  Note 29 - Details of transarry and other financial risks - Currency risk  Note 37 - Equity  Note 17 - Performance review - from 7.1.2 to 7.1.10  Note 17 - Performance review - from 7.1.2 to 7.1.10  Note 17 - Performance review - from 7.1.2 to 7.1.10  Note 17 - Performance review - from 7.1.2 to 7.1.10  Note 17 - Performance review - from 7.1.2 to 7.1.10  Note 17 - Performance review - from 7.1.2 to 7.1.10  Note 17 - Performance review - from 7.1.2 to 7.1.10  Cha

ltem	Form 20-F caption	Location in this document
	Directors, senior management and employees	
	Dilators's solitor (tiglidge) itsis, who can broken	
	A Directors and senior management	Chapter 5 – Board of Management and Executive Committee - Members of the Board of Management Chapter 10 – Supervisory Board
		Chapter 12.2 – Board of Management and Executive Committee - Appointment and composition
		Chapter 12.3 – Supervisory Board - Appointment and composition
		Note 27 – Information on remuneration - Table: Accumulated annual pension entitlements and pension-related costs in EUR unless otherwise stated
	m man and a state of the state	and the first of t
	B Compensation	Chapter 11.2.1 – Letter from the Remuneration Committee Chair Chapter 11.2.2 – Remuneration report 2022
en : 101 -	18 MB HB B B B B B B B B B B B B B B B B B	Chapter 1.1.2.3 — Remuneration of the Board of Management in 2022
		Note 26 – Share-based compensation  Note 27 – Information on remuneration
		VOLCE A. 7 - MILIOT MARCIOL DEL TEMPLE (ALIMI
	C Board practices	Chapter 10 – Supervisory Board
		Chapter 11 – Supervisory Board report - Supervisory Board Committees  Chapter 11.2.1 – Letter from the Remuneration Committee Chair - The composition of the Remuneration Committee and its activities
		(first paragraph)  Chapter 11.2.2 – Remuneration report 2022 - Main elements of the remuneration policy; Services agreements
		Chapter 11.3 – Report of the Audit Committee
		Chapter 12.2 — Board of Management and Executive Committee - Appointment and composition
		Chapter 12.3 – Supervisory Board - Appointment and composition; Supervisory Board committees
	D Employees	Chapter 8.4.6 – Employment
		Note 6 — Income from operations - Employees
	E Share ownership	Chapter 11.2.2 - Remuneration report 2022 - Main elements of the Remuneration Policy
		Chapter 11.2.3 – Remuneration of the Board of Management in 2022
	And the second of the second o	Chapter 12.4 – Other Board-related matters - Remuneration and share ownership  Chapter 12.10 – Additional information - Equity compensation plans
		Note 17 – Equity
		Note 26 – Share-based compensation  Note 27 – Information on remuneration
		There is a manager of the state
7	Major shareholders and related party transactions	of the second supplications of the second se
	A Major shareholders	Chapter 12.5 – General Meeting of Shareholders - Share capital; issue and repurchase of (rights to) shares (second and third
	A major singertoruers	paragraph) Chapter 12.7 – Stichting Preferente Aandelen Philips
		Chapter 12.8 - Major shareholders
		Chapter 12.10 – Additional information - Voting Rights (last sentence); Major shareholders as filed with SEC
*********	B Related party transactions	Chapter 12.4 – Other Board-related matters - Conflicts of Interest
		Note 5 – Interests in entitles
	γγ	Note 25 – Related-party transactions  Note 27 – Information on remuneration
	TO THE METERS OF THE PARTY OF T	The state of the s
	C Interests of experts and counsel	Not applicable
\$	Financial Information	
tanan 1	A Consolidated statements and other financial information	Chapter 7.1.11 – Dividend - Dividend policy
	25.00.7705.00 - 15.00.005.00.005.005.005.005.005.005.005	Chapter 13 – Group financial statements - 13,2 (last paragraph); 13,4 to 13,9
	B Significant changes	Note 30 — Subsequent events
0	The offer and listing	
	He out and isong	
	A Offer and listing details	Chapter 14.3.1 – Share information
	6 Plan of distribution	Not applicable
0 - 2-00	CMarkets	Chapter 14.2.1 - Share Information
	CHARACT	Chapter 14.3.1 – Share information
	D Selling shareholders	Not applicable
	F. Dilution	Not applicable
	THE COLOR OF THE C	WELLE BY ME DE MINER IN CASE ALL MAN AND A CONTROL OF THE ANALYSMAN AND ANALYSMAN AND ANALYSMAN AND ANALYSMAN AND ANALYSMAN ANALYSMAN AND ANAL
	F Expenses of the Issue	Not applicable
10	Additional information	
	A Share capital	Not applicable
	B Memorandum and articles of association	Chapter 12.2 Board of Management and Executive Committee - Appointment and composition  Chapter 12.3 Supervisory Board - Appointment and composition
		Chapter 12.4 — Other Board-related matters - Remuneration and share ownership, paragraph 5; Conflicts of Interest
		Chapter 12.5 – General Meeting of Shareholders - Meetings; Main powers of the General Meeting of Shareholders  Chapter 12.7 – Stichting Preferente Aandelen Philips
		Chapter 12.10 – Additional information - Articles of association
		Index of exhibits - Exhibit 1; Exhibit 2
***************************************	C Material contracts	Chapter 11.2.2 – Remuneration report 2022 - Services agreements
		Chapter 12.2 - Board of Management and Executive Committee - Appointment and Composition
	NO THE CONTROL OF THE	Note 26 – Share-based compensation  Note 27 – Information on remuneration
		Index of exhibits - Exhibit 4(a)
		Index of exhibits - Exhibit 4(b) Index of exhibits - Exhibit 4(c)
		Index of exhibits - Exhibit 4(d)
	Note that the second of the se	Index of exhibits - Exhibit 4(e)
	D Exchange controls	Chapter 12.10 – Additional Information- Exchange controls
		Note 29 – Details of treasury and other financial risks - Liquidity risk

Item	Form 20-F caption E Taxation	Location in this document Chapter 7:2 — Taxation - Dividend withholding tax
		The state of the s
	F Dividends and paying agents	Not applicable
	G Statements by experts	Not applicable
	H Documents on display	Chapter 1 – Introduction – Documents on display
	( Subsidiary information	Not applicable
	J Annual Report to Security Holders	Not applicable
11	Quantitative and qualitative disclosure about market risk	CONTROL OF THE PARTY OF THE PAR
	A Quantitative information about market risk	Chapter 2 — Forward-looking statements  Note 29 — Details of treasury and other financial risks
	B Qualitative information about market risk	Chapter 2 — Forward-looking statements Note 29 — Details of treesury and other financial risks
A. 1 A.M	C Interim periods	Not applicable
	D Safe harbor	Chapter 2 – Forward-looking statements  Note 29 – Details of treasury and other financial risks
	E Smaller reporting companies	Not applicable
12	Description of securities other than equity securities	
	A Debt securitles	Not applicable
	B Warrant and rights	Not applicable
	C Other securities	Not applicable
at a second	D American depository shares	Chapter 14.3.4 – New York Registry Shares
Part 2		
13	Defaults, dividend arrearages and delinquencies	Not applicable
14	Material modifications to the rights of security holders and use of proceeds	Not applicable
15	Controls and procedures	
	A Disclosure controls and procedures	Chapter 13.1.1 – Disclosure controls and procedures
	B Management's Annual Report on Internal control over financial reporting	Chapter 13.1.2 - Management's annual report on Internal control over financial reporting  Chapter 13.1.3 - Attestation report of the registered public accounting firm
	C Attestation report of the registered public accounting firm	Chapter 13.1.3 – Attestation report of the registered public accounting firm
		Chapter 13.3 – Independent auditor's report on internal control over financial reporting
	D Changes in Internal control over financial reporting	Chapter 13.1.4 – Changes in Internal control over financial reporting
16A	Audit Committee Financial Expert	Chapter 12.3 – Supervisory Board - Supervisory Board Committees, fifth paragraph
16B	Code of Ethics	Chapter 9.1 — Our approach to risk management - Philips General Business Principles, last paragraph  Chapter 12.10 — Additional information - Code of business conduct
16C	Principal Accountant Fees and Services	Chapter 11.3 – Report of the Audit Committee
		Chapter 12.6 Annual financial statements and external audit  Note 6 Income from operations - Audit and audit-related fees
16D	Exemptions from the Listing Standards for Audit Committees	Not applicable
16E	Purchases of Equity Securities by the Issuer and Affiliated Purchasers	Chapter 7.1.9 – Shareholders' equity - Share repurchase methods for long-term Incentive plans and capital reduction purposes  Chapter 12.5 – General Meeting of Shareholders - Share capital; Issue and repurchase of (rights to) shares
16F	Change in Registrant's Certifying Accountant	Not applicable
15G	Corporate Governance	Chapter 12.10 – Additional Information - Significant differences in corporate governance practices
1 <del>6</del> H	Mine Safety Disclosure	Not applicable
161	Disclosure regarding Foreign Jurisdictions that prevent inspections	Not applicable
Part 3		
17	Financial statements	Not applicable
18	Financial statements Exhibits	Chapter 13 – Group financial statements - from 13.4 to 13.9 Index of exhibits

## 4 Message from the CEO

#### Dear Stakeholder.

Phillips is a company with strong market leadership positions, an extensive customer base, strong innovation portfolio, talented employees, and a global purpose-driven brand. Yet, as our 2022 performance underlines, we are not extracting the full value of our businesses and have disappointed many stakeholders.

My priority as CEO is to address operational challenges, improve performance, and drive progressive value creation through a strategy of focused organic growth and an innovation model shift to increase the impact of patient- and people-centric innovation at scale. Execution will be the key value driver, with three clear priorities around improving patient safety and quality, creating more reliable and resilient supply chains, and simplifying the way we work, so we are more agile and competitive.

## Addressing priority challenges - improved execution as key value driver

Our first priority is to rebuild Philips' reputation around patient safety and quality. The recall of specific Respironics sleep therapy devices and ventilators let down the patients who depended on them, and the doctors caring for those patients. We applied deeply for that and are working hard to restore trust with all stakeholders. By year-end, following the substantial ramp-up of capacity, Philips Respironics had completed around 90% of the production required for the delivery of replacement devices to patients.

In consultation with regulators around the world, we have also been conducting a comprehensive test and research program to better understand the potential health risks associated with the use of affected devices. I am very conscious that 18 months is long, but this work had to be done thoroughly. I am encouraged by the test results for the first-generation DreamStation devices, that account for over two thirds of the registered affected devices: the prevalence of visible foam degradation is low, and the emission of the detected volatile organic compounds and particulates are within the applicable safety limits and not expected to result in appreciable harm to health in patients.

We are fully committed to completing the Respironics recall and testing program in 2023. We will also implement all measures agreed with the US Food & Drug Administration (FDA) and US Department of Justice, including a consent decree, and rebuild ties with the FDA and other national regulators. We have put the leadership and end-to-end organization in place and have invested significantly in doing so. Across the company, we have assigned the highest priority to making the necessary step-up in patient safety and quality management and have elevated leadership of patient safety and quality to Executive Committee level.

An integral aspect of quality is the ability to deliver and install equipment on time and to the required specifications. To this end, we are taking decisive action to make our supply chain more reliable and predictable, by securing near-term supply, redesigning and pruning our portfolio, and moving from a 'one size fits all' supply chain structure to a more agile, tailored value chain model per business, with dedicated and upgraded domain expertise. This will secure more deliveries, drive faster order-book conversion and build down inventory.

We are also simplifying the way we work to drive accountability and agility, with the aim of unlocking significant productivity and margin gains. This simplification — with end-to-end businesses with single accountability and more focused targets, supported by a much leaner enterprise layer, strong regions and a reinvigorated culture of patient- and people-centricity, innovation impact and clear accountability — is a primary enabler to drive flawless execution.

The set of measures we have taken includes the very difficult, yet necessary decisions announced in October 2022 and January 2023 to reduce our workforce by 4,000 employees and then a further 6,000 respectively, as we drive a major step-up in productivity. We will strive to implement these reductions with due respect for every employee affected and in line with all local rules and regulations.

We believe that, together, these measures will help us establish the culture, capabilities and infrastructure needed to consistently execute and deliver as a reliable patient- and people-centric health technology company.

## Focused organic growth in Diagnosis & Treatment, Connected Care and Personal Health

As well as restoring our reputation as a responsible patient- and people-centric innovation leader in health technology, we urgently need to get back on course to create value with sustainable impact. To do this, we will drive organic growth through scale and leadership:

- Focusing investments to accelerate growth in Image Guided Therapy, Ultrasound and Monitoring, where we have strong #1 or #2 positions, and expand our leadership position in Personal Health
- Scaling our new Enterprise Informatics business
- Driving margin improvement in Diagnostic Imaging
- · Restoring the Sleep & Respiratory Care business.

We will leverage our distinctive market positions, especially our strong presence in North America and many international markets, while further localizing to support our leadership position in China.

## Patient- and people-centric innovation at scale

We will continue to invest significantly in innovation, but are making a number of important changes to increase the impact of our patient- and people-driven innovation. Focusing our resources on fewer, better-resourced and more impactful projects, we will concentrate a higher proportion of our R&D resources in the businesses to ensure that innovation is done closer to our customers. We will scale and accelerate innovations, driven by the business and supported by rightsized corporate research, with patient safety, quality and sustainability at the core of innovation design. The technological and business model innovation that Philips brings to healthcare across care settings — often as part of long-term partnerships — is critical, making care delivery more convenient and sustainable.

## 2022 performance

Looking back on last year, sales increased nominally to EUR 17.8 billion, while several factors weighed down on profitability. Performance was impacted by our efforts to mitigate supply chain and inflationary pressures and the revenue and cost consequences of the Phillips Respironics sleep recall, whilst at the same time dealing with global challenges such as the COVID situation in China, volatile demand and supply, and the war in Ukraine. As we worked through the operational challenges, we progressed on our execution priorities in the fourth quarter and saw initial signs of improvement.

I find it greatly encouraging that, despite our recent difficulties, Philips' purpose, strategy and solutions resonate strongly with customers, as evidenced by the around 100 long-term strategic partnerships we entered into with hospitals and health systems around the world in 2022, and by the continued strength of our order book.

## Delivering on our ESG commitments

Environmental, Social & Governance (ESG) are three key dimensions defining our approach to doing business responsibly and sustainably. In 2022, we reached 1.81 billion people with our products and services, including 202 million in underserved communities – taking us a step closer to our goal of improving 2 billion lives per year by 2025, including 300 million in underserved communities.

We continued to work hard to deliver on our other key ESG commitments. For example, our updated carbon reduction targets were approved by the Science Based Targets initiative (SBTI), and we were included in CDP's climate action 'A-List' for the 10<sup>th</sup> year in a row. We see increasing momentum within the healthcare industry and on the part of our customers to reduce their environmental impact, and we are well placed – with innovations such as our BlueSeal magnet for helium-free-for-life MR and our Circular portfolio – to support that trend and help create a sustainable infrastructure for the future of healthcare.

## Looking ahead

We remain cautious in light of the subdued economic outlook for the year, staffing and inflationary pressures facing our customers, geopolitical risks, supply and demand volatility, and uncertainties around ongoing consent decree negotiations, litigation and Department of Justice Investigations. Nevertheless, we expect that, by prioritizing patient safety and quality, tightening our focus on innovation and strengthening our category leadership areas, while at the same time improving execution and taking a disciplined approach to capital, we will be able to progressively create value with sustainable impact. Against this background, and reflecting the importance we attach to dividend stability, we propose to maintain the dividend at EUR 0.85 per share, to be distributed in shares.

On behalf of the Executive Committee, I would like to acknowledge, once again, that 2022 has been very disappointing and we carry accountability for the plan to bring Philips back to where it belongs. I want to thank our customers and their patients for their understanding – and our suppliers and ecosystem partners for their support – over this past year. I appreciate our employees' hard work and willingness to embrace change and drive performance improvement. And I wish to thank our shareholders and other stakeholders for their continued support in these challenging times.

l am honored to have been tasked with leading our company and am heartened by the support I have encountered from our employees and customers, investors and other stakeholders. I am realistic about the challenges we face, but have full confidence in our plan of action and am firm in my resolve to lead Philips back to a position of strength in a world that needs meaningful innovation.

Roy Jakobs Chief Executive Officer

# **5 Board of Management and Executive Committee**

Royal Phillips has a two-tier board structure consisting of a Board of Management and a Supervisory Board, each of which is accountable to the General Meeting of Shareholders for the fulfillment of its respective duties. The Board of Management is entrusted with the management of the company. The other members of the Executive Committee have been appointed to support the Board of Management in the fulfillment of its managerial duties. Please also refer to Board of Management and Executive Committee within the chapter Corporate governance.

## Members of the Board of Management

## Roy Jakobs

Born 1974, Dutch and German

Chief Executive Officer (CEO)

Chairman of the Board of Management and the Executive Committee since October 2022

Roy Jakobs joined Philips in 2010 and has held various global leadership positions across the company, starting as Chief Marketing & Strategy Officer for Philips Lighting. In 2012, he became Market Leader for Philips Middle East & Turkey, leading the Healthcare, Consumer, and Lighting businesses out of Dubai. Subsequently, he became Business Leader of Domestic Appliances, based in Shanghai, in 2015. In 2018, Roy joined the Executive Committee as Chief Business Leader of the Personal Health businesses and in early 2020 he started as Chief Business Leader of Connected Care. Prior to his career at Phillips, he held various management positions at Royal Dutch Shell and Reed Elsevier.

## Abhijit Bhattacharya

Born 1961, Indian

**Executive Vice President** 

Member of the Board of Management since December 2015

Chief Financial Officer

Abhijit Bhattacharya first joined Philips in 1987 and has held multiple senior leadership positions across various businesses and functions in Europe, Asia Pacific and the US. Between 2010—2014, he was the Head of Investor Relations of Philips, and subsequently, CFO of Philips Healthcare, Philips' largest sector at the time. Prior to 2010, Abhijit was Head of Operations & Quality at ST-Ericsson, the joint venture of ST Microelectronics and Ericsson, and he was CFO of NXP's largest business group.

## Marnix van Ginneken

Born 1973, Dutch

**Executive Vice President** 

Member of the Board of Management since November 2017

Chief ESG & Legal Officer

Marrix van Ginneken Joined Philips in 2007 and became Head of Group Legal in 2010, in 2014, Marrix became Chief Legal Officer of Royal Philips and Member of the Executive Committee. He is responsible for ESG/Sustainability, Legal, Intellectual Property & Standards and Government & Public affairs. Since 2011, he is also Professor of International Corporate Governance at the Erasmus School of Law in Rotterdam. Before Joining Philips, Marnix worked for Akzo Nobel and as an attorney in a private practice.

## Other members of the Executive Committee

as of December 31, 2022

## Willem Appelo

Born 1964, Dutch

Executive Vice President

Chief Operations Officer

## Andy Ho

Born 1961, Chinese/Canadian

Executive Vice President

Chief Market Leader of Philips Greater China

## Deeptha Khanna

Born 1976, Singaporean

**Executive Vice President** 

Chief Business Leader Personal Health

## Bert van Meurs

Born 1961, Dutch

Executive Vice President

Chief Business Leader Image Guided Therapy and jointly responsible for Diagnosis & Treatment

## Edwin Paalvast

Born 1963, Dutch

**Executive Vice President** 

Chief of International Markets

## Shez Partovi

Born 1967, Canadian

**Executive Vice President** 

Chief Innovation & Strategy Officer

## Vitor Rocha

Born 1969, Brazilian/American

Executive Vice President

Chief Market Leader of Philips North America

## Daniela Seabrook

Born 1973, Swiss Executive Vice President Chief Human Resources Officer

## Kees Wesdorp

Born 1976, Dutch Executive Vice President

Chief Business Leader Precision Diagnosis and jointly responsible for Diagnosis & Treatment

This page reflects the composition of the Executive Committee as per December 31, 2022. As announced on December 8, 2022, Kees Wesdorp left the company on January 1, 2023, with Bert van Meurs (Chief Business Leader for the Image Guided Therapy businesses) temporarily expanding his role to include the leadership of the Precision Diagnosis businesses. As announced on January 30, 2023, Steve C. de Baca and left DiLulo Joined the Executive Committee, effective February 6, 2023, as Chief Patient Safety & Quality Officer and Chief Market Leader of Philips North America, active Expectively. As such, Mo DiLulo succeeds Vitor Rocha, who left the company effective as per the same date. Philips expects to announce new leaders for its Connected Care businesses (which was the responsibility of Roy Jakobs until this appointment as CEO) as well as for its Precision Diagnosis businesses, In 2023. For a current overview of the Executive Committee members, see also https://www.phillps.com/a-w/about/executive-committee.html

## **6 Strategy and Businesses**

## 6.1 Our strategic focus

A strategy of focused organic growth, founded on clear choices in business and innovation, and improved execution

Over the past 10 years, Phillips has undergone a transformation to reshape its portfolio and become a focused health technology company. As a result, we are active in highly attractive segments that offer significant potential for growth and margin expansion.

These markets are attractive due to the underlying growth of demand for access to healthcare from an aging and growing population. This in turn fuels the need for meaningful innovation to address the rising healthcare spending and staff shortages and make healthcare more efficient and productive, while driving better outcomes.

At Philips, we view the provision and collection of data from patient monitors, imaging devices, and Electronic Medical Records as the foundation upon which Artificial Intelligence (AI) propositions can be built to turn clinical data into actionable insights for patients, providers, and consumers. In addition to providing clinical insights, the same system, informatics and service solutions also provide improved operational forecasting – something our customers have been requesting since COVID-19 to help them improve productivity.

When we perform all of the above for a particular health condition, such as cardiac disease, we establish domain expertise across various sites of care for that disease state. Our healthcare customers are asking for integrated innovations that enable them to care for patients both in the hospital and in outpatient settings. In parallel we continue to provide impactful consumer health propositions

## Creating value with sustainable impact

2022 was a difficult year for Philips as its business and financial performance suffered due to challenges in execution, quality and supply, and a complex operating model. Going forward, Philips will address these operational challenges, improve performance, and drive progressive value creation through a strategy of a) focused organic growth, b) scalable patient- and people-centric innovation, and c) focus on reliable execution, prioritizing patient safety and quality, supply chain reliability, and a simplified operating model. All supported by a reinvigorated culture of accountability, empowerment and strengthened health technology talent and capabilities.

#### Focused organic growth

Having transformed to become a health technology company in recent years, we will now focus on extracting the full value of our strong portfolio with leading positions.

We will focus investments to accelerate growth and margin expansion in areas – image Guided Therapy, Ultrasound, Monitoring, and Personal Health – where we have strong #1 or #2 positions. In 2022, approximately 70% of our sales were generated by businesses with such leadership positions in the hospital and the home. We will also scale our new Enterprise Informatics business, drive margin improvement in Diagnostic Imaging, and restore Sleep & Respiratory Care.

#### Scalable patient- and people-centric innovation

Philips' purpose — to improve people's health and welf-being through meaningful innovation — is at the center of everything we do. This core principle has never been more relevant than it is in these challenging times. As a leading health technology company, we believe that — viewed through the lens of customer needs — patient- and people-centric innovation can improve people's health and healthcare outcomes, as well as making care more convenient and sustainable, both in the hospital and at home.

Given our global presence, strong enterprise informatics platforms, (ambulatory) monitoring and imaging data, as well as our capabilities to support care across settings, we believe Philips is well positioned to do this, and – leveraging our strong clinical, consumer and Environmental, Social & Governance (ESG) franchise, and our strong brand – do it in a convenient and sustainable way.

In the consumer domain, we develop innovative solutions that support healthier lifestyles, prevent disease, and help people to live well with chronic illness, also in the home and community settings.

In clinics and hospitals, we are teaming up with healthcare providers to innovate and transform the way care is delivered. We listen closely to our customers' needs and together we co-create solutions that help our customers improve outcomes, patient and staff experience and productivity. We are embedding Al and data science in our propositions – for instance, applying the power of predictive data analytics and artificial intelligence at the point of care – to leverage the value of data in the clinical and operational domains, aiding clinical decision making and improving the quality and efficiency of healthcare services. Increasingly, we are working together with our health systems customers in novel business models, including outcome-oriented payment models, that align their interests and ours in long-term partnerships.

Going forward, we will focus our innovation on where we see customer needs evolving. To improve outcomes, we will support clinical workflows in areas where we have domain leadership, e.g. cardiology and the ICU. To increase productivity in a system having to contend with high patient volumes, staff shortages and rising costs, we will enhance care pathways and operational workflows through integrated technology infrastructure, and we will leverage our (enterprise) informatics and hardware innovation to lower costs and reduce the burden on staff. To improve the delivery of care outside the hospital, we will utilize our consumer/home experience and our strength in data and informatics to connect and support care for patients, with better outcomes, across settings.

In doing so, we will leverage leading technologies across our portfolio. To name just a handful, by way of example: our Ingenia Ambition MR system with BlueSeal magnet that offers helium-free-for-life operation; our Azurion suite of interventional cardiology solutions; our Intellivue MX750 and MX850 patient monitors and MCOT ambulatory cardiac ePatch offering comprehensive monitoring capabilities across sites of care; and our multi-vendor, multi-modality, multi-site Radiology Operations Command Center virtualized imaging solution.

While we continue to invest significantly in innovation, we are making a number of important changes to increase the impact of our patient- and people-driven innovation and generate better returns. Moving forward, we will focus our resources on a smaller number of projects and products with greater potential for impact. We will scale and accelerate innovations, driven by the business and supported by rightsized Group research, with patient safety, quality and sustainability at the core of design. By bringing our central innovation activities into the heart of the businesses, we are bringing our system and software innovation closer to our customers.

## Focus on improved execution

The key driver for our performance improvement is improved execution grounded in three decisive actions:

- 1. patient safety and quality: putting this at the heart of (business) innovation, elevating the function to Executive Committee level, and embedding it in our culture, e.g. by giving all employees dedicated patient safety and quality objectives;
- 2. supply chain reliability: moving from a centralized 'one size fits all' supply chain structure to a more agile, dedicated end-to-end set-up per business, and pruning and redesigning products;
- 3. a simplified operating model: end-to-end businesses with single accountability working in a leaner, more agile way, guided by patient- and people-centricity and accountable leadership with empowered teams.

## Our ambition

With our global reach, market leadership positions, deep clinical and technological insights, and customer-centric, patient- and people-focused innovation capability, we believe Philips is well placed to create further value in a changing health and care world.

We aim to improve the lives of 2 billion people a year by 2025, including 300 million in underserved communities, rising to 2.5 billion and 400 million respectively by 2030. This is one of the comprehensive set of commitments we have deployed across all the Environmental, Social and Governance (ESG) dimensions that help guide the execution of our strategy and support our contribution to UN Sustainable Development Goals 3 (Ensure healthy lives and promote well-being for all at all ages), 12 (Ensure sustainable consumption and production patterns) and 13 (Take urgent action to combat climate change and its impacts).

We strive to deliver superior, long-term value to patients, customers, consumers and shareholders, while acting responsibly towards our planet and society, in partnership with our stakeholders. We believe that, executed with rigor, discipline and quality, the strategic imperatives outlined above, in combination with a relentless focus on execution, will put us back on track for a future of progressive value creation with sustainable impact.

## 6.2 How we create value with sustainable impact

Based on the International Integrated Reporting Council framework, we use various resources to create value with sustalnable impact for our stakeholders.

## Resource inputs

#### Human

- Employees 77,233, 120-plus nationalities, 39% female
- Philips University 1,344,956 courses, 1,880,416 hours, 1,009,459 training completions
- 32,742 employees in growth geographies
- · Focus on Inclusion & Diversity

#### Intellectual

- Invested in R&D EUR 2.1 billion (Green Innovation EUR 168 million)
- Employees in R&D 11,690

### Financial

- Equity EUR 13.3 billion
- Net debt\*) EUR 7.0 billion

## Manufacturing

- Employees in production 39,742
- Industrial sites 23, cost of materials used EUR 4.3 billion
- Total assets EUR 31 billion
- Capital expenditures on property, plant and equipment EUR 444 million

- Energy used in manufacturing 338.1 gigawatt hours
- Water used 677,632 m³
- 'Closing the loop' on all our professional medical equipment by 2025

- Social
   Philips Foundation
- · Stakeholder engagement
- Volunteering policy

## Value outcomes

- Employee Engagement Index 77% favorable
- Sales per employee EUR 230,817
- · Safety 172 Total Recordable Cases

## Intellectual

- New patent filings 920
- · Royalties EUR 419.0 million
- 171 design awards

- Comparable sales growth\*) (2.8)%
- · Adjusted EBITA\*) as a % of sales 7.4%
- · Free cash flow\*) EUR (961) million

Manufacturing
• EUR 12.1 billion revenues from goods sold.

- 71.7% Green/EcoDesigned Revenues
- 18% revenues from circular propositions
- Net CO<sub>2</sub> emissions from own operations down to zero kilotonnes
- · 62,000 tonnes (estimated) materials used to put products on the market
- Waste 22,802 tonnes, of which 91% repurposed

- Brand value USD 12.8 billion (Interbrand)
- · Partnerships with UNICEF, Red Cross, Amref and Ashoka

## Societal impact

## Human

- Employee benefit expenses EUR 6,952 million, all staff paid at least a Living Wage
- Appointed 71% of our senior positions from internal sources
- 30% of Leadership positions held by women

- Around 55% of revenues from new products and solutions introduced in the last three years
- · Approximately 70% of sales from leadership positions

- Market capitalization EUR 12 billion at year-end
- Long-term credit rating A-1, Baa1<sup>2</sup>, BBB+<sup>3\*\*</sup>
- · Dividend EUR 741 million

#### Manufacturing

100% electricity from renewable sources

#### Matural

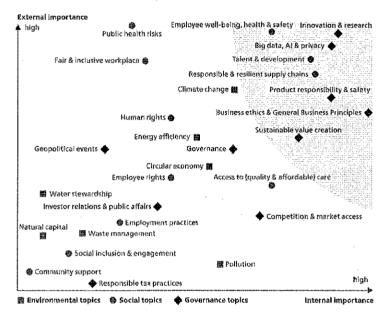
- · Environmental impact of Philips operations up to EUR 128 million
- · All 23/23 industrial sites 'Zero Waste to Landfill' at year-end 2022
- Updated CO, reductions approved by the Science Based Targets initiative

#### Social

- 1.81 billion Lives Improved, of which 202 million in underserved communities (including 2.2 million via Philips Foundation)
- 459,000 employees impacted at suppliers participating in the 'Beyond Auditing' program
- Total tax contribution EUR 3,469 million (taxes paid/withheld)
- Income tax benefit EUR 113 million; the effective income tax rate is 6.5%
- 9 Non-IFRS financial measure. For the definition and reconciliation of the most directly comparable IFRS measure, refer to Reconciliation of non-IFRS information.
- 1 Fitch, 2 Moody's, 3 Standards & Poor's

## 6.3 Materiality analysis

We identify the Environmental, Social and Governance topics which we believe have the greatest impact on our business and the greatest level of concern to stakeholders along our value chain, for instance patient safety and quality. We do this through a multi-stakeholder process. Assessing these topics enables us to prioritize and focus upon the most material topics and effectively address these in our policies, programs and targets. We do this with reference to the GRI standard and identify and assess impacts on an ongoing basis, for example through discussions with our customers, suppliers, investors, employees, peer companies, social partners, regulators, NGOs, and academics. We also conduct a benchmark exercise, carry out trend analysis and run media searches to provide input for our materiality analysis. GRI has not yet published a sector standard for the healthcare industry. Philips' impact on society at large is covered through our Lives Improved metric and the Environmental Profit & Loss account, as well as a number of other KPIs addressed in Environmental, Social and Governance.



Similar to 2021, we used an evidence-based approach to materiality analysis, powered by a third-party Al-based application. The application allows automated sifting and analysis of millions of data points from publicly available sources, including corporate reports, mandatory regulations and voluntary initiatives, as well as news. In our 2022 materiality analysis, we identified a list of topics that are material to our businesses. With this data-driven approach to materiality analysis we have incorporated a wider range of data and stakeholders than was ever possible before and managed to get an evidence-based perspective on regulatory, strategic and reputational tisks and opportunities. Topics were prioritized through a survey sent to a large and diverse set of internal and external stakeholders, combined with input from the application.

Public health risks emerged as a new material topic in 2020, as a result of the COVID-19 pandemic, and it was assessed as a material topic in 2022 as well.

## Changes in 2022

On the external importance axis, the most significant increases compared to 2021 were Sustainable value creation, Geopolitical events, Responsible and Resilient Supply Chains, Talent & development, and Energy efficiency. On the internal importance axis, there were significant increases on Pollution, Governance, Access to (quality and affordable) care, Competition & market access, and Talent & development.

## Double materiality

After completing the regular materiality analysis, we completed a preliminary 'double materiality' analysis, in preparation for the upcoming requirements of the EU Corporate Sustainability Reporting Directive (CSRD). The double materiality analysis addresses both financial materiality (the impact of society on Philips) as well as impact materiality (the impact of Philips on society); we only included the high and medium material topics listed above. The data sources used for the financial materiality include corporate reports, mandatory regulations with sanctions, voluntary initiatives by e.g. central banks, and Sustainability Accounting Standards Board (SASB) accounting metrics. For impact materiality, we included sustainability data from corporate reports or sustainability reports, coverage in the news and voluntary initiatives and regulation. The results of the double materiality analysis are depicted below.

Financial materiality impact materiality Environmental topics Climate change Energy efficiency Circular economy Social topics Employee well-being, health & safety Public health risks Talent & development Responsible & resilient supply chains namic contr Fair & inclusive workplace Humanrights Employee rights Access to (quality & affordable) care Governance topics Innovation & research Big data, Al & privacy Business éthics & General Business Principles Product responsibility & safety Sustainable value creation Competition & market access 

From the financial materiality analysis, the topics that ranked highest were: (1) from the environmental topics, Circular economy, and Climate change; (2) from the social topics, Fair & inclusive workplace, Employee well-being, health & safety, and Responsible & resilient supply chains; and (3) from the governance topics, Business ethics & General Business Principles, Big data & privacy, and Product responsibility & safety.

From the impact materiality analysis, the topics that ranked the highest were: (1) from the environmental topics, Climate change, and Energy efficiency; (2) from the social topics, Public health risks and Employee well-being, health & safety, and Fair & inclusive workplace; and (3) from the governance topics, Big data & privacy and Innovation & research. These topics are all covered in more detail in the Annual Report 2022 and monitored regularly.

The outcome of the double materiality assessment did not result in any significant changes in the material topics identified.

The results of our materiality assessment have been reviewed and approved by the Philips ESG Committee and will be used to prepare for the upcoming EU legislation.

### 6.4 Our businesses

## Our reporting structure in 2022

Koninklijke Philips N.V. (Royal Philips) is the parent company of the Philips Group. In 2022, the reportable segments were Diagnosis & Treatment businesses, Connected Care businesses, and Personal Health businesses, each having been responsible for the management of its business worldwide. Additionally, Royal Philips Identifies the segment Other

	Phi	lips	
Diagnosis & Treatment businesses	Connected Care businesses	Personal Health businesses	Other
Diagnostic Imaging	Hospital Patient Monitoring	Oral Healthcare	Innovation :
Ultrasound		Mother & Child Care	IP Royalties
Enterprise Diagnostic	Emergency Care Sleep &	Personal Care	Central costs
Informatics	Respiratory Care		Other
lmage Guided Therapy	Connected Care Informatics		
Focus of external reporting			

Philips Group Total sales by reportable segment

**************************************	Accretion is a sell on a page with
	2022
Diagnosis & Treatment	51%
	Mart.
Connected Care	25%
Personal Health	7704
	····.
Other .	493

## Our reporting structure in 2023 and beyond

As announced on January 30, 2023, Philips is changing its operating model to end-to-end businesses with single accountability. In 2023, the businesses will be as follows.

	Philips				
Diagnosis & Treatment businesses	Connected Care businesses	Personal Health businesses	Other		
Diagnostic Imaging Ultrasound Image Guided Therapy	Enterprise Informatics Monitoring Sleep & Respiratory Care	Personal Health =	Innovation IP Royalties Central costs Other		
Focus of external reporting	oggi filologia (1905) Bilgi din (1906) di selektrik (1905) di sebe				

### 6.4.1 Diagnosis & Treatment businesses in 2022

Our Diagnosis & Treatment businesses create value through their unique portfolio of innovative solutions – consisting of systems, smart devices, software and services, powered by Al-enabled informatics – that support precision diagnosis and minimally invasive treatment in therapeutic areas such as cardiology, peripheral vascular, neurology, surgery, and oncology. With these solutions, we enable our customers to realize the full potential of the Quadruple Aim – better health outcomes, improved patient and staff experience, and lower cost of care.

Serving diagnostic enterprise imaging markets globally, we see significant opportunity to enable precision diagnosis while at the same time supporting adjacent needs for care orchestration across care pathways and increasing departmental productivity. We do this through smart diagnostic systems, connected workflow solutions, integrated diagnostics and pathway informatics, driving enterprise-wide operational efficiency and helping clinicians to provide an early and definitive diagnosis, enabling them to select tailored care pathways with predictable outcomes for every patient, both inside and outside the hospital.

We also provide integrated solutions combining imaging systems and diagnostic and therapeutic devices, which optimize interventional procedures to deliver more effective treatment, better outcomes and higher productivity. Building upon our leading-edge Image Guided Therapy System – Azurion, we continue to innovate, optimizing clinical and operational lab performance through advances in workflow and integration for routine procedures, and expanding the role of image-guided interventions to treat new groups of patients such as those with complex diseases including stroke, lung cancer and spine disorders. We are also innovating the way we engage with our customers, using new business models across different care settings, including out-of-hospital settings such as office-based labs and ambulatory surgical centers, which offer clear clinical, financial and operational benefits.

In 2022, Philips completed the acquisition of Vesper Medical Inc. a US-based medical technology company that develops minimally-invasive peripheral vascular devices. Vesper Medical will further expand Philips' portfolio of diagnostic and therapeutic devices with an advanced venous stent portfolio for the treatment of deep venous disease.

In 2022, the Diagnosis & Treatment segment consisted of the following areas of business:

- Diagnostic Imaging: Magnetic Resonance Imaging (MRI), with helium-free-for-life operations, bundled with associated software to streamline workflows, optimize diagnostic quality, and improve patient experience; X-ray systems, together with associated software to streamline workflows and optimize diagnostic quality; advanced and efficient Computed Tomography (CT) systems and software, including detector-based Spectral CT and molecular and hybrid-imaging solutions for nuclear medicine
- Ultrasound: echography solutions focused on diagnosis, treatment planning and guidance for cardiology, general imaging, obstetrics/gynecology, and point-of-care applications, as well as proprietary software capabilities to enable advanced diagnostics and interventions, and remote capabilities to enable tele-ultrasound operations and training
- Enterprise Diagnostic Informatics: a suite of integrated multivendor products and services that deliver a comprehensive platform designed to connect clinical data and optimize workflows around every step in the patient's journey across a range of diagnostic (radiology, point-of-care, laboratory) and clinical (oncology, cardiology, neurology) service lines
- Image Guided Therapy: integrated interventional systems that combine information from imaging systems, interventional devices, navigation tools and patient health records to provide interventional staff with the control and information they need to perform procedures efficiently; interventional diagnostic and therapeutic devices to treat coronary artery and peripheral vascular disease

### Diagnosis & Treatment Total sales by business

	2022
Diagnostic Imaging	41%
	printer and assessment of the contract of the
	18%
*	
Enterprise Diagnostic Informatics	8%
D 8-9 PERSON DEPOSITION OF THE STATE OF THE	
Image Guided Therapy	33%

Revenue is predominantly earned through the sale of products, leasing, customer services fees, recurring per-procedure fees for disposable devices, and software license fees. For certain offerings, per-study fees or outcome-based fees are earned over the contract term.

Sales channels are a mix of a direct sales force, especially in all the larger markets, third-party distributors and an online sales portal. This varies by product, market and price segment. Our sales organizations have an intimate knowledge of technologies and clinical applications, as well as the solutions necessary to solve problems for our customers.

Under normal circumstances, sales at Phillips' Diagnosis & Treatment businesses are generally higher in the second half of the year, largely due to the timing of customer spending patterns.

At year-end 2022, Diagnosis & Treatment had around 33,000 employees worldwide.

## 2022 business highlights

Philips received FDA clearance to market its new 7700 3.0T MR system, which features an enhanced gradient system for Philips' highest image quality to support a precision diagnosis. Philips also received FDA clearance for its SmartSpeed MR acceleration software, adding AI data collection algorithms to Philips' existing Compressed SENSE MR engine for higher image resolution with three times faster scan times and virtually no loss in image quality.

By combining the Spectral CT 7500 scanner with the Azurion with FlexArm image-guided therapy system, Phillps has developed a fully integrated hybrid angio CT suite solution for single-room, single-session diagnosis and treatment in areas such as oncology, stroke, and trauma care.

In radiotherapy, the Al-enabled Philips MR for Calculating Attenuation (MRCAT) Head and Neck radiotherapy application expands the range of MR-only workflows for cancer patients, advancing comprehensive and personalized cancer care through precision oncology solutions.

Philips expanded its leading ultrasound portfolio with the FDA market clearance for its new Ultrasound 5000 Compact system to deliver cart-based premium Image quality in compact form for point-of-care, cardiology, general imaging, and obstetrics and gynecology applications.

Building on Philips' leading position in interventional cardiology solutions, the company launched the latest version of its EchoNavigator image-guidance tool, which integrates live ultrasound, interventional X-ray imaging and advanced 3D heart models to help interventional teams treat structural heart disease with greater ease and efficiency.

To improve outcomes for patients undergoing endovascular treatment, physicians now have access to advanced new 3D image-guidance capabilities through Philips' Zenition mobile C-arm system, which offers enhanced clinical accuracy and efficiency.

Philips is successfully expanding into interventional oncology with the installation of its innovative lung cancer diagnosis and treatment solution Lung Suite in hospitals in Belgium, France, Israel, and the UK. Based on Philips Azurion, this solution enhances the accuracy of biopsy procedures and provides a therapy option for immediate treatment of early-stage lung cancer patients.

Inferior Vena Cava (IVC) filters are used to treat patients with venous thromboembolism, in which blood clots form in the deep veins of the leg and groin and can travel through the circulatory system, but research has shown that they may have long-term complications. In the United States, the first patients were successfully treated for Inferior Vena Cava (IVC) filter removal using Philips' CavaClear solution – the only FDA-cleared solution for advanced IVC filter removal.

## 6.4.2 Connected Care businesses in 2022

The Connected Care businesses aim to connect and elevate care for all. Phillips connects patients and caregivers across care settings, delivering clinical, operational and therapeutic solutions that help our customers address the Quadruple Aim of better health outcomes, improved patient and staff experience, and lower cost of care. After the years of the COVID pandemic, which has accelerated the digital transformation of healthcare, in 2022 the volatile global economic situation put additional pressure on customer budgets and worsened trends such as staff shortages, as well as increasing the need for solutions that enable more effective, sustainable and convenient care in hospital, clinics and the home.

Philips' Sleep & Respiratory Care business in particular faced multiple operational, regulatory and supply-chain challenges in 2022, but action has been taken to address these through the decision to establish Sleep & Respiratory Care as an organization with end-to-end accountability, spanning product creation through to customer fulfillment (pending the outcome of consultation with workers councils in a number of countries). There has been a reset to put patient safety front and center in everything we do, and we believe that the implementation of a new simplified organization, which began in 2022, will help to achieve this, as well as to improve productivity and increase agility. For information about the Philips Respironics recall and remediation effort, please refer to Quality & Regulatory and patient safety.

With clinical depth and discovery, Phillips Connected Care technologies help to cultivate a more accurate and complete view of the patient that drives better health and care. The combination of advanced technological solutions and a consultative approach allows Phillips to be an effective partner to its customers in their digital transformation, both across the enterprise and at the level of the individual clinician, nurse and patient. The role of Connected Care is to collect, connect, analyze and communicate data to provide insights and clinical decision support that help to improve outcomes and drive productivity.

To help enable care delivery across the health continuum and help our customers embrace healthcare's digital transformation, the Connected Care businesses continue to step up platform investments that span three key domains:

- · Acute Patient Management: in-hospital continuous monitoring and workflow solutions fueled by advanced interoperability and patient data insights
- · Ambulatory Patient Care Management: ambulatory and home-based monitoring and diagnosis solutions and services supporting the patient journey
- · Enterprise Informatics Management: turning data insights into decision support and productivity tools.

Philips' platforms aggregate and leverage information from clinical devices, patient and historical data to support care providers in patient engagement, diagnostics, (ambulatory) patient monitoring and (clinical) therapy solutions.

In January 2022, Philips completed the acquisition of Cardiologs, a France-based medical technology company focused on transforming cardiac diagnostics using artificial intelligence (AI) and cloud technology. Cardiologs is already further strengthening Philips' cardiac monitoring and diagnostics offering with innovative software technology, electrocardiogram (ECG) analysis and reporting services.

In 2022, the Connected Care segment consisted of the following areas of business:

- Hospital Patient Monitoring: This business delivers acute patient management solutions to improve clinical and patient outcomes and achieve operational
  and economic efficiencies. Leveraging a strong presence in the intensive care unit (ICU), Hospital Patient Monitoring solutions enhance customers' experience
  and improve patient outcomes with seamless patient data monitoring from admission to discharge, and by turning patient data into clinical insights that are
  actionable at the right time and specific to targeted care settings.
- Emergency Care: Emergency Care propositions play a critical role in connected acute care management, both inside and outside the hospital, including cardiac resuscitation (e.g. AEDs) and emergency care solutions (devices, services, and digital/data solutions) for professional and consumer applications.
- Sleep & Respiratory Care: Working closely with clinical partners and Durable/Home Medical Equipment providers, Philips Respiranics provides sleep and respiratory solutions to customers, clinicians and patients. This extends from ambulatory patient care solutions for obstructive sleep apnea, to solutions encompassing diagnostics, people-centric therapy, cloud-based connected propositions and care management services for patients with COPD (Chronic Obstructive Pulmonary Disease) and respiratory conditions. Hospital Respiratory Care provides invasive and non-invasive ventilators for acute and sub-acute hospital environments; Home Respiratory Care supports chronic care management in the home.
- Connected Care Informatics: Comprised of three core business units, this business focuses on clinical analytics solutions that provide actionable insights to optimize patient data.

The fully integrated Electronic Medical Record & Care Management business enables centralized management of clinical, organizational and operational processes, and virtual care delivery propositions, including remote patient management and real-time monitoring in acute care. The Tele-ICU program continues to play a pivotal role, enabling clinicians and nursing staff to remotely monitor a scalable number of ICU beds from a central monitoring facility with predictive analytics, enabled by Philips' HealthSuite Platform.

The Clinical Data Services business – formerly Capsule Technologies, acquired by Philips in early 2021 – offers medical device and data integration across the enterprise for continuous, vendor-neutral data capture from more than 1,000 device models supported by insightful clinical decision support and analysis.

Our Ambulatory Monitoring & Diagnostics business – comprised of BioTelemetry, which Philips acquired in 2021 – provides industry-leading patient care management in ambulatory and home care settings in North America and beyond through a suite of cardiac diagnostic and monitoring solutions to identify heart rhythm disorders supported by AI algorithms that orchestrate workflows and services across care settings. The acquisition of Cardiologs complements this capability with a vendor-neutral heart disorder screener and ECG analysis applications, based on machine learning algorithms.

# Connected Care Total sales by business

• • • •	. ,	 **	 2022
Hospital Patient Monitoring Emergency Care		 	47% 5%
Sleep & Respiratory Care			 28%
Connected Care Informatics			20%

In most of the Connected Care businesses, revenue is earned through the sale of products and solutions, customer services fees and software license fees. Where bundled offerings result in solutions for our customers, or offerings are based on the number of people being monitored, we see more usage-based earnings models. In the patient care management businesses (Ambulatory Monitoring & Diagnostics and Sleep & Respiratory Care), revenue is generated through clinical services, product sales and through rental models, whereby revenue is generated over time.

Sales channels include a mix of a direct salesforce, partly paired with an online sales portal and distributors (varying by product, market and price segment). Sales are mostly driven by a direct salesforce with an intimate knowledge of the procedures that use our integrated solutions' smart devices, systems, software and services. Philips works with customers and partners to co-create solutions, drive commercial innovation and adapt to new models such as monitoring-as-a-service and software-as-a-service.

Sales at Philips' Connected Care businesses are generally higher in the second half of the year, largely due to customer spending patterns. However, the Philips Respironics voluntary recall notification in the Sleep & Respiratory Care business in June 2021 had a negative impact on sales throughout 2022.

At year-end 2022, Connected Care had around 17,000 employees worldwide.

### 2022 business highlights

Phillips' offerings improving clinical workflow and alarm management in critical care environments, as well as its contributions to a quieter healing environment in intensive care units, resonated well with customers.

Philips expanded its Advanced Life Support activities across international markets and Greater China,

In Greater China, Philips partnered to drive localization of its EMR Tasy offering in order to be locally relevant for the China market.

Philips continues to successfully expand into ambulatory care. Newly published research validated that Philips Mobile Cardiac Outpatient Telemetry (MCOT) is crucial in detecting arrhythmias and providing data that allows care teams to intervene quickly and decisively to provide the optimal patient treatment.

Under lining the clinical and economic value of remote cardiac patient monitoring, Philips announced new research demonstrating increased atrial fibrillation detection and significant cost savings using Philips' mobile cardiac outpatient telemetry monitoring.

Philips expanded its remote cardiac monitoring portfolio with a patch-based, clinical-grade ECG to improve patient recruitment, compliance and retention for clinical trials.

#### 6.4.3 Personal Health businesses in 2022

Our Personal Health businesses play an important role serving people's needs in the areas of healthy living, prevention and home care – delivering compelling value propositions to enable people to live a healthy life and proactively manage their own health.

We alm to drive profitable growth through a focus on innovation across three key areas:

- · Reaching more people through consumer-driven product and solutions innovation
- · Accelerating online growth and engaging more people through an end-to-end digital approach
- Expanding our ecosystem through partnerships with leading retailers and scaling new business models

The Personal Health segment consists of the following areas of business:

- Oral Healthcare: power toothbrushes for a range of price segments, from entry-level battery-operated toothbrushes for a young audience to premium, intuitive power toothbrushes connected to the Sonicare app with in-app coaching; brush heads, which are also available as a subscription service; products for interdental cleaning and for teeth whitening
- Mother & Child Care: products to support parents and babies in the first 1,000 days, including infant feeding (breast pumps, baby bottles and sterilizers), connected baby monitors and digital parental solutions (Pregnancy+ and Baby+ apps)
- Personal Care: grooming and beauty products ranging from entry-level to premium. The grooming portfolio includes shavers, OneBlade, groomers, trimmers
  and hair clippers, as well as premium solutions with SkinIQ technology, in-app coaching for a personalized shave, and blade subscriptions. The beauty
  portfolio includes devices to support skin care, hair care and hair removal, including Lumea premium IPL hair removal devices and solutions with the latest
  SenselQ technology that sense and adapt for personalized care; also available through subscription models.

#### Personal Health Total sales by business

		•	-		2022
Oral Healthcare	 				37%
Mother & Child Care	 				11%
Personal Care					52%

Through our Personal Health businesses, we offer a broad range of solutions in various consumer price segments to support people in proactively managing their health and well-being. Depending on the market, we offer an additional portfolio of locally relevant innovations and adjust our range to increase accessibility. A notable aspect of our commercial strategy is driving increased direct-to-consumer relationships and sales through our consumer communities and online store. About half of our Personal Health sales worldwide now take place online.

We are leveraging connectivity to offer new business models, partnering with other players in the health ecosystem, e.g. insurance companies and healthcare professionals, with the goal of extending opportunities for people to live healthily and prevent or manage disease. We are engaging consumers in their health journey in new and impactful ways through social media and digital innovation.

For example, we strongly believe in the connection between good oral care and good overall health—a belief underpinned by the World Health Organization (WHO), which in 2021 adopted a stronger resolution on oral healthcare as part of the drive towards universal health coverage. Good oral care is important for everyone. And since everyone is different, oral healthcare should also be personalized to each user to garner the best health outcome. Philips Sonicare, which celebrated its 30<sup>th</sup> anniversary in 2022, offers a wide range of solutions for complete oral care: from intelligent and intuitive power toothbrushes to interdental cleaning solutions and apps that help users to manage their complete oral care on a daily basis and give the option to share brushing data with their dental practitioners, putting personalized guidance at their fingertips.

We also offer mobile solutions to support parents and parents-to-be for a more informed, more connected and healthier journey to parenthood. The Pregnancy+ app and

Baby+ app offer parents supportive content at every stage of their first 1,000-day journey. Pregnancy+ also offers state-of-the-art, photo-realistic and interactive 3D fetal models to make the experience even more exciting, with new, personalized content for each day of the pregnancy. As of year-end 2022, the Pregnancy+ app and Baby+ app combined have more than 68 million downloads, more than 1.5 million daily active users, and are available in 22 languages.

The company's wide portfolio of connected consumer health platforms leverages Philips HealthSuite Platform, a cloud-enabled connected health ecosystem of devices, apps and digital tools that support personalized health and continuous care.

The revenue model is mainly based on product sale at the point in time the products are delivered to retailers and online platforms. We continue to increase revenue model diversity by expanding our new business models, including direct-to-consumer, subscriptions, try-and-buy offerings and services.

The Personal Health businesses experience seasonality, with higher sales around key national and international events and holidays.

At year-end 2022, Personal Health employed around 9,000 people worldwide.

#### 2022 business highlights

Building on the successful strengthening of the company's innovative power toothbrushes portfollo, ranging from entry-level to premium propositions, as well as targeted advertising and promotion campaigns, Philips Oral Healthcare recorded continued market share gains in North America.

Philips' locally developed China power interdental cleaning innovation launched in Q1 contributed to our leadership position in overall market share (source: GfK).

Building on its successful OneBlade platform, Philips introduced in Europe the new OneBlade 360, which leverages a new blade that adjusts to the curves of the face to enhance shaving comfort. The global roll-out is expected to start in 2023.

Philips completed the global introduction of its new Philips Shaver S9000 with SkiniQ with its launch in Japan, resulting in accelerated sales growth for this category and a 4.9 (out of 5) consumer rating and review score within the first month.

Phillips continues the integration of SkinIQ technology by expanding into the \$5000-\$7000 ranges, increasing access to Phillips proprietary technology that senses pressure and movement to adapt and guides the users for a more efficient shave.

In China, Philips launched its first premium portable shaver, which garnered 4.7-star ratings/reviews (source: Taobao) within the first month.

#### 6.4.4 Other

In our external reporting on Other we report on the items Innovation & Strategy, IP Royalties, Central costs, and other small items. At year-end 2022, around 18,000 people worldwide were working in these areas.

#### About Other

#### Innovation & Strategy

Innovation & Strategy supports all businesses and markets within Philips in developing an innovation roadmap and strategies to deliver on our customers' needs and achieve our growth and profitability ambitions.

We innovate to help our customers and consumers overcome clinical challenges, and to improve healthcare. We help our businesses to enable and accelerate innovation by providing deeply specialized expertise. This starts with strategy and entails cooperation between research, development, design, medical affairs, professional services, marketing and businesses in a multi-disciplinary fashion, from early exploration to first-of-a-kind offerings.

We do so in the following ways:

- We actively participate in open innovation through relationships with academic, clinical, industrial partners and start-ups, as well as via public-private partnerships. We do
  so to increase innovation speed and improve agility, to capture and generate new ideas, and in some cases to leverage third-party capabilities.
- We drive continuous improvement in the Philips product and solution portfolios. Innovation & Strategy improves the efficiency and effectiveness of innovation through Centers of Excellence, such as Platform Modularity & Re-use, Data Science, Artificial Intelligence (AI) and Internet of Things.
- We strive for breakthrough innovations that can help drive fundamental shift in the healthcare industry, thereby supporting businesses to focus on selected must-win battles.
- We drive adoption of digital architecture and platforms, moving to cloud-based Software-as-a-Service for informatics offerings, and excellence in Data Science and AI, as
  well as software engineering. Industry best practices include creating and maintaining application-level software, modular and configurable system design and model-based
  system engineering.
- We drive our HealthSuite Architecture to help unlock the power of data and enable healthcare professionals, patients and consumers. Its modular set of reusable digital capabilities liberate, integrate and enable actionable insights on data from disparate systems within a secure environment.
- We help secure patient safety and quality by participating in stage gate reviews from the start of the idea-to-market (I2M) process. This is intended to ensure that patient safety and quality aspects of Philips products and solutions match the expectations and criteria of the end-users in the field. We engage with professional medical societies during regular and ad hoc advisory boards to help us understand the criteria on patient safety and quality related to medical devices. Together with the Regulatory function, we contribute to clinical evaluation during pre-market risk assessments, post-market surveillance, and support any health hazards evaluations with expert advice.
- We leverage the knowledge and expertise of our community of medical professionals. Activities include strategic guidance built on clinical and scientific knowledge, building and nurturing customer partnerships and growth opportunities, fostering peer-to-peer relationships in relevant medical communities, driving co-innovation with customers, liaising with medical regulatory bodies, and supporting clinical and economic evidence development.
- We deploy our engineering capabilities to realize innovations that deliver on our customers' needs, advancing the Quadruple Aim of better health outcomes, improved patient and staff experience, and lower cost of care.
- We drive innovation effectiveness and enable locally relevant solution creation at four established innovation hubs: Eindhoven (Netherlands), Cambridge (USA), Bangalore (India) and Shanghai (China). These four hubs form a global network, together with the other smaller innovation and research sites in their respective regions, to provide access to each other's capabilities to serve businesses, markets, and customers globally.
- We ensure that the user experiences of our innovations are inspiring, meaningful, people-focused, and locally relevant. A key enabler for this is an engaging and differentiating design language system (DLS) that is embedded in software, hardware, and services across our businesses. In 2022, Philips received a total of 171 awards for design excellence.

During 2022, Innovation & Strategy started to refocus R&D to deliver a greater return on investments by being selective in our choice of innovations in which to invest. We stopped projects and reduced the workforce by 5%. As part of the strategy to create value with sustainable impact, resources will shift to the businesses to innovate closer to, and with, customers.

#### IP Rovalties

Philips Intellectual Property & Standards (IP&S) proactively pursues the creation of new Intellectual Property (IP) In close co-operation with Philips' operating businesses and Innovation & Strategy, IP&S is a leading industrial IP organization providing world-class IP solutions to Philips' businesses to support their growth, competitiveness and profitability.

Royal Phillips' IP portfolio currently consists of 56,000 patent rights, 33,000 trademarks, 114,000 design rights and 3,200 domain names. Phillips filed 920 new patents in 2022, with a strong focus on the growth areas in health technology services and solutions.

Philips earns substantial annual income from license fees and royalties,

Philips believes its business as a whole is not materially dependent on any particular third-party patent or license, or any particular group of third-party patents and licenses.

#### Central costs

We recharge the directly attributable part of the functional costs to the businesses. The remaining part is accounted for as 'central costs', and includes costs related to the Executive Committee and Group functions such as Strategy, Legal and Audit fees.

#### Real estate

Philips is present in 75 countries globally and has its corporate headquarters in Amsterdam, Netherlands. Our real estate sites are spread around the globe, with key manufacturing and R&D sites in Europe, the Americas and Asia.

In 2022, we relocated key offices in Budapest (Hungary), Carlsbad (USA) and Haifa (Israel), and manufacturing operations in Zhuhai (China). We invested in, amongst others, our R&D and manufacturing sites in Bangalore (India), Pune (India), Plymouth (USA), Pittsburg (USA), Shenzhen (China) and Suzhou (China) to create an engaging work environment that fosters the attraction and retention of the best talent. We have continued to drive productivity by optimizing our footprint globally and reducing the number of sites through post-acquisition integration programs, as well as by implementing our Future of Work concepts to support hybrid working. We also announced that Philips' headquarters will be moving to a new location in Amsterdam in 2025.

In line with our Environmental ESG commitments towards 2025, we continue to actively optimize our real estate portfolio. Having met our goal of bringing our site-related  $CO_2$  emissions under 35 kilotons per year in 2020, we further reduced our  $CO_2$  emissions to 25 kilotons in 2022. In addition, we reached 77% renewable energy in 2022, already exceeding our target of 75% by 2025. Anticipating the higher cost of energy for 2023, we redoubled our efforts on energy-saving measures. Combined with portfolio optimization, this resulted in a 5.3% reduction in 2022 total energy consumption compared to 2020 and 2021.

Over 75% of our locations are leased properties, and we manage vacancy closely to ensure the right level of space efficiency and flexibility to support our business dynamic. Our current facilities are adequate to meet the requirements of our present and foreseeable future operations. As expected, occupancy rates in our offices continued to be low in the first half of 2022 in the aftermath of COVID-19. In the second half of 2022 we saw occupancy stabilizing and we are currently evaluating options to right-size our office footprint, to further adopt task-based working principles, and to cater for meaningful presence in inspiring layout and workplace solutions. The net book value of our land and buildings as of December 31, 2022, represented EUR 1,336 million; construction in progress represented EUR 23 million.

#### 6.5 Our geographies

#### 6.5.1 Our Markets

We address North America, Western Europe and other mature geographies, as well as Greater China and other growth geographies, via three market groups – North America, Greater China and International Markets – which are active in more than 100 countries worldwide.

The Markets' core objective is to understand local market/customer needs, to create and activate the local marketing plans, to develop and manage the relationship with existing and new customers, and to deliver orders. They act as the voice of the customer in the creation of the suite of solutions strategy, bring relevant products and solutions to market, and ensure local (solution) delivery and service execution, as well as managing the (integral) go-to-market approaches to our key customers and indirect channels—all with the aim of maximizing long-term customer value and gaining market share.

## 6.5.2 Macro-economic landscape in 2022

In 2022, global economic activity slowed down compared to 2021, when the global economy rebounded strongly from a COVID-induced recession. Several factors were at play. Firstly, the re-opening of the economy for most of the world in 2021 has disrupted global supply chains. Secondly, previous loose monetary policy, combined with supply chain issues, resulted in strong inflationary pressures commencing towards the end of 2021. Thirdly, to combat high inflation, central banks around the globe have embarked on aggressive monetary policy tightening cycles. Consequently, global real GDP is estimated to have grown by 3.0% in 2022, compared with the 6.0% estimated in 2021 for 2022. Looking ahead, Oxford Economics expects mild recessions for advanced economies in 2023, with full-year global real GDP growth expected at Just 1.3%.

### 6.5.3 2022 highlights from our Market Groups

### North America

In North America, Philips continues to expand its leadership in long-term strategic partnership, helping health systems like TriHealth, Prisma Health and the University Health System of San Antonio to address interoperability challenges and standardize care across their networks. This includes entering into a 7-year agreement with Northwell Health, the largest healthcare provider in the state of New York, to help standardize patient monitoring, drive interoperability, and lay the foundation for a future-proof, enterprise-wide platform. Moreover, Philips has signed multi-year agreements to continue to expand virtual monitoring and care with the US Department of Defense.

Phillips continues to innovate in its personal health business and has started selling Phillips Avent breast pumps via Durable Medical Equipment (DME) providers to give parents the ability to receive breastfeeding equipment and supplies that may be covered by their health insurance. Celebrating 30 years in business in 2022, Phillips Sonicare leads the electric rechargeable toothbrush market in the US and Canada and is the most-recommended rechargeable toothbrush brand in the US. Phillips Norelco remains the leading electric male grooming brand in the US and Canada, reaching the next generation of young men with our new OneBlade multi-purpose shaver.

Phillips continues to be recognized for its Inclusion and Diversity efforts in North America, including being recognized by Forbes as one of their Best Employers for Diversity and Best Employers for Wornen.

### Greater China

In 2022 we continued to provide innovative health technology solutions in support of China's national health strategy, supplying national top hospitals, primary hospitals and private hospitals with tailor-made solutions for their clinical and research needs.

We partnered with national top hospitals Shanghai Ruljin Hospital and Sichuan Huaxi Hospital on clinical research that leverages our cutting-edge health technologies, and helped the 1st Affiliated Hospital of Guangzhou Medical University establish the largest sleep center in South China by providing consulting services, key equipment and systems. We also provided Zhongshan-Jinshan Diabetic Foot Center with an integrated solution comprised of laser ablation and ultrasound screening technology, and supplied Hainan Dongfang People's hospital with figh-end patient monitors and defibrillators for use in acute and critical care. And we provided Suzhou Kowloon Hospital with a radiology solution that included Ingenia Elition, Ingenia Ambition, Spectral CT and Azurion 7, and delivered a cardiology and smart hospital solution to Jiangxi Cihuai Cardiovascular Hospital.

In the consumer space, in line with the consistent 'Professional, Young and Premium' positioning, we continue to accelerate local innovation to address the specific needs of local consumers. In 2022, locally initiated products generated 20% of revenue. (In addition, Philips was recognized as a 'gold brand' (most favored brand of consumers) in the Personal Health category for the third consecutive year by China Business Weekly.

With the aim of better serving the Chinese market, we established three Philips Innovation Centers in China to focus on 'local-for-local' innovation in systems, products and software, and continue to drive 'made in China' fulfillment for professional medical equipment.

#### International Markets

In our International Markets we strive to execute on a shared global vision whilst meeting the unique local needs and circumstances of our customers. Our goal is to elevate customer relationships and move from being a trusted supplier of equipment, services and software to a transformational partner directly contributing to our customers' long-term success. To support this vision we have made great progress on leveling up our go-to-market model, developing scalable solutions and software, expanding fit-for-future capabilities, reinvesting revenue to enable new business models, and establishing new partnerships.

In International Markets, Personal Health showed top-line resilience in 2022. Growth was strongest in the Middle East, Turkey & Africa, India and Japan, and overall our growth markets delivered double-digit growth. A major driver of growth in Middle East, Turkey & Africa came from activating GenZ consumers via social media and influencer marketing campaigns on TikTok and other platforms, focusing on relevant GenZ propositions such as OneBlade and Hair Care. In Japan, we successfully launched our latest Shaver series 9000 with SkinIQ technology via a cut-through advertising campaign in Hokkaido and Kanto prefectures. This campaign targeted younger audiences and succeeded in increasing market shares and distribution points.

Philips entered into many new customer partnerships, including the following:

Philips entered into partnerships with healthcare providers in the UK and Germany to deliver its vendor-neutral Radiology Operations Command Center, which enables remote collaboration between technologists, radiologists and imaging operations teams across multiple sites, to help increase productivity and expand access to MR- and CT-based diagnosis. In Germany, Philips signed a 10-year partnership agreement with the municipal hospital Städtisches Klinikum Braunschweig, one of the country's largest care providers, to provide monitoring solutions and alarm management. In an interview with a German healthcare magazine, Dr. Andreas Goepfert, CEO Braunschweig Clinic, commented: "Quality of care is an important aspect that is safeguarded by such a partnership. Nowadays, it is difficult to imagine successful economic operation in the healthcare sector in the medium and long term without technology partners." In the Netherlands, Philips signed a long-term agreement with the Rijnstate hospital to deliver a wide range of advanced ultrasound devices for 17 different departments at multiple locations of the hospital. The agreement involves ultrasound devices and services for cardiological, vascular or radiological examinations, OB/GYN, as well as mobile devices for the emergency department.

In Spain, we provided computed tomography, magnetic resonance and image-guided therapy solutions for several Spanish public hospitals as part of INVEAT, an impact initiative driving investment in high-technology equipment in the Spanish national health system. In Finland, Philips signed a 10-year agreement with Oulu University Hospital to deliver the latest Azurion image-guided therapy solutions, as well as maintenance, consultancy and financing services. In the SDA Imaging Center in Chelm, Poland, Philips installed an MR 5300 scanner with Ambient Experience technology, which combines images, sound and light to create an atmosphere that puts patients at ease and reduces the need to redo scans. In Romania, Philips is the trusted partner and supplier of medical equipment and solutions to Transylvania Hospital, a private medical initiative launched in September 2022. The medical technology we provided includes an Azurion 7 biplane angiograph, an Ingenia 3T MR system, and an Affiniti 50 Doppler ultrasound. In Turkey, as part of a project supported by the European Bank for Reconstruction and Development (EBRD), we installed 3,400 hospital patient monitors and 437 ultrasound systems across 250 different hospitals within a 4-month window. The Philips team also trained over 3,000 clinicians and monitored usage.

In Central Asia, we supplied equipment for Kazakhstan's National Research Oncology Center and two multi-modality projects, while in Uzbekistan we won a project to equip Tashkent International Medical Clinic (TiMC) with advanced clinical technology solutions. In a 10-year partnership deal with the Cloud Nine hospital group in India, we connected 257 beds across 26 tele-ICU locations. In addition, some 2,000 Zenition C-arms and 500 Affiniti ultrasound systems were shipped from our manufacturing plant in Chakan.

In Japan, Philips signed a 10-year agreement with a large university hospital for the expansion of its eICU program for centralized, remote surveillance of high-risk ICU patients. Philips and Thanh Vu Medic Hospital Vietnam signed a 10-year strategic partnership agreement for which Philips is providing state-of-the-art imaging technology, informatics connectivity, 10-year comprehensive service and 5-year structured financing. In Fiji, Philips and Aspen Medical signed a 12-year strategic partnership agreement to supply and integrate diagnostic imaging equipment and services for use in two public hospitals.

In Brazil, Philips' joint venture to provide and operate imaging diagnostics in the state of Bahia via a Public-Private Partnership model continues to expand access to quality diagnostics and care for underserved populations, e.g. through the provision of a new reporting center and 12 imaging units placed in 12 hospitals. Also in Brazil, a two-year Electronic Medical Record implementation at Fundação Hospitalar do Estado de Minas Gerais (FEHMIG) will integrate 23 public hospitals in the state of Minas Gerais. In Argentina, Philips successfully participated in a tender for a turnkey solution providing high-end imaging equipment for 17 public hospitals. In Mexico, Philips secured a deal with Grupo Angeles to provide an extensive range of Diagnostic Imaging and Image Guided Therapy solutions.

### 6.6 Supply chain and procurement

### 6.6.1 Integrated Supply Chain

Philips runs an Integrated Supply Chain (ISC), which encompasses supplier selection and management through procurement, manufacturing across all the industrial sites, logistics and warehousing operations, customer installation, as well as demand/supply orchestration.

When selecting and evaluating partners, we consider not only business metrics such as quality, on-time delivery performance and cost, but also environmental, social and governance factors. We use supplier classification models to identify critical suppliers, including those supplying materials, components and services that could influence the safety and performance of our products and solutions.

The Philips Supplier Quality Manual outlines Philips' quality, regulatory, product, process and customer requirements. The standards outlined in this manual underpin agreements between suppliers and Philips, and guide compliance with Philips' quality standards.

### Addressing immediate challenges

2022 continued to test the resilience of supply chains globally. The Russia-Ukraine war continues to put severe pressure on the commodity landscape and supply chains, and has contributed to the sharp rise in energy and food prices and extreme inflation rates. This came on top of a pre-war environment of low inventories and long lead times, with the accompanying build-up of backlog orders. In addition, the Chinese government's zero-COVID policy in 2022 again led to outages and supply chain issues. Furthermore, Philips has been hampered by an aging product portfolio with older technology (component designs) and a fragmented supplier landscape. As a result, our lead times to customers suffered, for which we are sorry and have defined corrective actions.

Under these market circumstances, the ISC function's priority was to endeavor to safeguard continuity of supply, with dedicated Procurement teams by modalities and types of commodities, so that Philips could continue to provide critical healthcare equipment and solutions to our customers all over the world. For example, we have placed non-cancellable semiconductor orders for a 12-month horizon to ensure our place in the queue. At the same time, we have intensified spot buys and alternate parts qualifications in partnership with Research & Development. In parallel, we continue our advocacy towards the industry and governments on prioritizing supply for life-saving equipment.

In 2022, extremely high energy costs, especially in Europe, and increasing labor costs driven by inflation led to a significant rise in production/operational cost in our supply base. In the second half of the year, these same drivers led to a slowdown of demand, and spot prices for commodities and energy started to come off from their historical peaks in the second quarter. However, costs for production and materials remained at historical elevated levels. Specifically for electronic components, although the supply crunch has receded from its peaks, distributor data suggest that shortages will continue into 2023.

For information about the Philips Respironics recall and remediation effort, please refer to Quality & Regulatory and patient safety.

Driving and-to-end supply chain reliability and agility

Whereas Philips' supply chain organization historically delivered efficiencies through a functional orientation, the above-mentioned factors required much greater agility for our businesses, each having their own specific requirements. We are moving to a business and customer-centric orientation to address end-to-end visibility and improve reliability and outcomes by implementing solutions that are tailored to specific business needs.

Much like the rest of the industry, we remain exposed to inflation and the continued geopolitical tensions around the world. All of these challenges have reinforced our strategy for a more 'regional vs global' approach to our end-to-end network design.

Philips has continued to progress the consolidation of its manufacturing footprint into versatile 'multi-modality' manufacturing sites that produce multiple product categories and are located within or near the regions they serve. We do this for enhanced scale, efficiency and customer proximity, and to reduce our environmental footprint. While our site count has continued to decrease, the number of locations equipped to make the same product is increasing. Philips is using its multi-modality sites, in combination with contract manufacturing partners, to regionally 'multi-source' many of its products. This will increase the resilience of our supply chain to manage future, unplanned disruptions and ensure access to public healthcare investment where 'local' requirements exist in our largest markets.

We continue to make progress in transforming our warehousing and distribution operations into a more customer-centric and agile network. In 2022, we reduced our warehousing footprint by 31% compared to 2021, essentially through consolidation and servicing of multiple businesses from a single location.

On the logistics front, we have established long-term contracts with suppliers, with the aim of increasing reliability as well as secured costs and availability on contracted lanes. We continue to explore and implement solutions to diversify transportation options to increase reliability while reducing carbon emission and cost.

#### Philips Group Supplier spend analysis per region in %

## The Property of the Propert	
	2022
Western Europe	30%
North America	36%
Other mature geographies	6%
Total mature geographies	71%
Growth geographies	-29%
Phillips Group	100%

#### 6.6.2 Supplier sustainability

Philips' purpose to improve people's lives applies throughout our value chain. An important area of focus for the Integrated Supply Chain is sustainability, and we are actively working on this together with our partners, whether these be component suppliers or energy or logistics providers. Close cooperation with our suppliers not only helps us deliver health technology innovations, it also supports new approaches that help us minimize our environmental impact and maximize the social and economic value we create.

Since 2003, our sustainability strategy has included dedicated supplier sustainability programs. We have a direct (tier 1) business relationship with approximately 5,300 product and component suppliers and 17,100 service providers. In many cases, social issues deeper in our supply chain require us to intervene beyond tier 1 of the chain.

We want to make a difference through sustainable supply management and responsible sourcing. This is more than just managing compliance—it is about collaborating with our supply partners to make a positive and lasting impact. Therefore, the sustainability performance of our suppliers is fully embedded in our procurement strategy and way of working.

In 2022, we focused on further maximizing our positive impact deeper in the supply chain, strengthening our maturity-based approach to drive continuous improvement. Through the Supplier Sustainability Performance program, we improved the lives of approximately 459,000 workers in our supply chain (2021: 430,000). We also launched new ways to engage our suppliers, performing deep-dives at second-tier suppliers and actively supporting our strategic partners to become more effective in their own supply chain engagement approaches.

In addition, our improvement program has been adopted by the Responsible Business Alliance under the name Responsible Factory Initiative. This program enables other companies to work on continuously improving their suppliers' sustainability performance through the same methodology as Philips.

Managing our large and diverse supply chain in a socially and environmentally responsible way requires a structured and innovative approach, while being transparent and engaging with a wide variety of stakeholders. In 2022, our programs focused specifically on improving suppliers' sustainability performance, responsible sourcing of minerals, and reducing the environmental footprint of our supply base by driving the adoption of Science Based Targets.

# 7 Financial performance

### 7.1 Performance review

#### The year 2022

- Sales amounted to EUR 17.8 billion, an increase of 4% on a nominal basis. On a comparable basis\*), sales declined 3%, due to operational and supply challenges, the COVID situation in China, the consequences of the Respironics field action, and the Russia-Ukraine war. Comparable sales\*) showed a 1% decline in the Diagnosis & Treatment businesses, an 11% decline in the Connected Care businesses, and flat growth in the Personal Health businesses.
- Net income amounted to a loss of EUR 1,605 million, a decrease of EUR 4.9 billion compared to 2021, mainly due to a charge of EUR 1.5 billion related to goodwill and R&D impairments in 2022 and the EUR 2.5 billion gain on the sale of Domestic Appliances in 2021.
- In 2021, our subsidiary, Philips Respironics, initiated a voluntary recall notification in the United States and field safety notice outside the United States for certain sleep and respiratory care products. In 2022, as we took steps to accelerate the remediation program, we recorded an additional provision of EUR 250 million. By year-end 2022, around 90% of the production required for the delivery of replacement devices to patients had been completed.
- Due to revisions to the financial forecast of Philips Respironics, Philips recorded a EUR 1.3 billion non-cash charge in the third quarter for the impairment of goodwill of this business.
- Adjusted EBITA\*) amounted to EUR 1,318 million, or 7.4% of sales, compared to 12.0% of sales in 2021. The Diagnosis & Treatment, Connected Care and
  Personal Health businesses showed a decline in Adjusted EBITA\*) margin, mainly due to the sales decline and cost inflation, partly offset by pricing and
  productivity measures.
- Philips has initiated several productivity actions, including simplifying the organization to streamline ways of working, increase agility and reduce operating
  expenses. Additionally, Philips is implementing several actions to enhance performance and productivity in the supply chain, R&D and quality.
- Operating cash flow amounted to an outflow of EUR 173 million; free cash flow\*1 amounted to an outflow of EUR 961 million.
- To further strengthen its liquidity position and optimize its debt maturity profile, Philips secured a EUR 1 billion credit facility and conducted a liability management exercise, which reduced the debt repayment profile for the period 2023 to 2025 from EUR 3.2 to 2.0 billion and increased the average maturity on bonds by 1.3 years to 7.9 years.

#### The year 2021

- 2021 saw strong growth in orders and sales in the Diagnosis & Treatment and Personal Health segments, with a decline in Connected Care following the
  extraordinary growth in 2020 and the impact of the Philips Respironics voluntary recall notification. Increases in component and transportation costs, along
  with shortages of key components due to capacity constraints and delays in transport routes, impacted Philips' sales and profitability.
- Sales amounted to EUR 17.2 billion, a decline of 1% on a nominal and comparable basis. Comparable sales growth\*) in the Diagnosis & Treatment businesses was 8% and in the Personal Health businesses 9% on a comparable basis. However, this was more than offset by a 23% decline in the Connected Care businesses. This was largely due to the Respironics recall but also the high comparable base in 2020. Nevertheless, we ended the year with our highest-ever order book, 18% above 2020.
- In Q3 2021, Philips completed the divestment of Domestic Appliances as planned, resulting in a EUR 2.5 billion gain after tax and transaction-related costs; reported in Discontinued Operations.
- Net income amounted to EUR 3.3 billion, an increase of EUR 2.1 billion compared to 2020, mainly driven by the gain on the sale of the Domestic Appliances
  business. Net income is not allocated to segments, as certain income and expense line items are recorded on a centralized basis.
- Adjusted EBITA\* amounted to EUR 2.1 billion, or 12.0% of sales. Productivity programs delivered annual savings of approximately EUR 279 million. This
  included approximately EUR 140 million procurement savings, led by the Design for Excellence (DfX) program, and approximately EUR 139 million savings
  from other productivity programs. While the Diagnosis & Treatment and Personal Health businesses delivered improved profit expansion, the Connected Care
  businesses showed a decline in Adjusted EBITA\*) margin, primarily due to the decline in sales and the impact of the Philips Respiratory Care business.
- Operating cash flow amounted to EUR 1.6 billion, and Free cash flow\*) amounted to EUR 0.9 billion.

#### Philips Group Key data in militons of EUR unless otherwise stated

	2020	2021	2022
iales	17,313	17,156	17,827
Nominal sales growth	1.0%	(0.9)%	3.9%
Comparable sales growth <sup>11</sup>	2.9%	(1.2)%	(2.8)%
mpairment of goodwill	(144)	(15)	(1,357)
ncome from operations	1,264	553	(1,529)
as a % of sales	7.3%	3.2%	(8.6)%
inancial expenses, net	(14)	(39)	(200)
nvestments in associates, net of income taxes	(9)	(4)	(2)
ncome tax expense	[212]	103	113
ncome from continuing operations	999	612	(1,618)
scontinued operations, net of income taxes	195	2,711	13
let income	1,195	3,323	(1,605)
djusted EBITA <sup>1)</sup>	2,277	2,054	1,318
as a % of sales	13.2%	12.0%	7.4%
ncome from continuing operations attributable to shareholders <sup>2</sup> i per common share (in EUR) - diluted	1.08	0,67	(1.84)
لم المعاملة	1.74		0,96

<sup>&</sup>lt;sup>33</sup> Non-IFRS financial measure. For the definition and reconciliation of the most directly comparable IFRS measure, refer to Reconciliation of non-IFRS information.

33 Shareholders in this table refers to shareholders of Koninklijke Philips N.V.

### 7.1.1 Factors impacting performance

In 2022, global economic activity slowed down compared to 2021, when the global economy rebounded strongly from a COVID-induced recession. Global real GDP is estimated to have grown by 3.0% in 2022, compared with the 6.0% estimated in 2021 for 2022.

The company's business and results in 2022 were impacted by global and industry-wide challenges, including global supply chain constraints, COVID lockdown measures in China, inflationary pressures and the Russia-Ukraine war. Where relevant, the impact of these factors and the resulting uncertainties on the company's results, balance sheet and cash flows have been considered and are reflected in amounts reported. Comparable sales') declined by 3%, mainly due to operational and supply chain challenges, the COVID situation in China and the Russia-Ukraine war. We aim to offset the operational and supply challenges with specific programs to increase supply chain resilience, improve patient safety and quality, and simplify the organization to increase agility and structurally lower the cost base.

<sup>\*</sup> Non-IFRS financial measure. For the definition and reconciliation of the most directly comparable IFRS measure, refer to Reconciliation of non-IFRS information.

#### Global supply chain constraints

Limited availability and delays in the supply of certain components and products internationally – partly a consequence of COVID and the Russia-Ukraine war – impacted the company's results in 2022. In addition, the supply chain constraints resulted in an increase in overall working capital balances, in particular inventories. Inventories increased compared to 2021, as work-in-process inventories could not be converted into finished goods available for sale due to the scarcity of certain components. Improved component supplies contributed to a comparable sales' increase in the fourth quarter of 2022.

In response, we continue to drive significant actions to increase supply chain resilience and mitigate the impact of disruptions. We are: engaging with senior government officials, strategic suppliers and foundries to prioritize healthcare supplies; directly working on component issues across all tiers of suppliers; diversifying sourcing of high-risk components, with almost 400 alternate components certified to date. Lastly, we are also redesigning our printed circuit boards to qualify alternate sources of supply.

#### COVID situation in China

COVID continued to affect the company's results, balance sheet and cash flows presented in these consolidated financial statements, in particular due to the lockdowns in China. Production in several of our factories, as well as those of our suppliers in China, was suspended periodically, which exacerbated the global supply chain and cost challenges. The China lockdowns impacted the results of operations due to lower sales and factory under-utilization.

COVID did not result in any material adjustments to the carrying amounts of assets and liabilities during 2022. In addition, there were no material changes to treasury and other financial risks directly related to the pandemic.

#### Cost inflation

Global inflation and cost headwinds, including higher energy prices, resulted in an increase in cost levels and negatively impacted gross margin in 2022.

In response, we have been raising pricing by low- to mid-single-digits since the beginning of 2022. In the Personal Health businesses, the higher sales prices contributed to a gross increase in sales of around 3% compared to 2021. In the Diagnosis & Treatment and Connected Care businesses, due to the longer equipment order book cycles, the price increases take longer to be fully realized in the profit and loss account.

#### Russia-Ukraine war

Since February 2022, Philips has substantially reduced its activities in Russia. This includes stopping shipments of our consumer health products to the country (except for certain child care products), the suspension of marketing activities, and winding down of R&D activities. We are focusing our remaining activities in Russia on the delivery of medical systems, devices, and spare parts to healthcare providers to the extent possible under export controls and sanctions. Philips' operations in Russia and Ukraine on a combined basis represented less than 2% of group sales in both 2021 and 2022. The asset value of the activities in Russia and Ukraine, mainly working capital, was less than 1% of the consolidated total assets as of December 31, 2021 and 2022. There have been no significant asset write-downs to date, but we continue to closely monitor developments in this regard. The Russia-Ukraine war continues to put severe pressure on the global commodity landscape and supply chains, and has contributed to the sharp rise in energy and food prices and high cost inflation, as further discussed above.

#### Climate-related matters

In preparing the consolidated financial statements, management has considered the impact of climate change, specifically the financial impact of Philips meeting its internal and external climate-related aims, the potential impact of climate-related risks, and the costs incurred to pro-actively manage such risks. These considerations did not have a material impact on the financial reporting judgments, estimates or assumptions. The financial impacts considered include specific climate mitigation measures, such as the use of lower carbon energy sources, the cost of developing more sustainable product offerings, and expenses incurred to mitigate against the impact of extreme weather conditions. To meet its long-term Science Based Targets and reduce its full value chain emissions in line with a 1.5°C global warming scenario, Philips has entered into a number of power purchase agreements. Some of these contracts have a fixed price structure, which in 2022 helped to mitigate the impact of increased electricity prices.

### Actions in response

In 2022, Phillips took several actions to enhance performance and productivity in the supply chain (e.g. dual sourcing, supplier consolidation, warehouse footprint rationalization), R&D (e.g. shifting the focus to fewer, high-impact projects in the innovation pipeline) and quality (e.g. enhancing processes, increasing capabilities and product management). As a result, Philips recorded non-cash portfolio realignment impairments and charges of EUR 282 million in 2022, consisting of R&D project impairments of EUR 134 million, Connected Care portfolio realignment charges of EUR 109 million and asset impairments in Sieep & Respiratory Care of EUR 39 million.

As announced in October 2022, Philips has initiated general productivity actions, including simplifying the organization to streamline the way of working and reduce operating expenses. This includes an immediate reduction of around 4,000 positions globally across the organization, subject to consultation with the relevant workers councils and social partners, with severance and termination-related costs of EUR 80 million incurred in 2022 and an additional EUR 50 million expected in 2023.

On January 30, 2023, Philips announced plans to create value with sustainable impact, which is based on focused organic growth to deliver patient- and people-driven innovation at scale, with improved execution as a key value driver, prioritizing patient safety and quality, supply chain reliability and a simplified operating model. In addition to the reduction of its workforce by 4,000 roles announced in October 2022, Philips plans to reduce its workforce by an additional 6,000 roles globally by 2025, of which 3,000 will be implemented in 2023, in line with relevant local regulations and processes. These reductions are focused on Corporate and Functions optimization and non-core activities, for which charges in 2023 are expected to be approximately EUR 470 million.

## 7.1.2 Results of operations

### Sales

The composition of sales growth in percentage terms in 2022, compared to 2021 and 2020, is presented in the following table.

# Phillips Group Sales in millions of EUR unless otherwise stated

** III FINE   1 AND 1 AN	2020	2021	2022
Diagnosis & Treatment businesses	8,175	8,635	9,168
Nominal sales growth	(3.7)%	5.6%	6.2%
Comparable sales growth <sup>13</sup>	(2,3)%	8.1%	(0.7)%
Connected Care businesses	5,543		4,403
Nominal sales growth	18.6%	(17.5)%	(3,7)%
Comparable sales growth <sup>1)</sup>	21.5%	(22.6)%	(10,8)%
			27
Personal Health businesses	3,199	3,429	3,626
Nominal sales growth	(9.0)%		5.7%
Comparable sales growth <sup>1)</sup>	(6.2)%	8.8%	0.1%
Other	396		629
			2000 1 1 1 2 2 1 1 1 1 1 1 1 1
Phillips Graup	17,313	17,156	17,827
Noninal sales growth	1.0%	(0.9)%	3.9%
Comparable sales growth 13	2.9%		(2.8)%

<sup>1)</sup> Non-IFRS financial measure, For the definition and reconciliation of the most directly comparable IFRS measure, refer to Reconciliation of non-IFRS information.

<sup>1</sup> Non-IFRS financial measure. For the definition and reconciliation of the most directly comparable IFRS measure, refer to Reconciliation of non-IFRS information.

Group sales amounted to EUR 17,827 million in 2022, 3.9% higher than in 2021 on a nominal basis. Considering a 6.7% positive effect from currency and consolidation, comparable sales\*! decreased by 2.8%. This was driven by a positive currency effect, mainly due to appreciation of currencies against the euro, and affected all segments.

The order book at year-end 2022 was 10% higher than at the end of 2021, ensuring a higher coverage for sales in 2023. The increase mainly relates to the Diagnosis & Treatment businesses driven by Diagnostic Imaging. Comparable order intake decreased 3%, compared to 4% growth in 2021. In the fourth quarter of 2022, lower demand for COVID-19-related products compared to 2021 and company actions to improve the order book margin profile contributed to this decrease.

Group sales amounted to EUR 17,156 million in 2021, 0.9% lower than in 2020 on a nominal basis. Considering a 0.3% positive effect from currency and consolidation, comparable sales<sup>1</sup> decreased by 1.2%. While the currency effect was negative, mainly due to depreciation of currencies against the euro, and affected all business segments, this was more than offset by a positive consolidation impact from new acquisitions.

#### Diagnosis & Treatment businesses

In 2022, sales amounted to EUR 9,168 million, 6.2% higher than in 2021 on a nominal basis. Considering a 6.9% positive currency effect and consolidation impact, comparable sales" decreased by 0.7%. This was due to mid-single-digit growth in Image-Guided Therapy and low-single-digit growth in Enterprise Diagnostic Informatics, which was more than offset by a decline in Ultrasound and in Diagnostic Imaging due to specific electronic component shortages.

In 2021, sales amounted to EUR 8,635 million, 5.6% higher than in 2020 on a nominal basis. Considering a 2.5% negative currency effect and consolidation impact, comparable sales" increased by 8.1%. This was driven by double-digit growth in Image-Guided Therapy and mid-single-digit growth in Diagnostic Imaging and Ultrasound, reflecting demand for Philips' portfolio and positive market conditions.

#### Connected Care businesses

In 2022, sales amounted to EUR 4,403 million, 3.7% lower than in 2021 on a nominal basis. Considering a 7.1% positive currency effect and consolidation impact, comparable sales" decreased by 10.8%. This was mainly due to the consequences of the Respironics field action and the impact of supply chain headwinds.

In 2021, sales amounted to EUR 4,573 million, 17.5% lower than in 2020 on a nominal basis. Considering a 5.1% positive currency effect and consolidation impact, comparable sales? decreased by 22.6%, following the high COVID-19-generated demand in 2020 and the impact of the Respironics recall in 2021.

#### Personal Health businesses

In 2022, sales amounted to EUR 3,626 million, 5.7% higher than in 2021 on a nominal basis. Considering a 5.6% positive currency effect and consolidation impact, comparable sales\*) increased by 0.1%, consisting of a global increase of 2.5%, offset by a 2.4% decline in sales attributable to Russia due to the war with Ukraine. Oral Healthcare and Mother & Child Care recorded mid-single-digit growth, which was offset by a mid-single-digit decline in Personal Care.

In 2021, sales amounted to EUR 3,429 million, 7.2% higher than in 2020 on a nominal basis. Considering a 1.6% negative currency effect and consolidation impact, comparable sales\*) increased by 8.8%. This was driven by robust customer demand for new product introductions across the world.

#### Othe

In 2022, sales amounted to EUR 629 million, compared to EUR 519 million in 2021. The increase was mainly due to additional royalty income and supplies to the divested Domestic Appliances business.

In 2021, sales amounted to EUR 519 million, compared to EUR 396 million in 2020. The increase was mainly driven by supplies to a divested business and higher royalty increase.

Performance by geographic area

#### Philips Group

Sales by geographic area in millions of EUR unless otherwise stated

	2020	2021 2022
Western Europe	3,702	3,645 3,603
North America	6,884	6,781 7,588
Other mature geographies	1,750	1,694 1,643
Total mature geographies	12,336	12,120 12,833
Nominal sales growth	2%	(2)% 6%
Comparable sales growth <sup>3)</sup>	3%	(3)% (1)%
Growth geographies	4,977	5,036 4,993
Nominal sales growth	{3 <b>)%</b>	1% (1)%
Comparable sales growth ប	3%	3%
Philips Group	17,313	17,156 17,827

<sup>1]</sup> Non-IFRS financial measure. For the definition and reconciliation of the most directly comparable IFRS measure, refer to Reconciliation of non-IFRS information.

Sales in mature geographies in 2022 were 6% higher than in 2021 on a nominal basis and 1% lower on a comparable basis<sup>3</sup>. Sales in Western Europe were 1% lower year-on-year on a nominal basis and 3% lower on a comparable basis<sup>5</sup>, with a double-digit decline in the Connected Care businesses, a low-single-digit decline in the Diagnosis & Treatment businesses, and flat growth in the Personal Health businesses. Sales in North America were 12% higher year-on-year on a nominal basis and were flat on a comparable basis<sup>3</sup>), as double-digit growth in the Personal Health businesses and low-single-digit growth in the Diagnosis & Treatment businesses were offset by a mid-single-digit decline in the Connected Care businesses, mainly due to the Sleep & Respiratory Care business. Sales in other mature geographies decreased by 3% on a nominal basis and 1% on a comparable basis<sup>3</sup>), with high-single-digit comparable sales growth<sup>3</sup> in the Personal Health businesses more than offset by a high-single-digit decline in the Connected Care businesses and a low-single-digit decline in the Diagnosis & Treatment businesses.

Sales in mature geographies in 2021 were 2% lower than in 2020 on a nominal basis and 3% lower on a comparable basis\*. Sales in Western Europe were 2% lower year-on-year on a nominal basis and 3% lower on a comparable basis\*, with a double-digit decline in the Connected Care businesses, partly offset by high-single-digit growth in the Diagnosis & Treatment businesses and mid-single-digit growth in the Personal Health businesses. Sales in North America were 1% lower year-on-year on a nominal basis and decreased 3% on a comparable basis\*, as double-digit growth in the Diagnosis & Treatment businesses and low-single-digit growth in the Personal Health businesses were largely offset by a double-digit decline in the Connected Care businesses. Sales in other mature geographies decreased by 3% on a nominal basis and were in line with 2020 on a comparable basis\*). High-single-digit comparable sales growth\*) in the Personal Health businesses and mid-single-digit comparable sales growth\* in the Diagnosis & Treatment businesses was partly offset by a double-digit decline in the Connected Care businesses.

Sales in growth geographies in 2022 decreased by 1% on a nominal basis and 7% on a comparable basis\*), with a double-digit decline in the Connected Care and Personal Health businesses and a low-single-digit decline in the Diagnosis & Treatment businesses. The high-single-digit decline in comparable sales growth\*) was due to a double-digit decline in China and Russia & Central Asia, partly offset by double-digit growth in Middle East, Turkey & Africa.

Sales in growth geographies in 2021 increased by 1% on a nominal basis and 3% on a comparable basis\*), with double-digit growth in the Personal Health businesses and high-single-digit growth in the Diagnosis & Treatment businesses, partly offset by a double-digit decline in the Connected Care businesses. The low-single-digit comparable sales growth\*) was driven by double-digit growth in India, high-single-digit growth in Russia & Central Asia, and mid-single-digit growth in Central & Eastern Europe and Latin America.

#### Diagnosis & Treatment businesses

Sales by geographic area in militons of EUR unless otherwise stated

	2020	2021 2022
Western Europe	1,589	1,743 1,707
North America	2,931	3,088 3,514
Other mature geographies	835	849 825
Total mature geographies	5,355	5,681 6,046
Growth geographies	2,820	2,954 3,122
Sales	8,175	8,635 9,168
Nominal seles growth	(4)%	6% 6%
Comparable sales growth <sup>13</sup>	{2}%	8% (1)%

<sup>31</sup> Non-IFRS financial measure. For the definition and reconciliation of the most directly comparable IFRS measure, refer to Reconciliation of non-IFRS information.

Sales in growth geographies increased by 6% on a nominal basis in 2022, and on a comparable basis 1 showed a low-single-digit decline, which was mainly due to China. Sales In mature geographies increased by 6% on a nominal basis and were flat year-on-year on a comparable basis\*).

Sales in growth geographies increased by 5% on a nominal basis in 2021, and on a comparable basis \*1 showed high-single-digit growth, driven by double-digit growth in Latin America, India and Central & Eastern Europe and mid-single-digit growth in China. Sales in mature geographies increased by 6% on a nominal basis and showed high-singledigit growth on a comparable basis"). Comparable sales") increased, with double-digit growth in North America and high-single-digit growth in Western Europe.

### Connected Care businesses

Sales by geographic area in millions of EUR unless otherwise stated

	2020	2021 2022
Western Europe	1,106	764 645
North America	2,876	2,602 2,741
Other mature geographies	722	605 544
Total mature geographies	4,704	3,971 3,931
Growth geographies	839	502 472
Sales	5,543	4,573 4,403
Nominal sales growth	19%	(17)% (4)%
Comparable sales growth U	22%	(23)% (11)%

<sup>1)</sup> Non-IFRS financial measure. For the definition and reconciliation of the most directly comparable IFRS measure, refer to Reconciliation of non-IFRS information

Sales in growth geographies decreased by 22% on a nominal basis in 2022, and on a comparable basis\*) showed a double-digit decline, with a double-digit decline across most regions, mainly due to the consequences of the Respironics field action and the COVID situation in China. Sales in mature geographies decreased by 1% on a nominal basis and showed a high-single-digit decline on a comparable basis\*), with a double-digit decline in Western Europe and a mid-single-digit decline in North America.

Sales in growth geographies decreased by 28% on a nominal basis in 2021, and on a comparable basis\*) showed a double-digit decline, with a double-digit decline across most regions. Sales in mature geographies decreased by 16% on a nominal basis and showed a double-digit decline on a comparable basis\*), with a double-digit decline in Western Europe and North America and a mid-single-digit decline in Japan.

### Personal Health businesses

### Personal Health businesses

Sales by geographic area in millions of EUR unless otherwise stated

A 2/A conductive management of management of a control of the Cont	2020	2021 2022
Wostern Europe	859	894 902
North America	937	939 1,209
Other mature geographies	190	198
Total mature geographies	1,986	2,032 2,322
Growth geographies	1,213	1,398 1,304
Salos	3,199	3,429 3,626
Nominal sales growth	(9)%	7% 5%
Comparable sales growth 1)	(6)%	9%

<sup>1)</sup> Non-IFRS financial measure. For the definition and reconciliation of the most directly comparable IFRS measure, refer to Reconciliation of non-IFRS information.

Sales in growth geographies decreased by 7% on a nominal basis in 2022, and on a comparable basis between a double-digit decline, which was mainly attributable to China. Sales in mature geographies increased by 14% on a nominal basis, and on a comparable basis is showed high-single-digit growth, driven by double-digit growth in North America.

Sales in growth geographies increased by 15% on a nominal basis in 2021, and on a comparable basis") showed double-digit growth, which was attributable to double-digit growth in Central & Eastern Europe, Russia & Central Asia and Latin America and mid-single-digit growth in China. Sales in mature geographies increased by 2% on a nominal basis, and on a comparable basis\*) showed mid-single-digit growth, driven by mid-single-digit growth in Western Europe and low-single-digit growth in North America.

### Cost of sales

### Philips Group

fast of sales components in millions of FLIR unless otherwise stated

	2020	as a % of sales	2021	as a % of sales	2022 as a % of sales
Costs of materials used	4,221	24.4%	4,142	24.1%	4,320 24,2%
Salaries and wages	2,316	13.4%	2,245	13.1%	2,462 13.8%
Depreciation and amortization	591	3.4%	479	2.8%	535 3,0%
Other manufacturing costs	2,364	13.7%	3,123	18.2%	3,316 18.6%
Cost of sales	9,493	54.8%	9,988	58.2%	10,633 59.6%

Cost of sales includes only expenses directly or indirectly attributable to the production process, such as cost of materials used, salaries and wages, depreciation and amortization of assets used in manufacturing, and other manufacturing costs (such as repair and maintenance costs related to production, expenses incurred for shipping and handling of internal movements of goods, and other expenses related to manufacturing).

Phillips' cost of sales increased by EUR 645 million to EUR 10,633 million in 2022, compared to EUR 9,988 million in 2021, mainly due to increased expenses of EUR 217 million in salaries and wages, driven by an unfavorable foreign currency impact and wage inflation, partly offset by productivity measures. Other key factors influencing cost of sales were as follows:

. Cost of materials used increased by EUR 178 million in 2022, mainly due to an unfavorable foreign currency impact and cost inflation, partly offset by the reduced field action provision and productivity measures.

- · Depreciation and amortization increased by EUR 56 million in 2022, mainly due to an unfavorable foreign currency impact.
- Other manufacturing costs increased by EUR 193 million in 2022, mainly driven by an unfavorable foreign currency impact and cost inflation, partly offset by the lower field action provision and productivity measures.

Philips' cost of sales increased by EUR 495 million to EUR 9,988 million in 2021, compared to EUR 9,493 million in 2020, mainly due to the field action provision of EUR 719 million in connection with the Philips Respironics voluntary recall notification in the Sleep & Respiratory Care business reflected in other manufacturing costs. Other key factors

- . Costs of materials used decreased by EUR 79 million in 2021, mainly driven by productivity savings and a positive foreign currency impact, partly offset by the impact of increases in procurement and supply chain costs.
- Salaries and wages decreased by EUR 71 million in 2021, driven by productivity and restructuring savings, partly offset by acquisitions.
- Depreciation and amortization decreased by EUR 112 million in 2021, mainly due to lower impairments of technology assets of EUR 55 million compared to EUR 92 million in 2020.

#### Gross margin

In 2022, Philips' gross margin was EUR 7,194 million, or 40.4% of sales, compared to EUR 7,168 million, or 41.8% of sales, in 2021. Gross margin was flat year-on-year due to cost inflation and a decrease in sales, which was offset by a favorable foreign currency impact, a decrease in restructuring, acquisition-related and other charges, and

In 2021, Philips' gross margin was EUR 7,168 million, or 41.8% of sales, compared to EUR 7,822 million, or 45.2% of sales, in 2020. The year-on-year decrease in gross margin was mainly driven by the field action provision of EUR 719 million (representing 4.2% of sales) in connection with the Philips Respironics voluntary recall notification in the Sleep & Respiratory Care business.

### Selling expenses

Selling expenses amounted to EUR 4,609 million, or 25.9% of sales, in 2022, compared to EUR 4,258 million, or 24.8% of sales, in 2021. The year-on-year increase in selling expenses of EUR 351 million was mainly due to an unfavorable foreign currency impact and an increase in restructuring, acquisition-related and other charges.

Selling expenses amounted to EUR 4,258 million, or 24.8% of sales, in 2021, compared to EUR 4,056 million, or 23.4% of sales, in 2020. The year-on-year increase in selling expenses of EUR 204 million was driven by the acquisitions of BioTelemetry and Capsule Technologies and higher investments in advertising and promotion, partly offset by a positive foreign currency impact and lower restructuring costs. Selling expenses include restructuring, acquisition-related and other charges of EUR 140 million in 2021, compared to EUR 133 million in 2020.

#### General and administrative expenses

General and administrative expenses amounted to EUR 671 million, or 3.8% of sales, in 2022, compared to EUR 599 million, or 3.5% of sales, in 2021. The year-on-year increase of EUR 72 million was mainly driven by higher restructuring, acquisition-related and other charges,

General and administrative expenses amounted to EUR 599 million, or 3.5% of sales, in 2021, compared to EUR 630 million, or 3.6% of sales, in 2020. The year-on-year decrease of EUR 31 million in general and administrative expenses was mainly driven by lower restructuring, acquisition-related and other charges.

#### Research and development expenses

Research and development costs were EUR 2,103 million, or 11.8% of sales, in 2022, compared to EUR 1,806 million, or 10.5% of sales, in 2021. The year-on-year increase of EUR 297 million was mainly driven by higher restructuring, acquisition-related and other charges in relation to R&D project impairments and an unfavorable foreign currency

Research and development costs were EUR 1,806 million, or 10.5% of sales, in 2021, compared to EUR 1,822 million, or 10.5% of sales, in 2020. The year-on-year decrease of EUR 16 million was mainly driven by lower restructuring, acquisition-related and other charges. 2021 includes EUR 101 million of restructuring, acquisition-related and other charges, compared to EUR 131 million in 2020.

### Research and development expenses in millions of EUR unless otherwise stated

	2020	2021 2022
Diagnosis & Treatment	891	910
Connected Care	547	543 637
Personal Health	190	190200
Other	194	163 142
Philips Group	1,822	1,806 2,103
As a % of sales	10.5%	10.5% 11.8%

### Impairment of goodwill

In addition to the annual goodwill-impairment tests for Phillips, trigger-based impairment tests were performed during the years 2022, 2021 and 2020. As a result of the tests, goodwill impairments were recorded of EUR 1,357 million in 2022, EUR 15 million in 2021, and EUR 144 million in 2020. The goodwill impairment of EUR 1,331 million in 2022 was recorded in the Sleep & Respiratory Care business and was due to revisions to the expected future cash flows. In addition, a EUR 27 million goodwill impairment was recognized in the Precision Diagnosis Solutions business.

During 2022, EUR 1,331 million of goodwill impairment charges were recorded in the Sleep & Respiratory Care business, due to revisions to the expected future cash flows. In addition, a EUR 27 million goodwill impairment was recognized in the Precision Diagnosis Solutions business. For further information refer to Goodwill,

## Net income, Income from operations (EBIT) and Adjusted EBITA\*)

Net income amounted to a loss of EUR 1,605 million, a decrease of EUR 4.9 billion compared to 2021, mainly due to a charge of EUR 1.5 billion related to goodwill and R&D impairments in 2022 and a gain of EUR 2.5 billion on the sale of the Domestic Appliances business in 2021. Net income is not allocated to segments, as certain income and expense line items are monitored on a centralized basis, resulting in them being shown on a Philips Group level only.

The following overview shows Income from operations and Adjusted EBITA\*1 by segment.

Income from operations and Adjusted EBITA 3) in millions of EUR unless otherwise stated

The state of the s	Income from operations	as a % of sales	Adjusted EBITA 1	us a % of sales
Diagnosis & Treatment  ( Connected Care  Degraced Health	464 (2,246) 515 (202)	9,9% (51.0)% 14.2%	774 95 95 538 (69)	8.4%
2021				
Diagnosis & Treatment	941	10.9%	1,071	12.4%
Connected Care	(722)	(15.8)%	497	10.9%
Personal Health	575	16.8%	590	17.2%
Other	(242)	**** * * * * * * * * * * * * * * * * * *	(105)	
Philips Group	553	3.2%	2,054	12.0%
2020				
Diagnosis & Treatment	497	6.1%	818	10.0%
Connected Care	704	12.7%	1,191	21.5%
Personal Health	362	11.3%	433	13.5%
Other	(300)		(165)	
Philips Group	1,264	7.3%	2,277	13,2%

<sup>13</sup> Non-IFRS financial measure. For the definition and reconciliation of the most directly comparable IFRS measure, refer to Reconciliation of non-IFRS information.

Income from operations in 2022 amounted to a loss of EUR 1,529 million, or {8.6}% of sales, compared to EUR 553 million, or 3.2% of sales, in 2021, mainly impacted by a charge of EUR 1.5 billion related to goodwill and R&D impairments. Adjusted EBITA\* in 2022 was EUR 1,318 million and the margin amounted to 7.4%, compared to EUR 2,054 million and a margin of 12.0% in 2021, primarily due to the sales decline and cost inflation, partly offset by pricing and productivity measures.

Amortization and goodwill impairment charges in 2022 were EUR 1,720 million. This includes a charge of EUR 1,331 million related to an impairment of goodwill in the Sleep & Respiratory Care business, a EUR 27 million goodwill impairment in the Precision Diagnosis Solutions business, and amortization charges of EUR 22 million related to an impairment of a technology asset. In 2021, amortization and goodwill impairment charges were EUR 337 million and included a charge of EUR 13 million related to an impairment of goodwill and amortization charges of EUR 55 million related to an impairment of a technology asset.

Restructuring, acquisition-related and other charges in 2022 were EUR 1,127 million. This includes: restructuring charges of EUR 185 million; EUR 282 million portfolio realignment impairments and charges; EUR 250 million for the Respironics field-action provision; EUR 210 million Respironics field-action running remediation costs; a EUR 60 million provision for public investigations tender irregularities; and EUR 59 million for provisions for quality actions in Connected Care. 2021 charges were EUR 1,164 million and included: a field action provision of EUR 719 million in connection with the Philips Respironics voluntary recall notification; provisions for quality actions of EUR 94 million and other matters of EUR 53 million in Connected Care; restructuring charges of EUR 80 million; acquisition-related charges of EUR 102 million partly offset by a EUR 87 million gain related to the re-measurement of contingent consideration liabilities; a loss of EUR 76 million related to a divestment; and separation costs of EUR 64 million related to the Domestic Appliances business. 2021 also included a release of a legal provision of EUR 38 million, a gain of EUR 33 million related to a minority participation, and a benefit from the re-measurement of environmental liabilities of EUR 22 million.

Income from continuing operations attributable to shareholders per common share (in EUR) - diluted, was EUR (1.84) in 2022, compared to EUR 0.67 in 2021. Adjusted income from continuing operations attributable to shareholders per common share (in EUR) - diluted\*) was EUR 0.96 in 2022, compared to EUR 1.65 in 2021.

Net income in 2021 increased by EUR 2.1 billion compared to 2020, mainly driven by the gain on the sale of the Domestic Appliances business, partly offset by the EUR 719 million field action provision.

Income from operations in 2021 amounted to EUR 553 million, or 3.2% of sales, compared to EUR 1,264 million, or 7.3% of sales, in 2020, mainly impacted by the EUR 719 million field action provision. Adjusted EBITA'l in 2021 was EUR 2,054 million and the margin amounted to 12.0%, compared to EUR 2,277 million and a margin of 13.2%, due to a decline in sales and the impact of supply chain headwinds, partly offset by productivity measures.

Amortization and goodwill impairment charges in 2021 were EUR 337 million. This includes a charge of EUR 13 million related to an impairment of goodwill and amortization charges of EUR 55 million related to an impairment of a technology asset. In 2020, amortization and goodwill impairment charges were EUR 521 million and included a charge of EUR 144 million related to an impairment of goodwill in the Connected Care segment, as well as amortization charges of EUR 92 million related to an impairment of a technology asset.

Restructuring, acquisition-related and other charges in 2021 were EUR 1,164 million. This includes a field action provision of EUR 719 million in connection with the Philips Respironics voluntary recall notification, provisions for quality actions of EUR 94 million and other matters of EUR 53 million in the Connected Care businesses, restructuring charges of EUR 80 million, acquisition-related charges of EUR 102 million partly offset by a EUR 87 million gain related to the re-measurement of contingent consideration liabilities, a loss of EUR 76 million related to a divestment, and separation costs of EUR 64 million related to the Domestic Appliances business. 2021 also includes a release of a legal provision of EUR 38 million, a gain of EUR 33 million related to a minority participation, and a benefit from the re-measurement of environmental liabilities of EUR 22 million. 2020 charges were EUR 494 million and included EUR 200 million of restructuring charges, EUR 95 million of acquisition-related charges offset by a EUR 101 million gain related to the re-measurement of a contingent consideration liability, EUR 31 million related to impairments of capitalized development costs, EUR 43 million of charges due to changes in ventilator demand, EUR 42 million of separation costs related to the Domestic Appliances business, a EUR 38 million provision related to legal matters, and EUR 21 million related to pension liability de-risking in the US.

Income from continuing operations attributable to shareholders per common share (in EUR) - diluted, was EUR 0.67 in 2021, compared to EUR 1.08 in 2020. Adjusted income from continuing operations attributable to shareholders per common share (in EUR) - diluted vas EUR 1.65 in 2021, compared to EUR 1.74 in 2020.

### Diagnosis & Treatment businesses

Income from operations in 2022 decreased to EUR 404 million, compared to EUR 941 million in 2021. This was mainly due to cost inflation, partly offset by productivity measures. These factors also resulted in a decrease in Adjusted EBITA\* to 8.4% of sales in 2022.

Amortization and goodwill impairment charges in 2022 were EUR 170 million and include EUR 22 million of charges related to an impairment of a technology asset in Image-Guided Therapy and a goodwill impairment of EUR 27 million in Precision Diagnosis Solutions. 2021 charges were EUR 155 million and included EUR 55 million of charges related to an impairment of a technology asset in Image-Guided Therapy.

Restructuring, acquisition-related and other charges in 2022 were EUR 201 million and include EUR 120 million portfolio realignment impairments and charges and a provision of EUR 60 million for public investigations tender irregularities. 2021 charges amounted to a gain of EUR 25 million and included: restructuring charges of EUR 44 million; acquisition-related charges of EUR 48 million offset by a EUR 85 million gain related to the re-measurement of contingent consideration liabilities; and the release of a legal provision of EUR 38 million.

Income from operations in 2021 increased to EUR 941 million, compared to EUR 497 million in 2020. This was primarily due to sales growth and productivity measures. These factors also resulted in an increased Adjusted EBITA\*), which was 12.4% of sales in 2021.

Amortization and goodwill impairment charges in 2021 were EUR 155 million and include EUR 55 million of charges related to an impairment of a technology asset in Image-Guided Therapy. 2020 charges were EUR 209 million and included EUR 92 million of charges related to an impairment of a technology asset in Image-Guided Therapy.

Restructuring, acquisition-related and other charges in 2021 amounted to a gain of EUR 25 million and include restructuring charges of EUR 44 million, acquisition-related charges of EUR 48 million offset by a EUR 85 million gain related to the re-measurement of contingent consideration liabilities, and a release of a legal provision of EUR 38 million. 2020 charges were EUR 112 million and included EUR 57 million of restructuring charges, EUR 73 million of acquisition-related charges offset by a EUR 101 million gain related to the re-measurement of a contingent consideration liability, EUR 38 million related to legal matters, and a EUR 31 million impairment of capitalized development

#### Connected Care businesses

Income from operations in 2022 decreased to EUR (2,246) million, compared to EUR (722) million in 2021. This was mainly due to the EUR 1.3 billion goodwill impairment, the sales decline, the consequences of the Respironics field action and cost inflation. Adjusted EBITA\*1 was 2.2% of sales in 2022 and was also impacted by the sales decline and cost inflation, partly offset by productivity measures.

Amortization and goodwill impairment charges in 2022 were EUR 1,530 million and include EUR 1,331 million impairment of goodwill related to the Sleep & Respiratory Care business. 2021 charges were EUR 161 million and included a EUR 13 million impairment of goodwill related to the divested Personal Emergency Response Services (PERS) and Senior Living business.

Restructuring, acquisition-related and other charges in 2022 were EUR 811 million and include: EUR 250 million for the Respironics field action provision; EUR 210 million Respironics running remediation costs; EUR 160 million portfolio realignment impairments and charges; and EUR 59 million provisions for quality actions in Connected Care. 2021 charges were EUR 1,058 million and included; a field action provision of EUR 719 million in connection with the Philips Respironics voluntary recall notification; EUR 93 million of restructuring and acquisition-related charges; provisions for quality actions of EUR 94 million and other matters of EUR 53 million; and a gain of EUR 33 million related to a minority participation.

Income from operations in 2021 decreased to EUR (722) million, compared to EUR 704 million in 2020. This was mainly due to the decline in sales and the impact of the Respironics recall on the Sleep & Respiratory Care business. These factors also impacted Adjusted EBITA\*), which was 10.9% of sales in 2021.

Amortization and goodwill impairment charges in 2021 were EUR 161 million and include EUR 13 million impairment of goodwill related to the divested Personal Emergency Response Services (PERS) and Senior Living business. 2020 charges were EUR 278 million and included a EUR 144 million impairment of goodwill related to the Population Health Management business.

Restructuring, acquisition-related and other charges in 2021 were EUR 1,058 million and include a field action provision of EUR 719 million in connection with the Philips Respirance voluntary recall notification, EUR 93 million of restructuring and acquisition-related charges, provisions for quality actions of EUR 94 million and other matters of EUR 53 million, and a gain of EUR 33 million related to a minority participation. 2020 charges were EUR 209 million and included restructuring charges of EUR 76 million, acquisition-related charges of EUR 22 million, and charges of EUR 43 million due to changes in ventilator demand.

#### Personal Health businesses

Income from operations in 2022 decreased to EUR 515 million, compared to EUR 576 million in 2021. This was mainly driven by cost inflation and an adverse foreign currency impact, partly offset by pricing and productivity measures. These factors also resulted in a decrease in Adjusted EBITA\*) to 14.8% of sales.

Amortization charges in 2022 were EUR 15 million and include amortization charges related to intangible assets in Mother & Child Care, 2021 charges were EUR 15 million and included amortization charges related to intangible assets in Mother & Child Care,

Restructuring, acquisition-related and other charges in 2022 and 2021 were not material.

Income from operations in 2021 increased to EUR 576 million, compared to EUR 362 million in 2020. This was mainly driven by sales growth and productivity measures, partly offset by higher investments in advertising & promotion. These factors also resulted in an increased Adjusted EBITA\*1, which was 17.2% of sales.

Amortization charges in 2021 were EUR 15 million and include amortization charges related to intangible assets in Mother & Child Care. 2020 charges were EUR 16 million and included amortization charges related to intangible assets in Mother & Child Care.

Restructuring, acquisition-related and other charges in 2021 were not material. 2020 charges were EUR 55 million and included restructuring charges of EUR 31 million.

### Other

In Other we report on the items Innovation, IP Royalties, Central costs and Other.

Income from operations in 2022 amounted to a loss of EUR 202 million, compared to a loss of EUR 242 million in 2021. Adjusted EBITA\*) in 2022 amounted to a loss of EUR 89 million, compared to a loss of EUR 105 million in 2021. Adjusted EBITA\*) increased, mainly due to higher royalty income, partly offset by an adverse currency impact and investment in Quality & Regulatory.

Restructuring, acquisition-related and other charges in 2022 were EUR 107 million and include restructuring charges of EUR 61 million and a EUR 21 million impairment of intangible assets. 2021 charges were EUR 131 million and included a loss of EUR 76 million related to a divestment and EUR 64 million of separation costs related to the Domestic Appliances business, partly offset by a benefit from the re-measurement of environmental liabilities of EUR 22 million.

Income from operations in 2021 was EUR (242) million, compared to EUR (300) million in 2020. Adjusted EBITA\* in 2021 was EUR (105) million, compared to EUR (165) million in 2020. Income from operations and Adjusted EBITA\* increased, mainly due to higher royalty income and lower charges related to environmental provisions, partly offset by investments, mainly in IT and Quality & Regulatory affairs.

Restructuring, acquisition-related and other charges in 2021 were EUR 131 million and include a loss of EUR 76 million related to a divestment and EUR 64 million of separation costs related to the Domestic Appliances business, partly offset by a benefit from the re-measurement of environmental liabilities of EUR 22 million. 2020 charges were EUR 118 million and included restructuring charges of EUR 37 million, EUR 42 million of separation costs related to the Domestic Appliances business, and EUR 21 million related to pension liability de-risking in the US.

### Financial income and expenses

A breakdown of financial income and expenses is presented in the following table.

### Philips Group

Financial income and expenses in millions of EUR

• • • • • • • • • • • • • • • • • • • •	2020	2021 2022
Interest expense, net	(160)	(141) (210)
Sale of securities	2	
Net change in fair value of financial assets through profit or loss	129	95
Other	(15)	62
Financial income and expenses	(44)	[39]

Financial income and expenses resulted in a net expense of EUR 200 million, compared to a net expense of EUR 39 million in 2021. 2022 includes lower gains on the value of Philips' minority participations and higher interest expense, primarily due to financial charges related to early redemption of EUR and USD bonds and issuance of new EUR bonds in April 2022, compared to 2021. For further information, refer to Financial income and expenses.

Financial income and expenses resulted in a net expense of EUR 39 million in 2021, compared to a net expense of EUR 44 million in 2020, 2021 includes gains on the value of Philips' minority participations and higher net interest income. For further information, refer to Financial income and expenses.

#### Income taxes

Income tax expense decreased by EUR 10 million year-on-year, mainly due to lower income, partly offset by a non-deductible goodwill impairment in the Sleep & Respiratory Care business in 2022 and a one-off benefit relating to the recognition of tax assets due to a business transfer in 2021,

Income taxes amounted to a benefit of EUR 103 million in 2021. The effective income tax rate in 2021 was (20.0)%, compared to 17.5% in 2020, mainly due to the impact from the recognition of tax assets and other tax benefits as a result of a business transfer during the year,

#### Investments in associates

Results related to investments in associates improved from a loss of EUR 4 million in 2021 to a loss of EUR 2 million in 2022, In 2022, Philips recorded an impairment of EUR 66 million in relation to its interest in Candid Care Co. As part of the acquisition of Affera, Inc. by Medtronic plc in August 2022, the company sold its investment in Affera to Medtronic and recorded a gain of EUR 84 million on the sale.

Results related to investments in associates improved from a loss of EUR 9 million in 2020 to a loss of EUR 4 million in 2021. The number of associates increased compared to 2020. Although gains were recorded in a number of investments in associates, these were more than offset by losses in the remainder.

### Discontinued operations

Discontinued operations, net of income taxas in millions of EUR

	2020	2021 2022
Domestic Appliances	206	2,698 3
Other	(10)	13 10
Net Income of Discontinued operations	196	2,711 13

In 2022, Discontinued operations consisted primarily of the Domestic Appliances business and certain other divestments that were reported as discontinued operations, in 2021, the sale of the Domestic Appliance business resulted in an after-tax gain of EUR 2.5 billion.

For further information, refer to Discontinued operations and assets classified as held for sale,

#### Non-controlling interests

Net income attributable to non-controlling interests decreased from EUR 4 million in 2021 to EUR 3 million in 2022.

Net income attributable to non-controlling interests decreased from EUR 8 million in 2020 to EUR 4 million in 2021.

1 Non-IFRS financial measure. For the definition and reconciliation of the most directly comparable IFRS measure, refer to Reconciliation of non-IFRS information,

### 7.1.3 Restructuring and acquisition-related charges

Philips Group Restructuring charges in millions of EUR

	2020		2022
Restructuring charges per segment:			
Diagnosis & Treatment	57	44	69
Connected Care	76	42	43
Personal Health	31	(1)	11
Other	37	(5)	61
Philips Group	200		185
Cost breakdown of restructuring charges:			
Provision for personnel lay-off costs	7 <b>8</b>	17	136
Restructuring-related asset impairment	58	30	31
Other restructuring-related costs	64	33	18
Philips Group	200	80	185

In 2022, Philips initiated general productivity actions aimed at simplifying the organization to streamline ways of working and reduce operating expenses. This included an immediate reduction of around 4,000 positions globally across the organization, for which a restructuring charge of EUR 80 million was recorded. In addition, restructuring projects were executed during the year, of which the most significant impacted the Diagnosis & Treatment and Connected Care segments and mainly took place in the US and Netherlands. The restructuring mainly comprised product portfolio rationalization and the reorganization of global support functions.

In 2021, the most significant restructuring projects impacted the Diagnosis & Treatment and Connected Care segments and mainly took place in the US and Netherlands. The restructuring mainly comprised product portfolio rationalization and the reorganization of global support functions.

In 2020, the most significant restructuring projects impacted the Connected Care and Diagnosis & Treatment segments and mainly took place in the Netherlands, US and Germany. The restructuring mainly comprised product portfolio rationalization and the reorganization of global support functions.

For further information on restructuring, refer to Provisions.

### Philips Group

Acquisition-related charges in millions of EUR

The second of the second secon	2020	2021 2022
Diagnosis & Treatment	(28)	(37) (48)
Connected Care	22	51 65
Philips Group	(6)	14

In 2022, acquisition-related charges amounted to EUR 17 million. The Connected Care segment recorded charges of EUR 65 million related to the acquisitions of BioTelemetry and Capsule Technologies, due to post-acquisition integration costs. The Diagnosis & Treatment businesses recorded a net gain of EUR 48 million, mainly related to a gain of EUR 92 million from the re-measurement of contingent consideration liabilities, partly offset by charges related to the acquisition of Spectranetics.

In 2021, acquisition-related charges amounted to EUR 14 million. The Connected Care segment recorded charges of EUR 51 million related to the acquisitions of BioTelemetry and Capsule Technologies. The Diagnosis & Treatment businesses recorded a net gain of EUR 37 million, mainly related to a gain of EUR 85 million from the re-measurement of contingent consideration liabilities, partly offset by charges related to the acquisitions of Spectranetics and the Healthcare Information Systems business of Carestream Health,

in 2020, acquisition-related charges amounted to a gain of EUR 6 million. The Diagnosis & Treatment businesses recorded a gain of EUR 28 million, mainly related to a gain of

EUR 101 million from the re-measurement of a contingent consideration liability, partly offset by charges related to the acquisitions of Spectranetics and the Healthcare Information Systems business of Carestream Health.

#### 7.1.4 Acquisitions and divestments

#### Acquisitions

In 2022, Philips completed three acquisitions. The acquisition of Vesper Medical Inc., completed on January 11, 2022, was the most notable. Acquisitions in 2022 and prior years led to acquisition and post-merger integration charges of EUR 65 million in the Connected Care businesses.

In 2021, Philips completed two acquisitions: BioTelemetry, which was completed on February 9, 2021, and Capsule Technologies, which was completed on March 4, 2021. Acquisitions in 2021 and prior years led to acquisition and post-merger integration charges of EUR 51 million in the Connected Care businesses.

In 2020, Phillps completed three acquisitions, with Intact Vascular being the most notable. Acquisitions in 2020 and prior years led to acquisition and post-merger integration charges resulting in a gain of EUR 28 million in the Diagnosis & Treatment businesses and charges of EUR 22 million in the Connected Care businesses.

#### Divestments

In 2022, Philips completed one divestment, which was not material.

In 2021, Philips completed three divestments. On September 1, 2021, Philips sold its Domestic Appliances business to a global investment firm, Hillhouse Investment, resulting in a EUR 2.5 billion gain after tax and transaction-related costs; reported in Discontinued Operations.

In addition, Philips completed the divestment of the Personal Emergency Response Services (PERS) and Senior Living business on June 30, 2021, and September 17, 2021, respectively, as well as completing the divestment of a small business in segment Other. As part of the PERS divestment, Philips acquired shares in the buyer, Connect America Investment Holdings, LtC, with a value of EUR 40 million. The investment is classified as a financial asset measured at Fair Value through Other Comprehensive Income (FVTOCI) and is reported as part of Other non-current financial assets. The divestment resulted in a loss of EUR 76 million, which is included in Other business expenses in our Consolidated statements of income.

Philips did not complete any divestments in 2020.

For details, please refer to Acquisitions and divestments.

#### 7.1.5 Cash flows

The movements in cash and cash equivalents balance for the years ended December 31, 2020, 2021 and 2022 are presented and explained in the following table.

#### Phillips Group

nsed consolidated cash flows in millions of EUR

	2020	2021	2022
Beginaling cash and cash equivalents balance	1,425	3,226	2,303
Vet cash flows from operating activities	2,511	1,629	(173)
let cash flows from investing activities			
Net capital expenditures	(876)	(729)	(788)
Other cash flows from investing activities	(391)	(2,943)	(698
et cash flows from financing activities	,,,		Ypigen and Male
Treasury shares transactions	(297)	(1,613)	(174
Changes in debt	783	(251)	1,092
Dividend paid to shareholders of the company	(1)	[482]	(412
Other cash flow items	(57)		34
et cash flows from discontinued operations	129 -	2.402	(12)
nding cash and cash equivalents balance	3,226	2,303	1,172

### Net cash flows from operating activities

Net cash flows from operating activities amounted to an outflow of EUR 173 million in 2022, compared to an inflow of EUR 1,629 million in 2021. This decrease is mainly due to lower cash earnings, increased working capital and cash costs related to the Philips Respironics field action. Free cash flow? amounted to a cash outflow of EUR 961 million in 2022, compared to an inflow of EUR 909 million in 2021.

In 2021, net cash flows from operating activities amounted to EUR 1,629 million, compared to EUR 2,511 million in 2020. This decrease is mainly due to increased working capital and consumption of provisions, partly offset by lower income tax paid. Free cash flow\*) amounted to EUR 900 million in 2021, compared to EUR 1,635 million in 2020.

In 2020, net cash flows from operating activities amounted to EUR 2,511 million, and Free cash flow\*) amounted to EUR 1,635 million.

### Net cash flows from investing activities

Net cash flows from investing activities consist of net capital expenditures and other cash flows from investing activities.

In 2022, other cash flows from investing activities amounted to a cash outflow of EUR 698 million, mainly due to acquisitions of Vesper Medical and Cardiologs amounting to EUR 414 million and new minority investments.

In 2021, other cash flows from investing activities amounted to a cash outflow of EUR 2,943 million, mainly due to the acquisitions of BioTelemetry and Capsule Technologies amounting to EUR 2.8 billion.

In 2020, other cash flows from investing activities amounted to a cash outflow of EUR 391 million, mainly due to the acquisition of Intact Vascular for EUR 241 million and investments in other non-current financial assets.

### Net cash flows from financing activities

Net cash flows from financing activities consist of treasury shares transactions, changes in debt, dividend paid and other cash flow items.

In 2022, treasury shares transactions mainly included the share buyback activities, which resulted in EUR 174 million net cash outflow. Changes in debt mainly includes new bonds issued of EUR 2 billion and new term loan issued of EUR 500 million, partly offset by bond repayments of EUR 1.2 billion. Phillips' shareholders received a total dividend of EUR 741 million, including costs, of which the cash portion amounted to EUR 412 million.

In 2021, treasury shares transactions mainly included the share buyback activities, which resulted in EUR 1,613 million net cash outflow. Changes in debt mainly relates to short-term debt and lease repayments. Philips' shareholders received a total dividend of EUR 773 million, including costs, of which the cash portion amounted to EUR 482 million.

In 2020, treasury shares transactions mainly included the share buyback activities, which resulted in EUR 297 million net cash outflow. Changes in debt included EUR 991 million cash inflow from the issuance of two new bonds under the EMTN program, partly offset by outflows related to lease payments. The 2019 dividend was distributed fully in shares in July 2020.

Net cash flows from discontinued operations.

In 2022, net cash used for discontinued operations was EUR 12 million mainly related to previously disposed businesses.

In 2021, net cash provided by discontinued operations was EUR 3,403 million and consisted primarily of the net cash inflow of EUR 3,319 million from the sale of the Domestic Appliances business on September 1, 2021.

In 2020, net cash provided by discontinued operations mainly related to the Domestic Appliances business, partly offset by advance income tax payments amounting to EUR 78 million.

\*) Non-IFRS financial measure. For the definition and reconciliation of the most directly comparable IFRS measure, refer to Reconciliation of non-IFRS information.

#### 7.1.6 Financing

Condensed consolidated balance sheets for the years 2020, 2021 and 2022 are presented in the following table:

#### Philips Group

Condensed consolidated balance sheets in millions of FUR

	2020		2022
Intengible assets	11,012	14,287	13,764
Property, plant and equipment	2,682	2,699	2,638
Investments and financial assets	781	1,121	1,334
Deferred tax assets	1,820	2,215	2,449
Inventories	2,993	3,450	4,049
Receivables	4,537	4,191	4,616
Other assets	663	693	665
Payables	(3,854)	(3,784)	(3,635)
Provisions	(1,980)	(2,313)	(2,115)
Contract liabilities	(1,643)	(1,936)	(2,210)
Other liabilities	(1,402)	(1,473)	(1,244)
Net asset employed	15,609	19,151	20,311
Cash and cash equivalents	3,226	2,303	1,172
Debt	(6,934)	(6,980)	(8,201)
Net debt 11	(3,708)	[4,676]	{7,028}
Non-controlling interests	(31)	(36)	(34)
Shareholders' equity	(11,870)	(14,438)	(13,249)
Financing	(15,609)	(19,151)	(20,311)

<sup>1)</sup> Non-FRS financial measure. For the definition and reconciliation of the most directly comparable IFRS measure, refer to Reconciliation of non-IFRS information.

#### 7.1.7 Debt position

Total debt outstanding at the end of 2022 was EUR 8,201 million, compared with EUR 6,980 million at the end of 2021.

#### Phillips Group

Balance sheet changes in debt in millions of EUR

	2020	2021 2022
New lease liabilities	128	164
New borrowings long-term debt	1,065	762,516
Repayments long-term (lebt lind, leases	(298)	(302) (1,472)
New borrowings (repayments) short-term debt	16	(25) 47
Forward contracts entered (matured)	793	(48) (76)
Currency effects, consolidation changes and other	(217)	180 101
Changes in debt	1,487	46

In 2022, total debt increased by EUR 1,221 million compared to 2021. The increase mainly comes from the issuance of EUR 2 billion Notes in April 2022, offset by the early redemption of approximately EUR 1.2 billion Notes originally due in 2023, 2024, 2025 and 2026 and by the utilization of EUR 500 million under the credit facility entered into in October 2022. Changes in payment obligations from forward contracts are related to the maturity in 2022 of EUR 83 million of share buyback forwards (as announced in July 2021) and EUR 57 million of forwards relating to long-term incentive and employee stock purchase plans (as announced in January 2020), partially offset by EUR 63 million of forwards entered into relating to long-term incentive and employee stock purchase plans (as announced in June 2022).

In April 2022, Philips announced a series of Liability Management transactions to optimize its debt maturity profile. The transactions included the issuance of three series of Notes under its EMTN program for a total of EUR 2 billion with maturities in 2027, 2029 and 2033. Part of the proceeds were used to tender certain of Philips' outstanding US Dollar denominated bonds due 2025 and 2026 and Euro-denominated bonds due 2023, 2024 and 2025, as well as make-whole and fully redeem the Euro-denominated bonds due 2023 and 2024 that were not purchased as part of the Euro tender offer. Philips issued Commercial Paper of EUR 200 million in September 2022 and EUR 101 million in October 2022. These tranches were repaid throughout the fourth quarter of 2022. In addition, in October 2022 Philips entered into a EUR 1 billion credit facility that can be used for general corporate purposes. The credit facility matures in October 2023 and has a 12-month extension option at Philips discretion. Per year-end 2022, EUR 500 million was utilized and outstanding under the credit facility.

In 2021, total debt increased by EUR 46 million compared to 2020. The increase mainly comes from currency effects and consolidation changes, partly offset by net lease repayments and forward settlements. Repayments of long-term debt amounted to EUR 302 million. In February 2021, Phillips entered into two bilateral loans amounting to a total of EUR 500 million that were repaid in September 2021. In addition, Phillips issued commercial paper of EUR 300 million in May 2021 and EUR 150 million in July 2021 that was repaid in September 2021. Changes in payment obligations from forward contracts are mainly related to the forward contracts entered into of EUR 731 million relating to the EUR 1.5 billion share buyback program announced on July 26, 2021, and EUR 90 million relating to the long-term incentive and employee stock purchase plans announced on January 29, 2019, and a total amount of EUR 745 million of forward contracts matured in 2021, which completed the settlement of the EUR 1.5 billion share buyback program announced on January 29, 2019, and a total amount of EUR 123 million of forward contracts matured in 2021 relating to the long-term incentive and employee stock purchase plans announced on October 22, 2018 and January 29, 2020. These payment obligations are recorded as financial liabilities under long-term debt. Other changes, mainly resulting from currency effects, led to an increase of EUR 175 million.

In 2020, total debt increased by EUR 1,487 million compared to 2019. New borrowings of long-term debt included the net proceeds of EUR 991 million from the issuance of two new bonds under the EMTN program in 2020. Repayments of long-term debt amounted to EUR 298 million, mainly due to the repayment of leases. Changes in payment obligations from forward contracts mainly related to the forward contracts entered into of EUR 745 million to complete the remainder of the EUR 1.5 billion share buyback program announced on January 29, 2019. In addition, Philips entered into forward contracts for a total amount of EUR 174 million in 2020 related to the long-term incentive and employee stock purchase plans announced on January 29, 2020, and a total amount of EUR 126 million of forward contracts matured relating to the company's long-term incentive and employee stock purchase plans announced on October 22, 2018. These payment obligations are recorded as financial liabilities under long-term debt. Other changes, mainly resulting from currency effects, led to a decrease of EUR 221 million.

At the end of 2022, long-term debt as a proportion of the total debt stood at 88.6% with an average remaining term (including current portion) of 6.1 years, compared to 92.7% and 6.0 years respectively at the end of 2021.

At the end of 2021, long-term debt as a proportion of the total debt stood at 92.7% with an average remaining term (including current portion) of 6.0 years, compared to 82.3% and 6.3 years respectively at the end of 2020.

At the end of 2020, long-term debt as a proportion of the total debt stood at 82.3% with an average remaining term (including current portion) of 6.3 years, compared to 91% and 8.0 years respectively at the end of 2019.

For further information, please refer to Debt.

#### 7.1.8 Liquidity position

As of December 31, 2022, including the cash position (cash and cash equivalents), as well as its EUR 1 billion committed revolving credit facility and the EUR 500 million undrawn portion of the credit facility entered into in October 2022, the Philips Group had access to available liquidity of EUR 2,704 million, compared with gross debt (including short and long-term) of EUR 8,201 million.

As of December 31, 2021, including the cash position (cash and cash equivalents), as well as its EUR 1 billion committed revolving credit facility, the Philips Group had access to available liquidity of EUR 3,370 million, compared with debt (including short and long-term) of EUR 6,980 million.

As of December 31, 2020, including the cash position (cash and cash equivalents), as well as its EUR 1 billion committed revolving credit facility, the Philips Group had access to available liquidity of EUR 4,243 million, compared with gross debt (including short and long-term) of EUR 6,934 million.

#### Philips Group Liquidity position in millions of EUR

Educate beautiful Hillingia of Col.	2020	2021 2022
Cash and cash equivalents	3,226	2,303 1,172
Listed equity investments at fair value <sup>13</sup>	17	67 32
Committed revolving credit facility	1,000	1,000 1,000
Credit facility		500
Liquidity	4,243	3,370 2,704
		Later transport of the contraction
Short-term debt	(1,229)	(506) (931)
Long-term debt	(5,705)	(6,473) (7,270)
Debt	(6,934)	(6,980) (8,201)
		Maria de la complète
Net available liquidity resources	{2,691}	(3,609) (5,497)

<sup>1)</sup> Philips holds listed equity investments at fair value (level 1) in common shares of companies in various industries. Refer to Other financial assets and Fair value of financial assets and liabilities.

Phillips has a EUR 1 billion committed revolving credit facility which was signed in April 2017 and refinanced in March 2022, which will expire in March 2027. The facility can be used for general group purposes, such as a backstop of its Commercial Paper Program. In addition, Phillips entered into a EUR 1 billion credit facility in October 2022 which can be used for general corporate purposes, of which EUR 500 million is undrawn by year-end 2022.

Philips' Commercial Paper Program amounts to USD 2.5 billion, under which commercial paper can be issued up to 364 days in tenor, both in the US and in Europe, in any major freely convertible currency. As of December 31, 2022, Philips had no commercial paper outstanding, During the year 2020, Philips established a Euro Medium Term Note (EMTN) program which facilitates the issuance of notes for a total amount of up to EUR 10.0 billion. In 2022 Philips issued three new tranches under the program for a total of EUR 2 billion, while also early redeeming its outstanding 2023 and 2024 Notes and completing a tender offer on the outstanding 2025 and 2026 Notes.

In terms of liquidity, the company has access to various sources. The company's liquidity risk management procedures have not changed significantly during 2022. The access to existing lines of credit remains intact. These lines of credit, along with other financial risks to which Philips is exposed, are disclosed in Details of treasury and other financial risks. Further, with respect to the Respironics field action, please refer to Contingencies. The management continues to monitor the risks associated with such potential claims and its impact on liquidity position, if any.

Philips' existing long-term debt is rated A- (with stable outlook) by Fitch, Baa1 (with negative outlook) by Moody's, and BBB+ (with negative outlook) by Standard & Poor's, As part of our capital allocation policy, our net debt') position is managed with the intention of retaining our strong investment grade credit rating. Ratings are subject to change at any time and there is no assurance that Philips will be able to achieve this goal. Philips' aim when managing the net debt') position is dividend stability and a pay-out ratio of 40% to 50% of adjusted income from continuing operations attributable to shareholders'). Philips' outstanding long-term debt and credit facilities on on contain financial covenants. Adverse changes in the company's ratings will not trigger automatic withdrawal of committed credit facilities or any acceleration in the outstanding long-term debt (provided that the USD-denominated bonds issued by Philips in March 2008 and 2012 contain a 'Change of Control Triggering Event' and the EUR-denominated bonds contain a 'Change of Control Put Event'). A description of Philips' credit facilities can be found in Debt.

#### Phillips Group Credit rating summary

and the state of t			
	long-term	short-term	outlook
Fitch	A-		Stable
Moody's	Baa 1	P-2	Negative
Standard & Poor's	B88+	A-2	Negative

Philips pools cash from subsidiaries to the extent legally and economically feasible. Cash not pooled remains available for local operational needs or general purposes. The company faces cross-border foreign exchange controls and/or other legal restrictions in a few countries, which could limit its ability to make these balances available on short notice for general use by the group.

Philips believes its current liquidity and direct access to capital markets is sufficient to meet its present financing needs.

9 Non-IFRS financial measure. For the definition and reconciliation of the most directly comparable IFRS measure, refer to Reconciliation of non-IFRS information.

### 7.1.9 Shareholders' equity

In 2022, shareholders' equity decreased by EUR 1,189 million to EUR 13,249 million at year-end. The decrease was mainly due to net loss of EUR 1,608 million, dividend distributed (EUR 412 million), and settlements of earlier concluded forward contracts (EUR 140 million). This was partly offset by currency translation gains of EUR 749 million, primarily due to the appreciation of the US dollar against the euro in 2022.

In 2021, shareholders' equity increased by EUR 2,568 million to EUR 14,438 million at year-end. The increase was mainly due to net income of EUR 3,323 million and currency translation gains of EUR 1,117 million, primarily due to the appreciation of the US dollar against the euro in 2021. This was partly offset by the dividend distributed (EUR 482 million), settlements of earlier concluded forward contracts (EUR 869 million) and the share repurchases made in the open market (EUR 758 million).

In 2020, shareholders' equity decreased by EUR 727 million to EUR 11,870 million at year-end. The increase in the net income of EUR 1,195 million, as well as the impact of the accounting for share-based compensation plans, including the effect of related hedging transactions through share call options (in aggregate EUR 112 million), increased shareholder's equity. This was largely offset by currency translation losses of EUR 1,037 million, primarily due to the depreciation of the US dollar against the euro in 2020, the purchase of forward contracts for the completion of the share buyback program (EUR 739 million), settlements of earlier concluded forward contracts (EUR 126 million) and the share repurchases made in the open market (EUR 130 million).

#### Share capital structure

The number of issued common shares of Royal Philips as of December 31, 2022 was 889,315,082, At year-end 2022, the company held 7.8 million shares in treasury, Of these shares, 5.7 million shares were held to cover obligations under long-term incentive plans and 2.2 million shares were held for capital reduction purposes. In 2016, Philips purchased call options on its own shares to hedge options granted to employees up to 2013, and as of December 31, 2022, Philips' outstanding options related to 26 thousand shares. In 2022 (and earlier years), the company entered into several forward contracts to acquire its own shares, and as of December 31, 2022, the outstanding forward contracts related to 24,531,609 shares. See below for more information on the shares that were acquired in the course of 2022. Philips issued 14,174,568 shares in June 2022 in order to distribute the 2021 dividend. The company cancelled 8.8 million shares in June 2022.

The number of Issued common shares of Royal Philips as of December 31, 2021 was 883,898,969, At year-end 2021, the company held 13,7 million shares in treasury. Of these shares, 5.7 million shares were held to cover obligations under long-term incentive plans, and 8.0 million shares were held for share capital reduction purposes. In 2016, Philips purchased call options on its own shares to hedge options granted to employees up to 2013, and as of December 31, 2021, Philips' outstanding options related to 0.4 million shares. In 2021 (and earlier years), the company entered into several forward contracts to acquire its own shares, and as of December 31, 2021, the outstanding forward contracts related to 25.071.218 shares. See below for more information on the shares that were acquired in the course of 2021. Phillips issued 6.345.968 shares in June 2021 (In order to distribute the 2020 dividend). The company cancelled 33.5 million shares in December 2021.

The number of issued common shares of Royal Philips as of December 31, 2020 was 911,053,001, At year-end 2020, the company held 5.9 million shares in treasury, All of these shares were held in treasury to cover obligations under long-term incentive plans. In 2016, Philips purchased call options on its own shares to hedge options granted to employees up to 2013, and as of December 31, 2020, Philips' outstanding options related to 0.9 million shares. In 2020 (and earlier years), the company entered into several forward contracts to acquire its own shares, and as of December 31, 2020, the outstanding forward contracts related to 27 million shares. See below for more information on the shares that were acquired in the course of 2020. Philips issued 48,757 shares in May 2020 (in order to pay out the gross Annual Incentive over 2019 to the members of the Board of Management) and issued 18 million shares in July 2020 (in order to distribute the 2019 dividend). The company cancelled 3.8 million shares in June 2020.

Share repurchase methods for long-term incentive plans and capital reduction purposes

Historically, Philips uses different methods to repurchase shares in its own capital: (i) share buyback repurchases in the open market via an intermediary; (ii) repurchase of shares yia forward contracts for future delivery of shares; and (iii) the unwinding of call options on own shares. During 2022, Philips used methods (i) to repurchase shares for capital reduction purposes and methods (ii) and (iii) to repurchase shares for share-based compensation plans.

The open market transactions via an intermediary allow for buybacks during both open and closed periods.

For more information on share repurchase transactions entered into 2022, 2021, and 2020, please refer to Group Financial Statements Note 18 Equity, Forward share repurchase plans / contracts

#### Philips Group

t of share acquisitions and cancellations on share count in thousands of shares as of December 31

.,	2018	2019	2020	2021 - 2022
Shares Issued	926,196	896,734	911,053	883,899 889,315
Shares in treasury	12,011	5,760	5,925	13,717 7,835
Shares outstanding	914,184	890,974	905,128	870,182 881,481
Shares acquired	31,994	40,390	8,670	45,486 5,081
Shates cancelled	24,247	38,541	3,810	33,500 8,758

#### Philips Group

Total number of shares requirehased in thousands of shares unless otherwise stated

	share repurchases related to shares acquired for capital reduction	average price paid per share in EUR		average price paid per share in EUR	total number of		total number of shares purchased as part of publicly announced plans or programs 4 3) of	approximate value of shares that may yet be purchased under the plans or programs in thousands of EUR
January 2022	769	31.52	149	29,36	918	31,17	769	933,871
February 2022	200 (100 m) 1 1 1 1 1 1 1 1 1 1 1 1 1 1 1 1 1 1		240	29.48	240	29.48		933,871
March 2022					,	12 11 12 12 12 12 12 12 12 12 12 12 12 1	4	933,871
April 2022	1-2-1							933,871
May 2022								933,871
June 2022								997,072
July 2022	24. · · · · · · · · · · · · · · · · · · ·							997,072
August 2022	1413-14			20.18	3	20.18		997,072
September 2022	5. 2	)::===::::::::::::::::::::::::::::::::						997,072
October 2022	Annual Control of the	Ar === 1	1,750	32,30	1,750	32,30	1,750	941,676
November 2022	2,170	38.41			2,170	38.41	2,170	858,343
December 2022								858,343
Total	7. 2,938		2,142		5,081	34,56	4,688	
of which 9.	**************************************							
purchosed in the open market	769		***************************************		769		769	
ocquired through exercise of call options/settlement of forward contracts	2,170		2,142		4,312		3,920	
To be acquired through settlement of forward contracts after December 31, 2022								858,343

<sup>1)</sup> All shares were purchased through publicly announced plans or programs, other than approximately 392,000 shares repurchased through the unwinding of call options on own shares.

## 7.1.10 Cash obligations

### Contractual cash obligations

The following table presents a summary of the Group's fixed contractual cash obligations and commitments as of December 31, 2022. These amounts are an estimate of future payments, which could change as a result of various factors such as a change in interest rates, foreign exchange, contractual provisions, as well as changes in our business strategy and needs. Therefore, the actual payments made in future periods may differ from those presented in the following table:

<sup>&</sup>quot;All shares were purchased through publicly announced plans or programs, other than approximately 392,000 shares repurchased through the unwinding of call options on own shares.

"First, on January 29, 2020, Philips announced that it would repurchase up to 16 million shares to cover cretain of its obligations arising from its long-term incentive and employee stock purchase plans. Under this program, philips antered into three forward contracts to acquire 5 million shares for an amount of EUR 174 million with settlement dates varying between October 2021 and November 2022, On October 26, 2022, the original settlement date of two share tranches entored into under this program (in total 1.75 million shares) has been extended from November 23, 2022, to November 2023, and 2024, respectively. Second, on May 19, 2021, Philips announced that it will repurchase up to 2 million shares to cover certain of its obligations arising from its long-term incentive and employee stock purchase plans. Under this program, Philips entered into one forward contract for an amount of EUR 90 million to acquire 2 million shares with settlement dates in October and November 2023. Third, on July 26, 2022, Philips announced a share buyback program for share cancellation purposes for an amount of EUR 90 million to acquire 2 million shares with settlement dates in October and November 2023. Third, on July 26, 2022, Philips announced as have evidence and announced program for share cancellation purposes for an amount of EUR 91 million to acquire 1.95 million shares with settlement dates in October and november 2024 program for shares with settlement dates in 1922, 2023 and 2024. Philips sentence into these forwards contracts for an amount of EUR 8 million shares with settlement dates in November 2024 for program for share such as a first program, Philips announced that R will reputches up to 3.2 million shares with settlement dates in November 2024 for program for for the program for program for the program for the formation of the program for

<sup>&</sup>lt;sup>3)</sup> Philips cancelled 8,8 million shares on June 30, 2022.

<sup>1</sup> in 2022, Philips dick not determine to terminate any publicly announced plans or programs prior to expiration, or determine that it intends not to make any further purchases under any publicly announced plans or programs. It is noted that Philips entered into several forward share repurchase contracts to cover certain of its obligations arising from its share-based remuneration, as announced on January 29, 2020. Please refer to Equity for more

<sup>5]</sup> As described above, Philips acquired shares via three different methods: (i) share buyback repurchases in the open market via an intermediary, (ii) repurchase of shares via forward contracts for future delivery of shares, (iii) the unwinding of call options on own shares.

#### Philips Group

Contractual cash obligations 1) 2) in millions of EUR

psyments due by period
total less than 1 year 1-3 years 3-5 years after 5 years
Long term debt 1,760 1,809 3,757
Short-tern debt 89 B5
Interest on debt 1,683 159 004 264 956
Derivative liabilities 210 208 2
Purchase obligations 9. 782 336 412 21 12
Tipde and other payables 1,968 1,968
Contractual cash obligations 12,901 3,603 2,478 2,094 4,725

<sup>1)</sup> Amounts in this table are undiscounted

Included in debt are remaining forward contracts of EUR 648 million related to the EUR 1.5 billion share buyback program announced in July 2021 and EUR 211 million relating to the repurchase of shares to cover long-term incentive and employee stock purchase plans. In 2022, Phillips entered into a total amount of EUR 63 million of forward contracts relating to the repurchase of up to 3.2 million shares to cover long-term incentive and employee stock purchase plans. In addition, in 2022 there were maturities of a total of EUR 83 million of forward contracts related to the EUR 1.5 billion shares buyback program announced in July 2021, as well as maturities of a total of EUR 57 million of forward contracts to repurchase shares to cover long-term incentive and employee stock purchase plans. Philips intends to cancel all of the shares acquired under the share buyback program, as the program was initiated for capital reduction purposes.

Philips offers voluntary supply chain finance programs with third parties, which provide participating suppliers with the opportunity to factor their trade receivables at the sole discretion of both the suppliers and the third parties. Philips continues to recognize these liabilities as trade payables and settles them accordingly on the invoice maturity date based on the terms and conditions of these arrangements. As of December 31, 2022, approximately EUR 151 million (2021: EUR 139 million) of the Philips accounts payable were transferred under these arrangements.

#### Other cash commitments

The company and its subsidiaries sponsor post-employment benefit plans in many countries in accordance with legal requirements, customs and the local situation in the countries involved. For a discussion of the plans and expected cash outflows, please refer to Post-employment benefits.

The company had EUR 140 million restructuring-related provisions by the end of 2022, of which EUR 134 million is expected to result in cash outflows in 2022. Refer to Provisions for details of restructuring provisions.

Philips has contracts with investment funds where it committed itself to make, under certain conditions, capital contributions to these funds of an aggregated remaining amount of EUR 127 million (2021: EUR 116 million). Capital contributions already made to these investment funds are recorded as non-current financial assets.

Please refer to Dividend for information on the proposed dividend distribution.

Please refer to Equity for information on other Long-term incentive and employee stock purchase plans.

#### Guarantees

Philips' policy is to provide guarantees and other letters of support only in writing. Philips does not provide other forms of support. The total fair value of guarantees recognized on the balance sheet amounts to EUR nil million for both 2021 and 2022. Remaining off-balance-sheet business-related guarantees on behalf of third parties and associates amount to EUR 2 million as of December 31, 2022 (December 31, 2021; EUR 2 million).

### 7.1.11 Dividend

### Dividend policy

Philips' dividend policy is aimed at dividend stability and a pay-out ratio of 40% to 50% of adjusted income from continuing operations attributable to shareholders').

### Proposed distribution

A proposal will be submitted to the Annual General Meeting of Shareholders, to be held on May 9, 2023, to declare a distribution of EUR 0.85 per common share, in common shares, against retained earnings.

If the above dividend proposal is adopted, the shares will be traded ex-dividend as of May 11, 2023 at the New York Stock Exchange and Euronext Amsterdam. In compliance with the listing requirements of the New York Stock Exchange and Euronext Amsterdam, the dividend record date will be May 12, 2023.

The number of share dividend rights entitled to one new common shares will be determined based on the volume-weighted average price of all traded common shares of Koninklijke Philips N.V. at Euronext Amsterdam on May 11, 12 and 15, 2023. The company will calculate the number of share dividend rights entitled to one new common share (the ratio), such that the gross dividend in shares will be approximately equal to EUR 0.85. The ratio and the number of shares to be issued will be announced on May 17, 2023. Distribution of the dividend (up to EUR 751 million) and delivery of new common shares, with settlement of any fractions in cash, will take place from May 18, 2023.

	ex-dividend date	record date	distribution from
Euronext Amsterdam	May 11, 2023	May 12, 2023	May 18, 2023
New York Stock Exchange	May 11, 2023	May 12, 2023	May 18, 2023

Further details will be given in the agenda for the 2023 Annual General Meeting of Shareholders. The proposed distribution and all dates mentioned remain provisional until then.

Dividend in shares distributed out of retained earnings is subject to 15% dividend withholding tax, but only in respect of the par value of the shares (EUR 0.20 per share). Shareholders are advised to consult their tax advisor on the applicable situation with respect to taxes on the dividend received.

In June 2022, Philips settled a dividend of EUR 0.85 per common share, representing a total value of EUR 741 million (including costs). Shareholders could elect for a cash dividend or a share dividend. Approximately 45% of the shareholders elected for a share dividend, resulting in the issuance of 14,174,568 new common shares, leading to a 1.6% dilution. For more information refer to Shareholders' equity. The settlement of the cash dividend involved an amount of EUR 411 million (including costs).

### Dividends and distributions per common share

The following table sets forth in euros the gross dividends on the common shares in the fiscal years indicated (from prior-year profit distribution) and such amounts as converted into US dollars and paid to holders of shares of the New York Registry:

<sup>&</sup>lt;sup>2)</sup> This table excludes post-employment benefit plan contribution commitments and income tax liabilities in respect of tax risks because it is not possible to make a reasonably reliable estimate of the actual period of cash settlement.

<sup>3)</sup> Purchase obligations are agreements to purchase goods or services that are enforceable and legally binding for the Group. They specify all significant terms, including fixed or minimum quantities to be purchased, fixed, minimum or variable price provisions and the approximate timing of the transaction. They do not include open purchase orders or other commitments which do not specify all significant terms.

Gross dividends on the common shares

	2018 1]	2019 1)	2020 2)	2021 1) 2022 2)
in EUR	0,80	0.85	0.85	0.85 0.85
In USD	0.94	0.96	0.95	1.03 0.90

<sup>1)</sup> In cash or shares at the election of shareholder.

#### 7.1.12 Outlook

We remain cautious in light of the subdued economic outlook for the year, staffing and inflationary pressures facing our customers, geopolitical risks, supply and demand volatility, and uncertainties around ongoing consent decree negotiations, litigation and Department of Justice investigations. Nevertheless, we expect that, by prioritizing patient safety and quality, tightening our focus on innovation and strengthening our category leadership areas, while at the same time improving execution and taking a disciplined approach to capital, we will be able to progressively create value with sustainable impact.

1) Non-IFRS financial measure. For the definition and reconcilitation of the most directly comparable IFRS measure, refer to Reconcilitation of non-IFRS information.

#### 7.2 Taxation

#### Dutch taxation

The statements below are only a general summary of certain material Dutch tax consequences for holders of common shares that are non-residents of the Netherlands based on Dutch tax laws, presently in force, and the Tax Convention of December 18, 1992, as amended by the protocol that entered into force on December 28, 2004, between the United States of America and the Kingdom of the Netherlands (the US Tax Treaty) and are not to be read as extending by implication to matters not specifically referred to herein. As to individual tax consequences, investors in common shares should consult their own professional tax advisor.

With respect to a holder of common shares that is an individual who receives income or derives capital gains from common shares and this income received or capital gains derived are attributable to past, present or future employment activities of such holder, the income of which is taxable in the Netherlands, the Dutch tax position is not discussed in this summary.

#### Dividend withholding tax

In general, a distribution to shareholders by a company resident in the Netherlands (such as the company) is subject to a withholding tax imposed by the Netherlands at a rate of 15%, Share dividends paid out of the company's paid-in share premium recognized for Dutch tax purposes are not subject to the abovementioned withholding tax. Share dividends paid out of the company's retained earnings are subject to dividend withholding tax on the nominal value of the shares issued.

Relief at source is available to certain qualifying corporate holders of common shares if such common shares are attributable to a business carried out in the Netherlands. Relief at source is available for dividend distributions to certain qualifying corporate holders of common shares resident in EU/EEA member states, and to certain qualifying corporate holders of common shares resident in non-EU/EEA states with which the Netherlands has concluded a tax treaty that includes a dividend article, unless such holder holds the common shares of the company with the primary aim or one of the primary aims to avoid the levy of Dutch dividend withholding tax from another person and the shareholding is put in place without valid commercial reasons that reflect economic reality.

Upon request and under certain conditions, certain qualifying non-resident individual and corporate holders of common shares resident in EU/EEA member states or in a qualifying non-EU/EEA state may be eligible for a refund of Dutch dividend withholding tax to the extent that the withholding tax levied is higher than the personal and corporate income tax which would have been due if they were resident in the Netherlands. However, this refund is not applicable when, based on the US Tax Treaty, the Dutch dividend withholding tax can be fully credited in the United States by the US holder.

Pursuant to the provisions of the US Tax Treaty, a reduced rate may be applicable in respect of dividends paid by the company to a beneficial owner holding directly 10% or more of the voting power of the company, if such owner is a company resident in the United States (as defined in the US Tax Treaty) and entitled to the benefits of the US Tax Treaty.

Pursuant to Dutch anti-dividend stripping legislation, a holder of common shares who is the recipient of dividends will generally not be considered the beneficial owner of the dividends if (i) as a consequence of a combination of transactions, a person other than the recipient benefits, in full or in part, directly or indirectly, from the dividends; (ii) whereby such other person retains, directly or indirectly, an interest similar to that in the common shares on which the dividends were paid; and (iii) that other person is entitled to a credit, reduction or refund of dividend withholding tax that is less than that of the recipient.

Dividends paid to qualifying exempt US pension trusts and qualifying exempt US organizations are, under certain conditions, exempt from Dutch withholding tax under the US Tax Treaty. Qualifying exempt US pension trusts normally remain subject to withholding at the rate of 15% and are required to file for a refund of the tax withheld. Only if certain conditions are fulfilled, such pension trusts may be eligible for relief at source upon payment of the dividend. However, for qualifying exempt US organizations no relief at source upon payment of the dividend is currently available; such exempt US organizations should apply for a refund of the 15% withholding tax withheld. Further, under certain circumstances, certain exempt organizations (e.g. pension funds) may be eligible for a refund of Dutch withholding tax upon their request pursuant to Dutch tax. Under Dutch tax law (not yet entered into force), provided certain conditions are met, such (US) organizations may be eligible for relief at source upon request.

The company may, with respect to certain dividends received from qualifying non-Dutch subsidiaries, credit taxes withheld from those dividends against the Dutch withholding tax imposed on certain qualifying dividends that are redistributed by the company, up to a maximum of the lesser of:

- · 3% of the amount of qualifying dividends redistributed by the company; and
- 3% of the gross amount of certain qualifying dividends received by the company.

The reduction is applied to the Dutch dividend withholding tax that the company must pay to the Dutch tax authorities and not to the Dutch dividend withholding tax that the Company must withhold.

### Income and capital gains

Income and capital gains derived from the common shares by a non-resident individual or non-resident corporate shareholder are generally not subject to Dutch income or corporation tax, unless (i) such income and gains are attributable to a (deemed) permanent establishment or (deemed) permanent representative of the shareholder in the Netherlands; or (ii) the shareholder is entitled to a share in the profits of an enterprise or (in the case of a non-resident corporate shareholder only) a co-entitlement to the net worth of an enterprise that is effectively managed in the Netherlands (other than by way of securities) and to which enterprise the common shares are attributable; or (iii) such income and capital gains are derived from a direct, indirect or deemed substantial participation in the share capital of the company (such substantial participation not being a business asset), and, in the case of a non-resident corporate shareholder only, it is being held with the primary aim or one of the primary aims to avoid the levy of income tax from another person and is put in place without valid commercial reasons that reflect economic reality; or (iv) in the case of a non-resident corporate shareholder, such shareholder is a resident of Aruba, Curacao or Saint Martin with a permanent establishment or permanent representative in Bonaire, Eustatius or Saba to which the common shares are attributable and certain conditions are met; or (v) in the case of a non-resident individual, such individual derives income or capital gains from the common shares that are taxable as benefits from 'miscellaneous activities' in the Netherlands (resultaat uit overige werkzaamheden, as defined in the Dutch Income Tax Act 2001), which includes the performance of activities with respect to the common shares that exceed regular portfolio management.

<sup>2)</sup> In shares only

<sup>9</sup> Non-IFRS financial measure, For the definition and reconciliation of the most directly comparable IFRS measure, refer to Reconciliation of non-IFRS information.

In general, a holder of common shares has a substantial participation if he holds either directly or indirectly and either independently or jointly with his partner (as defined in the Dutch Income Tax Act 2001), the ownership of, or certain other rights over, at least 5% of the total issued share capital or total issued particular class of shares of the company or rights to acquire direct or indirect shares, whether or not already issued, that represent at any time 5% or more of the total issued capital (or the total issued particular class of shares) or the ownership of certain profit participating certificates that relate to 5% or more of the annual profit or to 5% or more of the liquidation proceeds. A shareholder will also have a substantial participation in the company if one or more of certain relatives of the shareholder hold a substantial participation in the company. A deemed substantial participation amongst others exists if (part of) a substantial participation has been disposed of, or is deemed to have been disposed of, on a nonrecognition basis.

#### Estate and gift taxes

No estate, inheritance or gift taxes are imposed by the Netherlands on the transfer or deemed transfer of common shares by way of gift by or on the death of a shareholder if, at the time of the death of the shareholder or the gift of the common shares (as the case may be), such shareholder is not a (deemed) resident of the Netherlands.

Inheritance or gift taxes (as the case may be) are due, however, if such shareholder:

- · has Dutch nationality and has been a resident of the Netherlands at any time during the ten years preceding the time of their death or gift; or
- does not have Dutch nationality but has been a resident of the Netherlands at any time during the twelve months preceding the time of the gift (for Netherlands gift taxes only).

#### United States Federal Taxation

This section describes the material United States federal income tax consequences to a US holder (as defined below) of owning common shares. It applies only if the common shares are held as capital assets for United States federal income tax purposes. This discussion addresses only United States federal income taxation and does not discuss all of the tax consequences that may be relevant to a US holder in light of its individual circumstances, including foreign, state or local tax consequences, estate and gift tax consequences, and tax consequences arising under the Medicare contribution tax on net investment income or the alternative minimum tax. This section does not apply to a member of a special class of holders subject to special rules, including:

- a dealer in securities.
- · a trader in securities that elects to use a mark-to-market method of accounting for securities holdings,
- a tax-exempt organization.
- · a life insurance company,
- a person that actually or constructively owns 10% or more of the combined voting power of our voting stock or of the total value of our stock.
- a person that holds common shares as part of a straddle or a hedging or conversion transaction,
- · a person that purchases or sells common shares as part of a wash sale for tax purposes, or
- · a person whose functional currency is not the US dollar.

This section is based on the Internal Revenue Code of 1986, as amended, its legislative history, existing and proposed regulations, published rulings and court decisions, all as currently in effect, as well as on the US Tax Treaty. These authorities are subject to change, possibly on a retroactive basis.

If an entity or arrangement that is treated as a partnership for United States federal income tax purposes holds the common shares, the United States federal income tax treatment of a partner will generally depend on the status of the partner and the tax treatment of the partnership. A partner in a partnership holding the common shares should consult its tax advisor with regard to the United States federal income tax treatment of an investment in the common shares.

A US holder is defined as a beneficial owner of common shares that is, for United States federal income tax purposes::

- a citizen or resident of the United States,
- a domestic corporation,
- an estate whose income is subject to United States federal income tax regardless of its source, or
- a trust if a United States court can exercise primary supervision over the trust's administration and one or more United States persons are authorized to control all substantial decisions of the trust.

A US holder should consult its own tax advisor regarding the United States federal, state and local tax consequences of owning and disposing of common shares in its particular circumstances.

The tax treatment of common shares will depend in part on whether or not we are classified as a passive foreign investment company, or PFIC, for United States federal income tax purposes. Except as discussed below under "—PFIC Rules", this discussion assumes that we are not classified as a PFIC for United States federal income tax purposes.

### Taxation of Distributions

Under the United States federal income tax laws, the gross amount of any distribution paid in stock or cash out of our current or accumulated earnings and profits (as determined for United States federal income tax purposes), other than certain pro-rata distributions of our common shares, will be treated as a dividend that is subject to United States federal income taxation. For a non-corporate US holder, dividends paid that constitute qualified dividend income will be taxable at the preferential rates applicable to long-term capital gains, provided that the non-corporate US holder holds the common shares for more than 60 days during the 121-day period beginning 60 days before the ex-dividend date and provided it meets other holding period requirements. Dividends paid with respect to the common shares generally will be qualified dividen income provided that, in the year in which the dividend is received, the common shares are readily tradable on an established securities market in the United States. Our common shares are listed on the New York Stock Exchange and we therefore expect that dividends will be qualified dividend income. A US holder must include any Dutch tax withheld from the dividend payment in this gross amount even though it does not in fact receive it. The dividend is taxable to a US holder when it receives the dividend, actually or constructively. The dividend will not be eligible for the dividends received deduction generally allowed to United States corporations in respect of dividends received from other United States corporations. For dividend payments made in euro, the amount of the dividend distribution that a US holder must include in its income will be the US dollar value of the euro payments made, determined at the spot euro/US dollar rate on the date the dividend is distributed, regardless of whether the payment is in fact converted into US dollars. Generally, any gain or loss resulting from currency exchange fluctuations during the period from the date the dividend is distributed to the date a US holder converts the payment into US dollars will be treated as ordinary income or loss and will not be eligible for the special tax rate applicable to qualified dividend income. The gain or loss generally will be income or loss from sources within the United States for foreign tax credit limitation purposes. Distributions in excess of current and accumulated earnings and profits, as determined for United States federal income tax purposes, will be treated as a non-taxable return of capital to the extent of a US holder's basis in the common shares and thereafter as capital gain. However, we do not expect to calculate earnings and profits in accordance with United States federal income tax principles. Accordingly, US holders should expect to generally treat distributions we make as dividends.

Subject to certain limitations (including, but not limited to, those described in this paragraph), the Dutch tax withheld in accordance with the US Tax Treaty and paid over to the Netherlands will be creditable or deductible against a US holder's United States federal income tax liability. However, under recently finalized Treasury regulations, it is possible that the Dutch withholding tax may not be creditable unless a US holder is eligible for and elect to apply the benefits of the US Tax Treaty. Even in such case, the Dutch withholding tax may not be creditable or deductible to the extent that we reduce (as described above under "Dutch taxation - Dividend withholding tax") the amount of withholding tax paid over to the Netherlands by crediting taxes withheld from certain dividends received by us. In addition, special rules apply in determining the foreign tax credit limitation with respect to dividends that are subject to the preferential tax rates. To the extent reduction or refund of the tax withheld is available under Dutch law, or under the US Tax Treaty, the amount of tax withheld that could have been reduced or that is refundable will not be eligible for credit against United States federal income tax liability. Dividends will generally be income from sources outside the United States, and will generally be "passive" income for purposes of computing the foreign tax credit allowable to the holder. In addition, to the extent an amount of Dutch tax withheld is contingent on the availability of a credit against the amount of income tax liability.

#### Taxation of Capital Gains

A US holder that sells or otherwise disposes of its common shares will recognize capital gain or loss for United States federal income tax purposes equal to the difference between the US dollar value of the amount that it realizes and its tax basis, determined in US dollars, in its common shares. Capital gain of a non-corporate US holder is generally taxed at preferential rates where the property is held more than one year. The gain or loss will generally be income or loss from sources within the United States for foreign tax credit limitation purposes.

### Passive Foreign Investment Company Rules

We believe that the common shares should currently not be treated as stock of a PFIC for United States federal income tax purposes, and we do not expect to become a PFIC in the foreseeable future. However, this conclusion is a factual determination that is made annually and thus may be subject to change. It is therefore possible that we could become a PFIC in a future taxable year. If we are treated as a PFIC, gain realized on the sale or other disposition of the common shares would in general not be treated as capital gain. Instead, unless a US holder elects to be taxed annually on a mark-to-market basis with respect to the common shares, a US holder would generally be treated as if it had realized such gain and certain "excess distributions" ratably over the holding period for the common shares and would be taxed at the highest tax rate in effect for each such year to which the gain was allocated, in addition to which an interest charge in respect of the tax attributable to each such year would apply. Any dividends received by a US holder will not be eligible for the special tax rates applicable to qualified dividend income if we are treated as a PFIC with respect to such US holder either in the taxable year of the distribution or the preceding taxable year, but instead will be taxable at rates applicable to ordinary income and subject to the excess distribution regime described above.

# 8 Environmental, Social and Governance

Environmental, Social & Governance (ESG) are three key dimensions within which a company's approach to doing business responsibly and sustainably, and its overall societal impact, are defined. They give expression to an increasingly widely held view – that companies that hold themselves accountable to their stakeholders and increase transparency will be more viable, and valuable, in the long term.

Philips is a purpose-driven company aiming to improve the health and well-being of 2.5 billion people annually by 2030. We believe that private-sector companies like ours have a vital role to play in collaborating with other partners across our supply chain, and with private and public organizations in society, to address the major challenges the world is facing.

Taking a multi-stakeholder approach, we draw inspiration from the societal impact we can have through our products and solutions, and through how we operate in the world. Our company is very conscious of our responsibility and our contribution to society and the environment. We are also witnessing growing interest in ESG on the part of our customers, who are increasingly turning to technology companies for support in addressing their sustainability objectives and are including ESG-related considerations in their procurement policies and criteria.

We aim to be a front-runner in the area of ESG and have been recognized as leading the way in, for example, sustainability, corporate governance practices and tax transparency.

Our reporting is aligned with the comprehensive and integrated Environmental, Social & Governance (ESG) commitments we have adopted for the period 2020-2025.

We have excluded the data from Domestic Appliances from the ESG information wherever possible, in a limited number of cases, for example for road logistics emissions, we have used proxies. If Domestic Appliances information was not available for past years, and could therefore not be excluded, we have indicated this in the respective section. The Employee Engagement Index (EEI) and General Business Principles (GBP) results have not been restated.

#### 8.1 ESG reporting framework

Building on our extensive experience of environmental and social impact measurement and of providing transparency on governance, Philips has taken an active role – in collaboration with, in particular, the International Financial Reporting Standards (IFRS) Foundation, the World Economic Forum (WEF) and the European Union – to help drive the evolution towards a standard ESG reporting framework.

In 2007, Philips signed up to the United Nations Global Compact, to advance ten universal principles in the areas of human rights, labor, the environment and anti-corruption. In 2017, at the WEF Annual Meeting in Davos, we signed the Compact for Responsive and Responsible Leadership – an initiative (initiated by WEF and Philips) to promote and align the long-term sustainability of corporations and the long-term goals of society, with an inclusive approach for all stakeholders. The WEF secured a commitment from over 140 CEOs to align their corporate values and strategies with the United Nations' Sustainable Development Goals (SDGs).

In 2020, the WEF's International Business Council (IBC) published its core set of Stakeholder Capitalism Metrics and disciosures. These can be used by companies to align their mainstream reporting on performance against environmental, social and governance (ESG) indicators and track their contributions towards the SDGs on a consistent basis. Thus far, 135 companies reported in line with this framework. Based where possible on existing standards, the full set is comprised as follows:

- Core metrics: A set of 21 more-established or critically important metrics and disclosures that focus primarily on activities within an organization's own boundaries.
- Expanded metrics: A set of 34 metrics and disclosures that tend to be less well-established in existing practice and have a wider value chain scope or convey impact in a more sophisticated or tangible way, e.g. in monetary terms.

The recommended metrics are organized under four pillars that are aligned with the SDGs and principal ESG domains: Principles of Governance, Planet, People and Prosperity. There is no intention to replace industry- or company-specific metrics (like our Lives Improved metric). Companies are encouraged to report against as many of the core and expanded metrics as they find material and appropriate, on the basis of 'disclose or explain'.

In section 5.6 of this Annual Report, we show how Philips performed in 2022 on the above-mentioned 21 Core metrics, mapped to the three dimensions of our ESG commitments, as well as a number of additional Philips-specific metrics that we consider fundamental to the strategy and operation of our business.

Phillips is also contributing to the IFRS Foundation's endeavors to drive standardization of non-financial reporting as well as the development of sustainability standards by the European Union by EFRAG.

## EU taxonomy framework

The aim of the European Taxonomy Regulation (EU 2020/852), including the delegated acts adopted thereunder, is to provide companies, investors and policymakers with appropriate criteria for determining which economic activities can be considered environmentally sustainable, and it requires companies to report on how and to what extent their activities are associated with such 'taxonomy-eligible activities'. The Taxonomy Regulation is relatively new and there are after the first year of reporting (2021) still significant uncertainties around its phased implementation. It is expected, however, that the EU Taxonomy will develop into a comprehensive and detailed framework over the coming years.

The Taxonomy Regulation provides certain conditions for taxonomy alignment. Among others, the relevant activity must substantially contribute to one or more of the following six environmental objectives (while not significantly harming any of the others):

- 1. Climate change mitigation
- 2. Climate change adaptation
- 3. The sustainable use and protection of water and marine resources
- 4. The transition to a circular economy
- 5. Pollution prevention and control
- ${\bf 6}.$  The protection and restoration of biodiversity and ecosystems

The delegated acts adopted under the Taxonomy Regulation will provide technical screening criteria which must also be met to constitute taxonomy alignment. On the date of this Annual Report 2022, only one relevant delegated act has been adopted, concerning activities significantly contributing to climate change mitigation and adaptation.

The taxonomy framework provisions effective on the date of this Annual Report 2022 require Philips to disclose the proportion of its taxonomy-efigible activities (described in any delegated act adopted to date) and non-eligible economic activities in its total turnover, capital and operational expenditure, as well as certain qualitative information. We used the delegated act ((EU) 2021/2139) to identify activities that are eligible. However, none of our revenue-generating activities were included as this delegated act only applies to sectors with very high CO<sub>2</sub> emissions. As a result, Philips' core activities are not within the scope of this delegated act and consequently none of Philips' revenues were eligible under this delegated act during 2022 (0%). All revenues were non-eligible (100%). We used delegated act (EU) 2021/2178 for the definition and calculation of the taxonomy-eligible percentages. Revenue is calculated based on 'Sales' as per Consolidated statements of income, Philips expects to be eligible and report its taxonomy-eligible

revenues under additional environmental objectives as further delegated acts with applicable technical screening criteria are adopted.

#### Philips Grou

tion of turnover from products or services associated with Taxonomy aligned economic activities 2022 in millions of EUR unless otherwise stated

Economic activities	Absolute Turnover	Proportion of turnover
A. ELIGIBLE ACTIVITIES		
Turnover of eligible Texonomy-aligned activities (A.1)	0	0%
Turnover of eligible not Taxonomy-aligned activities (A.2)	0	0%
Total (A.1 + A.2)	0	0%
B. Taxonomy-non-eligible activities		
Turnover of Taxonomy-non-eligible activities (B)	17,827	100%
Total (A + B)	17,827	100%

Some other (enabling) Philips activities are included in the delegated act ((EU) 2021/2139) and are eligible for capital expenditures for the objective of climate change mitigation and climate change adaptation. We therefore screened (EU) 2021/2139, assessed our capital expenditure and identified relevant activities mainly related to our real estate portfolio. For these activities, capital expenditures are determined based on the 2022 additions to property, plant and equipment, intangible assets, and additions to right-of-use assets, excluding any re-assessments (refer to Property, plant and equipment and Intangible assets excluding goodwill).

Reportable taxonomy-eligible capital expenditures in 2022 amounted to EUR 8 million, or 1% of total capital expenditure (non-eligible capital expenditures 99%), and mainly related to energy efficiency improvement measures in our buildings (installation, maintenance and repair of energy efficiency equipment), such as energy efficient heating, ventilation, and air conditioning (HVAC) in various locations around the world. Next, we invested in onsite renewable electricity generation (installation, maintenance and repair of renewable energy technologies) by installing PV panels in one of our factories in Asia.

We assessed compliance with the criteria set out in Article 3 of Regulation (EU) 2020/852 and the associated technical screening criteria on a project basis.

#### Didition Com-

Proportion of CapEx from products or services associated with Taxonomy aligned economic activities 2022 in EUR unless otherwise stated

			Sı	bstantě	al contr	ibution	criteria				DNSH c o Signifi		urm')					
Economic activities	Absolute CapEx	Proportion of CapEx	Climate change mitigation	Climate change adaption	Water and marine resources	Circular economy	Pollution	Biodiversity and ecosystems	Clímate change mitigation	Climate change adaption	Water and marine resources	Circular economy	Pollution	Biodiversity and ecosystems	l Ainimum safeguards	Гахопотну-aligned proportion of СарЕх 2022	axonomy-aligned proportion of apEx 2021	ategory (enabling activity or ransitional activity)
		%	%	%	%	%	%	%	Y/N	Y/N	Y/N	Υ/N	Y/N	Y/N	Y/N	%	%	E/T
A. ELIGIBLE ACTIVITIES A.1 Eligible Taxonomy-afigned activities																		
4.16 installation and operation of electric heat pumps	234,000		100															
AND THE RESERVE OF THE PROPERTY OF THE PROPERT			100	u						Y	r	Y	<u>'</u>	Y	r		NA	
7,2 Renovation of existing buildings	121,000	0	100		0	0	D	0		Ү	Υ	Υ		., Y	Y ,.	0	NA	т
7.3 Installation, maintenance and repair of energy efficient equipment	7,720,000	1	100	0		0	0	0		Υ	γ	γ	Y	Y	Y	1	NA	E
7.4 Installation, maintenance and repair of charging stations for electric vehicles	61,000	0	100	0	0	0	0	o		Y	Υ	Υ	Y	Y	Y	0	NA	E
7.6 Installation, maintenance and repuls of renewable energy technologies	240,000	0	100	0	0	0	0	0		Y	Υ	Υ	Υ	Y	Υ	D	NA	E
CapEx of eligible Taxonomy-aligned activities (A.1)	8,376,000																	
A.2. Eligible not Taxonomy aligned activities																		
No eligible not Taxonomy aligned activities identified						· · · · · · ·												
CapEx of eligible not Taxonomy-aligned activities (A.2)	D						.,		· · · · · · · · · · · · · · · · · · ·		/************/	,,						
Total (A.1 + A.2)	8,376,000	1	100	O	0	o	Ď	0		γ	γ	Y	Υ	Υ	Y	100	NA.	E
B. Taxonomy-non-eligible activities											.,							
CapEx of Taxonomy-non-eligible activities (B)	591,600,000	99	·····													· · · · · · · · · · · · · · · · · · ·		
Total (A+B)	600,000,000	100					*** *								•			

Similar to capital expenditures, we screened (EU) 2021/2139, assessed for relevant operational expenditures activities and have not identified any eligible operational expenditure. Total operational expenditures are determined based on the 2022 non-capitalized costs that relate to research and development, building renovation, short-term lease, maintenance and repair, and any other direct expenditures relating to day-to day servicing of property, plant and equipment.

In 2022, we did not record reportable taxonomy-eligible operational expenditures (0%), as, for example, the sourcing of renewable energy was not included in the Taxonomy. Non-eligible operational expenditures were 100%.

### Philips Group

Proportion of OpEx from products or services associated with Taxonomy aligned economic activities 2022 in millions of EUR unless otherwise stated

Economic activities	Absolute OpEx	Proportion of OpEx
A, ELIGIBLE ACTIVITIES		
OpEx of eligible Taxonomy-aligned activities (A.1)	0	0%
OpEx of eligible not Taxonomy-aligned activities (A.2)	0	09/
otal (A.1 + A.2)	0	0%
. Taxonomy-non-eligible activities	Remote Palate Park 1985 of manifest to the control of the control	
OPEx of Taxonomy-non-aligible activities (B)	2,276	100%
fotal (A + B)	2,276	100%

We followed the same accounting principles as in our financial statements.

We will continue to monitor legislative developments and adapt our disclosures where needed,

### 8.2 Philips' ESG commitments

In September 2020, Philips reinforced its commitments as a purpose-driven company with the announcement of an enhanced and fully integrated approach to doing business responsibly and sustainably. Philips' framework comprises a comprehensive set of key commitments across all the Environmental, Social and Governance (ESG) dimensions that guide execution of the company's strategy, It includes ambitious targets and detailed plans of action.

As a leading health technology company today, our purpose is to improve people's health and well-being through meaningful innovation, positively impacting 2 billion lives per year by 2025. We aim to grow Philips responsibly and sustainably, and we therefore continuously set ourselves challenging environmental and social targets, and highest standards of governance. Acting responsibly towards the planet and society is part of our DNA. We believe that this is the best way for us to create superior, long-term value

for Philips' multiple stakeholders.

### Our key ESG commitments

#### Environmental

We act responsibly towards our planet in line with UN SDGs 12 and 13.

We will use 75% renewable energy in our operations by 2025.

While maintaining carbon neutrality in our operations, we will reduce CO<sub>2</sub> emissions in our entire value chain in line with a 1.5 °C global warming scenario (based on Science Based Targets). We will actively partner with our suppliers and our customers to achieve this.

We will generate 25% of our revenue from circular products and solutions, and offer a trade-in on all professional medical equipment so that we can take care of responsible repurposing by 2025.

We will embed circular practices at our sites and put zero waste to landfill by 2025.

All new product introductions will fulfill our EcoDesign requirements by 2025, with 'EcoHeroes' accounting for 25% of revenues.

We work with our suppliers to reduce the environmental footprint of our supply chain in line with a 1.5 °C global warming scenario (based on Science Based Targets).

We engage with our stakeholders and other companies to drive sustainability efforts addressing the United Nations Sustainable Development Goals.

#### Social

Our purpose is to improve people's health and wellbeing through meaningful innovation, in line with UN SDG 3. We act responsibly towards society and partner with our stakeholders

We aim to improve the health and well-being of 2 billion people per year by 2025, including 300 million people in underserved communities.

It is our strategy to lead with innovative solutions along the health continuum – helping our customers deliver on the Quadruple Aim (better health outcomes, a better experience for patients and staff, lower cost of care) and helping people take better care of their health.

We aim to be the best place to work for our employees, providing opportunities for learning and development, embracing diversity and inclusion, and assuring a safe and healthy work environment. We pay at least a living wage and aim for employee engagement above the high-performance norm.

Through our supplier development program we will improve the lives of 1,000,000 workers in our supply chain by 2025.

We actively engage with and support the communities in which we operate, e.g. through volunteering, internships, STEM (Science, Technology, Engineering, Mathematics) initiatives.

We contribute to the Philips Foundation, an independent foundation (*stichting*) organized under Dutch law, which aims to provide access to quality healthcare for disadvantaged communities.

We consider our tax payments as a contribution to the communities in which we operate, as part of our social value creation.

### Governance

We aim to deliver superior long-term value for our customers and shareholders, and we live up to the highest standards of ethics and governance in our culture and practices

 $Our \ management \ structure \ and \ governance \ combines \ responsible \ leadership \ and \ independent \ supervision.$ 

The Philips Business System is our integrated operating model. It defines how we work together to delight our customers and achieve our company goals, leveraging our global scale and capabilities.

We are committed to delivering the highest-quality products, services and solutions compliant with all applicable laws and standards.

Our remuneration policy is designed to encourage employees to deliver on our purpose and strategy and create stakeholder value, and to motivate and retain them. Our executive long-term incentive plan includes environmental and social commitments.

We ensure ethical behavior through our General Business Principles, with a strong compliance and reporting framework.

Our risk management is designed to provide reasonable assurance that strategic and operational objectives are met, legal requirements complied with, and the integrity of the company's reporting and related disclosures safeguarded.

We are transparent about our plans, activities, results and contributions to society (e.g. Country activity and Tax report), and engage with shareholders, customers, business partners, governments and regulators through a variety of platforms.

### 8.3 Environmental performance

In September 2020, we launched our ESG commitments, with ambitious targets to be achieved by the end of 2025. Besides our social impact, focusing on SDG 3, described in the Social performance section, we have an environmental impact through our global operations (including our supply chain), but even more so through our products and solutions. This is where we contribute to SDG 12 (Ensure sustainable consumption and production patterns) and SDG 13 (Take urgent action to combat climate change and its impacts).

### Environmental impact

Philips has been performing Life-Cycle Assessments (LCAs) since 1990. LCAs provide insight into the lifetime environmental impact of our products. They are used to steer our EcoDesign efforts by reducing the environmental impact during the lifetime of our products and to grow our Green/EcoDesigned/EcoHero and Circular Solutions portfolio. As a next step, for the sixth year, we have measured our environmental impact on society at large via a so-called Environmental Profit & Loss (EP&L) account, which includes the hidden environmental costs associated with our activities and products. It provides insights into the main environmental hotspots and innovation areas to reduce the environmental impact of our products and solutions.

The EP&L account is based on LCA methodology, in which the environmental impacts are expressed in monetary terms using conversion factors developed by CE Delft. These conversion factors are subject to further refinement and are expected to change over time. We used expert opinions and estimates for some parts of the calculations. The figures reported are Philips' best possible estimates. As we gain new insights and retrieve more and better data, we will enhance the methodology, use-cases and accuracy of results in the future. For more information and details we refer to our methodology document.

The definition of the use-case scenarios has a significant impact on the result, especially for consumer products, which have large sales volumes, long lifetimes and frequently high energy consumption.


The current EP&L account only includes the hidden environmental costs. It does not yet include the benefits to society that Philips generates by improving people's health and well-being through our products and solutions. We have a well-established methodology to calculate the number of lives we positively touch with our products and solutions. We aim to look into valuing these societal benefits in monetary terms in the future.

The Philips products subject to the Respironics recall were evaluated as part of the 2022 EP&L calculation. In accordance with the EP&L methodology, products replaced during the recall by new products with lifetime guarantees were included in the 2022 EP&L calculation for all life cycle stages. Refurbished products and repair kits were not included.

#### Results 2022

in 2022, Philips' environmental impact amounted to EUR 1.63 billion, compared to EUR 2.16 billion in 2021. This reduction was mainly driven by updated energy use cases for hair dryers (causing a reduction of around EUR 450 million) and a changed product mix (causing a EUR 250 million reduction), but was mitigated by the update to the Ecolovent 3.8 database (our Life Cycle Inventory database containing environmental impacts of products and services, causing around EUR 75 million increase) and further granulation of the data, including the application of country emission factors (causing around EUR 100 million increase). The most significant environmental impact, 63% of the total, is related to the usage of our products, which is due to electricity consumption. Human toxicity, particulate matter formation, and climate change are other important impacts. The environmental costs include the environmental impact of the full lifetime of the products that we put on the market in 2022, e.g. 10 years in the case of a MRI or 5 years of usage in the case of a Sonicare toothbrush. Products identified as rentals are the only exception, with an energy consumption of one year. As we expand our EcoDesign activities, with a target to have all our products EcoDesigned by 2025, we expect an environmental impact in the years to come.

Of the total 2022 impact, just EUR 128 million (7%) is directly caused by Philips' own operations, mainly driven by outbound logistics, followed by business travel. Compared to EUR 106 million in 2021, this is a 21% increase, mainly due to more granular data on our operations and updating the emission factors from Ecologent 3.4 to Ecologent 3.8, mitigating the downward trend in logistics emissions as presented in Sustainable Operations.



Our materials and components supply chain currently has an environmental impact of some EUR 421 million, which is 26% of our total environmental impact. The main contributors are the electronic components (including printed circuit boards), cables and metals used in our products. Through our Circular Economy and Supplier Sustainability programs we will continue to focus on reducing the environmental impact caused by the materials we source and apply in our products. We will also include the impact on biodiversity and ecosystem services in the future.

In order to deliver on our carbon neutrality commitment, we have set ambitious reduction targets. In 2018, we were the first health technology company to have its 2020-2040 targets (including the use-phase of our products) approved by the Science Based Targets initiative — a collaboration between CDP (formerly Carbon Disclosure Project), the United Nations Global Compact (UNGC), the World Resources Institute (WRI) and the World Wide Fund for Nature (WWF) aimed at driving ambitious corporate climate action. Approval confirms that Philips' long-term targets are in line with the level of decarbonization required to keep the global temperature increase below 2 °C. As a next step in our journey to reduce our environmental impact, and part of our ESG commitments launched in September 2020, we have committed to reduce our full value chain emissions in line with a 1.5 °C global warming scenario.

For more information on our efforts to reduce emissions in the supply chain, please refer to Supplier indicators.

For more information on our efforts to reduce emissions in the customer use-phase, please refer to Green/EcoDesigned Innovation and Green/EcoDesigned Revenues.

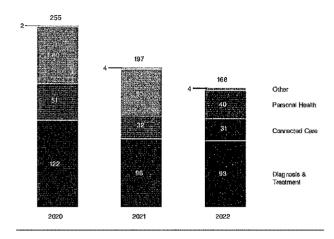
### 8.3.1 Green/EcoDesigned Innovation

Research from the Potsdam Institute for Climate Impact research shows that over 4% of global CO<sub>2</sub> emissions are caused by the Healthcare sector. We see a growing demand from our customers, including hospitals, to reduce their environmental impact and decarbonize healthcare. Our Green/EcoDesigned Innovation – the Research & Development spend related to the development of new generations of Green/EcoDesigned products and solutions and Green technologies, addressing SDG 12 (Ensure sustainable consumption and production patterns) – is focused on addressing that impact.

Sustainable innovation is the Research & Development spend related to the development of new generations of products and solutions that address the United Nations' Sustainable Development Goals 3 (Ensure healthy lives and promote weil-being for all at all ages) or 12.

In 2022, Philips invested EUR 168 million in Green/EcoDesigned Innovation, a reduction compared to 2021 due to the completion of a number of sizeable innovation projects in the course of 2022. We expect this spend to increase again in the years to come. In 2022, over EUR 1.8 billion was invested in Sustainable Innovation.

As the current EU Taxonomy delegated act only applies to sectors with highest CO<sub>2</sub> emissions, Philips' activities are not within the scope of this delegated act and consequently none of Philips' R&D investments were eligible under this taxonomy during 2022.



#### Diagnosis & Treatment businesses

Phillips develops innovative diagnosis and treatment solutions that support precision diagnosis and effective, minimally invasive interventions and therapy, while respecting the limits of natural resources. Investments in Green Innovation in 2022 amounted to EUR 93 million, comparable to EUR 96 million in 2021.

All Philips EcoDesign/Green Focal Areas are taken into account as we aim to reduce environmental impact over the total lifecycle. Energy efficiency is an area of focus, especially for our large imaging systems such as MRI. Through circular-ready design, Philips also pays particular attention to enabling the upgrading and reuse pathways, so our customers can benefit from enhancements in workflow, dose management and imaging quality and availability of re-used service parts with the equipment they already own. In addition, we are reducing the amount of hazardous substance and improving our packaging. We continued to actively partner with multiple leading care providers to investigate innovative ways to reduce the environmental impact of healthcare, for example by maximizing energy-efficient use of medical equipment (by for example introducing EcoModes) and optimizing lifecycle value. Philips aims to close the loop on all medical equipment that becomes available to us by the end of 2025. To achieve this target, we actively drive trade-ins in markets where de-install, trade-in and reverse logistics capabilities are in place, and build these capabilities in countries that do not yet have them.

#### Connected Care businesses

Philips' connected health IT solutions integrate, collect, combine and deliver quality data for actionable insights to help improve access to quality care, while respecting the limits of natural resources. It is our belief that well-designed e-health solutions can reduce the travel-related carbon footprint of healthcare, increase efficiency in hospitals, and improve access to care and outcomes. This has also become apparent during the COVID-19 crists, Green/EcoDesigned Innovation Investments in 2022 amounted to EUR 31 million, in line with EUR 32 million in 2021. Green Innovation projects in 2022 will deliver the coming years, among other things, new EcoDesigned patient monitors with lower environmental footprints, reflecting all the Philips EcoDesign/Green Focal Areas. Energy efficiency, material reduction, less hazardous substances and closing the loop activities are the main areas of focus.

### Personal Health businesses

R&D investments at our Personal Health businesses amounted to EUR 40 million in 2022, compared with EUR 65 million in 2021, as some larger innovation projects were finalized in the course of 2022. The Personal Health businesses continued their work on improving the energy efficiency of their products, closing the materials loop (e.g. by using recycled materials in products and packaging), and the voluntary phase-out of polyvinyl chloride (PVC), brominated flame retardants (BFR), Bisphenol A (BPA) and phthalates from, among others, food contact and childcare products. More specifically, as part of our Fit for Future Packaging program, we launched the first plastic free, mailbox-ready, packaging solution in our Grooming and Beauty portfolio for an online One Blade shaver, and plastic free packaging in the Female Depilation and Hairstyling portfolio, Phillips also launched a foldable, more energy-efficient hairdryer containing recycled plastic.

### Other

The segment Other invested EUR 4 million in Green/EcoDesigned Innovation, spread over projects focused on global challenges relating to water, air, energy, food, circular economy, and access to affordable healthcare.

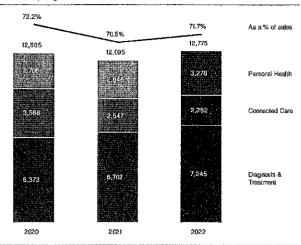
### Circular economy

For a sustainable world, the transition from a linear to a circular economy is essential. A circular economy aims to decouple economic growth from the use of natural resources and ecosystems by using these resources more effectively. It is a driver of innovation in the areas of material, component and product re-use, as well as new business models such as system solutions and services. At Philips, we have set ambitious targets to guide this journey. In 2020, as we announced our ESG commitments, we aimed, among other things, to generate 25% of our revenues from circular products and services, to extend our 'dosing the loop' practices across all our medical products, and to further embed circular practices at our sites and send zero waste to landfill in our own operations.

### 8.3,2 Green/EcoDesigned Revenues

Green/EcoDesigned Revenues are generated through products and solutions that offer a significant environmental improvement in one or more Green Focal Areas – Energy efficiency, Packaging, Hazardous substances, Weight, Circularity, and Lifetime reliability – and thereby deliver a contribution to SDG 12 (Ensure sustainable consumption and production patterns). Green/EcoDesigned Revenues amounted to EUR 12.8 billion in 2022, or 71.7% of sales (70.5% in 2021). This increase is mainly attributable to higher Green/EcoDesigned revenues in the Precision Diagnosis and Personal Health businesses.

As the current EU Taxonomy delegated act only applies to sectors with highest CO<sub>2</sub> emissions, Phillips' activities are not within the scope of this delegated act and consequently none of Phillips' revenues were eligible under this taxonomy during 2022.



Through our EcoDesign process we aim to create products and solutions that have significantly less impact on the environment over their whole lifecycle. Overall, the most significant improvements have been in energy efficiency and lower weight (thus less resources), although increased attention was also given to hazardous substances, packaging and recyclability in all segments in 2021, the latter driven by our Circular Economy initiatives.

#### Diagnosis & Treatment businesses

In 2022, a number of main platforms were launched in our Diagnosis & Treatment businesses. CT7500 and various redesigns of current platforms have been launched offering further environmental improvements. Specific attention was paid to preparing for future EcoDesigned product launches.

#### Connected Care businesses

After several launches of new Green/EcoDesigned products in 2020, no major new launches took place in 2021 and 2022 except for the VS20 monitor which has good performance on all EcoDesign focal areas. New EcoDesigned Products are expected in 2023 with improvements on all EcoDesign focal areas.

#### Personal Health businesses

In our Personal Health businesses, the focus is on Green/EcoDesigned Products and Solutions that meet or exceed our minimum requirements in the areas of energy consumption, packaging, substances of concern, and application of recycled plastics. Green/EcoDesigned Revenues in 2022 amounted to 90% of total sales, compared to 85% in 2021. We continue to make progress in developing PVC/BFR-free products. More than 90% of our consumer product sales consist of PVC/BFR-free products, with the exception of power cords, for which there are not yet economically viable alternatives available. In our Oral Healthcare portfolio we introduced the first brush heads containing 75% bio-based materials.

## 8.3.3 Sustainable Operations

Philips' Sustainable Operations programs focus on the main contributors to climate change, recycling of waste, reduction of water consumption, and reduction of emissions.

### Carbon footprint and energy efficiency

At Phillips, we see climate change as a serious threat. Therefore, we are taking action to rethink our business models and decouple economic growth from the impact we have on the environment. We believe large corporates should lead the transition to a low-carbon economy. This will not only benefit the environment, but will also positively impact social and economic aspects.

During the COP 21 United Nations Climate Conference in Paris in 2015, we committed to become carbon-neutral in our operations, pursue all efforts to reduce our operational emissions, source all our electricity from 100% renewable sources, and offset all unavoidable emissions by year-end 2020. Since 2020, Philips has been carbon-neutral in its operations. We delivered on this commitment as a result of a comprehensive program that included energy-efficiency improvements, on-site renewables, Power Purchase Agreements, as well as business travel reduction and transport mode shifts to low-carbon emitting alternatives, and finally a carbon offset program.

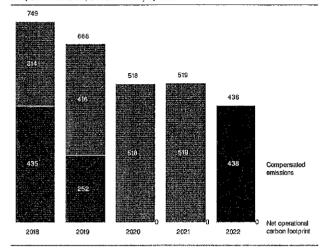
Our efforts are acknowledged by the CDP (formerly known as the Carbon Disclosure Project), a global NGO that assesses the greenhouse gas (GHG) emission performance and management of reporting companies. In 2022, we were ranked on the CDP Climate Change 'A' List for our continued climate performance and transparency for the 10th consecutive year.

Having achieved our 2020 carbon neutrality target, we have raised the bar and set ambitious emission reduction targets to ensure we help limit the impact of global warming, not only in our operations, but throughout our value chain – collaborating with suppliers and customers to amplify our impact. That is why Philips has set new long-term emission reduction targets, which have been assessed and approved by the Science Based Targets initiative (SBTI) – locking down our commitment to drive climate action across the value chain, from suppliers to customers, and ensuring that we contribute to the decarbonization required to keep the global temperature increase below 1.5 °C. At COP 26, we announced our plan to step up our acclaimed supplier sustainability program with the goal of having at least 50% of our suppliers (based on spend) committing to science-based targets (SBTs) for CO<sub>2</sub>-e emissions reduction by 2025.

We stepped up our commitment to reduce our scope 3 carbon emissions in line with the 1.5 °C global warming scenario (Paris agreement). This commitment has been reviewed and approved by the Science Based Targets initiative (SBTI) in 2022, after we sold the Domestic Appliances business in 2021. The latter had a material downward impact on our scope 3 emissions, requiring a new assessment by the SBTI.

In 2022, our net operational carbon footprint resulted in zero kilotonnes carbon dioxide-equivalent (CO<sub>2</sub>-e), mainly driven by continued use of 100% electricity from renewable sources and a continuing reduction in air freight. A total of 438 kilotonnes carbon dioxide-equivalent (CO<sub>2</sub>-e) were compensated via carbon offsets.

Philips reports all its emissions in line with the Greenhouse Gas Protocol (GHGP).



#### Scope 1

In our sites, we reduced our scope 1 (direct) CO<sub>2</sub>-e emissions by 16% compared to 2021. Scope 1 emissions cover the emissions from our direct fuel consumption and the use of refrigerants that have a global warming potential. The reduction in scope 1 emissions is mainly driven by our continued energy efficiency measures, our program to phase out fossil fuels, working from home, and mild winters. As the consumption of natural gas is still the main source of our scope 1 emissions, we will continue to drive down our overall consumption and find alternative renewable sources to heat our buildings.

#### Scope 2

In 2022, our indirect scope 2 (market-based method) CO<sub>2</sub>-e emissions declined by 33% compared to 2021. Scope 2 (market-based) emissions cover the emissions of non-renewable electricity and purchased (city/district) heating and cooling. As we have already been sourcing 100% renewable electricity since 2020, the remaining emissions are associated with purchasing (city/district) heating and cooling, which we leverage as a low-carbon alternative to natural gas to heat our buildings. Moving forward, we will continue to increase the renewable energy share of our (city/district) heating and cooling that we purchase.

To secure long-term delivery and quality of our renewable electricity, we have multiple Power Purchase Agreements (PPAs) in place. For instance, the Los Mirasoles wind farm in the US and the Krammer and Bouwdokken wind farms in the Dutch province of Zeeland. We closed the latter agreements with our renewable electricity purchasing consortium with Nouryon, DSM and Google, powering all our operations in the Netherlands. Combined with the Los Mirasoles wind farm, this covers 49% of our total electricity demand. In December 2020, Philips announced its next Power Purchase Agreement that will become operational during the summer of 2023, again in a purchasing consortium with Heineken, Nouryon and Signify, to power most of the remaining European sites with renewable electricity for the long term.

In 2022, our indirect scope 2 (location-based method) CO<sub>2</sub>-e emissions declined by 6% compared to 2021. Scope 2 (location-based method) emissions cover the emissions of electricity (excluding the renewable share) and purchased (city/district) heating and cooling. Emissions are calculated using average grid emission factors, ignoring the renewable electricity share of the reporting entity. This method indicates the efforts to reduce energy.

Our operational energy efficiency improved by 9%, from 0.031 GWh/millions EUR sales in 2021 to 0.028 GWh/millions EUR sales in 2022.

Our continued efforts to reduce our energy consumption, eliminate refrigerants with a high global warming potential (GWP), and increase our renewable energy share led to a 16% reduction in (scope 1 and scope 2 market-based) emissions in 2022 compared to 2021. Overall, we are making good progress, increasing our renewable energy share to 77% in 2022, from 74% in 2021. We are already overachieving our 2025 ambition to source 75% of our energy from renewable sources and delivering on our 2025 scope 1 and scope 2 (market-based method) ambition. Even though we have already achieved our 2025 SBTI targets, we will continue to accelerate our efforts to phase out fossil fuels (mainly natural gas) consumption from our operations by driving down overall consumption and finding alternative renewable sources, making sure we remain well on track to deliver on our long-term (2040) science-based targets.

### Scope 3

In our operational carbon footprint, we include two scope 3 (indirect) emission categories – not included in scope 2 – that occur in the value chain, namely business travel and transportation & distribution. Together with our scope 1 and scope 2 (market-based method) emissions, these comprise our operational carbon footprint.

Our business travel emissions, covering emissions from air travel, lease cars and rental cars, increased by 20% compared to 2021. This is mainly due to the fact that more of our employees are traveling to meet customers and are using their lease cars again post-COVID-19. The remaining effects of COVID-19 also continued to keep these emissions low compared to pre-COVID-19 levels. Moving forward, we continue to electrify our lease fleet and to promote online collaboration post-COVID-19 to limit air travel, as well as increasing our efforts to move travelers to rail transport for shorter distances.

In 2022, we recorded a 22% decrease in emissions from our transportation & distribution compared to 2021. The scope of these emissions covers the CO<sub>2</sub>-e emitted by air freight, ocean freight, road freight and parcel shipments. As air freight accounts for most of our operational carbon footprint, we have taken several measures, such as the Corridor Project, where we shifted air freight shipments to ocean freight for several lanes. This helped to reduce our air freight emissions by 15% compared to 2021. CO<sub>2</sub>-e emissions from ocean freight decreased by 43% in 2022 compared to 2021. Most of these reductions can be attributed to the fact that the Domestic Appliances businesses have now been fully disentangled and (combined) shipment data for ocean freight now fully excludes all their related shipments. To quantify our ocean freight emissions by leveraging carrier-trade-lane specific emission factors, we use data from the Smart Freight Center – Clean Cargo (formerly known as the CCWG). This improved approach was implemented in 2021, allowing us to quantify our ocean freight emissions more accurately. This approach has been implemented for 2020, 2021 and 2022.

Emissions from parcel shipments decreased by 10%, as the number of shipments increased but was mitigated by shorter average distances per shipment. The emissions from road transport decreased by 51%, mainly driven by a reduction of shipments and the average weight per shipment. The emission reductions in road freight are also impacted by the inclusion of combined shipments of Domestic Appliances and Philips in 2021. Historically, we were not able to exclude all the Domestic Appliances businesses' shipments from our shipment data.

Moving forward, we will continue to drive efforts to further reduce emissions from air freight and are exploring options to source sustainable fuel alternatives for shipments, which will help us to seach our long-term emission reduction targets.

Although reduction is key to achieving carbon neutrality, unavoidable carbon emissions required offsetting to gradually drive down our emissions to zero by year-end 2022. We did this by financing projects in emerging regions that have a strong link with UN Sustainable Development Goals 3 (Ensure healthy lives and promote well-being for all at all ages) and 12 (Ensure sustainable consumption and production patterns). In 2022, we decreased offsets to 438 killotonnes, equivalent to the annual uptake of approximately 13 million medium-sized oak trees. This covers the total emissions of our entire operations, including all CO<sub>2</sub>-e emissions from our sites, all business travel, and all transportation & distribution. We do this by financing carbon reduction projects through long-term carbon offsets in emerging regions that drive social, economic and additional

environmental progress for the local communities, such as:

#### Providing access to safe drinking water while reducing wood consumption

This carbon-emission reduction project will provide millions of liters of safe drinking water in Uganda and will reduce the mortality risk from water-borne diseases. Additionally, less wood will be required for boiling water, leading to less indoor air pollution and slowing down the deforestation rate. To ensure quality, all offsets are verified under the Gold Standard

#### Replanting degraded land while providing education on health matters

Planting trees will improve livelihoods and address issues such as deforestation, biodiversity loss, and adaptation to climate change and provide support and education including on HIV and malaria. To ensure quality, all offsets are verified under the VCS standard.

#### Protecting forests through sustainable production

Deforestation is reduced through promotion of sustainable businesses to protect the forest. Unsustainable harvest of fuelwood is reduced. The forest supports the supply of water to other parts of Ethiopia and neighboring countries. It is also the habitat of diverse and, in some cases, rare species. To ensure quality, all offsets are verified under the VCS standard.

#### Increasing employment through provision of sustainable energy

The energy supply gap is reduced by providing access to clean energy and related employment through wind generation in India. This enables an improvement in livelihoods. To ensure quality, all offsets are verified under the VCS standard.

#### Improving respiratory health and reducing deforestation through provision of clean cookstoves

By supporting a range of cookstove technologies across Ghana and Kenya, the projects improve respiratory health, reduce fuel costs and reduce deforestation for fuel. This also enables more time for paid work, thus improving prospects. To ensure quality, all offsets are verified under the Gold Standard.

#### Operational carbon footprint

#### Philips Group

Operational carbon footprint by scope in kilotonnes CO.-equivalent unless otherwise stated

	2018	2019	2020	2021 2022
Scope 1	36	32	30	27 23
Scope 2 (market-based)	26	14	3	3 2
Scope 2 (location-based)	200	196	173	177 167-
Scope 3	687	622	485	489
Scope 3 - Transportation & Distribution	540	470	415	417 327
Scope 3 - Business Travel	147	152	70	72 86
Total [scope 1, 2 (market-based), and 3) 1)	749	668	518	519 438
Emissions compensated by carbon offset projects	314	416	518	519 438
Net operational carbon emissions	435	252		- 1000000000000000000000000000000000000
Operational CO <sub>2</sub> e efficiency in tonnes CO <sub>2</sub> e/min EUR sales	47.2	39.0	29.9	30.3 24.6

<sup>1)</sup> Considered as operational carbon footprint

In 2022, we updated our emission factors to the latest available sources to reflect the most accurate results. Historical emissions of our discontinued Domestic Appliances business have been excluded for all years, except for some combined ocean and road freight shipments in 2021 as described above. Where available, actual emission allocations were applied. Where business-specific emission data were not available, a spend allocation key was applied. Philips reports all its emissions in line with the Greenhouse Gas Protocol (GHGP).

### Energy consumption

### Philips Group

Energy consumption 13 in gigawatt hours (GWh) unless otherwise stated

	2018	2019	2020	2021	2022
Electricity consumption	421,6	403,5	381.6	389.1	382.1
Renewable electricity	374,6	382.0	381.3	389.1	382.1
In-contract renewable electricity	146.8	95.5	63.1	56.7	39.6
Power Purchase Agreement (PPA)	45.7	160,9	186.2	168.7	187.4
Purchased renewable electricity certificates	181.1	124.5	130.0	161.3	152.3
Renewable electricity generated and consumed on-site	1,0	1.1	2.1	2.4	2.7
Fuel consumption	146.1	134.7	133.8	120,6	102.7
Natural gas	137.0	127.3	126.4	116.3	97.7
Other non-renewable fuel	9.1	7.4	7.4	4.3	5.0
Purchased heat, steam and cooling	17.2	17.8	12.4	14.4	11.9
Total energy consumption	584.9	556.1	527.9	524.1	496.7
Renewable energy consumption	374.6	382.0	381.3	389.1	382.1
Renewable energy share	64%	69%	72%	74%	77%
Renewable electricity share	89%	95%	100%	100%	100%
Non-ranewable energy consumption	210.3	174.0	146.5	135.0	114.7
Non-renewable energy share	36%	31%	28%	26%	23%
Sales to thirds in millions of EUR	15,878	17,147	17,313	17,156	17,827
Operational energy efficiency in GWh/millions EUR sales	0.037	0.032	0.030	0.031	0.028

<sup>13</sup> This table reflects Philips energy consumption, excluding potential heat and transmission losses from electricity generation and transport

### Our high-level plan to deliver on Science Based Targets

Phillips has set long-term CO<sub>2</sub>:e emission targets approved by the Science 8ased Targets initiative (SBTi) for all three scopes. The approval confirms that Phillips' targets across our value chain are in line to limit global warming to below 1.5 °C. By Joining forces with our customers and suppliers, we can reduce our shared carbon footprint and help create a sustainable and more resilient healthcare industry.

Together with our customers and suppliers, we intend to continue to reduce our collective need for fossil fuels by using renewable and energy-efficient alternatives. To deliver, we will focus on the following four objectives:

## 1. Collaborating with our suppliers to reduce emissions in our supply chain

With growing global concerns about the impact of climate change, there is a pressing need for industry and business to manage and reduce CO<sub>2</sub>-e emissions across the entire value chain – including at supplier level. To this end, we have invited many of our largest suppliers – first-tier manufacturing and transportation-related suppliers – to report their climate performance and strategy as part of the Carbon Disclosure Project (CDP) Supply Chain program. Additionally, we engage with these suppliers to reduce their emissions as part of our Supplier Sustainability program. In October 2021, during COP26, we announced our ambition to have at least 50% of our suppliers (based on spend) committed to science-based targets for carbon reduction by 2025. At year-end 2022 already 41% of our suppliers (based on spend) had committed. Please refer to Supplier indicators for more details.

2. Minimizing our climate impact in our supply chain by adopting circular economy principles

From a climate perspective, applying circular business models leads to a significant emission reduction in our supply chain. As the value of materials is retained, the need for new abiotic resources is significantly reduced, and consequentially, the need for energy to produce those new resources/materials, leading to reduced emissions. This is also part of our Circular Economy program.

- 3. Transitioning to lower carbon emitting energy in our sites
  - By continuing to phase out fossil fuels at our sites, we will be able to achieve our long-term emission targets. This entails, for example, moving towards geothermal and district heating and cooling solutions where available.
- 4. Designing energy-efficient products and collaborating with our customers to reduce emissions during the use-phase

More and more, our customers – both in healthcare and retail – are seeking solutions that are less impactful to the environment. To address that demand, we are continuously reducing the climate impact of our products by increasing energy efficiency, increasing the use of recycled plastics and other recyclable materials, and ensuring we make our packaging easief to re-use and recycle. We see improving energy efficiency as a huge lever to deliver on our value chain emission reductions. In 2022, we performed an initial assessment of our scope 3 category Use of Sold Products by estimating the lifetime energy consumption and applying the Life-Cycle Assessment (LCA) methodology on a country-by-country basis. Initial results indicate that the emissions from the use of sold products are 3,898 kilotonnes CO<sub>2</sub>-e, approximately 9 times more than our entire operational carbon footprint. This emphasizes the need to drive energy efficiency efforts under our EcoDesign program and collaborate with our customers to magnify our impact.

#### Taskforce on Climate-related Financial Disclosures (TCFD)

Philips recognizes the importance of identifying, assessing and initigating climate-related risks to ensure business continuity and resilience. This 2022 integrated financial, social and environmental report aims to follow the recommendations of the TCFD.

In 2022, relevant risks and opportunities have been quantified by applying Phillips' internal risk assessment methodology. This ensures alignment with the risk management team, increasing cross-business comparability and integration with already existing risk screening procedures. Moreover, physical risk factors were evaluated on a site-specific level by exploring 25 of our financially material sites in more detail. Transition risks on the other hand, were assessed on a company level and by subject matter experts. The reason for this differentiation is because physical risks vary on a regional level while transition forces generally apply on a global scale.

The site-specific analysis leveraged both the external Munich RE NATHAN tool and internal site experts. While RE NATHAN uses scientific models to determine how exposed different regions are to climate risk factors, the site-specific experts have access to specialized knowledge on the climate change preparedness of the sites. Combining both internal and external expertise ensured we have a holistic view that considers both regional implications and Philips specific implications. RE NATHAN assessed which of the following hazards are most threatening in the medium-term accounting for four global warming scenarios (RCP 1.9, RCP 2.6, RCP 4.5, and RCP 8.5): drought, heat stress, precipitation, river flood, and tropical cyclones, in case one or multiple risk factors seemed impactful in the future we then asked site specific experts to provide us with a more detailed impact and control measure evaluation. This thereby provided us with a good overview on how exposed we currently are to extreme or chronic weather conditions and highlighted key action points.

We also further assessed internal and external forces pushing Philips to a low carbon future considering three global warming scenarios. In our 1,5 and 2 degrees model (RCP 1,9 and 2.6) we assumed that strong cross sector pressures exist. Governments enforce strict environmental rules, society is environmentally conscious, and the private sector invests in collaborative innovations. In contrast, the 4°C global warming scenario (RCP 4.5) assumed short-sighted governments focused on protectionism, customers with a cost orientation, and a private sector focused on product innovation. For each scenario, experts were then consulted to determine the potential likelihood of the predefined transition risks/opportunities becoming material. We, furthermore, assessed the potential impact of the risks/opportunities unraveling and to what extent we can control the underpinning risk or exploit the opportunity.

Through our ambition to reduce CO<sub>2</sub> emissions in our entire value chain in line with a 1.5 °C global warming scenario, we are reducing our exposure to transition risks, such as changing legislation, changing customer demands and carbon pricing. Nonetheless, strong government policies in line with the Paris Agreement could result in higher carbon pricing impacts for Philips, its supply chain, and its customers. Furthermore, a global financial downturn could also promote inertia in the field of environmentally friendly innovations. Hence, our Science Based Targets are a key factor in mitigating the risk associated with the changing legislation, customer preferences and preventing inertia.

in 2023, we plan to further assess the impact of climate change on our value chain and continue to standardize our assessment process.

### Water

Philips is not a water-intense company. However, a number of our manufacturing sites are located in water-stressed regions in, for example, USA (California), India and Israel. With the help of the WRI Aqueduct tool, the water withdrawn from areas with high baseline water stress was identified across all Philips' industrial operations. It shows that around 13% of the industrial sites are located in Extremely High (>80%) baseline water stress areas. However, the impact from these operational sites is very limited, only amounting to 4% of Philips' total water withdrawal.

We were included in the CDP "A-list" for water in the 2022 ranking, achieving a 'double-A' score when combined with our Climate Change results.

Total water withdrawal in 2022 was 677,632 m³, a 4% decrease compared to 2021 and a 5% reduction compared to 2019 (pre-COVID level). Water consumption in 2020 and 2021 was impacted by the government-mandated lockdowns and the working-from-home protocol – resulting in a significant reduction in water intake at several sites (mainly in China).

Diagnosis & Treatment, which consumes 46% of total water usage, recorded an 8% decrease, mainly caused by lower construction activity and effective processes, mitigated by a site expansion in India. Personal Health recorded a 4% increase. This was mainly due to the construction of a new factory in China, mitigated by decreased production volume at a water-intensive manufacturing site in Asia. Connected Care showed a decrease of 7%, due to the decreased production volume at a site in Asia, mitigated by construction activity at a site in North America.

#### Philips Group Water withdrawal in thousands of m<sup>3</sup>

Water withdrawai in thousands of m				
- property page open or an income property of the control of the c	2018	2019	2020	2021 2022
Diagnosis & Treatment	288	295	286	337 310
Connected Care	161	150	116	119
Personal Health	238	265	221	247 257
Philips Group	G87	710	623	703 678

In 2022, 99.7% of water was purchased and 0.3% was extracted from groundwater wells.

### Waste

In 2022, our manufacturing sites generated 22,802 tonnes of waste, an increase of 3% compared to 2021, mainly driven by the high impact of our construction activities in different locations across the globe and changes in the operations.

The Diagnosis & Treatment businesses increased waste by 7%, mainly driven by a strong increase in construction-related reused material in Best (see below), which was partially offset by the operational changes and lower construction activity on the other sites. The reported reused materials now constitute 22% of total waste. The Connected Care businesses increased waste by 5% due to the increased volume of reused materials and operational changes. The reported reused materials are 24% of the total waste. Personal Health decreased waste by 3% due to lower construction activity and changes in production.

### Re-using temporary offices to house refugees

In the past, Phillips in Best (Netherlands) decided to purchase temporary offices to resolve office space shortages, and after many years these temporary offices became redundant. Since the temporary offices were still of good quality, Phillips made every effort to find a sustainable solution for the building and found a partner in COA (Centraal Organi opvang asielzoekers, the Dutch national organization helping asylum seekers). These units were completely refurbished for their new purpose: a COA location for people seeking asylum in the Netherlands. The 'new' building is located in Zeist. By re-using the offices, we are contributing to the provision of good housing for asylum seekers and to a circular society.

#### Philips Group

N. A. F. L. C.	2018	2019	2020	2021 2022
Diagnosis & Treatment	8,368	9,675	19,703	9,974 10,694
Connected Care	3,962	4,095	3,475	2,753 2,899
Personal Health	8,820	8,758	7,529	9,477 9,209
Phillps Group	21,150	22,528	31,107	22,204 22,802

Until 2020, total waste consisted of waste that is delivered for landfill, incineration, waste to energy or recycling. We extended the scope with materials sent for reuse and other recovery as of 2021.

Materials delivered for reuse, other recovery or recycling via an external contractor amounted to 20,406 tonnes, which equals 89% of the total waste. Of the 11% remaining waste, 77% comprised non-hazardous waste and 23% hazardous waste. We recorded 1,484 tonnes of waste prevented in our own activities in 2022, compared to 1,525 tonnes in 2021.

#### Philips Group Total waste by destination in tonnes

	Waste generated	Hazardous waste	Non-hazardous waste
Reuse	3,382	11	3,371
Recycling	16,978	1,582	15,396
Other recovery	46	O O	46
Waste diverted from disposal by recovery operation	20,406	1,593	18,813
Incineration (with energy recovery)	1,802	156	1,646
Incineration (without energy recovery)	412	383	29
Landfilling	182	5	177
Waste directed to disposal by disposal operation	2,396	544	1,852
Total waste generated	22,802	2,137	20,665
			~~~~~~~~~~~~~~~~~~~~~~~~~~~~~~~~~~~~~~

Our sites addressed both the Circular Material Management percentage as well as waste sent to landfill, as part of our ESG commitments.

The Circular Material Management percentage has replaced the recycling percentage, and includes circular measures such as waste prevented, reuse and other recovery, but excludes waste delivered to landfill and inclineration (with and without energy recovery) due to regulatory requirements. The Circular Material Management percentage was 91% in 2022, compared to 87% in 2021.

Our Zero Waste to Landfill KPI excludes one-time-only waste and waste delivered to landfill due to regulatory requirements. According to this definition, in 2022 we reported 1 tonne of waste sent to landfill, a significant reduction compared to 19 tonnes in 2021. All our 23 industrial sites achieved Zero Waste to Landfill status at the end of 2022.

#### Philips Group Total waste by composition in tonnes

Second of the se	Waste generated	Waste diverted from disposal	Waste directed to disposal
Wood	4,413	4,356	57
Paper/cardboard	4,122	4,117	5
Metal scrap	3,490	3,440	49
Plastic waste	2,891	2,533	358
General waste	2,308	1,266	1,042
Demolition scrap	2,216	2,163	58
Chemical waste	2,117	1,570	547
Other	1,245	951	285

### 8.3.4 Supplier indicators

Philips' purpose to improve people's health and well-being extends throughout our value chain. At Philips, we have a direct business relationship with approximately 5,300 product and component suppliers and 17,100 service providers. Our supply chain sustainability strategy is evaluated annually through a structured process, combined with multi-stakeholder dialogues. From this, we have developed multiple programs aimed at driving sustainable improvement. These programs cover compliance with our policies, improvement of our suppliers' sustainability performance, our approach towards responsible sourcing of minerals, and reducing the environmental impact of our supply base.

### Supplier sustainability compliance

Two core policy documents form the basis of our supplier sustainability compliance approach: the Supplier Sustainability Declaration and the Regulated Substances List.

### Supplier Sustainability Declaration (SSD)

The SSD sets out the standards and behaviors Philips requires from its suppliers. The SSD is based on the Responsible Business Alliance (RBA) Code of Conduct, in alignment with the UN Guiding Principles on Business and Human Rights and key international human rights standards, including the ILO Declaration on Fundamental Principles and Rights at Work and the UN Universal Declaration of Human Rights. It covers topics such as Labor, Health & Safety, Environment, Ethics, and Management Systems. This year, we made several changes to the supplier code of conduct, adding multiple expected behaviors that go beyond the RBA Code of Conduct. The RBA is the world's largest industry coalition dedicated to responsible business conduct in global supply chains. As a Regular member of the RBA, Philips is required to commit publicly to the RBA Code of Conduct and actively pursue conformance to the Code and its standards, which must be regarded as a total supply chain initiative.

### Regulated Substances List (RSL)

The RSL specifies the chemical substances regulated by legislation. Suppliers are required to follow all the requirements stated in the RSL. Substances are marked as restricted or declarable.

All suppliers are required to commit to the SSD and RSL. Through integration of a Sustainability Agreement in our General Purchase Agreement, suppliers declare compliance to both the SSD and RSL. Upon request, they provide additional information and evidence.

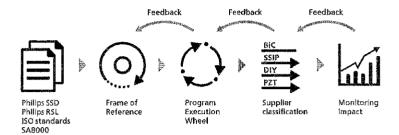
### Supplier Sustainability Performance (SSP) - 'Beyond Auditing'

In 2016, Philips first piloted its 'Beyond Auditing' approach to engage suppliers on ESG matters, with a focus on:

- a systematic approach to improve the sustainability of our supply chain
- continuous improvement against a set of recognized and global references
- collaboration, increased transparency, clear commitments, and ensuring suppliers meet the agreed targets

· encouraging our suppliers, industry peers and cross-industry peers to adopt our approach

This systematic approach is shown in the figure below and is a high-level representation of the SSP program.



First, a set of references, international standards, and Philips requirements are used to develop the Frame of Reference, which covers management systems, environment, health & safety, business ethics, and human rights. For each, the maturity level of suppliers is identified in the Program Execution Wheel, which essesses suppliers against the Plan-Do-Check-Act (PDCA) cycle. Suppliers are then categorized through the Supplier Classification model, which differentiates on the basis of supplier maturity, resulting in supplier-specific proposals for improvement. The SSP process is monitored and adjusted through continuous feedback loops. The outcome of the SSP assessment is a supplier sustainability score ranging from 0 to 100. This score is based on supplier performance in environmental management, health & safety, business ethics, and human rights.

#### Supplier classification

Supplier selection for the program is based on criticality. Criticality of suppliers is determined through an assessment of the supplier's associated risks and opportunities, such as strategic importance of their components, annual spend, and substitutability. In 2022, 14% of our suppliers were considered critical. After this initial assessment, the engagement strategy is tailored based on the suppliers' current performance in terms of sustainability.

There are four different engagement approaches: BiC (Best in Class), SSIP (Supplier Sustainability Improvement Plan), DIY (Do It Yourself) and PZT (Potential Zero Tolerance). The PZT status is a temporary status and requires immediate attention and action. Depending on the categorization, suppliers are engaged in different ways to improve their sustainability performance.

If a (Potential) Zero Tolerance is identified, immediate action is taken. If the requested additional information and evidence lead to the conclusion that there is no structural Zero Tolerance, the supplier's status will be changed and the supplier will go back to the original track in the program. If the conclusion gives rise to a structural Zero Tolerance, the supplier is required to:

- propose a plan to mitigate and/or resolve the identified Zero Tolerance(s)
- · commit to structurally resolving the Zero Tolerance
- · provide regular updates and evidence
- · avoid quick-fixing

Philips defines six Zero Tolerances:

- · Fake or falsified records
- Child and/or forced labor
- Immediate threats to the environment
- Immediate threats to worker health and safety
- · Failure to comply with regulatory and/or Philips requirements
- Workers' monthly income (covering salary for regular hours and overtime, tax deductions, social insurance) failing to meet regulatory requirements

For more details on the SSP process, refer to the SSP brochure.

### Our 2022 results

In 2022, three zero tolerances were found across the following categories: health and safety, labor, and environmental impact. Two of the three cases were successfully closed in 2022. The remaining zero tolerance was found in Q4 2022 and is still pending closure.

Philips measures the impact of SSP engagements through the number of lives improved in the supply chain. This is derived from the improvements that suppliers make in their performance. To determine improvements, we calculate the prorata change in performance from one year to the next.

## Philips Group

Lives improved in the Supply Chain (thousands of Lives)

	 •	 2020	2021 2022
Lives improved in the Supply Chain		302	430 459

In 2022, the overall year-on-year improvement in performance was 51% for suppliers that entered the program in 2021. The number of employees impacted at suppliers participating in the SSP program was approximately 459,000. This figure includes suppliers assessed in the last three years, for which the supplier has communicated their number of employees via the self-assessment questionnaire, which was validated during the on-site assessment. For those workers, labor conditions improved, the risk of serious injury reduced, and the negative environmental impact of suppliers was brought down. This includes the workers at suppliers of the Domestic Appliances business, for which Phillips continued the sustainability engagement. For a detailed break-down of percentage improvements realized by active suppliers in the past year, by comparing the assessment in 2022 to their previous assessment, refer to the following table.

#### Philips Group SSP 2022 performance: pro-rata improvements in %

				Management			Target Setting	Corrective action	Supplier
Topics	Policy	Procedures	Implementation	Responsibility	Communication	Risk control	&Tracking	approach	management
Environment	3%	10%	14%	9%	7%	29%	17%	15%	17%
Health and Safety	17%	22%	29%	2%	9%	25%	37%	23%	13%
Business Ethics	24%	19%	63%	86%	42%	551%	54%	141%	(10)%
Human Cepital	19%	27%	48%	24%	13%	37%	1%	14%	5%

Categories which showed the biggest improvement are:

- Risk control of Environmental topics: improving the audit process to periodically assess conformance including compliance with applicable laws and regulations pertaining to environmental topics
- . Target setting and tracking of Health & Safety topics: Improving periodic evaluations of health and safety risk identification and control mechanisms, setting

- targets on occupational injury or illness, and progress reporting mechanisms.
- Implementation for Human Capital: improving the approach to implement policies and procedures into formal records for the supplier's human capital management system.

In 2022, 47 suppliers were added to the SSP program. Of the population of suppliers that entered the program in the year before 2022 and have been assessed at least once in the past three years, 249 suppliers were still active in 2022. The combined group represents 39% of our critical suppliers who are in the program.

As part of the adoption of our ESG commitments, we have set the target to improve the lives of 1 million workers in our supply chain by 2025. To achieve this, we started to ramp-up our engagement since 2021, adding a higher number of 2nd tier suppliers due to changing risk profiles. We expect to roll out the program to additional manufacturing countries in the years to come.

#### Additional progress made in 2022

Philips started a collaboration with the Responsible Business Alliance (RBA) in 2021, to extend the reach of its Supplier Sustainability Performance program across the wider industry -- and impact lives outside of its own supply chain. From 2022, cross-industry peers can access Philips' Supplier Sustainability Performance program tools and methodologies through the RBA's Responsible Factory Initiative (RFI), which helps companies to assess and develop supply chain partners. This means Philips' industry peers around the world will now benefit from proven approaches to supplier sustainability and are enabled to make their own rapid advances. As part of the launch of the RFI program, Philips had 15 of its own suppliers join. It plans to direct more suppliers towards the RFI program in the years to come.

Philips is actively applying the latest insights in data science and machine learning methods to make the SSP program more efficient in determining the sustainability maturity of suppliers, while also increasing the effectiveness of our supplier improvement approach.

In 2022, a software tool was launched that enables prediction of suppliers' actual performance, based on a limited number of survey questions. This tool is helping us to greatly reduce the time spent on assessments. This leaves more room for Philips experts to support suppliers in their capability building, by sharing best practices and creating business cases that enable improvements.

On an annual basis, Philips experts organize quality trainings in the sustainability area for suppliers in the scope of the SSP program.

#### Responsible sourcing of minerals

The supply chains for minerals are long and complex. Philips does not source minerals directly from mines as there are typically 7+ tiers between end-user companies like Phillips and the mines where the minerals are extracted. The extraction of minerals can take place in conflict-affected and high-risk regions, where mining is often informal and unregulated and carried out at artisanal small-scale mines (ASM). These ASMs are vulnerable to exploitation by armed groups and local traders. Within this context, there is an increased risk of severe human rights violations (forced labor, child labor or widespread sexual violence), unsafe working conditions or environmental concerns,

Philips addresses the complexities of the minerals supply chains through a continuous due diligence process, combined with active participation in multi-stakeholder initiatives to promote the responsible sourcing of minerals.

#### Conflict minerals due diligence

Each year, Philips investigates its supply chain to identify smelters of tin, tantalum, tungsten and gold in its supply chain and we have committed to not purchasing raw materials, sub-assemblies, or supplies found to contain conflict minerals.

Philips applies collective cross-industry leverage through active engagement via the Responsible Minerals Initiative (RMI, formerly known as the Conflict Free Sourcing Initiative (CFSI)), RMI identifies smelters that can demonstrate, through an independent third-party audit, that the minerals they procure are conflict-free. In 2022, Phillips continued to actively direct its supply chain towards these smelters.

The Philips Conflict Minerals Due Diligence framework, measures and outcomes are described in the Conflict Minerals Report that we file annually to the US Securities and Exchange Commission (SEC). The conflict minerals report is also publicly available on Philips' website,

Each year, we work with our suppliers on the quality of their due diligence reporting by setting minimum criteria for the Conflict Minerals Reporting Templates (CMRT). In addition, we strive to reduce the number of non-identified smelters. The quality of the CMRTs dropped 6 percentage points compared to the 2021 due diligence results. The number of non-listed smelters remained zero (2021: 0).

# Philips Group Conflict Minerals Due Diligence results

Key performance indicator	2020	2021 2022
Response rate of suppliers	99%	99% 95%
CMRTs that satisfied minimum acceptance criteria	85%	84% 78%
Non-listed smelters in our supply chain	0	0

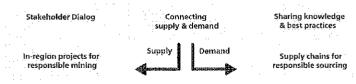
## Responsible Sourcing approach of Philips

### Multi-stakeholder initiatives

Working together with other stakeholders to apply leverage



OECD Five-Step Framework for Risk-Based Due Diligence in the Mineral Supply Chain



Philips has performed due diligence on cobalt since 2019. We use cobalt predominantly in lithium-ion batteries. As part of this initiative, we engaged suppliers that provide materials containing cobalt. In 2022, we again reached a 100% response rate (2021: 100%).

#### Case study: Responsible Peruvian Gold

Whilst legally registered and recognized by government bodies, Artisanal Small-scale Mining organizations (ASMOs) in Puno largely fail to meet the due diligence requirements of international buyers. The cause of this is the use of informal practices, poor productivity and exposure to health and safety risks including the use of mercury. For the same reason, these mines fail to receive lines of credit from formal lenders (e.g. banks), meaning they are less able to upgrade their production methods. This lack of formalization presents drawbacks, mainly that mines miss out on better terms of trade and finance, gold is at greater risk of sale into illicit markets, and that mines are less likely to pursue responsible mining practices and modern equipment, negatively impacting miners and the environment.

The Responsible Peruvian Gold (RPG) project will support target ASMOs to achieve Fairtrade certification and export Fairtrade certified gold. ASMOs will be supported to operate legally and formally, enabling them to access finance from formal lenders, uptake more responsible and productive mining practices, and access international markets on Fairtrade terms. Fairtrade (one of the world's leading certification schemes for responsible ASM) will work alongside FairCapital (a pioneering lender) and Valcambi (one of the world's largest precious metals refiners) in the delivery of project activities between 2021 and 2023.

#### Case study: Access to responsible markets in the lake Victoria region

In Kenya's and Uganda's artisanal and small-scale gold mining (ASGM) sector, miners' organizations are often unable to qualify for financing from formal lenders. This hinders ASGM's ability to invest into improving their productive and sustainability performance and instead perpetuates the cycle of poverty and associated negative social and environmental impacts. ASGM's are in many instances also unable to meet due diligence expectations of international off-takers. Meeting these due diligence standards is essential for maintaining local markets and their positive contributions to development, especially in light of the heightened due diligence standards

The LVGP is working towards a service-led approach to professionalize ASGM across the Lake Victoria region. Leveraging previous work by project partners in the region, the LVGP will provide formalization support to ASMOs, ensure access to formal markets and provide access to equipment to improve production and health & safety, performance, by providing capacity development and technical assistance needed to enable this transition. In parallel, the project aims to integrate responsibly produced ASM gold into electronics supply chains, aiming to match production of responsibly produced ASM gold with downstream demand for ASM gold from conflict-affected and high-risk areas (CAHRAS).

#### Multi-stakeholder initiatives for responsible sourcing of minerals

We believe that multi-stakeholder collaboration in the responsible sourcing of minerals is the most viable approach for addressing the complexities of minerals value chains.

#### European Partnership for Responsible Minerals (EPRM)

Philips is a founding partner of EPRM and has been a strategic member since its inception in May 2016. EPRM is a multi-stakeholder partnership between governments, companies, and civil society actors working toward more sustainable minerals supply chains. The goal of EPRM is to create better social and economic conditions for mine workers and local mining communities by increasing the number of mines that adopt responsible mining practices in Conflict-Affected and High-Risk Areas (CAHRAs).

EPRM is an accompanying measure to the EU Conflict Minerals Regulation declicated to making real change 'on the ground'. Through EPRM, Philips financially supports activities to improve responsible mining practices in mining areas in CAHRAs and shares our knowledge and practice in conducting due diligence. Since 2018, Philips has actively participated in several working groups focused on strengthening the responsible production of minerals, as well as improving responsible sourcing practices.

#### IRBC Responsible Gold Agreement

In June 2017 Philips signed the Responsible Gold Agreement, joining a coalition to work on improving international responsible business conduct across the gold value chain. Signees included goldsmiths, jewelers, recyclers, NGOs, electronics companies, trade unions, and the Dutch government. This partnership intends to bring about cooperation between companies, government, trade unions, and NGOs to prevent abuses within production chains. From September 2019, Philips represented gold and precious metal, recycling, and electronic companies in the steering committee of the Responsible Gold Agreement. The multistakeholder initiative concluded in June 2022. While not all of the initially set-out goals were met, the partnership achieved the following results:

- · A large majority of participating companies improved their due diligence approach that helps ensure responsible sourcing
- Smaller participants joined forces in collective outreach to smelters, increasing the willingness to engage
- · An impact project was started as part of this collective, that improved the situation for Artisanal Small Mines in Uganda

### Green supply chain program

Since 2003, Philips has looked at ways to improve the environmental performance of its suppliers. When it comes to climate change, we have adopted a multi-pronged approach reducing the environmental impact of our products, committing to carbon neutrality in our own operations, and engaging with our supply chain to reduce their carbon footprint. Through our partnership with the CDP supply chain program, Philips motivates its suppliers to disclose emissions, embed board responsibility on climate change, and actively work on reduction activities.

In October 2021, during COP26, Philips announced its target to have at least 50% of its suppliers (based on spend) committed to science-based targets for carbon reduction by 2025.

### Philips Group

% of suppliers committed to science-based targets

	2021	2022
% of suppliers committed to Science Based Target	28%	41%

We consider suppliers to have committed to science-based targets when this is communicated via their CDP disclosures, public websites and announcements (on a Science Based Target, Net Zero Target, or equivalent), or the Science Based Targets initiative website. Multiple activities have been deployed to support our achievement of this climate target. We consider spend to be relevant if it relates to product and component suppliers and relevant service providers, like logistics and information technology suppliers.

CDP engagement: Since 2011 we have been partnering with CDP Supply Chain, through which we invite suppliers to disclose their environmental performance and carbon intensity. In 2022, there was a response rate of 85% (2021: 87%). Part of the reason for the lower response rate is an increase in the number of invited suppliers by 62% compared to 2021. With more than 500 of our biggest suppliers included in the CDP engagement program in 2022, CDP confirmed Philips is in the top tier in terms of its supplier engagement coverage.

Of the group that responded, 59% engaged in emission-reduction initiatives (2021: 61%). In addition, 47% committed to carbon emission targets (2021: 56%). Our suppliers undertook projects in 2022 that resulted in savings on carbon emissions amounting to 27 million metric tonnes CO<sub>2</sub>.

### Supplier response rate to CDP questionnaire

2020	2021
91%	85%

Data-driven insights: Through accurate data insights, Philips' buyers are enabled to consider climate action in their supplier selection. In 2022, 41% of our purchases (in spend) were made at suppliers that have committed to science-based CO, reduction targets.

Capability building: We support suppliers in advancing their company approach to climate action, offering (online) guidance that is tailored to their climate action maturity. In 2022, we further grew the offering of tailored feedback and guidance for 76% of our suppliers to support their growth in capabilities and help improve their approach.

Opportunities for decarbonization: Through on-site assessments we identify energy efficiency opportunities that enable our suppliers to make cost-effective carbon reductions. Our team calculates for the supplier what the cost impact would be, and also the return. In 2022, 17 on-site assessments took place, which resulted in tailored plans for improvement.

#### 8.4 Social performance

Our people strategy and culture support a constantly evolving workforce capable of delivering strong business performance and executing our strategy. As such, we focus on developing our Workforce of the Future and delivering on our deep commitment to Inclusion & Diversity.

Together with the announcement of our Q3 results in October 2022, we had to take the difficult decision to reduce our workforce by approximately 4,000 roles globally. This was followed in January 2023 by the announcement of a further reduction of our workforce by an additional 6,000 roles globally. While executing these measures, we are committed to leading with openness, respect and care at every step of the way. We highly respect our impacted employees and are focused on providing support for them during this process and helping them find a new role.

### 8.4.1 Improving people's lives

Lack of access to affordable, quality care is one of the most pressing issues of our time. Climate change is exacerbating this situation and putting the lives of millions of people at risk. At Philips, we are conscious of our responsibilities towards society and the planet. It is our purpose to improve people's health and well-being through meaningful Innovation, As such, we aim to improve the lives of 2.5 billion people a year by 2030. To ensure we remain on track to achieve this goal, we have developed an integrated approach that tells us how many lives have been improved by our products and solutions in a given year. We call this our Lives Improved model.

The Lives Improved model helps us to track our performance on a country-to-country basis in line with UN Sustainable Development Goal 3, allowing us to shape strategies to ensure healthy lives and promote well-being for all at all ages.

In 2022, Philips improved 1.81 billion lives, an increase of around 135 million compared to 2021. This increase was driven by a steady growth of all segments and the inclusion of our Picture Archiving and Communication System (PACS) products in the Lives Improved model. PACS is an image-management software within our Enterprise Diagnostic Informatics business, From a market perspective, we saw significant growth mainly in Latin America, North America, Asia Pacific, Iberia, Middle East & Turkey, and Africa.

Philips believes that improving access to healthcare requires meaningful innovation. It also requires a deep understanding of the relationship between all stakeholders and their specific needs in underserved communities to truly make a difference and help improve access to healthcare. We have an additional commitment to improve the lives of 300 million people in underserved communities with our health-related products by 2025, rising to 400 million by 2030. This commitment allows us to increase our focus on those populations where we can make a positive impact by providing access to effective and affordable healthcare for those in greatest need. By combining the strengths of Philips, Philips Ventures, Philips Foundation, and its partners, we can provide better healthcare and improve health outcomes for all. In 2022, our health-related solutions improved the lives of 202 million people in underserved markets (an increase of 35 million compared to 2021).

For more information, please refer to our Lives Improved methodology document.


#### Lives Improved per market

The following table shows the number of Lives Improved per market.

Market	Lives Improved (million) 1)	Population (million) 2)	Saturation rate (as % of population)
Africa	29	1,340	2%
ASEAN & Pacific	125	976	13%
Benelux	26	30	87%
Central & Eastern Europe	79	164	48%
Germany, Austria & Switzerfand	84	101	83%
rance	44	68	64%
Greater China	496	1,442	34%
berla	47	58	81%
Indian Subcontinent	92	1,610	5%
Italy, Israel & Greece	47	81	58%
Japan	48	125	38%
Latin America	158	654	24%
Middle East & Turkey	72	378	19%
Nordics	19	28	68%
North America	360	369	98%
Russia & Central Asia	50	252	20%
UK & Ireland	41	73	56%

#### Philips Group 1.81 billion lives improved





Lives improved by Philips well-being products and solutions

Double counts eliminated

## 8.4.2 Workforce of the Future

In 2022, transforming our organization and workforce for the future remained a key pillar of our People strategy. We are operating in a fast-changing landscape and adapting to changes in the nature of work accelerated by the pandemic. Moreover, at the end of 2022, a company-wide change initiative was launched. This requires us to continuously evolve capabilities in support of our business transformation. Our focus on the Workforce of the Future helps us attract, onboard, develop and retain a workforce that is fit for today and future with the skills and capabilities to successfully deliver on our strategic imperatives.

We staff our positions based on assessed behavior, potential and capabilities. In 2022, we filled 71% of our Director-level and more senior positions from within the company. We ensure our candidates are high performers with strong potential - more than 69% of all internal vacancies were filled by appointing top performers. We supplement this internal growth with targeted external hiring, bringing in employees with the behaviors and capabilities we require for our Workforce of the Future.

### Strategic Capability Building

We apply an enterprise-wide Strategic Workforce Planning approach, which all businesses, markets and functions adopt as part of the strategic planning cycle, to identify and develop the capabilities needed to realize our ambitions as a health technology company. This approach recognizes that capabilities are complex, with people, processes and

<sup>&</sup>lt;sup>1)</sup> Source: Philips, double counts eliminated <sup>2)</sup> Source: The World Bank, CIA Factbook & Wikipedia

systems being developed holistically. In 2022, we strengthened our focus on strategic priorities and top talent and used the lens of strategic enterprise capabilities to streamline our talent attraction, onboarding, and development initiatives.

#### Total Workforce Strategy

We continue our Total Workforce Strategy, which considers all sources of skills, capabilities, locations and changes in the labor market in order to deliver the Workforce of the Future. Our Right Shoring & Sourcing methodology is used to implement this strategy. This methodology steers improvements in workforce composition towards the 'right shore' (onshore, nearshore and offshore) and the 'right source' (employees, contingent workers and outsourced). The program has delivered € 20 million in savings in 2022.

We continue working with the Freelance Management System, which covers India, Netherlands, Germany and the USA. By advertising opportunities for freelancers on our own career site alongside employee jobs, in 2022 we filled 48% of all our freelancer roles without having to go through staffing agencies.

Our Philips-wide Graduate Development Program (GDP) continues to perform well and has increased from 40 participants in 2021 to 285 in 2022. The GDP lasts two years and includes three job rotations, as well as offering the graduates a comprehensive learning and development track and access to career centers to help guide future steps. We continue focusing on campus hiring, with 901 campus hires in 2022. Philips also offered meaningful work experience to 1,822 interns in 2022, and they formed a critical source of our graduate hires – with 55% of all graduate hires having been an intern with us prior.

#### 8.4.3 Inclusion & Diversity

As a health technology leader, we attach great importance to the health and well-being of our workforce and to creating an environment of inclusion and belonging, where all employees feel psychologically safe. Our company's success depends on our employees feeling valued, respected, and empowered to contribute fully. We are a diverse team made up of some 77,000 individuals across over 100 countries, all with different backgrounds, perspectives, and experiences. We fully value and leverage these differences to ensure that creativity and innovation can flourish. Philips' commitment towards Inclusion & Diversity is reflected in our General Business Principles and the company-wide Inclusion & Diversity Policy and Fair Employment Policy.

#### Representation

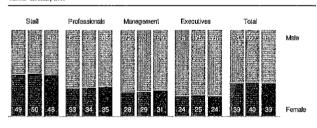
We continue to put in place measures to enhance representation of diverse talent at all levels within the organization, and to ensure that representation at senior management levels reflects the diversity of our stakeholders, including consumers, our customers and their patients.

To this end, in 2022, Philips restated its commitment to having 35% of senior management positions held by women, by the end of 2025. Senior management positions (including senior directors and executives) amount to approximately 1,300 employees. As of year-end 2022, we had reached our initial goal (set in 2020) of a 30% representation of women in senior management.

Our Supervisory Board has adopted the Diversity Policy for the Supervisory Board, Board of Management and Executive Committee, which also includes the Supervisory Board's aim that at least one-third of the members of each of the Board of Management and the Executive Committee are women and at least one-third are men. For more information on the Diversity Policy, please refer to Report of the Corporate Governance and Nomination & Selection Committee. At year-end, none of the three members of the Board of Management were women, and two out of the other nine members of the Executive Committee were women. These numbers reflect a slight decline compared to previous years (2021: 3 out of 13; 2020: 3 out of 15), pending expected announcements of new leaders. The company generally seeks to fill vacancies by considering candidates that bring a diversity of (amongst others) gender, and it is noted that the selection of candidates is based on merit and there have been and may be pragmatic reasons – such as other relevant selection criteria and the availability of suitable candidates – that have impacted the achievement of our gender diversity goals.

Long-term inclusion & Diversity ambitions are embedded in our People strategy. In our ongoing effort to increase transparency and accountability, we are sharing data on the representation of women throughout our businesses, markets and functions, including a monthly review with the Executive Committee. We closely monitor the inflow, advancement and outflow of talent, which makes it possible to customize goals and intervene where appropriate. We continue various initiatives around unconscious bias, health and well-being, inclusion and development of underrepresented talent.

Philips Group Gender diversity in % 1)



<sup>1)</sup> Includes Comestic Appliances

### Global Diversity Council

Our Global Diversity Council is comprised of 10 senior leaders representing our businesses, markets and functions. The Council provides governance and oversight on diversity efforts, promotes company-wide behavior change, and communicates on progress. Additionally, every Council member is an Executive Sponsor to one of our Employee Resource Groups.

### **Employee Resource Groups**

Since 2016, Employee Resource Groups (ERGs) provide an inclusive space for employees to support and care for one another, develop skills, experience meaningful cultural connections, expand their knowledge, all while strengthening relationships among the Philips community.

Philips currently has 13 ERGs globally, with over 7,000 employees participating: Able & Allies; Asian Employee Resource Group; Black Employee Resource Group; #BeTheChange Network; Caregivers Network; Future Leaders and Rising Employees; Latinx Employee Resource Group; Middle Eastern Employee Resource Group; Philips Empowering Parents; Philips Women Lead; Pride Network; Veterans and Family Coalition; and Neurodiversity Network.

### Health & Well-being

In 2022, we embedded our health and well-being framework further across our businesses, markets and functions. We continued to address mental health by rolling out the Employee Assistance Program (EAP), extending the service to a further 25 countries, including crisis support for Ukraine and Poland.

We grew our Mental Health Champion program to 180 Champions across the globe, providing accredited training for peer-to-peer confidential support. We also encouraged leader-led dialogues on mental health, to remove stigma and help engender a sense of psychological safety.

Our efforts culminated in World Mental Health Day, with a variety of virtual mental well-being sessions and self-care tips that engaged employees from across our markets. In collaboration with Philips University, the Philips Energy Management well-being program was further extended across the organization.

#### **Building Capability**

In 2022, we continued the deployment of Unconscious Bias training across the organization while focusing new content on Allyship, Resilience and Psychological Safety. In North America, we launched four mandatory e-learnings, reaching our 20,000 employees in this market.

#### External awards

Many stakeholders, including customers and potential partners and employees, view third-party assessments as objective indications of how well we are demonstrating the strength of our commitment. Awards received in 2022 included; Forbes Best Employers for Women; Forbes Best Place to Work in America; Forbes World Best Employers; and 100% Human Rights Campaign's Corporate Equality Index.

#### 8.4.4 Our culture

Culture is foundational to achieving our strategic ambitions. Our behaviors create a shared understanding of how we all need to act in order to live up to our purpose of improving the lives of people around the world. All Philips employees are expected to commit to living our behaviors – customers first, patient safety, quality and integrity always, team up to win, take ownership to deliver fast, and be eager to improve and inspire – every step of the way. As we evolve our culture, we will drive patient- and people-centricity, accountability and empowerment, transparency and execution rigor in order to become an industry-leading player in HealthTech.

As we continue strengthening our position as a focused leader in health technology, leading with open, respectful and caring communication is critical. We foster a culture within Philips that will help us achieve operational excellence and extend our solutions capability to address our customers' unmet needs. Patient safety and quality are at the heart of our purpose. To further strengthen our patient-and people-centric culture, we launched in 2022 a company-wide 'Accelerating Patient Safety & Quality' culture program. We also foster an inclusive and psychologically safe environment where our people feel valued for who they are and for their contributions. We do this through our rich Well-being offering, as well as a 'Speak Upi' campaign in 2022. As a health technology leader, the health and well-being of our people is imperative for success.

In the wake of the evolving external economic, geopolitical, and global health situation, we remain flexible in our ways of working, making use of learnings developed through the COVID-19 pandemic. We have embraced a hybrid working model that offers greater flexibility and improved collaboration across teams. Our new ways of working are defined by three goals:

- · Embracing flexibility: Making innovative choices for how and where to work, allowing more autonomy for our employees.
- Being at our best: Caring for ourselves, each other and our customers, patients and consumers. This means prioritizing our own well-being, as well as making time for personal growth and development.
- Impactful collaboration: Creating moments to come together, supporting employees' sense of connection and belonging, so we can build strong teams, generate ideas and solve problems.

All of the above underpins how we lead, engage, hire and develop our employees. We have been focusing on well-being, deepening our leadership asks into the organization and supporting our culture shift as a leading innovative, customer-focused health technology company.

We are building an organization that is fit for today and the future with the skills and capabilities needed to successfully deliver on our strategic imperatives. We attract, onboard and retain the best talent to accelerate our business transformation.

#### 8.4.5 Employee engagement

We continue to keep a close pulse on our employee sentiment through our quarterly Employee Engagement Survey. In 2022, average employee engagement scores remained high at 77% in line with the Fortune 500 benchmark. However there was a decline in overall engagement levels in the second half of 2022. This feedback does not come as a surprise given the recent challenges that the company has encountered and the announcement of productivity measures.

Philips Group	
Emulance Exercises	Inda

graph to the first of the first	2020	2021	2022
Favorable	79%	79%	77%
Neutral	14%		15%
Unfavorable	7%	7%	8%

In a challenging business environment, we listened actively to our employees to provide them with greater clarity on future direction and proactively deal with change to meet our customer and patient needs. Using the Customer Experience index we look at how well employees think we orient ourselves to customer needs. These inputs are actively exchanged with the customer experience team to design and work on related programs.

Our employee engagement is primarily driven by how proud our employees feel to work for Philips, as well as feeling that they can be themselves and have trusting relationships at work. Another significant factor driving engagement is our high scores on the Inclusion & Diversity Index, which stays above the Industry Benchmark.

### 8.4.6 Employment

The total number of Phillips Group employees was 77,233 at the end of 2022, compared to 78,189 at the end of 2021, a decrease of 956 FTE.

Together with the announcement of our Q3 results in October 2022, we had to take the difficult decision to reduce our workforce by approximately 4,000 roles globally. This was followed in January 2023 by the announcement of a further reduction of our workforce by an additional 6,000 roles globally. As we go through this change, we do it with the utmost care and respect for our people, with a strong focus on supporting them in finding a new role.

Subject to local country legislation, our support offers include:

- · Social Plan or respective severance policy
- Outplacement services and support through our Employee Assistance program
- Work placement agency, where applicable, for an Employment-to-Employment support
- Redeployment where possible as applicable by local legislation and in the context of the hiring restrictions

### Philips Group

Employees per segment in FTEs at year-end

and the state of t	2020	2021 2022
Diagnosis & Treatment	32,193	32,390 32,904
Connected Care	15,866	17,751 16,673
Personal Health	10,253	10,134 9,319
Other	16,689	17,913 18,337
Philips Group	75,001	78,189 77,233

	 2020	2021 2022
Balance as of January 1	73,311	75,001
Consolidation changes:		70.00 pt. 10.00
Acquisitions	72	2,594 87
Divestments		(744) (33)
Other changes	 1,618	1,338 (1,010)
Balance as of December 31	75,001	78,189 77,233

#### Geographic footprint

Approximately 58% (2021: 59%) of the Philips workforce is located in mature geographies and 42% (2021: 41%) in growth geographies. In 2022, the number of employees in mature geographies decreased by 1,774. The number of employees in growth geographies increased by 819.

#### Philips Group

Employees per geographic cluster in FTEs at year-end

	2020	2021 2022
Western Europe	19,925	19,775 19,297
North America	21,118	21,807 20,618
Other mature geographies	4,664	4,683 4,576
Mature geographies	45,707	46,265 44,491
Growth geographies	29,294	31,923 32,742
Philips Group	75,001	78,189 77,233

#### Employee turnover

In 2022, employee turnover amounted to 17.5%, of which 11.1% was voluntary, compared to 17.5% (10.0% voluntary) in 2021. External benchmarks show that our voluntary employee turnover remains in line with similar-sized companies, and that we are reasonably successful in retaining our employees.

### Philips Group

Staff Professionals Management Executives Total
Female 13.2% 16.7% 16.6% 22.4% 19.6%
Male         19.5%         14.5%         14.5%         17.5%         16.2%           Philips Group         21.3%         15.3%         14.5%         18.7%         17.5%
Philips Group 21.3% 15.3% 14.5% 18.7% 17.5%

#### Philips Group Voluntary turnover 2022

Staff Professionals Management Executives	Total
Female         12.9%         11.6%         9.28         11.8%           Male         11.8%         9.9%         8.2%         7.1%	12.2%
Philips Group 12.3% 10.5% 8.5% 8.2%	11.1%

### 8.4.7 Equal opportunities and equal pay

Philips is committed to ensuring equal pay for equal work. In the Netherlands, Philips was certified for Gender Equality by Economic Dividends for Gender Equality (EDGE) in 2021. The study did not find a gender pay gap that exceeds the threshold as set by EDGE. Philips continues to study gender pay parity using EDGE methodology. Many countries in which Philips operates have already undertaken pay equity reviews, for example in Australia, UK, Sweden, India and certain US states. In the US, Philips will be executing a company-wide Pay Equity Project during 2023, originally scheduled for 2022, building on work completed at US state level.

### 8.4.8 Living wage

Phillips can only achieve its aim to improve the lives of 2.5 billion people per year by 2030 if we support and empower our people, so they can be their best and perform effectively. To this end, we conducted a living wage analysis for the fourth year in a row on the lowest salaries in every country in which we currently operate.

The living wage is a concept defined by Anker and Anker (2017) as "Remuneration received by a worker in a particular place sufficient to afford a decent standard of living for the worker and her or his family. Elements of a decent standard of living include food, water, housing, education, healthcare, transport, clothing, and other essential needs, including provision for unexpected events". We combined forces with Valuing Nature, several local NGOs, WageIndicator and other global corporates to develop living wage standards that are complete and have a reliable geographical scope.

Based on the living wage analysis conducted in 2022, all Philips employees received wages and benefits that are consistent with at least the minimum Living Wage standard for an individual. Furthermore, 99% of Philips employees received wages and benefits that are consistent with at least the minimum Living Wage standard for a family (based on reference data from WageIndicator). Assuming no significant changes in reference data, it is expected that the wages of the 1% of employees currently below the family standard will be within that standard in the course of 2023.

### 8.4.9 Health and Safety

In 2022, the safety of our employees remained paramount. However, as the COVID-19 pandemic entered the endemic phase, the centralized controls put in place during the pandemic were relaxed in line with local governments' advice. Control was gradually returned from the Group Crisis Operations Team to the local Crisis Management Teams. As Philips started to resume normal operations, office occupancy started to rise and business travel restarted. However, critical control measures were maintained, including maintaining safety stocks of PPE, and the internal website containing guidance was updated regularly. Campaigns and advice concerning the importance of vaccinations was promoted widely. Philips has emerged from the pandemic with a good record of management and control that restricted the impact of the pandemic on employees and the

At Philips, we strive for an injury-free and illness-free work environment. Since 2016, the Total Recordable Cases (TRC) rate has been defined as a Key Performance Indicator (KPI). A TRC is a case where an injured employee is unable to work for one or more days, has medical treatment, or sustains an industrial illness. We set yearly TRC targets for the company, businesses and industrial sites.

We recorded 172 TRCs in 2022, a 19% decrease compared to 213 in 2021. While our workforce continued to expand in 2022, the TRC rate decreased from 0.29 per hundred FTEs in 2021 to 0.23 in 2022.

In 2022 we recorded 81 Lost Workday Injury Cases (LWIC). These are occupational injury cases where an injured person is unable to work for one or more days after the injury. This represents a 29% decrease compared with 1.14 in 2021. The LWIC rate decreased to 0.11 per 100 FTEs in 2022, compared with 0.16 in 2021. The number of Lost Workdays caused by injuries decreased by 216 days (5%) to 4,020 days in 2022.

### 8.4.10 Philips Foundation

Stichting Philips Foundation, an independent foundation organized under Dutch law, is a registered charity established in 2014. In 2022, Royal Philips supported the Philips Foundation with a contribution of EUR 6.7 million, and provided the operating staff as well as the expert assistance of skilled employees in the execution of the Foundation's programs.

The Philips Foundation's mission is to reduce healthcare inequality by providing access to quality healthcare for underserved communities through meaningful innovation. It does this through the provision and application of Philips' healthcare expertise, innovation power, talent and resources and by financial support. Together with key partners around the globe (Including respected NGOs such as Red Cross organizations, UNICEF, Amref and Save the Children), the Philips Foundation seeks to identify challenges where a combination of Philips expertise and partner experience can be used to create meaningful solutions that have an impact on people's lives.

#### 8.4.11 Working with stakeholders

In organizing ourselves around customers and markets, we conduct dialogues with our stakeholders in order to explore common ground for addressing societal challenges, building partnerships and jointly developing supporting ecosystems for our innovations around the world.

#### 8.5 Governance

#### 8.5.1 Corporate governance structure

Koninklijke Philips N.V. (Royal Philips), a company organized under Dutch law, is the parent company of the Philips group. Its shares have been listed on the Amsterdam stock exchange (Euronext Amsterdam) since 1912. Furthermore, its shares have been traded in the United States since 1962 and have been listed on the New York Stock Exchange since 1987.

Royal Phillips has a two-tier board structure consisting of a Board of Management and a Supervisory Board, each of which is accountable to the General Meeting of Shareholders for the fulfillment of its respective duties.

The company is governed by Dutch corporate and securities laws, its Articles of Association, and the Rules of Procedure of the Board of Management and the Executive Committee and of the Supervisory Board respectively. Its corporate governance framework is also based on the Dutch Corporate Governance Code (dated December 8, 2016) and US laws and regulations applicable to Foreign Private Issuers. Additionally, the Board of Management has implemented the Philips General Business Principles (GBP) and underlying policies, as well as separate codes of ethics that apply to employees working in specific areas of our business, i.e. the Financial Code of Ethics and the Procurement Code of Ethics. Many of the documents referred to are published on the company's website and more information can be found in Our approach to risk management.

Please also refer to Corporate governance where the main elements of the company's corporate governance structure have been addressed.

#### 8.5.2 Philips Business System

Our operating model – the Philips Business System (PBS) – Integrates key aspects of how we operate – from our strategy, governance, organizational design, processes and systems, to our people and team practices, and our culture and performance management.

Towards the end of 2022 we initiated the process of simplifying the way we work to drive accountability and agility, and to unlock significant productivity and margin gains. This simplification – with end-to-end accountable businesses supported by a much leaner Group layer and a culture of patient and people centricity, innovation impact and clear accountability – is a primary enabler to drive flawless execution.

It is designed to help us to fulfill our purpose of improving the health and well-being of billions of people and ensure the highest standards of quality and integrity in everything we do.

### 8.5.3 Quality & Regulatory and patient safety

Enabling the delivery of patient-centric, safe and high-quality care – the essence of patient safety and quality – is inextricably linked to Philips' purpose to improve the health and well-being of people through meaningful innovation. Patient safety and quality management represents the very foundation of our license to operate as a health technology company. Compliance with quality and regulatory standards is a pre-requisite for ensuring patient safety, which is Philips' highest priority.

Philips' reputation – and ultimately our long-term business continuity and success – fully depends on the quality and safety of our products, services and solutions for patients, customers and consumers, and on our compliance with global regulations and standards. This has never been more crucial than in this last year as we continued to remediate the devices included in the Philips Respironics recall: see section below, 'Philips Respironics voluntary recall notification'.

Acting with due urgency, in 2022 we accelerated our focus on patient safety and quality, with the goal of achieving and maintaining the highest level of quality. We upgraded the Quality & Regulatory leadership team with emphasis on medical technology expertise; over 90% of the renewed team has direct industry experience. We further strengthened our Post Market Surveillance global complaint handling organization and improved ways of working; this represents a significant milestone toward improving investigation and issues reporting and moving away from transactional elements of complaint handling. In addition, Philips continued to focus on harmonizing processes and enhancing the quality culture across the enterprise. Activities include training approximately 77,000 employees throughout the world on key process changes and refreshers on quality and regulatory topics.

As a global business, we must ensure compliance with various and evolving regulations and standards. In the dynamic medical technology industry, we also must stay ahead of innovation and trends such as data privacy and cybersecurity. This involves increased levels of investment to meet the competitive demands and evolving regulatory compliance activities in such areas as secure electronic transmission and storage solutions for protected personal information, protected health information, financial information, intellectual property, and other sensitive information related to our customers, consumers, patients, and workforce. For information on how Philips manages cybersecurity risk, please refer to Operational risks.

### Quality

Quality is an integral part of the leadership and culture at Philips. Philips is committed to delivering the highest quality products, services and solutions, which are compliant with all applicable laws and quality and safety standards. We continuously strive to raise our performance in ensuring quality, which is demonstrated by the continued, substantial investment to embed quality through standardization and adoption of industry best practices throughout our Quality Management Systems and enhanced capabilities

Through quality system improvement program activities, our aim is to enhance consistency in how we work, collaborate, and make decisions. Our critical Accelerating Patient Safety & Quality program initially focused on awareness and compliance improvements, triaging, and process design. Examples of improvements include reducing and consolidating our Quality Management Systems from 107 to 75 by year-end 2022, with further reductions planned. In 2022 we harmonized and improved consistency for a significant number of processes across Philips to enhance our best practices and implemented standard education programs tailored to specific roles plus many mandatory all-employee, quality-related courses for capability building and to demonstrate compliance. The program is now focused on further strengthening design and product reliability, and patient safety and quality culture and competencies, while continuing efforts reducing complexity. This is an ongoing journey of continuous improvement and we expect our plans to yield demonstrable progress starting in 2023.

In 2022, we updated our Quality Policy, which expresses our overall intention and direction with respect to quality. Established by management with executive responsibility, it states our objectives for, and commitment to, quality. Everyone at Philips is responsible for understanding, implementing, and maintaining the Quality Policy, and all employees now have patient safety and quality as one of five key KPIs. Underscoring leadership's continued commitment, all Philips business leaders are held accountable for patient safety and quality, and performance on Quality metrics will be part of the remuneration of all Philips Executives.

### Regulatory compliance

As required by global regulatory requirements, Philips actively maintains Quality Management Systems that establish procedures, processes and documentation to ensure quality at each stage of the product lifecycle. These requirements outline actions from product design and pre-market submissions, production, operations, distribution, servicing and post-market management and oversight in every market we serve. These requirements include those from national government regulatory authorities (e.g. the

US Food and Drug Administration and China National Medical Products Administration), Notified Bodies, and National Competent Authorities in the EU.

Products that we introduce to the market often must undergo pre-market regulatory review (e.g. pre-market approval (PMA), pre-market notification (510(k), or *de novo* authorization) before they can be marketed and sold in the USA as an FDA-regulated device, subjected to Notified Body review in the EU for a CE Mark, and subjected to review in China by the National Medical Products Association. If the regulatory body reviewing the submission determines that the required supporting data has not been provided, further data may be required to obtain the clearance or approval, which could prolong the process to market the product. During the lifecycle of a cleared/approved device, any modification that could significantly affect its safety or effectiveness, or that would constitute a new or major change in its intended use, may require a further regulatory submission and review. Regulatory bodies require to determine whether the proposed change requires a submission, but can review any such decision and disagree with a manufacturer's determination. If the regulatory body disagrees with a manufacturer's determination regarding whether a new submission is required for the modification of an existing device, they can require the manufacturer to cease marketing and/or recall the modified device until the relevant approval/clearance is obtained. In addition, in these circumstances, significant regulatory fines or other penalties may be imposed.

We also must comply with the EU's Waste from Electrical and Electronic Equipment (WEEE), Restriction of Hazardous Substances (RoHS), and Registration, Evaluation, Authorization and Restriction of Chemicals (REACH), Energy-using Products (EuP), and other product safety regulations.

#### Post-market Regulation

After a device is cleared or approved for marketing, numerous and pervasive regulatory requirements continue to apply. In the USA these include;

- · establishment of registration and device listing with the FDA;
- Quality System Regulation (QSR) requirements, which require manufacturers, including third-party manufacturers, to follow stringent design, testing, control, documentation and other quality assurance procedures during all aspects of the design and manufacturing process;
- labeling regulations and restrictions, including, for example, prohibitions against the promotion of investigational products, the promotion of "off-label" uses
  of cleared or approved products, or the use of false, misleading or unsubstantiated claims or statements;
- · requirements related to promotional activities;
- clearance or approval of product modifications to 510(k)-cleared or, de novo-authorized devices that could significantly affect safety or effectiveness or that would constitute a major change in intended use of one of our cleared devices, and approval of certain modifications to PMA-approved devices;
- medical device reporting regulations, which require that a manufacturer report to the FDA if a device it markets may have caused or contributed to a death or serious injury, or has malfunctioned and the device or a similar device that it markets would be likely to cause or contribute to a death or serious injury, if the malfunction were to recur:
- correction, removal and recall reporting regulations, which require that manufacturers report to the FDA field corrections and product recalls or removals if
  undertaken to reduce a risk to health posed by the device or to remedy a violation of the FDCA that may present a risk to health;
- the FDA's notification and recall authority, whereby the agency can order a device manufacturer to take certain actions if the FDA determines the
  manufacturer's device presents an unreasonable risk of substantial harm to public health, such as: provide notice to users and other affected stakeholders;
  submit a plan for the repair, replacement or refund of devices; or recall the device from the market;
- post-market surveillance activities and regulations, which apply when deemed by the FDA to be necessary to protect the public health or to provide additional
  safety and effectiveness data for the device.

Our manufacturing processes are required to comply with the applicable portions of the QSR and/or ISO13485, which cover the methods and the facilities and controls for the design, manufacture, testing, production, processes, controls, quality assurance, labeling, packaging, distribution, installation and servicing of finished devices intended for human use. The QSR also requires, among other things, maintenance of a device master file, device history file and complaint files. As a manufacturer, we will be subject to periodic scheduled or unscheduled inspections by the FDA, Notified Bodies or other relevant regulatory bodies. Our failure to maintain compliance with the QSR or ISO 13485 requirements could result in the shut-down of, or the imposition of restrictions on, our manufacturing operations, imposition of an import alert, or the recall or seizure of our products, which would have a material adverse effect on our business. The discovery of previously unknown problems with any of our products, including unanticipated adverse events or adverse events of increasing severity or frequency, whether resulting from the use of the device within the scope of its clearance or off-label by a physician in the practice of medicine, could result in restrictions on the device, including the removal of the product from the market or voluntary or mandatory device recalls.

In the USA, the FDA has broad regulatory compliance and enforcement powers, which it can impose on its own or in coordination with the Department of Justice (DoJ), which has separate enforcement authority. If the FDA determines that we failed to comply with applicable regulatory requirements, it may lead to any of the following sanctions:

- · warning letters, untitled letters, fines, injunctions, consent decrees and civil penalties;
- orders to issue notifications to users and other stakeholders, or to submit to the FDA a plan for the repair, replacement or refund of devices;
- recalls, withdrawals or administrative detention or seizure of our products;
- operating restrictions or partial suspension or total shutdown of production;
- refusing or delaying requests for 510(k) marketing clearance, de novo authorization, or PMA approvals of new products or modified products;
- withdrawing 510(k) clearances, de novo authorizations, or PMA approvals that have already been granted;
- · refusal to grant export approvals for our products; or
- · criminal prosecution.

### European Union Medical Device Regulation

The European Union Medical Device Regulation (EU-MDR) passed its date of application (May 26, 2021). For a portion of the portfolio, we used the available grace period, where products that were placed on the market under the predecessor of the EU-MDR, the European Union Medical Device Directive (EU-MDD), can continue to be placed on the market if meeting a subset of EU-MDR requirements in addition to the EU-MDD requirements. Reasons for this include stock depletion management and Notified Body capacity limitations. Throughout 2022, we made progress in transitioning some of the portfolio to become EU-MDR-compliant. We also started registering our entities and medical devices in the European Database for Medical Devices (EUDAMED) on a voluntary basis.

As the global regulatory environment continues to evolve, we are working to address the impact on cost, time and resources needed to obtain future approvals, and our ability to maintain existing approvals for our products, services, and solutions.

### Philips Respironics voluntary recall and consent decree

On June 14, 2021, Philips' subsidiary, Philips Respirances, initiated a voluntary recall notification in the United States, and field safety notice outside the United States, for certain sleep and respiratory care products to address identified potential health risks related to the polyester-based polyurethane (PE-PUR) sound abatement foam in these devices.

This recall let down the patients who depended on them, as well as their caregivers, and we are deeply sorry for that. We are treating this matter with the highest possible seriousness and are working to address this issue as efficiently and thoroughly as possible.

- 1. Following the substantial ramp-up of production, service and repair capacity in 2021 and 2022, by year-end 2022 around 90% of the production required for the delivery of replacement devices to patients had been completed. In order to expedite the completion of the recall, Philips Respironics will increase the proportion of new replacement devices.
- 2. Working with five certified, independent testing laboratories in the US and Europe and other third-party qualified experts and an external medical panel, we have been conducting a comprehensive test and research program on the PE-PUR foam to better assess and scope the potential patient health risks related to possible emissions of particulate from degraded foam and Volatile Organic Compounds related to the first-generation DreamStation devices. We provided an update to healthcare providers, patients, and other stakeholders in June 2022 and December 2022, outlining encouraging test results for the first-

generation DreamStation (DS1), which accounts for over two thirds of the sleep therapy devices subjected to the recall.

The company developed and began executing a comprehensive plan to replace the PE-PUR sound abatement foam used in earlier-generation devices, with the new material used in next-generation products such as DreamStation 2, which was cleared by the US FDA and approved by many competent authorities around the world. Philips Respironics has regularly been communicating progress to regulators and competent authorities around the world, as well as customers, clinicians, and patients, to complete the needed repairs and replacements associated with this recall. In certain circumstances, the products in question may be replaced or financially compensated rather than repaired.

While third-party lab and internal testing efforts are ongoing, the company will continue with the remediation activities for all devices and continues to communicate with customers through a variety of channels.

3. Philips Respironics will also continue to monitor complaints received following the recall/field safety notice via our Quality Management System, in accordance with the medical devices regulations and laws in the markets that we serve.

Following the FDA's inspection of a Phillips Respironics manufacturing facility in connection with the recall and the subsequent inspectional observations, the US DoJ, acting on behalf of the FDA, began discussions with Phillips in July 2022 regarding the terms of a consent decree to resolve the identified issues. Phillips is engaged in ongoing discussions with FDA and DoJ on the proposed consent decree. For more information, see Note Contingencies.

### Consent decree -- ECR

In October 2017, Philips North America LLC reached agreement on a consent decree with the US Department of Justice, representing the Food and Drug Administration (FDA), related to compliance with current good manufacturing practice requirements arising from inspections conducted in 2015 and prior, focusing primarily on Philips' Emergency Care & Resuscitation (ECR) business operations in Andover, Massachusetts, and Bothell, Washington.

Following a successful inspection in Bothell, Washington, in April 2020, the FDA determined that Philips had met the conditions for resuming manufacturing and distribution of defibrillators in the US. The consent decree remains in effect for several years, during which the Emergency Care (formerly Emergency Care & Resuscitation) business will be subject to a series of annual assessments by an independent expert. Hospital Patient Monitoring (formerly Monitoring & Analytics), also named in the consent decree, is also under a heightened level of scrutiny over the same period.

Substantial progress continues to be made in our compliance efforts. In August 2021, the FDA inspected Emergency Care in Bothell as a consent decree follow-up. Three observations (Form 483) were issued and subsequently remediated and reported to the FDA. The FDA later presented Emergency Care with four Establishment Inspection Reports dating back to 2015, signaling the closure of the four open inspections. There was a consent decree follow-up inspection in October 2022, resulting in three observations (Form 483). These will soon be reported as fully remediated.

We cannot predict the outcome of this matter, and the consent decree authorizes the FDA, in the event of any violations in the future, to order us to cease manufacturing and distributing Emergency Care or Hospital Patient Monitoring devices, recall products, pay liquidated damages, and take other actions. We cannot currently predict whether additional monetary investment will be incurred to resolve this matter or the matter's ultimate impact on our business.

#### 8.5.4 Remuneration policy

Our remuneration policy is designed to encourage employees to deliver on our purpose and strategy and create stakeholder value, and to motivate and retain them. Our executive long-term incentive plan includes environmental and social commitments. A description of the composition of the remuneration of the individual members of the Board of Management and the Supervisory Board is included in Report of the Remuneration Committee.

### 8.5.5 General Business Principles

While pursuing our business objectives, we aim to be a responsible partner in society, acting with integrity towards our employees, customers, business partners and shareholders, as well as the wider community in which we operate. Everyone at Philips is expected to always act with integrity, and Philips rigorously enforces compliance of its General Business Principles (GBP) throughout the company.

In the highly regulated world of healthcare, integrity requires in-depth knowledge of the applicable rules and regulations and a sensitivity to healthcare-specific issues. The GBP incorporate and represent the fundamental principles by which all Philips businesses and employees around the globe must abide. They set the minimum standard for business conduct, both for individual employees and for the company and our subsidiaries. Our GBP also serve as a reference for the business conduct we expect from all our business partners.

The GBP also include principles which set our integrity standard on inside information, aiming to prevent trading on or disclosure of non-public information, the publication of which would be likely to have a significant influence on the trading price of Philips securities or securities of companies that Philips is seeking to acquire. More specifically, Philips has adopted Rules of Conduct with respect to trading in Philips securities to promote compliance with applicable insider trading and other market abuse laws, rules and regulations, in particular the EU Market Abuse Regulation. The Rules of Conduct apply to all employees, the members of the Board of Management and the Supervisory Board of Royal Philips.

Translations of the GBP text are available in 30 languages, allowing almost every employee to read the GBP in their native language. Detailed underlying policies, manuals, training, and tools are in place to give employees practical guidance on how to apply and uphold the GBP in their daily work environment. Details can be found at www.philips.com/gbp.

In 2022, a total of 706 concerns were reported via Philips Speak Up (Ethics Line) and through our network of GBP Compliance Officers. This represents an increase of 16% from the total of 610 concerns in the previous reporting period (2021).

While this is a continuation of the upward trend, the increase is flattening. Specifically in 2022, we once more focused on increasing awareness on integrity and on the importance of speaking up, following up on the conclusions of the deep-dives executed after our 2021 biennial Business Integrity Survey. We believe the upward trend in reporting remains in line with our multi-year efforts to encourage our employees to express their concerns, whilst realizing that the extraordinary business conditions in the past few years make it imprudent to draw any specific conclusions from these numbers.

More information on the Philips GBP can be found in Risk management.

### 8.5.6 Risk management approach

Risk management and control forms an integral part of the Philips business planning and performance review cycle. The company's risk management policy and framework are designed to provide reasonable assurance that its strategic and operational objectives are met, that legal requirements are complied with, and that the integrity of the company's financial reporting and its related disclosures is safeguarded. Please refer to Risk management for a more detailed description of Philips' approach to risk management (including Internal Control over Financial Reporting), risk categories and factors, and certain specific risks that have been identified.

With respect to financial reporting, a structured self-assessment and monitoring process is used company-wide to assess, document, review and monitor compliance with Internal Control over Financial Reporting. On the basis of the outcome of this process, the Board of Management confirms that: (i) the management report (within the meaning of section 2:391 of the Dutch Civil Code) provides sufficient insights into any failings in the effectiveness of the internal risk management and control systems; (ii) such systems provide a reasonable level of assurance that the financial reporting does not contain any material inaccuracies; (iii) based on the current state of affairs, it is justified that the financial reporting is prepared on a going concern basis; and (iv) the management report states those material risks and uncertainties that are relevant to the expected continuity of the company for a period of 12 months after the preparation of the report. The financial statements fairly represent the financial condition and result of

operations of the company and provide the required disclosures.

In view of the above, the Board of Management believes that it is in compliance with best practice provision 1.4.2 of the Dutch Corporate Governance Code. It should be noted that the above does not imply that the internal risk management and control systems provide certainty as to the realization of operational and financial business objectives, nor can they prevent all misstatements, inaccuracies, errors, fraud or non-compliances with rules and regulations. The above statement on internal control should not be construed as a statement in response to the requirements of section 404 of the US Sarbanes-Oxley Act. The statement as to compliance with section 404 is set forth in Management's annual report on internal control over financial reporting.

#### 8.5.7 Total tax contribution

To fulfil our company purpose, a responsible tax approach is required. We fully acknowledge our societal role when it comes to paying taxes in the geographies where value is created. We consider our tax payments as a contribution to the communities in which we operate, as part of our social value creation.

Our Approach to Tax sets the standard for our conduct, by which individual employees, the company and its subsidiaries must abide. We consider tax in the context of the broader society, inspired by our stakeholder dialogues, global initiatives of the Organization for Economic Cooperation and Development and United Nations, human rights, international tax laws and regulations and relevant codes of conduct.

Under the ultimate responsibility of the Board of Management, the Chief Financial Officer annually reviews, evaluates, approves and where necessary adjusts Philips' Approach to Tax. Part of our approach is to acknowledge the importance of transparency in respect of our tax contributions. Philips supports and participates in transparency initiatives such as the Dow Jones Sustainability Index (DISI) and the Tax Transparency Benchmark of the Dutch Association of Investors for Sustainable Development (VBDO). Since 2020, we have been providing certain voluntary disclosures about taxes paid and collected in the countries in which we operate. The 2022 Country Activity and Tax Report is published on our website, in addition to, and simultaneously with the disclosures on tax included in this Annual Report.

Philips also endorses the ambitions expressed in the Tax Governance Code published by Dutch employers' organization VNO-NCW. We comply with the principles prescribed in the Code, available at www.yno-ncw.nl/taxgovernancecode, and we have touched upon the elements on this code in our Country Activity and Tax Report.

In 2022, Philips contributed to the communities where we operate through taxes paid (e.g., corporate income tax) and taxes collected (e.g., VAT). Philips' total tax contribution in 2022, amounting to EUR 3,469 million, is presented by tax type in the following table. Please refer to our 2022 Country Activity and Tax Report for more details.

#### Philips Group

Total Contribution 2022 per Tax Type in millions of EUR

Co	rporate income tax					
	paid	Customs duties	VAT 11	Payroll Tax	Other Taxes	Tota
Western Europe	224	10	183	848	68	1,333
North America	80	45	102	846	8	1,081
Other mature geographies	35	3	<b>6</b> 3	134	1	236
Growth geographies	22	86	317	345	48	818
Phillips Group	362	144	664	2,174	124	3,469

<sup>1]</sup> Includes VAT, GST and sales tax.

### 8.6 Philips' ESG performance at a glance

Below we show how Philips performed in 2022 on the 21 Core metrics of the WEF ESG reporting framework, mapped to the three dimensions of our ESG commitments, as well as a number of additional Philips-specific metrics that we consider fundamental to the strategy and operation of our business.

### **Environmental**

Green House Gas (GHG) emissions

100% electricity from renewable sources

0 kilotonnes CO<sub>2</sub>-equivalent (net operational carbon footprint)

### Taskforce on Climate-related Financial Disclosures (TCFD) implementation

Updated 1.5, 2 and 4 °C global warming scenarios and assessed their impact on our supply chain, Philips and customers (disclosed in separate report)

### Land use and ecological sensitivity

1 tonne waste sent to landfill

All 23/23 industrial sites 'Zero Waste to Landfill' at year-end

### Water consumption and withdrawal in water-stressed areas

677,632 m3 total water intake

224,627 m3 in water-stressed areas

### Circular revenues \*)

18.1% of revenues

### Closing the loop \*)

Closed the loop for over 3,400 systems returned to us

### Social

### Lives Improved \*)

1.81 billion, of which 202 million in underserved communities

### Diversity & Inclusion

30% gender diversity in senior management positions

39% gender diversity in total workforce

77% Employee Engagement Index Score \*)

### Pay equality

EDGE-certified for Gender Equality in the Netherlands

### US Nationwide Pay Equity project scheduled for 2023

### Wage level

EUR 6,952 million employee benefit expenses

Philips pays all employees at least a living wage

### Risk for incidents of child, forced or compulsory labor

Addressed in Philips GBP, Supplier Sustainability Declaration and Supplier Sustainability program

## Health & Safety

0.23 Total Recordable Case rate per 100 FTEs 172 Total Recordable Cases

### Training provided

1,880,416 training hours in Philips University 1,009,459 training completions

### Absolute number and rate of employment

77,233 employees

18% turnover

### Supplier development program \*)

296 companies

459,000 employees impacted

### Volunteering \*)

29 new projects in 2022 reaching 26.0 million people

### Governance

### Setting purpose

Philips' purpose is to improve the health and well-being of people through meaningful innovation

### Governance body composition

Philips has a Board of Management and an independent Supervisory Board

### Material issues impacting stakeholders

Detailed double Materiality Analysis performed

#### Anti-corruption

62,000 employees completed General Business Principles training

### Protected ethics advice and reporting mechanisms

Whistleblower mechanism in place

### Integrating risk and opportunity in business processes

Included in Risk Management section

### Economic contribution

EUR 17,827 million revenues EUR 741 million dividend declared EUR 6.7 million contribution to Philips Foundation EUR 103 million government grants

### Financial investment contribution

EUR 2,638 million total tangible assets

EUR 444 million capital expenditures on property, plant and equipment

### Total R&D expenses

EUR 2.1 billion invested in R&D (11.8% of revenues)

### Total tax contribution

EUR 3,469 million

<sup>\*</sup> Philips-specific metric

# 9 Risk management

#### 9.1 Our approach to risk management

#### Vision and objectives

Philips approaches risk management as a value-creating activity that is integral to innovation and entrepreneurship. As such, it is part of the Philips Business System (PBS). Key elements are our risk management governance, Risk appetite, the Risk management process standard, the Philips Business Control Framework, and our General Business Principles (GBP), which are further described in this chapter. There can be no absolute assurance that our risk management will avoid or mitigate all risks that Philips faces. The material risks are described in the section Risk factors.

### Risk management governance

The Executive Committee identifies and manages the risks Philips faces in realizing its objectives. It defines the risk appetite, provides the risk management framework, and monitors the effectiveness thereof. The Risk Management Support Team, consisting of experts on various categories of risk, supports the Executive Committee through regular analysis of the enterprise risk profile and enhancement of the risk management framework. Management is responsible for identifying critical risks and implementing appropriate risk responses within their areas of responsibility. Various functions (such as Internal Control, Quality & Regulatory, Legal, and Group Security) support the management of specific risk areas.

The Internal Audit function assesses the quality of risk management and controls through the execution of a risk-based audit plan, as approved by the Audit Committee of the Supervisory Board. Leadership from the Executive Committee, Businesses, Markets and key Functions meet quarterly with Internal Audit in Audit & Risk Committees to discuss strengths and weaknesses of risk management and controls — as evaluated by internal and external auditors and by means of other (self) assessments — and take corrective action where necessary.

The Disclosure Committee oversees the company's disclosure activities and assists the Board of Management in fulfilling its responsibilities in this respect. The Disclosure Committee ensures that the company implements and maintains internal procedures for the timely collection, evaluation and disclosure of information potentially subject to public disclosure under the legal, regulatory and stock exchange requirements to which the company is subject.

The GBP Review Committee is responsible for the effective deployment of the Philips General Business Principles (GBP) and for generally promoting a culture of compliance and ethics within the company. For more information see below under 'Philips General Business Principles'.

The Security Steering Committee (SSC) and the Group Security function manage security (including cybersecurity) risks. The SSC evaluates and sets the Group's security strategy, issues security policies and evaluates progress and effectiveness. Dedicated security reports are shared with the Executive Committee, the Supervisory Board and external auditors. On a quarterly basis, briefings on cybersecurity risks are provided to the IT Audit & Risk Committee.

The Environmental, Social and Governance (ESG) Committee Initiates, drives and coordinates ESG strategy development, policy setting, disclosures and planning of programs and activities in relation to our ESG commitments and obligations. It administers ESG reporting, monitors progress, assesses risks in relation to ESG and makes recommendations to the Executive Committee on our ESG endeavors.

Philips actively maintains Quality Management Systems (QMS) with the aim of ensuring the quality and safety of product design, manufacturing, distribution, and servicing in compliance with regulation from various government and regulatory agencies, e.g., FDA (US), EMA (Europe), NMPA (China). Our Quality & Regulatory function closely monitors developments in the regulatory fandscape. Through specialist teams at the global, regional or local level, standards and requirements are defined and continuously improved, deployed, and monitored to ensure our employees are aware of and comply with these requirements. Next to continuous improvement a program runs with the aim to accelerate patient safety and quality. A formal quality audit program assesses our organization's compliance with our QMS. Quality & safety is a standard item in personal goal setting and evaluation of all Philips' employees.

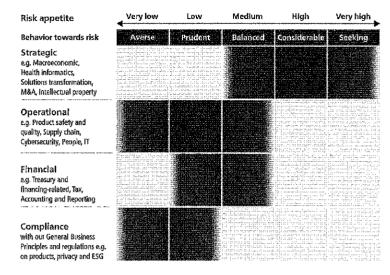
The Supervisory Board oversees Philips' risk management, including the identified risks in relation to the Risk appetite, the response measures put in place and the effectiveness thereof. The Audit Committee and the Quality & Regulatory Committee of the Supervisory Board assist the full Supervisory Board in fulfilling its risk management oversight responsibilities. The Audit Committee reviews the quality of risk management and controls, and the reported findings of internal and external audits. The Quality & Regulatory Committee's role particularly relates to the quality and regulatory compliance of the company's products (including software), services and systems throughout their lifecture.

The Corporate governance chapter of this report addresses the main elements of the company's corporate governance structure, reports on how it applies the principles and best practice provisions of the Dutch Corporate Governance Code and provides other information relevant to risk management governance.

### Risk appetite

The Executive Committee and management seek to manage risks consistently within the risk appetite. Risk appetite is set by the Executive Committee and captured in the risk management policy. It is effectuated through our PBS, of which various elements – such as our strategy, Phillips General Business Principles (GBP) and behaviors, authority schedules, policies, process standards and performance management systems – include or reflect risk-taking guidance.

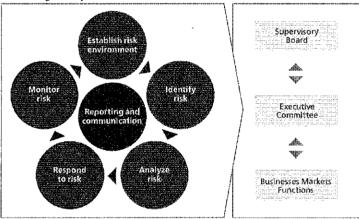
Philips' risk appetite differs depending on the type of risk, ranging from an averse to a seeking approach. Philips operates within the dynamics of the health technology industry and aims to take the risks needed to ensure we continually revitalize our offerings and the way we work. At the same time, Philips is committed to always act with integrity and is averse to risks impacting our GBP, which include (but not limited to) the Philips behavior 'Patient safety, Quality, and Integrity always'. Our employees are expected to ensure compliance with our GBP, laws and regulations and to act in case of concerns or violations to our GBP, please refer to the GBP section below for more information. Philips' Risk appetite for the main risk categories is visualized below. Philips does not classify these risk categories in order of importance.



#### Risk management process

To provide a comprehensive view of Philips' risks, structured risk assessments take place according to the Philips risk management process standard, applying a top-down and bottom-up approach. Our process standard is designed based on the Enterprise Risk Management Framework: Integrating with Strategy and Performance (2017) from the Committee of Sponsoring Organizations of the Treadway Commission (COSO) and on ISO 31000 - Risk Management.

#### Risk management process



Key elements of the Philips risk management process are:

- Management of Businesses, Markets and key Functions perform a risk assessment at least once a year, with updates of the strategic plan, to identify and
  prioritize risks, assign ownership, and implement appropriate risk responses. Risk workshops are conducted with senior management across the company to
  facilitate these risk assessments, and during 2022 several risk workshops were held.
- Senior management discusses and monitors the risk profile and risk response effectiveness at least quarterly in its performance reviews and during Audit & Risk Committees, which cover all Businesses, Markets and selected Functions and at Group level.
- Developments in the enterprise risk profile and management's initiatives to improve risk responses are discussed and monitored during the quarterly meeting
  of the Audit Committee of the Supervisory Board.
- As an integral part of the strategy review, each year the Executive Committee assesses the enterprise risk profile and the potential risk impact versus Group
  risk appetite. The assessment also covers the effectiveness of the risk management framework and potential improvements thereto.
- . The Philips risk profile and the risk management framework are discussed at least once a year with the Supervisory Board.

## Examples of measures taken during 2022 to further strengthen risk management;

- In addition to the continuous improvement of our QMS we run an enterprise-wide program Accelerating Patient Safety and Quality. This program was initiated in 2021 following the Respironics voluntary recall to evaluate and further improve our QMS, our oversight & performance management and our culture where necessary. For more information, refer to the Quality & Regulatory and patient safety.
- An enterprise-wide analysis is conducted regarding detection and reporting of product defects/failures, applying the lessons learned from the Respironics field action to each Philips business.
- Various improvements to our risk management process standards in several risk areas, for example enterprise risk, product risk, and supplier- and supply-chain-related risk.
- Further standardization and alignment of controls and the embedding in the global Philips standard process framework.
- Risk & Compliance (R&C) community building to drive continuous improvement, knowledge sharing, capability building and risk transparency across various
- Strengthening the risk dialogue as an integrated part of regular performance and strategy execution dialogues.
- Continued improvement of our risk management capabilities in security (including cyber, product and supply chain).
- · Extension of our supplier risk management to deeper tiers, and diversified sourcing of high-risk components to further reduce supply dependencies.
- Analysis of global warming and weather scenarios on the geographical footprint of our facilities as well as suppliers', in line with the recommendations of the Task Force on Climate-Related Financial Disclosures.
- Ongoing exploration and capturing of opportunities to use data analytics and automation in controls monitoring, and the ongoing deployment of our governance, risk and compliance IT solutions.

#### Philips Business Control Framework

The Phillips Business Control Framework (PBCF) sets the standard for internal control at Phillips. The objective of the PBCF is to maintain integrated management control of the company's operations and reporting, as well as safeguard compliance with applicable laws and regulations. Phillips has designed its PBCF based on the COSO Internal Control-Integrated Framework (2013).

As part of the PBCF, Philips has implemented a standard set of Internal Controls over Financial Reporting (ICFR). Together with Philips' established accounting procedures, this standard set of internal controls is designed to provide reasonable assurance that assets are safeguarded, that the books and records properly reflect transactions necessary to permit preparation of financial statements, that policies and procedures are carried out by qualified personnel, and that published financial statements are properly prepared and do not contain any material misstatements. In each reporting unit, management is responsible for customizing the controls set for their business, risk profile and operations.

Each year, management's accountability for ICFR is evidenced through the formal certification statement sign-off. Any deficiencies noted in the design and operating effectiveness of ICFR that were not completely remediated are evaluated at year-end by the Board of Management. The Board of Management's report, including its conclusions regarding the effectiveness of ICFR, can be found in this report in the section Management's annual report on internal control over financial reporting.

### Philips General Business Principles (GBP)

The GBP – part of the Phillips Business System – incorporate and represent the fundamental principles by which all Phillips businesses and employees around the globe must abide. They set the minimum standard for our business conduct as a health technology company, for our individual employees and for our subsidiaries. The GBP form an integral part of labor contracts in virtually every country in which Phillips operates, and translations are available in 30 languages. Each year, employees reconfirm their commitment to the code of conduct after completing their GBP e-learning, and there is an additional annual sign-off for Executives. A similar sign-off is in place for Finance and Procurement staff for their respective codes of conduct. Detailed underlying policies, manuals, training, and tools are in place to give employees practical guidance on how to apply and uphold the GBP in their daily work.

The GBP Review Committee is responsible for the effective deployment of the GBP and for generally promoting a culture of compliance and ethics within the company. The Committee is chaired by the Chief ESG & Legal Officer, and its members include the Chief Financial Officer, Chief Human Resources Officer and the Chief of International Markets. Furthermore, each quarter all our key markets convene market compliance committees, which act as local satellites of the GBP Review Committee, dealing with GBP-related matters in the local context. They are also responsible for the design and execution of localized compliance plans that are tailored to their market-specific risks and organizational set-up, and regularly review the relevant compliance metrics for their respective market through dashboards delivered by the legal compliance monitoring team. The Secretariat of the GBP Review Committee, together with a worldwide network of GBP Compliance Officers, supports the organization with the implementation of GBP initiatives.

As part of our continuous effort to raise GBP awareness and foster dialogue throughout the organization, each year a global GBP communications and training plan is deployed, including structured dialogues led by managers where quality, integrity and speaking up are discussed. This is part of a company-wide initiative aimed at reinforcing a culture of dialogue using ethical dilemma case studies that are relevant to our workforce. A key control to measure implementation of our GBP is the GBP monitoring and reporting program, which is part of our internal Control framework. In addition, we continue to expand the capabilities of our legal compliance monitoring team, serving our business customers as well as compliance networks with actionable data, thus further improving our compliance control framework.

The GBP are supported by established mechanisms with the aim of ensuring standardized reporting and enable employees and third parties to escalate concerns 24/7. Concerns raised are registered consistently in a single database hosted outside of Philips servers to ensure confidentiality and security of identity and information. Encouraging people to speak up through the available channels if they have a concern will continue to be a cornerstone of our GBP communications and awareness campaigns. At least twice a year, the GBP Review Committee, as well as the Executive Committee and Audit Committee of the Supervisory Board, are informed on relevant GBP metrics, cases, trends and learnings.

Through the Audit Committee of the Supervisory Board, the company also has procedures in place for the receipt, retention and treatment of complaints specifically relating to accounting, internal accounting controls or auditing matters, which enable the confidential, anonymous submission of complaints.

More information on the Philips GBP can be found in Environmental, Social and Governance. The GBP and underlying policies, including the Financial and Procurement Code of Ethics, are published on the company website, at https://www.philips.com/a-w/about/investor-relations/governance/business-principles.html.

### 9.2 Risk factors

Philips believes the risks set out below are the material risks that, individually or in combination, could impact our ability to achieve our objectives and to live up to the expectations of our customers and stakeholders. These risk factors may not, however, include all the risks that ultimately may affect Philips. Some risks not yet known to Philips, or currently believed not to be material, may ultimately have a major impact on Philips' business, revenue, income, assets, liquidity, capital resources, reputation and/or ability to achieve its business and ESG objectives. Please note that this section is not intended to describe risk that have materialized, as these are addressed in other sections and referenced to where relevant. Philips defines risks in four main categories: Strategic, Operational, Compliance and Financial. Philips presents the risk factors within each category in order of our current view of their expected significance. Compared to the previous year we have prioritized risk factors relating to patient safety and quality management, addressing the Respironics voluntary recall and the regulatory and legal processes connected to this, geopolitical and macro-economic factors, and to our supply chain operations. Although still relevant, we have de-emphasized risk factors related to pandemics. This does not mean that a lower-listed risk factor may not have a material and adverse impact on Philips' business, revenue, income, assets, liquidity, capital resources, reputation, and/or ability to achieve its business and ESG objectives.

Furthermore, other risk factors not listed below may ultimately prove to have more significant adverse consequences than the listed risk factors.

Rísks related to our strategy	Soft of the state	A STATE OF THE STA	Capacitation and the state of t	And the state of t
Driving value creation with sustainable impact	Strategic	Operational	financia	Compliance
Storbet withhan it manifely and in the series of				The state of the s
		# = 1,	The same of the sa	TANAL WILLIAM TO THE PROPERTY OF THE PROPERTY
Execution priorities: 1) Potient Safety & Quality 2) Supply chain tribability 3) Simplefication of how we work				

Marks main connection bit of risks with our strategy

Philips' global operations are exposed to geopolitical and macroeconomic changes

Philips' business environment can be adversely impacted by macroeconomic and geopolitical conditions in global and individual markets. Mature economies are currently the main source of Philips' revenues, while growth economies are an increasing source of revenues. Philips produces, sources, and designs its products and services mainly from the United States (US), the European Union (EU) (primarily the Netherlands) and China, and the majority of Philips' assets are located in these geographies. Changes in politics and monetary, trade and tax politics in the US, the EU and China may trigger reactions and countermeasures and may also have an adverse impact on other economies and international markets in which Philips is active. Philips continues to expect global market conditions to remain highly uncertain and volatile due to geopolitical and marcroeconomic factors, whether or not related to or caused by the Russia-Ukraine war.

Philips observes a trend of geopolitical tensions and deglobalization which intensifies protectionism. Examples of protectionism measures are policies on trade, tariffs, sanctions, local value creation and production requirements to obtain market access, custom duties, taxation, technology and data restrictions, cyberattacks, import or export controls, talent mobility-restrictions, nationalization of assets, restrictions on repatriation of returns from foreign investments, and general uncertainty on the development of local regulations and compliance thereto. Philips observes this trend in the major markets in which it operates and has a particular concern on the development of the US-China relationship and China's drive to expand its global political footprint and become self-sufficient in critical technologies, including health-related ones. If this trend continues, geopolitical relations deteriorate and economies decouple, it is expected that existing global trade and investment restrictions will remain, and further regulatory and compliance challenges for doing business globality may emerge, resulting in continued pressure on market growth and investments.

Uncertainty and challenges regarding various global macroeconomic factors continue to persist. Examples of general factors are an overall weakening economy, declines in economic growth projections in the US, the EU and China (which collectively account for around two-thirds of Philips' sales), reduced government spending, declining customer and consumer confidence and spending, rising inflation and interest rates, and the emergence of economic impacts related to the climate crisis. Examples of healthcare-specific potential factors include rising uncertainty over the future direction of public healthcare policy and the risk of declining public investment in healthcare ecosystems.

The Russia-Ukraine war has increased global economic and political uncertainty. Governments in the US, UK, EU, Canada, and Japan have each imposed export controls on certain products and sanctions on certain industry sectors and institutions in Russia, and additional controls and sanctions could be enacted in the future.

The Russia-Ukraine war may heighten the impact of other risks factors described herein, including but not limited to: volatility in prices for transportation, energy, commodities and other raw materials; disruptions in the global supply chain; decreased customer and consumer confidence and spending; increased cyberattacks; intensified protectionism; political and social instability; increased exposure to foreign currency fluctuations; rising inflation and interest rates; and constraints, volatility or disruptions in the credit and capital markets. It is possible that the conflict in Ukraine may escalate or expand and current or future sanctions and resulting geopolitical and macroeconomic disruptions could be significant. We cannot predict the impact the conflict may have on the global economy in the future.

Changes in geopolitical and macroeconomic conditions are difficult to predict, and the factors described above, or other factors, may lead to adverse impacts on global trade levels and flows, economic growth, and financial market and political stability, all of which could adversely affect the demand for, and supply of, Philips' products and services. This may result in a material adverse impact on Philips' business, financial condition, and operating results. These factors could also make it more difficult to budget and to make reliable financial forecasts or could have a negative impact on Philips' access to funding.

Philips may be unable to shift to the health technology solutions and services business model

With Phillips' focus on health technology, our business model is transforming from transactional, product-focused business models to outcome-oriented, multi-year customer partnerships enabled by solutions and value-added services. If this transformation is made too slowly or is not successful, Phillips may not meet the expectations of patients and other stakeholders in the Health Technology business environment. It may face a loss of customer relevance, fail to capture growth, and lose market share. In addition, because of our health technology focus, Phillips may have a reduced ability to offset potential negative impacts (including, but not limited to, impacts on sales, operating results, liabilities, compliance, financing) on its health technology business by other businesses through a more diversified portfolio. As a result of the shift to a solutions and services business model, Phillips is becoming more dependent on a number of key customers for long-term recurring revenues, thus increasing the risk that the loss of, or a significant reduction in, orders from one or more of our key customers could cause a significant decline in our revenues. Any of these factors may have a material adverse impact on Phillips' brand value and reputation, business, financial condition, and operating results. More specific Health Technology risks and their potential impacts are included in the Operational. Financial and Compliance risk sections below as well as in the Note Contingencies.

### Philips may be unable to gain leadership in health informatics

New digital technologies and ways of conducting business are fundamentally changing the health technology industry, and thus our competitive business environment. A key trend, started in radiology, is the application of artificial intelligence (AI) and machine learning (ML) to drive quality and efficiency in clinical and operational workflows. Another trend, accelerated by the pandemic, is the shift toward cloud-based Software as a Service (SaaS) business models and remotely upgradable and serviceable systems with suites of apps. These new types of offerings are enabled by hybrid cloud/on-premise digital platforms. Our informatics and systems businesses may fall behind established and new 'born digital' competitors if Philips fails to, in a timely way, develop the requisite capabilities, adjust its business models, and find ways to globally commercialize new products and services at scale. This could result in an inability to satisfy customer and patient needs, thereby missing out on revenue and margin growth opportunities, which may have a material adverse impact on Philips' business. financial condition and operating results.

Acquisitions could fail to deliver on Philips' business plans and value creation expectations, and we may not be able to successfully integrate acquired operations

Selected acquisitions have been, and are expected to remain, part of Philips' growth strategy. We may not be able to successfully or efficiently integrate new acquisitions with our existing operations, culture and systems, which may expose Philips to risks in areas such as sales and service, logistics, quality, regulatory compliance, legal claims, information technology and finance. Integration challenges may adversely impact the realization of value creation expectations. Transactions may incur significant costs, result in unforeseen operating difficulties, divert management attention from other business priorities, and may ultimately be unsuccessful. Cost savings expected to be implemented, or other assumptions underlying the business case relating to a particular acquisition, may not be realized. If we are unable to accomplish any of our objectives in respect of any of our new acquisitions, we may not realize the anticipated benefits of such acquisitions and we may experience lower than anticipated profits, or even incur losses. Acquisitions may also lead to a substantial increase in long-lived assets, including goodwill, which may later be subject to write-down if an acquired business does not perform as expected, which may have a material adverse effect on Phillips' earnings.

Philips may be unable to meet internal or external aims or expectations with respect to ESG-related matters

Environmental, Social and Governance (ESG) factors may directly and indirectly impact the business environment in which Philips operates. Philips may, from time to time, disclose ESG-related initiatives or aims in connection with the conduct of its business and operations (for example, with respect to reducing greenhouse gas emissions in its supply chain). However, there is no guarantee that Philips will be able to implement such initiatives or meet such aims within anticipated timeframes, or at all. In addition, there is an increasing focus from Philips' stakeholders — including customers, employees, regulators, and investors — on ESG matters, and those stakeholders may also have ESG-related expectations with respect to Philips' business and operations. For example, customers may focus on ESG-related criteria in buying our products, and any inability by Philips to address concerns about ESG-related matters could negatively impact sentiment towards Philips and our products and brands. There are an increasing number of regulatory and legislative initiatives in the EU and other jurisdictions to address ESG issues, which will or may (if implemented) require Philips to significantly increase the scope of mandatory ESG disclosures. They will or may (if implemented) require Philips to identify and act on adverse environmental and human rights impacts across the organization and potentially the entire value chain, beyond our current efforts. These regulatory and legislative initiatives, in turn, could also affect how customers or other stakeholders perceive our products or business operations, if our products or business operations do not meet the criteria for sustainability according to, for example, the EU Taxonomy Regulation (Including the related delegated regulations) or any other similar regulations, this may negatively affect how customers or other stakeholders view Phillips. Phillips (also in Including the related delegated regulations) or any other similar regulations, this may negatively affect how customers

Philips may be unable to secure and maintain intellectual property rights for its products and services or may infringe others' intellectual property rights
Philips is dependent on its ability to obtain and maintain licenses and other intellectual property (IP) rights covering its products and services and its design and manufacturing
processes. The IP portfolio is the result of an extensive IP generation process that could be influenced by a number of factors, including innovation and acquisitions. The value

of the IP portfolio is dependent on the successful promotion and market acceptance of standards (co-)developed by Philips. This is particularly applicable to the segment 'Other', where Ilcenses from Philips to third parties generate IP royalties and are important to Philips' results of operations. The timing of licenses from Philips to third parties and associated revenues from IP royalties are uncertain and may vary significantly from period to period. Additionally, royalties are often based on sales by third parties, creating an exposure to macroeconomic effects and continuity of these third parties. A loss or impairment in connection with such licenses to third parties could have a material adverse impact on Philips' financial condition and operating results. Philips is also exposed to the risk that a third party may claim to own IP rights to technology applied in Philips' products and services. If any such claims of infringement of these IP rights are successful, Philips may be required to pay damages to such third parties or may incur other costs or losses.

#### 9.4 Operational risks

Products and services may fail quality or security standards, which may adversely affect patient safety and customer operations

The safety of patients and our reputation depends on the safety and quality of our products and services. Our products and services, either new and/or in field use by our customers, may fall to meet product quality or product security standards. In particular, Philips is exposed to the ongoing impact of the Respironics voluntary recall and related matters. Please refer to the section Quality & Regulatory and patient safety and the Note Contingencies. If products fail to meet product quality and/or security standards, this may cause (patient) harm, negatively impact customer operations and their ability to provide healthcare, provide unauthorized access to patient records and medical devices through cybersecurity incidents or generally cause customer dissatisfaction. Given Philips' focus on health technology, products and services often require regulatory approvals, including approval of quality and benefit/risk prior to market introduction. Many of our products also have multiple software components, which may be exposed to security threats, including potentially in the event of obsolescence or insufficient maintenance. Issues with the quality or security of our products and services can occur as a result of various factors, including product design, production, suppliers, materials used, installation, or newly emerging and rapidly evolving cybersecurity threats. These (and other) issues could cause events that need to be actively addressed, which may lead to (amongst others) higher costs of design, market de-activation, stop use, field recalls and repairs, financial claims and liabilities, damage to our brand reputation, competitive disadvantage, regulatory non-compliance (refer to the section Compliance risks), consent decrees or losing our license to operate for products or access to markets. Any of these may have a material adverse impact on Philips' business, financial condition and operating results.

Notwithstanding the proliferation of technology and technology-based control systems to detect defects or other errors in our products before they are released, our business ultimately relies on people as our greatest resource, and, from time to time, they make mistakes or engage in violations of applicable policies, laws, rules or procedures. These events are not always caught immediately by our technological processes or by our controls and other procedures, which are intended to prevent and detect such errors or violations. In addition to human error, our quality controls are also subject to overriding, as well as resource or technical constraints. As such, these quality controls and preventative measures may not be effective in detecting all defects or errors in our products before they have been released into the marketplace. In such an event, the technological reliability and safety of our products could be below our standards, and our reputation, brand and sales could be adversely affected. In addition, we could be required to, or may find it necessary to, offer a refund for the product or service, suspend the availability or sale of the product or service, or expend significant resources to cure the defect or error. Any of these factors may have an adverse impact on Phillips' reputation and brand value, or on Phillips' business, financial condition and operating results.

#### Philips may be unable to ensure a resilient supply chain

Most of Philips' operations are conducted internationally, which exposes Philips to supply chain challenges and uncertainties. Philips produces and procures products and parts in various countries globally, including Asian countries. Disruption to production in, and shipping from, Asian countries could have a disproportionate impact on our business compared to disruptions in other markets. The production and shipping of products and parts, whether from Philips or from third parties, could be interrupted by various external factors, such as geopolitics (for example, US-China relations and protectionist measures taken in other markets), regional conflicts, natural disasters or extreme weather events (the effects of which may be exacerbated by climate change), container imbalances, port congestions, and continued uncertainty related to COVID-19 measures (particularly in China). Throughout 2022 we experienced supply chain headwinds and expect these to continue throughout 2023. Currently, components are scarce. Global supply constraints and cost impacts as a result of worldwide economic disruptions, electronic component shortages, fear of future or ongoing pandemics, inflation, and geopolitical events, including the war in Ukraine, are impacting our ability to procure components. Obtaining alternative sources of components could involve significant costs and regulatory challenges and may not be available to us on reasonable terms, if at all. As a health technology company, Philips is dependent on the availability of components, including semiconductors. Semiconductors have been subject to an ongoing global supply shortage. At the same time our product design may include obsolescent semiconductors and other components. If semiconductor shortage continues, we may experience delays, production interruptions, increased costs, the need to make engineering design changes or the inability to fulfill customer demand, any of which could adversely affect our business and financial performance. Philips, our customers, our supp

A general shortage of energy, materials, (sub-)components or means of transportation may drive fluctuations in price. Philips purchases raw materials, including rare-earth metals, copper, steel, aluminum, noble gases and oil-related products. There is no assurance that these raw materials will be available for purchase in the future. The actions by the governments in the US, UK, and the EU in response to the war between Russia and Ukraine, among other factors, have had an adverse impact on the cost of the raw materials that we purchase. Commodities have been subject to volatile markets, and such volatility is expected to continue and costs to increase. Costs may also increase as a result of stricter climate-change-related laws and regulations. Such legislation could require investments in technology to reduce energy use and greenhouse gas emissions, beyond what we expect in our existing plans, or could result in additional and increased carbon pricing. If Philips is not able to compensate for increased costs of energy, (sub-)components, (raw) materials and transportation — either by reducing reliance thereon or passing on increased costs to customers — then price increases could have a material adverse impact on Philips' business, financial condition, and operating results.

Philips may increase its dependency on a concentration of external suppliers, as a result of the continuing process of creating a leaner supply base and launching initiatives to replace internal capabilities with less costly outsourced products and services. These initiatives also need to be balanced with local-market value-creation requirements, including those relating to local manufacturing and data storage. Although Philips works closely with its suppliers to avoid supply discontinuities, there can be no assurance that Philips will not encounter future supply issues, causing disruptions or unfavorable conditions.

Philips may face challenges in connection with its strategy to improve execution and other business performance initiatives

As announced in January 2023, Philips has prioritized the further strengthening of our patient safety and quality management, our supply chain operations, and the simplification of the organization and the ways we work. If we do not effectively manage the necessary changes, including any upgrades to Philips' IT architecture, this may result in us not realizing our business ambitions with respect to growth, safety, quality, operational excellence, productivity and solutions delivery, amongst others, and/or may cause business discontinuities. There can be no assurance that the recently announced changes in operating model will be successful in supporting Philips' strategy or improving Philips' results of operations, and Philips may need to undertake further restructurings in the future. If the recently announced restructuring or any future restructurings ultimately prove unsuccessful or have a material adverse effect on Philips' reputation and brand value, Philips' business, financial condition, and operating results could be materially adversely affected.

Philips continually seeks to create a more open, standardized, and cost-effective IT landscape. Approaches include further outsourcing, offshoring, commoditization, and ongoing reduction in the number of IT systems. These changes create third-party dependency risks regarding the delivery of IT services, the availability of IT systems, and the functionality offered by IT systems. Although Philips has sought to strengthen security measures and quality controls relating to these systems, these measures may prove to be insufficient or unsuccessful, which may lead to a material adverse impact on Philips' business, financial condition, and operating results.

Philips is dependent on its people for leadership and specialized skills and may be unable to attract and retain such personnel in October 2022 and January 2023, Philips announced a series of reductions in workforce. These restructuring measures may negatively impact Philips' reputation and its ability to attract and retain employees whose skills and experience are important for its business, Layoffs of skilled employees may subject Philips to potential employment lawsuits and benefit Philips' competitors. Philips' restructuring measures may also pose operational challenges and place a substantial strain on remaining management and employees. The reduction in workforce may adversely affect the pace and breadth of Philips' research and development efforts. The diversion of management time to planning and implementing any restructuring measures may also cause disruptions to Philips' business.

The attraction and retention of talented employees is critical to Philips' success, and the loss of employees with specialized skills could result in business interruptions. There is fierce competition for talent in key capability segments, and there is a heightened expectation of attrition post-pandemic. The announced organizational restructuring may also impact employee engagement. These factors may affect Philips' ability to attract and retain critical talent. Post-COVID-19 adjustments such as hybrid working may continue to present challenges to team interactions and the onboarding of new people. If employees perceive our post-COVID-19 approach to working to be inadequate, overly burdensome, or prefer the safety or convenience of working from home, employees may choose to terminate their employment with us, productivity may deckine, or we may experience employee unrest, slowdowns, stoppages or other demands. Philips is competing for the best talent and most sought-after skills, and there is no assurance of succeeding companed to other companies in attracting and retaining the highly qualified employees needed in the future. Wage inflation is increasing the competition for talent and the cost of labor. This may negatively impact our ability to deliver on our strategic imperatives, and if we are unable to offset the increased costs of labor through higher selling prices, then rising costs could also have a material adverse impact on Philips' business, financial condition and operating results.

#### Philips could be exposed to a significant enterprise cybersecurity breach

Philips relies on information technology to operate and manage its businesses and store and process confidential data (relating to patients, employees, customers, intellectual property, suppliers and other partners). Philips' products, solutions and services increasingly contain sophisticated and complex information technology. The healthcare industry is subject to strict privacy, security and safety regulations with regard to a wide range of health information. At the same time, geopolitical conflicts and criminal activity continue to drive increases in the number, severity, and sophistication of cyberattacks globally. Considering the general increase in cybercrime, our customers and other stakeholders are becoming more demanding regarding the cybersecurity of our products and services. As a global health technology company, Philips is inherently and increasingly exposed to the risk of cyberattacks and potential impact of attacks on our suppliers. Information systems may be damaged, disrupted (including the provision of services to customers), or shut down due to cyberattacks. In addition, breaches in the security of our systems (or the systems of our customers, suppliers, or other partners) could result in the misappropriation, destruction or unauthorized disclosure of confidential information (including Intellectual property) or personal data belonging to us or our employees, customers, suppliers or other partners. These risks are particularly significant with respect to patient medical records. Cyberattacks may result in substantial costs and other negative consequences, which may include, but are not limited to, lost revenues, reputational damage, remediation and enhancement costs, penalties, and other liabilities to regulators, customers and other partners. Philips has not encountered any material breaches or other cybersecurity incidents in 2022. While Philips deals with the operational threat of cybercrime on a continuous basis and has so far been able to prevent significant damage or significant moneta

#### Philips may face challenges to drive excellence and speed in bringing innovations to market

To gain sustainable competitive advantage and to deliver on our purpose and the Quadruple Aim (better health outcomes, improved patient experience, improved staff experience and lower cost of care), it is important that Philips continues to innovate and delivers these innovations to the market on a timely basis. The emergence of new low-cost competitors, particularly in Asia, further underlines the importance of improvements in the innovation process. Success in launching innovations depends on a number of factors, including development of value propositions, architecture and platform creation, product development, market acceptance, production, and delivery ramp-up. It is also dependent on addressing potential quality issues or other defects in the early stages of introduction, and on attracting and retaining skilled employees. Costs of developing new products and solutions may partially be reflected on Philips' balance sheet and may be subject to write-down or impairment depending on the performance of such products or services. The significance and timing of such write-downs or impairments are uncertain, as is the ultimate commercial success of new product introductions. Accordingly, Philips cannot determine in advance the ultimate effect that innovations will have on its financial condition and operating results. If Philips fails to create and commercialize its innovations at scale, it may lose market share and competitiveness, which could have a material adverse effect on its financial condition and operating

### Pandemics could have an adverse effect on Philips' operations and employees

Although the ability to manage pandemics (for example, resurgences of COVID-19 or mutations thereof) has improved, pandemics may continue to affect Philips' operations and results in 2023 and Philips expects uncertainty and volatility related to the impact of pandemics and the local response policies thereto, in China in particular given our footprint in China and recent developments in China to loosen restrictions and countervailling measures imposed by other countries. This is driven by, among other things, the extent and depth of government policies to restrict the spread of viruses, the effectiveness of vaccination programs, the appearance of mutations, and the emergence of new viruses that may cause new pandemics. COVID-19 and other pandemics may continue to impact delivery on our triple duty of care in various ways: the health and safety of our employees (in our various working environments); meeting critical customer needs (for example, our production capacity and our ability to deliver, install and provide services); and business continuity (for example, our functional operations, supply chain, and commercial processes). In 2022, we have gradually reopened our offices mostly applying a hybrid schedule. For further discussion or the risks related to hybrid working, see the risk factor "Philips is dependent on its people for leadership and specialized skills and may be unable to attract and retain such personnel." The expectation remains that responses to the risks of COVID-19 continue to require effort and expense and may negatively affect Philips' business, financial conditions, and results of operations. In addition, Philips' customers may not yet be fully focused on making new investments in medical equipment while recovering from COVID-19 disruptions, or they may be facing liquidity issues caused by COVID-19, which may adversely impact Philips' revenue and cash flow generation.

### 9.5 Financial risks

Philips is exposed to a variety of treasury and financing risks, including liquidity, currency, credit and country risk

Negative developments impacting the liquidity of global capital markets could affect Philips' ability to raise or re-finance debt in the capital markets or could lead to significant increases in the cost of such borrowing in the future. If the markets expect a downgrade by the rating agencies, or if such a downgrade has actually taken place, this could increase the cost of borrowing, reduce our potential investor base and adversely affect our business.

Philips' financing and liquidity position may also impact its ability to implement or complete any share-buyback program or distribute any dividends in accordance with its dividend policy or at all. Any announced share-buyback program or dividend policy may also be amended, suspended or terminated at any time, including at Philips' discretion or as a result of applicable law, regulation or regulatory guidance, and any such amendment, suspension or termination could negatively affect the trading price of, increase trading price volatility of, or reduce the market liquidity of Philips' shares or other securities. Additionally, any share-buyback program or distribution of dividend could diminish Philips' cash or other reserves, which may impact its ability to finance future growth and to pursue potential future strategic opportunities. Any share-buyback program or dividend payment will depend on factors such as availability of financing, liquidity position, business outlook, cash flow requirements and financial performance, the state of the market and the general economic climate, and other factors, including tax and other regulatory considerations. Philips and its subsidiaries may also be subject to limitations on the distribution of shareholders' equity under applicable law.

Philips operates in over 100 countries and its reported earnings and equity are therefore inevitably exposed to fluctuations in exchange rates of foreign currencies against the euro. Philips' sales and net investments in its foreign subsidiaries are sensitive in particular to movements in the US dollar, Japanese yen, Chinese renminbi, and a wide range of other currencies from developed and emerging economies. Philips' sourcing and manufacturing spend is concentrated in the EU, the US and China. Income from operations is particularly sensitive to movements in currencies of countries where Philips' sourcing and manufacturing/local sourcing activities but significant sales of its products or services, such as Japan, Canada, Australia, the United Kingdom, and a range of emerging markets, such as South Korea, Indonesia, India and Brazil. Philips' operations in all segments were scaled back in Russia and Ukraine in 2022, which together represented less than 2% of group sales in 2021 and in 2022. The asset value of the activities in Russia and Ukraine were less than 1% of the consolidated total assets of the group as of December 31, 2022. While there have been no significant asset writedowns to date in Russia and Ukraine, we continue to closely monitor developments in this regard.

In view of the long lifecycle of health technology solution sales and long-term strategic partnerships, the financial risk of counterparties with outstanding payment obligations creates exposure risks for Philips, particularly in relation to accounts receivable from customers, liquid assets, and the fair value of derivatives and insurance contracts with financial counterparties. A default by counterparties in such transactions can have a material adverse effect on Philips' financial condition and operating results.

Contingent liabilities may have a significant impact on the company's consolidated financial position, results of operations and cash flows. For an overview of current cases please refer to the Note Contingencies.

Philips is exposed to tax risks which could have a significant adverse financial impact

Phillips is exposed to tax risks which could result in double taxation, penalties and interest payments. The source of the risks could originate from local tax rules and regulations as well as international and EU regulatory frameworks. These include transfer pricing risks on internal cross-border deliveries of goods and services, as well as tax risks relating to changes in the transfer pricing model. Examples of initiatives that may result in changing tax rules and regulations include, but are not limited to, the OECD/G20 Inclusive Framework to address the allocation of income to user markets ("Pillar One") and a 15 per cent. minimum income tax rate ("Pillar Two"). The formal adoption of Directive (EU) 2022/2523 (the "Pillar Two Directive") per December 2022 aims to achieve a coordinated implementation of Pillar Two in EU Member States, which is expected to have an effect on the draft Dutch legislative proposal for the proposed Minimum Tax Rate Act 2024 (the "MTR Act") Phillips is closely monitoring these developments, but does not currently expect that it will be affected by Pillar One implementing measures (subject to clarity on final regulations). However, Philips may be affected by the "MTR Act" following its implementation, which is expected to occur on 1 January 2024, and other regulations and rules that have been, or will be, enacted to implement Pillar Two (for example, any implementing acts in EU Member States in respect of the "Pillar Two Directive"). This may impose an additional tax burden and increase Philips' tax compliance requirements. Furthermore, Philips is exposed to tax risks related to acquisitions and divestments, permanent establishments, tax loss, interest and tax credits carried forward, and potential changes in tax law that could result in higher tax expenses and payments. The risks may have a significant impact on local financial tax results, which, in turn, could adversely affect Philips' financial condition and operating results. The value of the deferred tax assets, such as tax lo

Flaws in internal controls could adversely affect our financial reporting and management process

Accurate disclosures provide investors and other market professionals with significant information for a better understanding of Philips' businesses. Failures in internal controls or other issues with respect to Philips' public disclosures, including disclosures with respect to cybersecurity risks and incidents, could create market uncertainty regarding the reliability of the information (including financial data) presented. This could have a negative impact on the price of Philips securities. In addition, the reliability of revenue and expenditure data is key for steering the businesses and for managing top-line and bottom-line growth. The long lifecycle of health technology solution sales, from order acceptance to accepted installation and servicing, together with the complexity of the accounting rules recognizing revenue in the accounts, presents a challenge in terms of ensuring consistent and correct application of the accounting rules throughout Philips' global business. Significant changes in the way of working, such as hybrid working and shifting processes to remote Global Business Services locations, may have an adverse impact on the control environment under which controls are executed, monitored, reviewed and tested. Any flaws in internal controls, or regulatory or investor actions in connection with flaws in internal controls, could have a material adverse effect on Philips' business. financial condition, operation results, and reputation and brand.

Global inflation could materially adversely impact our business and results of operations

Changes in macroeconomic conditions, supply chain constraints, labor shortages, the conflict in Ukraine, and steps taken by governments and central banks, particularly in response to the COVID-19 pandemic as well as other stimulus and spending programs, have led to higher inflation, which is likely, in turn, to lead to increased interest rates and adverse changes in the availability and cost of capital. These inflationary pressures could affect our manufacturing costs, operating expenses (including wages), and other expenses. We may not be able to compensate for increased costs by driving productivity to reduce costs and by passing these cost increases on through price measures in a timely manner, if at all, which could have an impact on our gross margins and profitability. Inflation may also cause our customers to reduce or delay orders for our products, which could have a material adverse effect on our business, results of operations, and cash flows.

#### 9.6 Compliance risks

Philips is exposed to risks of non-compliance of its products and services with various regulations and standards, including quality, product safety and security

Our reputation and license to operate depends on our compliance with global regulations and standards. In particular, Philips is exposed to the ongoing impact of the Respironics voluntary recall and related matters. Please refer to the section Quality & Regulatory and patient safety and the Note Contingencies. Philips operates in a highly regulated health-technology product safety and quality environment and its products and services, including parts or materials from suppliers, are subject to regulation by various government and regulatory agencies, e.g., FDA (US), EMA (Europe), NMPA (China), MHRA (UK), ASNIM (France), BfArM (Germany), and IGZ (the Netherlands). In the EU, the Medical Device Regulation (EU MDR) became effective in May 2021 and imposes significant additional pre-market and post-market requirements. Examples of other product-related regulations are the EU's Waste from Electrical and Electronic Equipment (WEEE), Restriction of Hazardous Substances (RoHS), Registration, Evaluation, Authorization and Restriction of Chemicals (REACH) and Energy-using Products (EuP) regulations. We are subject to various domestic, EU, US and foreign environmental laws and regulations, which are continuing to develop. Any failure to comply with such laws and regulations could jeopardize product quality, safety and security and/or expose us to lawsuits, administrative penalties and civil remedies, which may have a material adverse impact on Philips' business, financial condition and operating results.

Philips has observed an increase in safety and security requirements in a variety of new and upcoming legislation dealing with market access of consumer goods, medical devices, information and communication technology products, (cloud) services, and specific areas such as data protection, AI, and supply chain. Both regulators and customers require us to demonstrate legal compliance and adequate security management using national and international standards and associated certifications. Non-compliance with conditions imposed by regulatory authorities could result in product recalls, a temporary ban on products, stoppages at production facilities, remediation costs, fines, disgorgements of profits, and/or claims for damages. Product safety incidents or user concerns could jeopardize patient safety and/or trigger inspections by the FDA or other regulatory agencies, which, if failed, could trigger the impacts described above, as well as other consequences. These issues could adversely impact Philips' financial condition or operating result through lost revenue and cost of any required remedial actions, penalties or claims for damages. They could also negatively impact Philips' reputation, brand, relationship with customers and market share.

Philips is exposed to the risks of non-compliance with business conduct rules and regulations, including privacy and upcoming ESG disclosure and due diligence requirements.

In the execution of its strategy, Philips could be exposed to the risk of non-compliance with business conduct rules and regulations and our General Business Principles, including, but not limited to, patient safety, quality, anti-bribery, healthcare compliance, privacy and data protection, as well as upcoming ESG disclosure requirements and due diligence requirements. This risk is heightened in growth geographies, as the legal and regulatory environment is less developed compared to mature geographies. Examples of compliance risk areas include commission payments to third parties and remuneration payments to agents, distributors, consultants and similar entities, as well as the acceptance of gifts, which may be considered in some markets to be normal local business practice. The ongoing digitalization of Philips' products and services, including its processing of personal data, increases the importance of compliance with privacy, data protection and similar laws. These risks could adversely affect Philips' financial condition, reputation and brand and trigger the additional risk of exposure to governmental investigations, inquiries and legal proceedings and fines. In various jurisdictions, ESG disclosure requirements are currently being drafted. In Europe, the Corporate Sustainability Reporting Directive has been approved. European Sustainability Reporting Standards (ESRS) will be adopted in 2023 and will significantly increase the scope of mandatory ESG disclosures. Also, the proposed European Corporate Sustainability Due Diligence Directive will (if implemented) require companies to identify and act on adverse environmental and human rights impacts across their organization — and potentially their entire value chain. Failure to meet these requirements could trigger the additional risk of exposure to inquiries from supervisory bodies and adversely affect Philips' financial condition or operating result through lost revenue and cost of any required remedial actions, penalties or claims for damages.

For further details, please refer to the sub-section Legal proceedings within the Note Contingencies.

# 10 Supervisory Board

in the two-tier corporate structure under Dutch law, the Supervisory Board is a separate body that is Independent of the Board of Management and the company. The Supervisory Board supervises the policies, management and general affairs of Philips, and assists the Board of Management and the Executive Committee with advice. Please also refer to Supervisory Board within the chapter Corporate governance.

#### Feike Siibesma 2) 3)

Born 1959, Dutch

Chairman of the Supervisory Board since May 2021

Chairman of the Corporate Governance and Nomination & Selection Committee

Member of the Supervisory Board since 2020; first term expires in 2024

Former CEO and member of the Managing Board of Koninklijke DSM NV. Currently Honorary Chairman of Koninklijke DSM NV, member of the Supervisory Board of Dutch Central Bank (DNB), non-executive Director of Unilever NV, Co-Chair of the Global Climate Adaptation Center and Member of the Board of Trustees of the World Economic Forum.

### Chua Sock Koong 1)

Born 1957, Singaporean

Member of the Supervisory Board since 2021; first term expires in 2025

Former Group CEO of Singapore Telecommunications Limited and currently member of the Board of Directors of Prudential plc, Bharti Airtel Limited, Bharti Telecom Limited and Ayala Corporation. Member of the Council of Presidential Advisors of Singapore, Deputy Chairman of the Public Service Commission of Singapore.

#### Liz Doherty 1)

Born 1957, British/Irish

Chairwoman of the Audit Committee

Member of the Supervisory Board since 2019; first term expires in 2023

Former CFO and board member of Recklitt Benckler Group PLC, former CFO of Brambles Ltd, former non-executive director and audit committee member at Delhaize Group, Nokia Corp., SABMiller PLC and Dunelm Group PLC. Currently, member of the Supervisory Board and Chairwoman of the audit committee of Novartis AG and of Corbion N.V. Fellow of the Chartered Institute of Management Accountants, Former non-executive board member of the UK Ministry of Justice and of Her Majesty's Courts and Tribunals Service (UK). Currently advisor to GBfoods SA and Affinity Petcare SA, subsidiaries of Agrolimen SA.

#### Marc Harrison 4)

Born 1964, American

Member of the Supervisory Board since 2018; second term expires in 2026

Former President and Chief Executive Officer of Intermountain Healthcare and former Chief of International Business Development for Cleveland Clinic and Chief Executive Officer of Cleveland Clinic Abu Dhabi, Currently Executive leading Health Assurance at General Catalyst.

### Peter Löscher 1) 4)

Born 1957, Austrian

Member of the Supervisory Board since 2020; first term expires in 2024

Former President and CEO of Stemens AG, President of Global Human Health and Member of the Executive Board of Merck & Co., President and CEO of GE Healthcare Bio-Sciences and member of GE's Corporate Executive Council, CEO and Delegate of the Board of Directors of Renova Management AG, Currently member of the Board of Directors of Telefónica S.A. and Chairman of the Supervisory Board of Telefónica Deutschland Holding AG, Non-Executive Director of Thyssen-Bornemisza Group AG and Doha Venture Capital LLC and Senior Advisor at Bain Capital Private Equity.

### Indra Nooyi 3)

Born 1955, American

Member of the Supervisory Board since 2021; first term expires in 2025

Former CFO and Chairman and CEO of PepsiCo. Currently member of the Board of Directors and Chair of the Audit Committee of Amazon, Inc. Member of the International Board of Advisors of Temasek, member of the Board of Trustees of the Memorial Sloan Kettering Hospital.

### Sanjay Poonen 1)

Born 1969, American

Member of the Supervisory Board since 2022; first term expires in 2026

Former Chief Operating Officer at VMware and President at SAP. Currently CEO and President of Cohesity and member of the Board of Directors of Snyk.

### David Pyott 2) 4)

Born 1953, British/American

Chairman of the Quality & Regulatory Committee

Member of the Supervisory Board since 2015; second term expires in 2023

Former Chairman and Chief Executive Officer of Allergan, Inc. and former Lead Director of Avery Dennison Corporation. Currently member of the Board of Directors of Alnylam Pharmaceuticals inc., BioMarin Pharmaceutical Inc. and Pliant Therapeutics. Deputy Chairman of the Governing Board of London Business School, member of the Board of Trustees and Executive Committee of the California Institute of Technology, President of the Ophthalmology Foundation and President of the Advisory Board of the Foundation of the American Academy of Ophthalmology.

### Paul Stoffels 2) 3)

Born 1962, Belgian

Vice-Chairman and Secretary

Chairman of the Remuneration Committee

Member of the Supervisory Board since 2018; second term expires in 2026

Former CEO of Virco, Chairman of Tibotec, worldwide Chair of Pharmaceuticals at Johnson & Johnson and Chief Scientific Officer & member of the Executive Committee at Johnson & Johnson Currently CEO and Chairman of the Board of Directors of Galapagos NV.

### Herna Verhagen 2)

Born 1966, Dutch

Member of the Supervisory Board since 2022; first term expires in 2026  $\,$ 

Currently CEO of PostNL, member of the Supervisory Board of ING Groep N.V., member of the Supervisory Board of Het Concertgebouw N.V., member of the Advisory Board of Goldschmeding Foundation and member of the executive committee and general board of VNO/NCW (Confederation of Netherlands Industry and Employers).

For a current overview of the Supervisory Board members, see also https://www.philips.com/a-w/about/supervisory-board.html

13 member of the Audit Committee 23 member of the Remuneration Committee 24 member of the Corporate Governance and Nomination & Selection Committee 44 member of the Quality & Regulatory Committee

# 11 Supervisory Board report

### Letter from the Chairman of the Supervisory Board

#### Dear Stakeholder,

2022 was an extremely challenging year for Philips, which was reflected in a disappointing set of results. The company faced significant issues, including the consequences of the Philips Respironics recall, supply chain and inflationary pressures, the war in Ukraine and the COVID situation in China, which all contributed to the below-par business and financial performance. These developments had a significant impact on our shareholders and employees. In that context, we greatly appreciate the trust our customers show in us, as reflected in our order book.

Mindful of the seriousness of the situation, the Supervisory Board is fully committed to supporting management in leading the company out of its current difficulties and towards a future of progressive value creation with sustainable impact. As we explain in our Report, the Supervisory Board spent many sessions in 2022 engaging with the Board of Management and closely and actively reviewing key priority issues and actions to put Philips back on a value creation track for its stakeholders.

In the course of the year, our succession planning – during which we extensively evaluated internal and external candidates – resulted in the appointment of Roy Jakobs as CEO of Phillips. The Board recognizes the portfolio transformation of Phillips over the last decade into a focused, global solutions leader in health technology, which needs further performance improvement on several aspects. Our Board is convinced that Roy is the right CEO to take Phillips to the next level of performance, by driving execution of the strategic plan and the firm measures announced in the October and January releases. Our Board focus is fully aligned with the company's priorities: driving quality, completing the recall, improving supply chain and business performance, and simplifying the organization. We continue to offer the leadership team our support wherever applicable.

The Supervisory Board knows that addressing the Philips Respironics recall and strengthening patient safety and quality is Philips' first priority. We feel encouraged by the most recent update around the recall, as the company strives to finalize remediation and testing. We fully understand the impact this issue has had on patients, clinicians, care givers, as well on regulators and investors. We are pleased to note that by year-end 2022, following the substantial ramp-up of capacity, Philips Respironics had completed around 90% of the production required for the delivery of replacement devices to patients. We are also encouraged by the complete set of test results for the first-generation DreamStation (DS1), which accounts for over two thirds of the sleep therapy devices subjected to the recall.

The Supervisory Board also discussed the supply chain situation frequently and in depth in 2022 – both the external situation and the improvements needed internally to improve business and financial performance.

The Supervisory Board supports the simplification of Phillips' organizational structure, where the businesses are leading, supported by the regions and global functions, with more focused KPIs. The workforce reductions announced in October 2022 and January 2023 were difficult, yet necessary measures as the company as drives a major step-up in productivity, including focusing its R&D activities on fewer, yet more impactful projects. Philips will strive to implement these reductions with due respect for every employee affected and in line with all local rules and regulations.

#### Changes to the composition of the Supervisory Board

At the Annual General Meeting of Shareholders held in May 2022, the Supervisory Board was strengthened by the addition of Herna Verhagen and Sanjay Poonen as new members. With her proven track record in driving a customer-first company culture and a background in e-commerce logistics, Herna Verhagen has brought valued and new perspectives to the Supervisory Board, while Sanjay Poonen's extensive experience in enterprise IT and cloud-enabled business models has further strengthened the Supervisory Board's digital competencies. I also wish to thank Neelam Dhawan, who stepped down at the end of the 2022 AGM, for her long-term counsel and support.

Together with my fellow Supervisory Board members, I look forward to providing further oversight of Philips as the company addresses the key priorities for its recovery and at the same time continues to deliver on its purpose of improving people's health and well-being through meaningful innovation.

### Feike Siibesma

Chairman of the Supervisory Board

### Introduction Supervisory Board report

The Supervisory Board supervises, advises and challenges the Board of Management in performing their management tasks, as well as setting and executing the strategy of the Philips Group. As members of the Supervisory Board, we act in the interests of Royal Philips, its businesses and all its stakeholders. This report includes a more specific description of the Supervisory Board's activities during the financial year 2022 and other relevant information on its functioning.

### 2022 focus areas and activities of the Supervisory Board

In 2022, Philips' performance continued to be impacted by the Philips Respironics voluntary recall and operational and supply challenges, such a shortage of electronic components, longer shipping timelines, and disruptions at suppliers caused by the COVID-19 pandemic, which also affected Philips' manufacturing sites in China. The company also faced other headwinds, such as inflationary pressure and the Russia-Ukraine war. These headwinds negatively impacted the conversion of the company's strong order book into sales and the 2022 margin. Furthermore, performance continued to be negatively impacted by the consequences of the Philips Respironics voluntary recall notification in the Sleep & Respiratory Care business in June 2021.

Against this background, the Supervisory Board was regularly updated by management on the company's performance and outlook, and the Supervisory Board engaged in discussions with management on improving performance, among others by addressing the patient safety and accelerating our focus on quality, resilience and quality of the supply chain operations and simplifying the ways of working at Phillips to improve performance and increase productivity and agility. Near term and longer-term actions to strengthen the supply chain resilience, as proposed by management, were reviewed by the Supervisory Board.

In this context, the Supervisory Board and management also discussed the external environment in which the company operates, and the impact that the macro-economic outlook has on its performance.

In 2022, the Supervisory Board devoted considerable time to the Philips Respironics voluntary recall, as a recurring agenda item for each of its (regular) meetings. The Supervisory Board discussed and tracked the progress made with the repair and replacement program, as well as the comprehensive test and research approach for the CPAP, BIPAP and mechanical ventilator devices affected. Putting the interest of patients first, the Supervisory Board asked management to keep patients regularly updated on the status of the repair or replacement of their devices and to accelerate the repair and replacement program where possible, despite operational and supply challenges. The Supervisory Board was also regularly updated on other aspects of the recall, such as the ongoing engagements with the US Food and Drug Administration (FDA) and other competent authorities globally, discussions with the US Department of Justice (DOJ), acting on behalf of the FDA regarding the consent decree, as well as the criminal and civil investigation opened by the DOJ's Consumer Protection Branch and Civil Fraud Section, and the US Attorney's Office for the Eastern District of Pennsylvania to which Philips Respironics is subject and the ongoing class-action lawsuits and individual personal injury claims in which Philips Respironics is a defendant.

Recognizing the importance of patient safety and quality of products and solutions sold by the Philips Group generally, significant time was spent in 2022 on reviewing and tracking progress of the company-wide program launched in 2021 ('Accelerating Patient Safety and Quality') to improve and foster a culture, behaviors and a mindset that puts quality and patient safety first. In the context of this program, the Supervisory Board also discussed the process framework for product design and production controls in the company.

The Supervisory Board carefully considered the CEO succession planning and ran an extensive selection and evaluation process, supported by an external executive search firm, during which various scenarios were considered to ensure the best outcome. Following the completion of this process in which both internal and external candidates were considered and evaluated, the Supervisory Board unanimously concluded that Mr Roy Jakobs was the best candidate. The Supervisory Board subsequently nominated Mr Jakobs as the new CEO/President of the company effective October 15, 2022, to allow for him to take full ownership of the 2023 budget and business plan. The Supervisory Board is very pleased that Philips' shareholders appointed Mr Jakobs at the Extraordinary General Meeting of Shareholders (with 99.77% of our shareholders voting favor) held on September 30, 2022. Since the appointment of Mr Jakobs, the Supervisory Board has been working closely with him on his key priorities to further improve and strengthen Philips' performance as a leading health technology company, which priorities include: (i) further deepening the patient safety and quality capability across the company, which includes the completion of the Philips Respironics voluntary recall; (ii) leading the Philips Group to resume its profitable growth trajectory by addressing current headwinds, including strengthening the supply chain resilience as noted above; and (iii) simplification of the organization to improve performance and productivity.

Following Mr Jakobs' appointment, the Supervisory Board and the Board of Management interacted on the company's overall strategy to extend its leadership as a health technology company and its plan to create value with sustainable impact towards 2025 and beyond, based on focused organic growth and scalable innovation with improved execution as the key value driver, as presented on January 30, 2023. This plan is designed to restore sales growth and improvement of profitability, including the strategic plans and priorities of each of the segments Diagnosis & Treatment, Connected Care and Personal Health. These interactions led to the company's ambition and productivity initiatives, restructuring and other actions designed to improve its supply operations and performance, as well as its plans to invest in quality, simplify ways of working, remove organizational complexity by putting businesses with single accountability in the lead, enabled by strong regions and lean functions, and reduce operating expenses, as publicly announced by management on October 24, 2022 and January 30, 2023. Furthermore, the number of key performance indicators that is used to track the company's performance will be significantly reduced. In this context, the Supervisory Board is also pleased with the strengthening of the Executive Committee with the appointments of Steve C. de Baca and Jeff DiLullo as members of the Executive Committee, in their roles as Chief Patient Safety & Quality Officer and Chief Market Leader of Phillips North America respectively. This includes the immediate reduction of around 4,000 roles globally across the organization announced on October 24, 2022 and the further reduction of the company's workforce by around 6,000 roles globally by 2025 announced on January 30, 2023.

The overview below indicates other key matters that were reviewed and/or discussed during one or more meetings in the course of 2022:

- Capital allocation, including the dividend policy and pay-out and the M&A framework, and specifically the company's flexibility under its capital structure and credit ratings to pay dividends and to fund capital investments, including share repurchases and other corporate finance initiatives.
- The company's liquidity position and leverage, including the measures taken to strengthen it in light of the financial underperformance of the company. These
  measures include securing a EUR 1 billion credit facility and executing the settlement of the forward contracts (entered into as part of the share repurchase
  program announced on July 26, 2021) at the original settlement dates in 2023 and 2024 instead of in 2022 as announced on April 28, 2022.
- Geopolitical developments and their impact on Philips' business, in particular the impact of the Russia-Ukraine war on Philips' employees and the (potential) implications on continuity of Philips' business in these countries.
- . Regular review of the dashboard tracking the performance of the 2022 key performance indicators for the Executive Committee versus target.
- Philips' annual management commitments, including the 2023 key performance indicators for the Executive Committee, the 2023 targets for such key
  performance indicators, and the annual operating plan for 2023.
- Quality & Regulatory compliance, systems and processes. The Supervisory Board was regularly updated on past and upcoming FDA inspections at various company sites, including the preparations for and outcomes of such inspections. Also, refer to the Report of the Quality & Regulatory Committee.
- · Oversight of the adequacy of the company's Internal Control over Financial Reporting.
- Enterprise risk management, including updates on and improvements to the relevant processes; the outcome of the annual risk assessment dialogue with the Executive Committee; and an update of the top risks faced by the Philips Group, including the possible impact of such risks, as well as control and mitigation measures. Refer to Our approach to risk management.
- Engagement with shareholders on the remuneration for the Board of Management following the negative advisory shareholder vote against the 2021 Remuneration Report at the 2022 Annual General Meeting of Shareholders. See the Letter from the Remuneration Committee Chair below for more information.
- Succession planning for the Supervisory Board, as well as for the Board of Management and Executive Committee, including the appointments of Wim Appelo, Steve C. de Baca and Jeff DiLullo as members of the Executive Committee.
- The company's People strategy and priorities, employee engagement and retention of employees, review of talent management, leadership and talent development, leadership culture, inclusion and diversity.
- Following best practices, an evaluation of the CEO succession process, with a satisfactory outcome.
- Evaluation of the Board of Management and the Executive Committee based on the achievement of specific group and individual targets approved by the Supervisory Board at the beginning of the year.
- · Significant civil litigation claims against, and public investigations into, Philips.
- Philips' Environmental, Social and Governance (ESG) approach, comprising an update on progress made with respect to the 2025 ESG key programs and
  sustainability commitments and aims (including circular revenues) and Philips' aim to improve the health and well-being of 2.5 billion people per year by 2030
  through meaningful innovation. The Supervisory Board was also educated on sustainability reporting requirements and requirements related to sustainabilityrelated financial disclosures, as well as European Union regulatory developments in this context. These include but are not limited to education on the
  European Union Corporate Sustainability Reporting Directive and European Union Sustainability Reporting Standards and the impact thereof on reporting by
  the Philips Group.
- The agenda for the 2022 Annual General Meeting of Shareholders (held on May 10, 2022) and the Extraordinary General Meeting of Shareholders (held on September 30, 2022) and the proposed agenda for the 2023 Annual General Meeting of Shareholders (to be held on May 9, 2023).
- The re-appointment, at the 2022 Annual General Meeting of Shareholders, of Ernst & Young Accountants LLP as the company's external auditor for a term of
  one year, starting on January 1, 2023.
- The proposed re-appointment of Ernst & Young Accountants LLP as the company's external auditor for a term of one year, starting on January 1, 2024, and the proposed appointment of PricewaterhouseCoopers Accountants N.V. as the company's new external accountant, starting on January 1, 2025 for a term of four years. Both proposals will be submitted to the shareholders for their approval at the 2023 Annual General Meeting of Shareholders.
- The market environment for global M&A activities that has slowed down in the second half of 2022 driven by growing macro-economic challenges, inflationary pressure and rising interest rates, as well as the company's selective approach towards M&A going forward and the (business) performance of companies previously acquired by the company.

The Supervisory Board also conducted 'deep dives' into the strategy and performance of:

- · The Image Guided Therapy businesses; and
- Philips North America and Philips International Markets, including market trends, business performance and key strategic and transformation initiatives and priorities.

The Supervisory Board also reviewed Philips' annual and interim financial statements, including information related to ESG, prior to publication.

### Supervisory Board meetings and attendance

In 2022, the members of the Supervisory Board convened for seven regular meetings and four extraordinary meetings. Moreover, the Supervisory Board members collectively and individually interacted with members of the Board of Management, with members of the Executive Committee and with senior management outside the formal Supervisory Board meetings. The Chairman of the Supervisory Board and the CEO met regularly for bilateral discussions about the company's progress on a variety of matters. Herna Verhagen and Sanjay Poonen were appointed to the Supervisory Board with effect from May 10, 2022. They followed an induction program and interacted with the members of the Board of Management and various Executive Committee members for deep dives on strategy, finance and investor relations, governance and legal affairs.

The Supervisory Board meetings were well attended in 2022. All Supervisory Board members were present during the Supervisory Board meetings in 2022. The committees of the Supervisory Board also convened regularly (see the separate reports of the committees below) and the committees reported back on their activities to the full Supervisory Board. In addition to the formal meetings of the Board and its committees, the Board and Committee members held private meetings. The members of the Supervisory Board concluded that they devoted sufficient time to engage (proactively if the circumstances so required) in their supervisory responsibilities.

In May 2022, some Supervisory Board members visited Phillips' Personal Health site in Drachten, the Netherlands and some Supervisory Board members participated in an innovation tour at the Phillips site at the High Tech Campus in Eindhoven. In the course of 2022, various Supervisory Board members visited Phillips' Diagnosis & Treatment manufacturing site in Best, the Netherlands, including a visit to the Customer Experience Center. Furthermore, in June 2022, the Supervisory Board visited the headquarters of Phillips North America in Cambridge, Massachusetts, US, where the North American Research & Development Center of the company is based and met with several key members of the North American management team.

### Supervisory Board: composition, diversity and self-evaluation

The Supervisory Board is a separate corporate body that is independent of the Board of Management and the company. Its independent character is also reflected in the requirement that members of the Supervisory Board can be neither a member of the Board of Management nor an employee of the company. The Supervisory Board considers all its members to be independent under the Dutch Corporate Governance Code. Furthermore, the members of its Audit Committee are independent under the rules of the US Securities and Exchange Commission, applicable to the Audit Committee.

The Supervisory Board currently consists of 10 members, in 2022, there were a number of changes to the composition of the Supervisory Board, all effective as per (the end of) the 2022 Annual General Meeting of Shareholders. Herna Verhagen and Sanjay Poonen were each appointed to the Supervisory Board for a term of four years. Paul Stoffels and Marc Harrison were each re-appointed for a term of four years. The term of appointment of Neelam Dhawan expired.

The Supervisory Board attaches great value to diversity in its composition and has adopted a Diversity Policy for the Supervisory Board, Board of Management and Executive Committee. For more information on the Diversity Policy, please refer to Report of the Corporate Governance and Nomination & Selection Committee. The Supervisory Board spent time in 2022 considering its composition, as well as the composition of the Executive Committee (including the Board of Management), taking into account the criteria set forth in the Diversity Policy.

The composition of the Supervisory Board furthermore follows its profile (which was updated in early 2023), as included in the Rules of Procedure of the Supervisory Board. The profile which aims for an appropriate combination of knowledge and experience among the members of the Supervisory Board, encompassing general management, international business, environmental, social and governance (ESG) and sustainability, (consumer) health and medical technology, quality and regulatory, finance and accounting, human resources, manufacturing and supply chain, information technology and digital, marketing, and governmental and public affairs, all in relation to the global character of Philips' businesses. The Supervisory Board also aims for having members with different nationalities and (cultural) backgrounds, working experiences or otherwise diverse qualities, as well as one or more members with an executive or similar position in business or society no more than five years ago. The composition of the Supervisory Board shall furthermore be in accordance with the Dutch Corporate Governance Code best practice provisions on independence, and each member of the Supervisory Board shall be capable of assessing the broad outline of the overall policy of the company. The size of the Supervisory Board may vary as it considers appropriate to support its profile

Effective 2022, (re-)appointments of members of the Supervisory Board must meet the gender quota, in accordance with Dutch law, requiring that at least one-third of the supervisory board members are women and at least one-third are men. (For calculation purposes, a total number of board members that cannot be divided by three, must be rounded up to the next number that can be divided by three.) Currently, the statutory quota is met, as out of ten Supervisory Board members, four members are female and six members are male.

In 2022, each member of the Supervisory Board completed a questionnaire to verify compliance with the applicable corporate governance rules and the Rules of Procedure of the Supervisory Board. The outcome of this survey was satisfactory.

An independent external party facilitated the 2022 self-evaluation process for the Supervisory Board and its committees. This included drafting and submitting relevant questionnaires, interviewing members of the Supervisory Board and aggregating and reporting on the results. The members of the Board of Management also provided their input. The questionnaires covered topics such as the composition, size, skills and experience, geographical coverage and diversity of the Supervisory Board, stakeholder oversight, strategic oversight, the management, dynamics and focus of the meetings of the Supervisory Board's oversight of various aspects of the Supervisory Board's oversight of various aspects of the CEO succession process, the engagement with management and recommendations to improve the Supervisory Board's functioning and ways of working going forward. Furthermore, the performance of the Chairman, the other Supervisory Board's committees was evaluated separately.

The reports on the results of the evaluation were discussed in a meeting of the Supervisory Board. The results of the evaluation indicated that the Supervisory Board continues to be a well-functioning team, as also demonstrated during the expedited CEO succession process in 2022. The results demonstrated that the Supervisory Board is of appropriate size and benefits from different expertise, diversity, and international geographical representation. Suggestions were made to further strengthen the functioning of the Supervisory Board and its Committees going forward. The Supervisory Board stresses the importance of going deep in some important matters, in which the Committees play a key role too. This is in full alignment with the current focus of management on patient safety and quality, supply chain reliability and performance and simplification of the organization, with the aim to enhance organic growth and people and patient centric innovation. Early 2023, the Chairman of the Supervisory Board also discussed the results of the self-evaluation with each of the individual members of the Supervisory Board; the Chairman also discussed the evaluation of his own functioning with the Vice -Chairman.

Key topics that the Supervisory Board and its Committees will focus on in 2023 include tracking progress on certain aspects of the Phillips Respironics voluntary recall notification (including but not limited to the repair and replace program and the testing program), the internal Accelerating Patient Safety and Quality program launched in 2021, with respect to improving the resilience of the supply chain and the company's performance and cash flow generation. Furthermore, in 2023, the Supervisory Board will focus on the company's liquidity position and financial headroom and prepare updates to the remuneration policies for the Supervisory Board and the Board of Management that will be submitted to the 2024 Annual General Meeting of Shareholders, and track the progress made with the simplification of the company's operating model with the aim of reducing complexity and clarifying accountabilities and tracking the reduction of roles as announced by the company on October 24, 2022 and January 30, 2023 respectively.

The periodic use of an external facilitator to measure the functioning of the Supervisory Board will continue to be considered in the future.

Supervisory Board composition

THE PARTY OF THE P	Feike Sijbesma	Paul Stoffels	Chua Sock Koong	Liz Doherty	Marc Harrison	Peter Löscher	Indra Nooyi	Sanfay Poonen 1)	David Pyott	Herna Verhagen 1)
Year of birth	1959	1962	1957	1957	1964	1957	1955	1969	1953	1965
Gender	Male	Male	Female	Female	Male	Male	Female	Male	Male	Female
Nationality	Dutch	Belglan	Singaporean	British/Irish	American	Austrian	American	American	British/American	Dutch
Initial appointment date	2020	2018	2021	2019	2018	2020	2021	2022	2015	2022
Date of (last) (re-)appointment	n/a	2022	n/a	n/a	2022	n/a	n/a	n/a	2019	n/a
End of current term	2024	2026	2025	2023	2026	2024	2025	2025	2023	2026
Independent	γes	γes	yes	yes	yes	yes	yes	γes	yes	yes
Committee memberships 2)	RC & CGNSC	RC & CGNSC	AC	ÄC	QRC	AC & QRC	CGNSC	AC 3)	RC & QRC	RC <sup>4]</sup>
Attendance at Supervisory Board meetings	(11/11)	(11/11)	(11/11)	(11/11)	(11/11)	(11/11)	(11/11)	(8/8)	(11/11)	(8/8)
Attendance at committee meetings	RC (7/7) CGNS (9/9)	RC (7/7) CGNSC (9/9)	AC (7/7)	AC (7/7)	QRC (6/6)	AC (7/7) QRC (6/6)	CGNSC (8/9)	AC (4/4)	RC (7/7) QRC (6/6)	RC (5/5)
General management	yes	γes	yes	yes	γes	yes.	yes	γes	yes	yes
International business	yes	γes	yes	yes	yes	yes	yes	γes	yes	yes
ESG & sustainability	yes					yes	yes			yes
(Consumer) health and medical technology	yes	γes		yes	yes	yes			yes	
Patient safety, quality & regulatory and product development		yes			yes	yes			yes	
Finance and accounting	yes	γes	yes	yes	yes	yes	yes	yes	yes	yes
Human Resources	yes	yes	yes		yes	yes	yes	yes	yes	yes
Manufacturing and supply chain	yes	γes	•	yes		yes	yes			
Information technology and digital	yes	yes	yes	yes	γes	yes	yes	yes		yes
Marketing	yes	yes				yes	yes	yes	yes	yes
Governmental and public affairs	yes	yes	yes	yes	yes	yes	yes			yes

<sup>1]</sup> Appointed as member of the Supervisory Board with effect from May 10, 2022

#### Supervisory Board committees

While retaining overall responsibility, the Supervisory Board has assigned certain of its tasks to the three long-standing committees, also referred to in the Dutch Corporate Governance Code: the Corporate Governance and Nomination & Selection Committee, the Remuneration Committee and the Audit Committee. In 2015, the Supervisory Board also established the Quality & Regulatory Committee. The separate reports of these committees are part of this Supervisory Board report and are published below.

The function of all of the Supervisory Board's committees is to prepare the decision-making of the full Supervisory Board, and the committees currently have no independent or assigned powers. The full Supervisory Board retains overall responsibility for the activities of its committees.

#### Financial statements 2022

The financial statements of the company for 2022, as presented by the Board of Management, have been audited by Ernst & Young Accountants LLP, the independent external auditor appointed by the General Meeting of Shareholders. We have approved these financial statements, and all individual members of the Supervisory Board have signed these documents (as did the members of the Board of Management).

We recommend to shareholders that they adopt the 2022 financial statements. We likewise recommend to shareholders that they adopt the proposal of the Board of Management to make a distribution of declare a dividend of EUR 0.85 per common share, against retained earnings, and to distribute such dividend in shares.

Finally, we would like to express our thanks to the members of the 8oard of Management, the Executive Committee and all other employees for their continued contribution throughout 2022.

February 21, 2023

The Supervisory Board

Feike Sijbesma Paul Stoffels Chua Sock Koong Liz Ooherty Marc Harrison Peter Löscher Indra Nooyi Sanjay Poonen David Pyott Herna Verhagen

### Further information

To gain a better understanding of the responsibilities of the Supervisory Board and the internal regulations and procedures governing its functioning and that of its committees, please refer to Corporate governance and to the following documents published on the company's website:

- · Articles of Association
- Rules of Procedure of the Supervisory Board, including the Charters of the Supervisory Board committees
- Diversity Policy for the Supervisory Board, Board of Management and Executive Committee

## 11.1 Report of the Corporate Governance and Nomination & Selection Committee

The Corporate Governance and Nomination & Selection Committee is chaired by Feike Sijbesma. Its other members are Paul Stoffels and Indra Nooyi. The Committee is responsible for the review of selection criteria and appointment procedures for the Board of Management, the Executive Committee, certain other key management positions, as well as the Supervisory Board.

In 2022, the Corporate Governance and Nomination & Selection Committee held nine meetings and all Committee members attended these meetings, with the exception of one member unable to attend the meeting in August 2022. Furthermore, the Committee had numerous additional special meetings in 2022, in particular on the topic of the CEO succession process, which were attended by all Committee members.

The Committee devoted time to the appointment or reappointment of candidates to fill current and future vacancies on the Supervisory Board. Following those consultations, it prepared decisions and advised the Supervisory Board on candidates for appointment. This resulted in the appointment of Herna Verhagen and Sanjay Poonen as members of the Supervisory Board at the 2022 Annual General Meeting of Shareholders.

Under its responsibility for the selection criteria and appointment procedures for Philips' senior management, the Committee reviewed the functioning of the Board of Management and its individual members, the Executive Committee succession plans and emergency candidates for key roles in the company. The conclusions from these reviews were taken into account in the performance evaluation of the Board of Management and Executive Committee members and the selection of succession candidates. Reference is made to 2022 Annual Incentive, setting out the performance review of the Board of Management and the Executive Committee members by the Remuneration

<sup>2)</sup> CGNSC; Corporate Governance & Nomination and Selection Committee; AC: Audit Committee; RC: Remuneration Committee; QRC: Quality & Regulatory Committee

<sup>&</sup>lt;sup>2]</sup> Sanjay Poonen joined the Audit Committee in the course of 2022

<sup>&</sup>lt;sup>4]</sup> Herna Verhagen Joined the Remuneration Committee in the course of 2022

#### Committee.

In 2022, the Committee devoted ample time to the selection and appointment of the new CEO/President of the company as discussed above in the report of the Supervisory Board. This resulted in the appointment of Mr Roy Jakobs as President/CEO and member of the Board of Management at the Extraordinary General Meeting of Shareholders on September 30, 2022. Furthermore, the Committee devoted time in 2022 to the selection and/or appointment of candidates to fill other current and future vacancies on the Board of Management and the Executive Committee. This resulted in: the appointment of Willem Appelo as a member of the Executive Committee in his role as Chief Operations Officer (succeeding Sophie Bechu who steeped down from the Executive Committee), effective September 2022; the appointment of Steve C. de Baca as a member of the Executive Committee in his role as Chief Patient Safety & Quality Officer, effective February 6, 2023; and the appointment of Jeff Dilullo as a member of the Executive Committee in his role as Chief Market Leader of Philips North America (succeeding Vitor Rocha who left the company), also effective February 6, 2023. As announced on December 8, 2022, Kees Wesdorp left the company on January 1, 2023, with Bert van Meurs (Chief Business Leader for the Image Guided Therapy businesses) temporarily expanding his role to include the leadership of the Precision Diagnosis businesses.

With respect to corporate governance matters, the Committee discussed relevant developments and legislative changes, including the revised Dutch Corporate Governance Code and the regulatory regimes around disclosure requirements related to ESG. Finally, the Committee reviewed the Charter of the Corporate Governance and Nomination and Selection Committee and concluded it remains appropriate.

With respect to the productivity initiatives and other actions to improve the company's performance (including the unfortunate but necessary reduction of roles), the Committee was updated by management on the impact on employees and the phased deployment approach and reviewed the simplification of the organization.

#### Diversity

The Diversity Policy for the Supervisory Board, Board of Management and Executive Committee was adopted in 2017 and revised in early 2023, and is published on the company website. The Committee periodically assesses the Diversity Policy and the size and composition of the Supervisory Board and makes recommendations, if relevant, relating to the profile for the Supervisory Board.

The criteria in the Diversity Policy aim to ensure that the Supervisory Board, the Board of Management and the Executive Committee have a sufficient diversity of views and the expertise needed for a good understanding of current affairs and longer-term risks and opportunities related to the company's business. The nature and complexity of the company's business is taken into account when assessing optimal diversity, as well as the social and environmental context in which the company operates.

Pursuant to the Diversity Policy, the selection of candidates for appointment to the Supervisory Board, Board of Management and Executive Committee is based on merit. With due regard to the criteria set forth in the Diversity Policy, the company shall seek to fill vacancies by considering candidates that represent a diversity of (among others) ages, gender, identities and educational and professional backgrounds. Please refer to the Supervisory Board report for more information on the diversity of the Supervisory Board.

The Diversity Policy includes the Supervisory Board's aim that the Board of Management and the Executive Committee comprise members with different nationalities and (cultural) backgrounds, working experiences or otherwise diverse qualities. Effective 2022, Dutch law requires listed companies to set appropriate and ambitious gender diversity targets for the Board of Management and for a management level of a seniority to be determined by the company. To this end, the Diversity Policy includes the Supervisory Board's aim that at least one-third of the members of each of the Board of Management and the Executive Committee are women and at least one-third are men. For more information, please refer to inclusion & Diversity.

### 11.2 Report of the Remuneration Committee

### 11.2.1 Letter from the Remuneration Committee Chair

### Dear Stakeholder,

On behalf of the Remuneration Committee, I am pleased to report on the Committee's activities in 2022 and to present the 2022 Remuneration Report on behalf of the Board of Management and the Supervisory Board.

The Remuneration Committee has been very mindful of the fact that during the Annual General Meeting of Shareholders (AGM) held in 2022, a majority of the advisory votes were cast against the 2021 Remuneration Report. We have taken this negative advisory vote very seriously and that is why we reached out to the company's shareholders immediately after the 2022 AGM, and further engaged with our shareholders in the second half of 2022. I, as the Chairman of the Remuneration Committee, together with Investor Relations, held discussions with thirteen of our larger shareholders (in aggregate representing approximately 45% of the issued share capital) and with three of the most representative institutional advisory organizations.

## Feedback received from our shareholders

Most of our shareholders understand that under certain circumstances the Supervisory Board should be able to adjust the Annual Incentive (AI) and Long-Term Incentive (LTI) payouts, but they did express their specific concern regarding the adjustments made for the members of the Board of Management over 2021 also in view of the impact the year had on our shareholders. Our shareholders, however, did understand the discretionary adjustments made for the wider employee workforce, particularly to address retention risks. Furthermore, they requested us to be more transparent in the way we disclose our individual performance realization, especially given the above-target realization over 2021 for the CEO. Finally, they requested us to be transparent about the way the 2021 adjustments would be reflected in the company performance targets set for the 2022 AI.

### How have we addressed this feedback

Naturally the Al and LTI pay-out was impacted by the low company performance. As explained in our 2021 Remuneration Report and during our engagements ahead of the 2022 AGM we have applied the adjustments in the best interest of the company and employees to address retention risks in view of the challenging circumstances our people had and still have to work in. However, in discussions with our shareholders after the 2022 AGM, we concluded that in making adjustments for the members of the Board of Management, a stronger alignment with the interest of our shareholders should be applied. Therefore, the Supervisory Board reconsidered the company's long standing practice, and decided to no longer automatically apply a uniform Al and LTI adjustment methodology for the entire company and effectively de-couple the remuneration approaches for the members of the Board of Management and for the broader workforce.

We still have the opinion that it is good to have a strong alignment in remuneration between members of the Board of Management and our broader workforce, but we realize that in certain circumstances addressing the retention risks of our own people can result in a disalignment between the remuneration of the members of the Board of Management and the interest of the shareholders. Therefore we have adjusted our approach.

A decision we have taken – already prior to the 2022 AGM – to increase clarity on potential adjustments and reward for performance, is to set targets going forward, starting with the 2022 AI based on our adjusted EBITA\*) metric reported externally and as such apply a well-defined and disclosed set of adjustments (please refer to Reconciliation of non-IFRS information for an exact definition of the performance metric).

In the context of our company's performance in 2022 and to align with the shareholder experience, the Supervisory Board and Board of Management have jointly concluded that it was appropriate to waive any 2022 Al pay-out and any vesting of the 2020 LTI grant of the current members of the Board of Management. Specifically, this means that an amount of EUR 236,957 of the Al and an amount of EUR 188,994 of the LTI was waived.

For transparency purposes, we provided an enhanced disclosure of the individual performance realization. While there would have been a payout based on the individual performance realization, there was no Al payout for the financial performance criteria because the realized performance is below the respective thresholds. For the avoidance of doubt we confirm that the financial targets that were set for 2022 took into account the adjustments made in relation to the 2021 remuneration in a way that the members of the Board of Management would not benefit twice from these adjustments.

Other feedback received during these (and future) shareholder engagements will also be taken into account when preparing for a renewal of our shareholders' mandate on our remuneration policies (to be voted on during our 2024 AGM). As I have mentioned in my letter last year, it is our purpose at Philips to improve people's health and well-being through meaningful innovation. As a Remuneration Committee we want to assure that our remuneration policy supports this purpose.

#### CEO remuneration

Per October 15, 2022, Roy Jakobs was appointed as CEO of the company. The annual base compensation of Mr Jakobs was set at EUR 1,200,000, below the base salary of his predecessor, and in line with Philips' remuneration policy, but just below the median of our Quantum Peer Group. Upon his appointment, Mr Jakobs received performance shares with a grant value of EUR 314,137, which equals his 2022 CEO LTI grant value pro-rated for the time in role in 2022. The 2022 LTI grant that Mr Jakobs received as part of the remuneration, in his previous role, was likewise pro-rated for the time in role and until he took over the role as CEO. Our 2022 Remuneration Report also includes a description of the remuneration (to be) received by the former CEO after his succession under his services agreement terminating on April 30, 2023. All payments are in line with contractual obligations.

#### The composition of the Remuneration Committee and its activities

The Remuneration Committee is chaired by Paul Stoffels. Its other members are David Pyott, Herna Verhagen and Feike Sijbesma. The Committee is responsible for preparing decisions of the Supervisory Board on the remuneration of individual members of the Board of Management and the Executive Committee, as well as the policies governing this remuneration. In performing its duties and responsibilities, the Remuneration Committee is assisted by an external consultant and an in-house remuneration expert. For a full overview of the responsibilities of the Committee, please refer to the Charter of the Remuneration Committee, as set forth in Chapter 3 of the Rules of Procedure of the Supervisory Board (which are published on the company's website). Our annual Remuneration Committee cycle enables us to have an effective decision-making process supporting the determination, review and implementation of the Remuneration Policy. The Committee met seven times in 2022. All Committee members were present during these meetings.

Hook forward to presenting this Remuneration report at our annual General Meeting of Shareholders.

On behalf of the Remuneration Committee,

#### Paul Stoffels

Chairman of the Remuneration Committee

1 Non-IFRS financial measure. For the definition and reconciliation of the most directly comparable IFRS measure, refer to Reconciliation of non-IFRS information.

#### 11.2.2 Remuneration report 2022

In this Remuneration Report, the Supervisory Board provides a comprehensive overview, in accordance with article 2:135b of the Dutch Civil Code, of the remuneration paid and owed to the individual members of the Board of Management and the Supervisory Board respectively in the financial year 2022. The report will also be published as a stand-alone document on the company's website after the 2023 Annual General Meeting of Shareholders, the agenda of which will include an advisory vote on this Remuneration Report.

#### Board of Management

#### Summary of 2020 Remuneration Policy

The Remuneration Policy and Long-Term Incentive Plan for the Board of Management have been adopted and approved respectively by the Annual General Meeting of Shareholders 2020, which took place on April 30, 2020.

The objectives of the Remuneration Policy for the Board of Management are: to focus them on delivering on our purpose and strategy, to motivate and retain them, and to create stakeholder value.

Thus, the Remuneration Policy:

- Supports improving the company's overall performance and enhancing the long-term value of the company;
- · Directly supports our purpose by:
- a) linking a part of remuneration to achieving our strategic imperatives through the criteria and targets included in the Annual and Long-Term Incentives; b) offering market competitive compensation compared to a peer group of business competitors and companies we compete with for executive talent; c) enabling us to motivate, retain and attract world-class talent in order to support our purpose of improving people's health and well-being through meaningful innovation and our goal of addressing our customers' healthcare challenges (delivering on the Quadruple Aim);
- d) stimulating share ownership to create alignment with shareholders and encourage employees to act as stewards and ambassadors of the company;
- Encourages the company and its employees to act responsibly and sustainably;
- Delivers value for our stakeholders, such as shareholders, customers, consumers and employees, by continuously engaging with them and make a positive contribution to society at large;
- · Leads to fair and internally consistent pay levels by taking into account internal pay ratios.

Compensation element	Purpose and link to strategy	Operation	Policy Level
Total Direct Compensation	To support the Remuneration Policy's objectives, the Total Direct Compensation includes a significant variable part in the form of an Annual Incentive (cash bonus) and Long-Term incentive in the form of performance shares. As a result, a significant proportion of pay is 'at risk'.	The Supervisory Board ensures that a competitive remuneration package for Board-level executive taient is maintained and benchmarked. The positioning of Total Direct Compensation is reviewed against benchmark data on an annual basis and is recalibrated if and when required. To establish this benchmark, data research is carried out each year on the compensation levels in the Quantum Peer Group.	Total direct remuneration is aimed at or close to, the median of the Quantum Peer Group.
Annual Base Compensation	Fixed cash payments intended to attract and retain executives of the highest caliber and to reflect their experience and scope of responsibilities.	Annual Base Compensation levels and any adjustments made by the Supervisory Board are based on factors including the median of Quantum Peer Group data and performance and experience of the Individual member.  The annual review date for the base salary is typically before April 1.	The individual salary levels are shown in this Remuneration Report.
Annual Incentive	Variable cash bonus incentive of which achievement is tied to specific financial and non-financial targets derived from the company's annual strategic plan. These targets are set at challenging levels and are partly linked to the results of the company (80% weighting) and partly to the contribution of the individual member (20% weighting).	The payout in any year relates to the achievements of the preceding year. Metrics are disclosed ex-ante in the Remuneration Report and there will be no retroactive changes to the selection of metrics used in any given year once approved by the Supervisory Board and disclosed.	President & CEO On-target: 100% Maximum: 200% of Annual Base Compensation. Other Bolvi members On-target: 80% Maximum: 160% of Annual Base Compensation.
Long-Term Incentive	Our Long-Term Incentives form a substantial part of total remuneration, with payouts conlingent on achievement challenging EPS targets, relative TSR performance against a high performing peer group and sustainability objectives that are directly aligned with our purpose to make the world healthler and more sustainable through Innovation.	The annual award size is set by reference to a multiple of base salary. The actual number of performance shares to be awarded is determined by reference to the average of the closing price of the Royal Philips share on the day of publication of the first quarterly results and the four subsequent trading days. Dependent upon the achievement of the performance conditions, cliff-vesting applies three years after the date of grant.  During the vesting period, the value of dividends will be added to the performance shares in the form of shares. These dividend-equivalent shares will only be delivered to the extent that the award actually vests.	President & CEO Annual grant size: 200% of Annual Base Compensation. Other Bold members Annual grant size: 150% of Annual Base Compensation. Maximum vesting opportunity is 200% of the number of performance shares granted.
Mandatory share ownership and holding requirement	To further align the interests of executives to those of stakeholders and to motivate the achievement of sustained performance.	The guideline for members of the Board of Management is to hold at least a minimum shareholding in the company.  Until this level has been reached the members of the Board of Management are required to retain all after-task shares derived from any Long-Term Incentive Plan. All Board of Management members have reached the required share ownership level.  The shares granted under the Long-Term Incentive Plan shall be retained for a period of at least 5 years or until at least the end of their contract period if this period is shorter.  The guideline does not require members of the Board of Management to purchase shares in order to reach the required share ownership level.	The minimum shareholding requirement is 400% of annual base compensation for the CEO and 300% for other members of the Board of Management.
Pension	Pension plan and pension contribution intended to result into an appropriate level at retirement.	Defined Contribution plan with fixed contribution (applicable to all executives in the Netherlands - capped at EUR 114,866). Gross allowance of 25% of annual base compensation exceeding EUR 114,856. Temporary gross transition allowance offsetting historical plan changes.	, 19 Mg , 1 1 1 1 1 1 1 1 1 1 1 1 1 1 1 1 1 1
Additional arrangements	To aid retention and remain competitive within the marketplace	Additional arrangements include expense and relocation allowances, medical insurance, accident insurance and company or arrangements, which are in line with other Philips executives in the Netherlands. The members of the Board of Management also benefit from coverage under the company's Directors & Officers (D&O) liability insurance. The company does not grant personal loans to members of the Board of Management.	

### Peer Groups

We use a Quantum Peer Group for remuneration benchmarking purposes, and therefore we aim to ensure that it includes business competitors, with an emphasis on companies in the healthcare, technology-related or consumer products area, and other companies we compete with for executive talent. The Quantum Peer Group consists of predominantly Dutch and other European companies, plus a minority (up to 25%) of US-based global companies, of comparable size, complexity and international scope. As of 2023, the Supervisory Board has decided to replace Atos with Baxter in the Quantum Peer Group.

#### Philips Group Quantum Peer Group 2022

European companies	CONTROL MODERNAMENT CONTROL CO	Dutch companies	US companies
Alcon	Reckitt Bencklser	Ahold Delhalze	Becton Dickinson
Atos	Roche	AkzoNobel	Boston Scientific
BAE Systems	Rolls-Royce	ASML	Danaher
Capgemini	Safran	Heineken	Medtronic
Ericsson	Stamens Healthineers		Stryker
Fresenius Medical Care	Smith & Nephew	the desired that the facility is the contrate the transfer of the facility of	The state of the s
GlaxoSmithKline	Thales		The state of the s
Nokia			

In addition, we use a TSR Performance Peer Group to benchmark our relative Total Shareholder Return performance for LTI purposes and against our business peers in the health technology market and other markets in which we compete. The companies we have selected for this peer group include predominantly US-based healthcare companies. Given that a substantial number of relevant competitors are US-headquartered, the weighting of US-based healthcare companies is more notable than for the Quantum Peer Group.

#### Philips Group TSR Performance Peer Group 2022

US companies	European companies	Japanese companies
Becton Dickinson	Alcon	Сапоп
Boston Scientific	Elekta	Terumo
Cerner	Fresenius Medical Care	
Danaher	Getinge	
General Electric	Siemens Realthineers	W
Hologic	Smith & Nephew	
Johnson & Johnson	Reckitt Benckiser	
Medtronic	Company of the state of the sta	and and the state of additional blocks of the second secon
Resmed		
Stryker	A CONTRACTOR OF THE PARTY OF TH	A A A A A A A A A A A A A A A A A A A
,		

The Remuneration Policy and the LTI Plan allow changes to the peer groups to be made by the Supervisory Board without further approval from the General Meeting of Shareholders in respect of up to three companies on an annual basis (for instance: following a delisting of a company or, a merger of two peer companies), or six companies in

total during the four years following adoption and approval of the Remuneration Policy and the LTI Plan respectively (or, if earlier, until the adoption or approval of a revised Remuneration Policy or revised LTI Plan). Since the adoption of the current Remuneration Policy in 2020, the divestment of the Domestic Appliances business in 2021 led to the decision of the Supervisory Board to remove Electrolux, Essity and Henkel from the Quantum Performance Peer Group and replace them with Alcon, GlaxoSmithkline and Stryker. No changes were made to the TSR Peer Group during 2022. However, as Cerner has been delisted after its acquisition by Oracle in 2022, the Supervisory Board has selected Baxter to replace Cerner for the 2023 LTI grant. In addition, following the initial public offering of GE Healthcare, GE Healthcare is included in the TSR Performance Peer Group for the 2023 LTI grant, replacing General Electric.

#### Services agreements

The members of the Board of Management are engaged by means of a services agreement (overeenkomst van opdracht). Termination of the contract by either party is subject to six months' notice period. The severance payment is set at a maximum of one year's annual base compensation. No severance payment is due if the agreement is terminated early on behalf of the Board of Management member or in the case of urgent cause (dringende reden) as defined in article 7:678 and further of the Dutch Civil Code. The term of the services agreement is alligned with the term for which the relevant member has been appointed by the General Meeting of Shareholders (which is a maximum period of four years, it being understood that this period expires no later than at the end of the Annual General Meeting of Shareholders (AGM) held in the fourth year after the year of appointment).

## Philips Group Contract terms for current members 2022

en	d of term
	GM 2025
Abhijit Bhattacharya Ar	GM 2023
Marnix van Ginneken Au	GM 2025

### 11.2.3 Remuneration of the Board of Management in 2022

The Supervisory Board has determined the 2022 pay-outs and awards to the members of the Board of Management, upon the proposal of the Remuneration Committee, in accordance with the 2020 Remuneration Policy and the 2020 LTI Plan. In addition, the Supervisory Board has determined the 2022 pay-out of the 2020 LTI Plan, of which the performance period ended on December 31, 2022. This was done in accordance with the LTI Plan as approved during the 2020 Annual General Meeting of Shareholders.

The Remuneration Committee annually conducts a scenario analysis. This includes the calculation of remuneration under different scenarios, whereby different Philips performance assumptions and corporate actions are examined. The Supervisory Board concluded that the relationship between the strategic objectives and the chosen performance criteria for the 2022 Annual Incentive, as well as for the 2020 LTI, were adequate.

However, in the context of our company's performance in 2022 and to align with the shareholder experience, the Supervisory Board and Board of Management have jointly concluded that it was appropriate to waive any 2022 Al pay-out and any vesting of the 2020 LTI grant of the members of the Board of Management. The partial 2022 Al pay-out and partial vesting of the 2020 LTI grant was not waived by the former CEO, consequently the company will comply with its contractual obligations in this regard.

This 2022 Remuneration Report also includes a description of the remuneration (to be) received by the former CEO of the company in respect of the period after October 15, 2022 (the date on which he was succeeded by Mr Jakobs) pursuant to and in line with the terms of his services agreement that was concluded and published on the company's website and presented to the AGM in view of his appointment in 2019 and which will terminate on April 30, 2023 (reference is made to 'Remuneration former CEO').

#### Annual Base Compensation

The annual base compensation of Roy Jakobs as new CEO was set at EUR 1,200,000 (below the base salary of his predecessor of EUR 1,325,000), in line with Philips' remuneration policy, following market practice and considering the complexity of the role. The annual base compensation of the other members of the Board of Management has been reviewed as part of the regular remuneration review. As a result, the annual base compensation of Abhilit Bhattacharya and Marnix van Ginneken has been increased per April 1, 2022, from EUR 795,000 to EUR 810,000 and EUR 615,000 to EUR 630,000, respectively. This increase was made to move the total compensation level closer to the market median level, as well as to reflect internal relativities.

### 2022 Annual Incentive

The Annual Incentive performance has been assessed based on company financial results as well as individual results. Details are as follows:

### Company financial results (80% weighting)

In line with the Remuneration Policy, the company sets financial targets in advance of the year for all members of the Board of Management. For the year 2022, the financial targets set at Group level cover Comparable Sales Growth<sup>3</sup>, Adjusted EBITA<sup>3</sup> and Free Cash Flow<sup>4</sup>. The realized performance regrettably did not reach the threshold performance target on any of these three criteria.

	Weighting as % of	Assessment of performance					
	terget Annual	thrashold				resulting payout as % of	Weighted pay-out as % of
Financial performance criteria	Incentive	performance	target performance	maximum performance	realized performance	target	target Annual Incentive
Comparable Sales Growth 1)	30%	1,8%	4.8%	6.8%	(2.8)%	0.0%	0%
Adjusted EBITA 1	30%	9.7%	12.7%	14.7%	7.4%	0.0%	0%
Free Cash Flow 1]	20%	400	700	1,000	(961)	0.0%	0%
Total	80%						0%

<sup>1)</sup> Non-IFRS financial measure. For the definition and reconciliation of the most directly comparable IFRS measure, refer to Reconciliation of non-IFRS information.

### Individual targets based on area of responsibility (20% weighting)

In the context of our company's performance in 2022 and to align with the shareholder experience, the members of the Supervisory Board and Board of Management jointly concluded that it was appropriate to waive any 2022 Al pay-out of the current members of the Board of Management, despite a positive realization on their individual performance criteria. Specifically, this means that aggregately an amount of EUR 236,957 (including an amount of EUR 35,881 related to the Al for Roy Jakobs in his role as Chief Business Leader Connected Care for the period January 1, 2022 up and until October 14, 2022) was waived.

For the sake of transparency, the individual performance criteria and assessment targets set at the beginning of the year, have been disclosed in the table below. To determine the payout levels for the individual goals, the Supervisory Board typically applies a holistic assessment as to the performance against the set goals as well as the relative weighting of the goal categories. These relative weightings are not in all cases equal, but such that any goal category remains relevant and aligned with the strategic priorities for the year.

Soard of Management Member	Individual Performance criteria	Assessment of performance	Weighted pay-out as% of target Annual Incentive
	Strategy execution	<ul> <li>CEO and company transition plan completed before year end. Creating Value with Sustainable Impact plan, including Interventions required, released on January 30, 2023</li> </ul>	
Roy Jakobs	Quality & operational excellence	<ul> <li>S&amp;RC recall progressed to 90% production of remediation, D51 testing data released in December</li> <li>Patient Safety and Quality assessment done, plan formulated and released. New leader hired to Join the Executive Committee</li> <li>Customer delivery in Personal Health Improved strongly. Health Systems without delivery still under continued pressure with significant inventory build as a result</li> </ul>	14% (fully waived)
	People & organization	<ul> <li>Progress on improving gender balance in leadership positions, leadership hires, whilst employee engagement dightly behind on high- performance norms</li> </ul>	
	Customer results	Good progress on customer satisfaction, customer NPS and Ratings & Reviews ahead on target	
yan ya ya makka ya Manaya naga ut	Strategy execution	<ul> <li>Progress made on value delivery from past Mergers &amp; Acquisitions</li> <li>Further strengthened sustaining engineering team in India</li> <li>Progress made on China localization plan. Growth plan India on track for long term ambilition, but slightly behind in the year</li> </ul>	
Abhijit Bhattacharya	Quality & operational excellence	<ul> <li>Patient Safety and Quality key investments and support ensured to further accelerate our transformation to enhance quality and regulatory capabilities</li> <li>Productivity results not enough to close the margin gaps experienced, and inventory levels significantly increased on the back of unfinished products</li> </ul>	13% (fully walved)
	People & organization	Progress on Improving gender balance in leadership positions. Employee engagement slightly behind on high-performance norms	
F17 1 20 1 7 P 7 18	Strategy execution	License income above target     Significant order growth intake from large government deals, above target	
Marnix van	Quality & operational excellence	Key foundational elements set to accelerate transformation to enhance quality and regulatory capabilities     Progress made on SBAC remediation     Further progress on consolidation and simplification of legal manufacturers and quality management systems in line with plan	17%
Ginneken	Progress on improving gender balance in leadership positions. Employee engagement slightly behind on high-performance norms  Environmental, Social & Governance / Susteinability  Progress on improving gender balance in leadership positions. Employee engagement slightly behind on high-performance norms  - ESG performance objectives above targets, including strong performance on Lives Improved, circular revenues and total emissions from operational carbon footprint		(fully waived)
			••

Overall this leads to the following total Annual Incentive realization and no payout:

### Annual Incentive realization 2022 in EUR unless otherwise stated

	Annual incentive appartunity				6		
	Target as a % of base compensation	Target Annual Incentive	Financial performance (weighted pay-out %)	Individual performance (weighted pay-out %)	Payout as % of target Annual Incentive 17	Realized annual incentive	Payout of annual incentive
Roy Jakobs ≥	100%	256,438	0%	59%	14%	35,260	0
Abhijit Bhattacharya	80%	648,000	0%	63%	13%	81,648	0
Marnix van Ginneken	80%	504,000	0%	84%	17%	84,168	O

### 2023 Annual Incentive

The Annual Incentive criteria consist of:

### Financial criteria (80% weighting):

For the year 2023, the following financial indicators of the company's results are selected to ensure alignment with the key (strategic) priorities in the year:

- Profit/margin
- Revenue/growth
- Cash flow

### Individual criteria (20% weighting):

The contribution of the individual member is assessed based on areas of responsibility, for which annually two to a maximum of five performance categories are selected for each Board of Management member from the following list:

- Customer results
- Quality & operational excellence
- · Strategy execution
- · People & organization
- ESG/Sustainability

For the year 2023, the following performance categories are selected to ensure alignment with the key (strategic) priorities in the year:

Board of Management Member	Selected performance categories
	Customer Results
	<ul> <li>Quality &amp; operational excellence</li> </ul>
	Strategy execution
Roy Jakobs	People & organization
	• ESG/Sustalmability
CALLER THE STREET STREE	• Customer Results
	Quality & operational excellence
	• Strategy execution
Abhijit Bhattacharya	People & organization
	• ESG/Sustainability
	наминатимуниция учууну мануурун түүнү түрүн түрүү түрүн түрүн түрүү түрүн түрүү түүү түрүү түүү түүү түүү түүү түүү түү т
	Customer Results
	Quality & operational excellence
Marnix van Ginneken	Strategy execution
Maturx And Childeket	<ul> <li>People &amp; organization</li> </ul>
	ESG/Sustainability

<sup>&</sup>lt;sup>1)</sup> Note that figures may not add up due to rounding.
<sup>2)</sup> As per October 15, 2022, Roy Jakobs was appointed as CEO of the company.

#### 2020 Long-Term Incentive

The 3-year performance period of the 2020 LTI grant, consisting of performance shares, ended on December 31, 2022. The realization of this grant is based on TSR achievement, adjusted EPS growth and sustainability objectives

In the context of our company's performance in 2022 and to align with the shareholder experience, the Supervisory Board and Board of Management jointly concluded that It was appropriate to waive any vesting of the 2020 LTI grant of the current members of the Board of Management, despite a positive performance achievement of the sustainability objectives. Specifically, this means that an amount of EUR 188,994 was waived.

### Philips Group

	achievemen	f	weighting	ve	esting level	djusted vesting level (walved)
TSR	03	6	50%		0%	0%
EPS	09	6	40%		0%	0%
Sustainability objectives	180)	6	10%		18%	0%
Total	AND THE PERSON NAMED IN TH	ATTENDED OF THE PROPERTY OF PROPERTY CONTRACTORS II . TO .		THE COURSE OF STREET	18%	0%

#### TSR (50% weighting)

A ranking approach to TSR applies with Philips itself included in the TSR Performance Peer Group. TSR scores are calculated based on a local currency approach and by taking a 3-month averaging period prior to the start and end of the 3-year performance period. The performance incentive pay-out zone is outlined in the following table, which results in zero vesting for performance below the 40th percentile and 200% vesting for performance levels above the 75th percentile. The incentive zone range has been constructed such that the average pay-out over time is expected to be approximately 100%.

Philips Group Performance-Incentive	zone for TSR in %									
Position	20-14	13	12 ~ ``	11	10		В	7	-	5-1
Payout	0	60	80	100	120	140	260	180	190	200

The TSR achieved by Philips during the performance period was -63.66%, using a start date of October 2019 and end date of December 2022. This resulted in Philips being positioned at rank 20 in the TSR performance peer group shown in the following table, resulting in a TSR achievement of 0%.

Following Oracle's acquisition of Cerner (completed June 2022), the Supervisory Board adopted the approach of recognizing Cerner's performance through the delisting date. As a proxy for future performance, reinvestment in an index of the remaining 19 peer companies was assumed (effectively retaining a peer group of 20 companies).

#### TSP results ITI Plan 2020 grants (E3 65%)

· · · · · · · · · · · · · · · · · · ·	total return	rank number
Danaher	85.47%	1
Kitachi	74,64%	2
ResMed	56.08%	3
Getlinge	41.14%	4
Hologic	43.04%	5
Johnson & Johnson	37.70%	6
Siernens Healthineers	24.07%	7
De Longhi	15.22%	8
Terumo	14.05%	9
Stryker	13.15%	10
Cerner	7,70%	11
Boston Scientific	3.48%	12
Becton Dickinson	(1.36)%	13
General Electric	(3.63)%	14
Medtronic	(20.68)%	15
Smith & Nephew	(35.25)%	16
Groupe SEB	(39.46)%	17
Ejekta	(48.80)%	18
Fresenius Medical	(51.91)%	19
Philips	(63,66)%	20

### Adjusted EPS growth (40% weighting)

The LTI Plan EPS payouts and targets set at the beginning of the performance period were as follows:

# Philips Group LT| Plan EPS payouts

	Below threshold	Threshold		Maximum	Actual
LTI plan EPS (euro)	<1.28	1.28	1.50	1.71	(1.43)
Payout	0%	40%	100%	200%	0%

in respect of the 2020 LTI grant, the LTI plan EPS is calculated based on a reported net income attributable to shareholders divided by the number of common shares outstanding (after deduction of treasury shares) on the day prior to the beginning of the performance period (to eliminate the impact of any share buyback, stock dividend. etc.), resulting in an EPS of EUR (1.82). Furthermore, as per the 2020 LTI Plan, the LTI Plan EPS includes adjustments to account for events that were not planned when targets were set or were outside management's control such as the profit and loss impact of acquisitions and divestitures (positive adjustment), the profit and loss impact of portfolio restructuring (positive impact), the profit and loss impact of legal charges (positive impact) and impact of foreign exchange variations versus plan (positive adjustment). Overall, this resulted in an LTI Plan EPS of EUR (1.43) based on adjusted net income from continuing operations, leading to a realization of 0% of target.

### Sustainability objectives (10% weighting)

In order to further align the remuneration package for the Board of Management with our purpose and our ESG commitment, a sustainability criterion was introduced in the 2020 LT( Plan, Philips believes that ESG performance will improve the company's performance as a whole and, therefore, that it should be explicitly linked to (long-term). remuneration. The criteria are based on three Sustainable Development Goals (SDGs) as defined by the United Nations that are included in Philips' strategy on sustainability (no. 3, 12 and 13). These three SDGs are translated in five underlying objectives, which are measured against a specific target range.

At the beginning of the performance period, challenging target ranges are set for each of the five objectives. Based on a point-to-point method, performance achievement is measured at the end of the performance period (i.e. 3 years) versus the beginning of the performance period. The pay-out is determined based on the following scheme;

No. of measures achieved within or above target zone	Pay-out %
1	O%
2	0%
3	50%-100%
4	100%-150%
5	156%-20%

The realized performance is described in the following table. As five out of five objectives are achieved within or above target zone, the payout % lies between 150% and 200% of target. Based on the overall performance of the five objectives, the Supervisory Board has assessed that a vesting level of 180% would reflect an appropriate positioning within the target range. However, as explained above, any vesting of the 2020 LTI grant of the Board of Management was waived, including vesting relating to the achieved sustainability objectives. While the strong performance on the sustainability objectives is therefore not resulting in any vesting for the current members of the Board of Management, it is celebrated by the company as it contributes to our purpose and our ESG commitment.

For more information on the realized performance on all five objectives please refer to our Environmental. Social and Governance.

Sustainability category	Underlying objective	Target range		realized performance
Ensure healthy lives and promote well- being for all at all ages (SDG3) Lives improved	Targeted # of Lives Improved in year 3 1)	1,467 – 1,667 million	1,810 million	Aboye target zone
Ensure sustainable consumption and	Targeted circular revenue in year 3 2)	12.2% – 16.2%	18.1%	Above target zone
production patterns (SDG12)	Targeted waste to landfill (n year 3 3)	4.7% - 0.1%	<0.1%	WithIn target zone
Circularity	Targeted closing the loop in year 3 4)	14.5 - 23.0%	35,2%	Above target zone
Take urgent action to combat climate change and its (mpacts (SOG13) Carbon footprint	Targeted CO <sub>2</sub> equivalent (In Kilo Tonnes) in year 3	661 – 589 KTonnes CO <sub>2</sub>	438 Ktonnes CO <sub>2</sub>	"Above" target zone

 $<sup>^{11}</sup>$  Lives improved by Philips products, solutions and services and care to those in underserved markets.

### 2023 Long-Term Incentive

The vesting of the 2023 Long-Term inceptive grant consisting of performance shares is subject to performance over a period of 3 years and based on two financial criteria and one non-financial criterion:

- 50% weighting: Relative Total Shareholder Return ('TSR')
- 40% weighting: Adjusted Earnings per Share growth\*) ('EPS')
- 10% weighting: Sustainability objectives.

Please refer to the Long-Term Incentive Plan published on the company's website for more information.

3) Non-IFRS financial measure, For the definition and reconciliation of the most directly comparable IFRS measure, refer to Reconciliation of non-IFRS information.

#### Pension

The following pension arrangement is in place for the members of the Board of Management working under a services agreement governed by Dutch law:

- Flex ES Pension Plan in the Netherlands, which is a Collective Defined Contribution plan with a fixed contribution of (currently) 30.3% (including an own contribution of 2%) of the maximum pensionable salary of EUR 114,866 (effective January 1, 2022) minus the offset. The Flex ES Plan has a target retirement age of 68 and a target accrual rate of 1.85%:
- · A gross Pension Allowance equal to 25% of the base compensation exceeding EUR 114,866;
- A temporary gross Transition Allowance, for a maximum period of 8 years (first 5 years in full; year 6: 75%; year 7: 50%, year 8: 25%) for members of the Board of Management who were participants of the former Executive Pension Plan. The level of the allowance is based on the age and salary of the Board member on December 31, 2014.

### Total remuneration costs in 2022

The following table gives an overview of the costs incurred by the company in 2022 and 2021 in relation to the remuneration of the Board of Management. Costs related to performance shares are based on accounting standards (IFRS), which prescribe that costs for each LTI grant are recognized over the full (multi-year) vesting period, proportionate to the relevant fiscal year. Therefore, the costs for any year reflect costs of multiple LTI grants, as opposed to the actual value for the holder of an LTI grant at the vesting date. Hence, the waiving of the 2020 LTI grant by the current members of the Board of Management is not apparent in this table. Please refer to section 2020 Long-Term Incentive for more details on the actual vesting of the performance shares.

Philips Group

Communeration Board of Management () in EUR

0.00 3.000 - 2,			N. X. V				Accounting cos	ts in the year					
	reported	annual base	5 25 1,000 12 10 10 10 10 10 10 10 10 10 10 10 10 10									Fix	ed-variable :
	γear	compensation 4	base compensation	realized annu	al incentive	shares 32	aflowances :	V	rosts	sation 3)	total cost	rem	uneration <sup>6)</sup>
R. Jakobs ?	2022	1,200,000	256,438			112,737 6							75%-25%
F.A. van	2022	1,325,000	1,041,849		208,370	2,930,068	444,05	1	22,121	42,533	4,688,992		33%-67%
Houten 7)	2021	1,325,000	1,325,000		850,915	2,626,295	565,40		27,462	57,224	5,452,299		36%-64%
A Shattachanca	2022	810,000	806,250				237,25		28.133	61,308	1.896.081		60%-40%
As bitotoscilarya	2021	795,000	790,000		360,103	1,172,533	233,85	7	27,462	68,908	2,652,864		42%-58%
M.J. van	2022	£35 605					141,62			35,343			59%-41%
Ginneken	2021	615,000	605,000		317,192	886,035	150,75	5	27,462	42,610	2,029,054		41%-59%
Total	2022		2,730,788				880,89		84,398	150,691	8,446,577		46%-54%
IVIAI	2021		2,720,000		1,528,210	4,684,863	950,01	5	82,386	168,742	10,134,217		39%-61%

<sup>1]</sup> Reference date for board membership is December 31, 2022.

### Remuneration former CEO

Per October 15, 2022, Frans van Houten, the former CEO, was succeeded by Roy Jakobs as CEO of the company.

In view of a proper handover, and pursuant to the contractual obligations of his services agreement (published on the company's website at the time of his re-appointment in 2019 and filed as Exhibit 4(e) hereto), the former CEO's services agreement will terminate on April 30, 2023 in line with the applicable conditions as laid down in such services agreement. Until this time, the former CEO remains available for advisory services.

Up to the termination date of April 30, 2023, the former CEO will be receiving the base compensation, pension arrangement and other allowances following from the termination of his 2019 services agreement. For the period October 15, 2022 up and until December 31, 2022, the base compensation, pension expenditures and other

<sup>&</sup>lt;sup>2)</sup> Revenue from circular products (re-using materials). <sup>3)</sup> Avoiding production of waste materials.

<sup>4)</sup> Taking back healthcare equipment.

Annual base compensation as incurred in the year, base compensation increases are reflected proportionally.

a) Costs of performance shares are based on accounting standards (IFRS) and do not reflect the value of performance shares at the vesting/release date. For Mr. van Houten, the accounting costs for 2022 include additional costs for the accelerated accrual of the 2021 and 2022 ITI grant.

The Pension Transition Allowances were maintained at the current level for Messrs van Houten and Bhattacharya for the term of their services agreements. The total pension cost of the company related to the pension arrangement (including the aforementioned Transition Allowance) is at a comparable level over a period of time to the pension costs under the former Executive Pension Plan.

"5" The stated amounts mainly concern (share of) allowances to members of the Board of Management that can be considered as remuneration, In a situation where such a share of an allowance can be considered as [indirect] remuneration (for example, private use of the company cay), then the share is both valued and accounted for here. The method employed by the fiscal authorities is the starting point for the value stated.

S Fixed remuneration is determined as the sum of base compensation, pension allowances, ponsion scheme costs and other compensation. Variable remuneration is determined as the sum of realized annual incentive and

<sup>&</sup>lt;sup>73</sup> As per October 15, 2022, Roy Jakobs was appointed as CEO of the company. The table includes actual costs incurred in respect of the remuneration received by Mr Van Houten and Mr Jakobs, respectively, as CEO. 8) Despite the waiving of the 2020 LTI grant, these amounts are not nil as they reflect accounting costs according to IFRS.

compensation represent a value of EUR 283,151, EUR 126,695 and EUR 11,774 respectively. The former CEO did not waive the partial 2022 Al pay-out and partial vesting of the 2020 LTI grant, consequently the Company will comply with its contractual obligations in this regard. Therefore, the former CEO received an AI payment of EUR 265,000 for the year 2022 and his 2020 LTI grant vested at 18% of target in line with the 2020 LTI plan realization.

For the year 2023, the base compensation, pension expenditures and other compensation represent a value of EUR 435,616, EUR 194,986 and EUR 18,087 (expected) respectively. In respect of the remainder of his services agreement during 2023, the former CEO will be eligible for a prorated AI payment based on the actual 2023 financial performance and his individual performance at target according to the contractual obligations. At target this prorated AI represents a value of EUR 435,616. The former CEO will not receive an LTI grant for the year 2023. In accordance with the relevant provisions of his services agreement, the former CEO will receive a severance payment equal to one-year annual base compensation (amounting to EUR 1,325,000).

The former CEO's LTI grants with a vesting date after April 30, 2023 (granted in 2021 and 2022) will continue to vest at their regular vesting dates (April 30, 2024, and April 29, 2025 respectively) subject to the predetermined performance conditions. The termination of the services agreement with the former CEO did not trigger a tax expense for the company based on Article 32bb of the Dutch Wage Tax Act.

5-year development of CEO and BoM versus average employee remuneration costs compared to company performance Internal pay ratios are a relevant input factor for determining the appropriateness of the implementation of the Remuneration Policy, as recognized in the Dutch Corporate Governance Code. For the 2022 financial year, the ratio between the annual total compensation for the CEO and the average annual total compensation for an employee was 55:1. The ratio decreased from 63:1 in 2021. Further details on the development of these amounts and ratios over time can be found in the following table. The average employee remuneration costs and company financial performance have been adjusted retroactively such that the Domestic Appliances business is excluded from the figures. Please note that the amounts presented in the following table reflect total remuneration costs to the company which differ from the actual payout to the members of the Board of Management.

## Philips Group Remuneration cost in EUR

d demonstrate to real to federal reducer recommender r	2018	2019	2020	2021 2022
Remuneration		er, indigrae grander		
CEO Total Remuneration Costs (A) 1)	5,391,265	5,260,111	6,153,067	5,452,299 5,133,659
CFO Total Remuneration Costs	2,595,688	2,602,606	3,007,990	2,652,864 1,896,081
CLO Total Remuneration Costs	1,861,200	1,856,426	2,203,160	2,029,054 1,416,837
Average Employee (FTE) Total Remuneration Costs (B) 2	89,843	92,645	91,455	86,853 93,373
Ratio A versus B 3)	60:1	57: <b>1</b>	67:1	63:1 55:1
-Company performance				
Annual TSR 4)	1.2%	25.6%	6.2%	(14.5)% (60.0)%
Comparable Sales Growth% 5)	4.9%	4.5%	2.9%	(1.2)% {2.8}%
Adjusted EBITA% 5)	13.3%	13.2%	13.2%	12.0% 7.4%
Free Cash Flow <sup>5</sup>	990	923	1,635	900 (961)

<sup>11</sup> For 2022, CEO refers to Frans yan Houten for the period up to October 15, 2022, and to Roy Jakobs for the period from October 15, 2022, onwards. For 2018 through 2021, CEO refers to Frans van Houten.

### Historical LTI grants and holdings

### Number of performance shares (holdings)

Under the LTI Plan the current members of the Board of Management were granted 153,891 performance shares in 2022. The following table provides an overview at end December 2022 of performance share grants.

Number of performance shares (holdings) in number of shares unless otherwise stated

		number of shares				unvested opening	number of	(dividend)	gumber of	value at	unvested
		originally v			end of holding	balance at	awarded in	shares	shares vested in	vesting date in	balance at
	grant date	granted	date	vesting date	period	2 2 2 2 2 2 2 2 2 2 2 2 2 2 2 2 2 2 2	2022	awarded	2022 1)		Dec. 31, 2022
5	5/6/2019	21,592 7	\$10,000	06/05/2022	06/05/2022	22,979			В,717.	216,060	
5-27-1-1-1-1-1-1-1-1-1-1-1-1-1-1-1-1-1-1-	4/30/2020	17,704-2)	706,250	30/04/2023	30/04/2025	18,399		674			19,073
R. Jakobs	4/30/2021	15,812 2)	750,000	30/04/2024	30/04/2026	16,105		590			16,696
	4/29/2022	37,630 ?	930,000	29/04/2025	29/04/2027	.,	37,630	1,379			39,009
	10/28/2022	24,279	314,137	28/10/2025	28/10/2027		24,279				24,279
	5/6/2019	70,540	2,650,000	06/05/2022	06/05/2024	75,177			28,567	708,078	
F.A. yan	4/30/2020	66,431	2,650,000	30/04/2023	30/04/2025	69,037		2,530			71,567
Houten 3	4/30/2021	55,868	2,650,000	30/04/2024	30/04/2026	56,905		2,086			58,991
2000	4/29/2022	107,227	2,650,000	29/04/2025	29/04/2027		107,227	3,930			111,157
	5/6/2019	31,388	1,177,500	06/05/2022	06/05/2024	33,404			12,693	314,626	
A	4/30/2020	29,518	1,177,500	30/04/2023	30/04/2025	30,676		1,124			31,800
Bhattacharya	4/30/2021	25,141	1,192,500	30/04/2024	30/04/2025	25,608		939	1		26,547
	4/29/2022	49,162	1,215,000	29/04/2025	29/04/2027		49,162	1,802			50,964
	5/6/2019	22,991 7	862,500	06/05/2022	06/05/2024	24,467			9,298	230,456	
M.J. van	4/30/2020	22,373	892,500	30/04/2023	30/04/2025	23,251		852			24,103
Ginneken	4/30/2021	19,448	922,500	30/04/2024	30/04/2026	19,809		726			20,535
	4/29/2022	38,237	945,000	29/04/2025	29/04/2027		38,237	1,401		recommended HTT 177777	39,638

<sup>&</sup>lt;sup>1)</sup> The shares vested in 2022 are subject to a 2-year holding

### Number of stock options (holdings)

The tables below give an overview of the stock options held by the members of the Board of Management.

<sup>&</sup>lt;sup>2)</sup> Based on Employee benefit expenses (EUR 7,0 billion) divided by the average number of employees (74,451 FTE) as reported in Income from operations. This results in an average annual total compensation cost of EUR 93,373 per employee.

employee.

3<sup>th</sup> A consideration when interpreting the ratios between CEO and average employee remuneration is that the remuneration of the CEO is more heavily dependent on variable compensation than the remuneration of the average employee at Philips. Furthermore, the costs of performance shares are based on accounting standards (IFRS) and the specific allocation of these costs to the year. As such, the total remuneration level and costs applicable to the CEO will vary more with Philips' financial performance than the remuneration level and costs applicable to the average employee. As a consequence, the ratio will increase when financial performance is not as strong.

decrease when financial performance is not as strong.

<sup>&</sup>lt;sup>4)</sup> Annual TSR was calculated in line with the method as used for the tTl plan (i.e. based on reinvested dividends and 3 month averaging)

<sup>5)</sup> Non-IFRS financial measure. For the definition and reconciliation of the most directly comparable IFRS measure, refer to Reconciliation of non-IFRS Information.

<sup>&</sup>lt;sup>2)</sup> Awarded before date of appointment as a member of the Board of Management
<sup>3)</sup> Mr. Van Houten was not a member of the Board of Management on December 31, 2022. However for transparency purposes he is shown in this table

Stock options (holdings) in number of shares unless otherwise stated

openIng number of number of	
balance at stock options stock options number of	closine balance
- Compression of the Compression	
January 1, awarded in exercised in share price on stock options	at December
grant date vesting date (in EUR) expiry date 2022 2021 exercise date expired in 2021	31, 2022
23/04/2012 23/04/2015 23/04/2022 75.000	
23/01/2013	55,000
30/01/2012 30/01/2014 15.24 30/01/2022 20,000	
A Brattacharva:	
30/01/2012 30/01/2014 15.24 30/01/2022 10,000 10,000	
M.J. van Ginneken	

<sup>14</sup> Mr. Van Houten was not a member of the Board of Management on December 31, 2022. However for transparency purposes he is shown in this table

#### Share ownership guidelines

To further align the interests to those of stakeholders and to motivate the achievement of sustained performance, the members of the Board of Management are bound to a minimum shareholding requirement. The table below shows the minimum shareholding requirement, annual base compensation, (vested) shares held and share ownership ratio of each Board of Management member as per December 31, 2022. Until the minimum shareholding requirement is reached, the members of the Board of Management are required to retain all after-tax performance shares that have vested, but they are not required to make additional share purchases.

Philips Group Share ownership Board of Management

	Minimum shareholding requirement 1)	Annual Base Compensation	(Vested) shares held	Ownership ratio 2)
R. Jakobs	4.0x	1,200,000	109,423	1,3x
A. Bhattacharya	3.0 <sub>X</sub>	810,000	169,517	2,9x
MJ. van Ginneken	3.0x	630,000	123,914	2.8x

<sup>1)</sup> As ratio of Annual Base Compensation

#### Remuneration of the Supervisory Board in 2022

#### Summary of the Remuneration Policy

Please find below a brief summary of the Remuneration Policy for the Supervisory Board, as adopted at the Annual General Meeting of Shareholders 2020. The fee levels in this Remuneration Policy are the same as the Supervisory Board fee levels as determined by our shareholders at the 2018 Extraordinary General Meeting of Shareholders.

The overarching objective of the 2020 Remuneration Policy for the Supervisory Board is to enable its members to fulfill their duties, acting independently: supervising the policies, management and the general affairs of Philips, and supporting the Board of Management and the Executive Committee with advice. Also, the members of the Supervisory Board are guided by the company's long-term interests, with due observance of the company's purpose and strategy, taking into account the interests of shareholders and all other stakeholders.

To support the objectives mentioned above, the 2020 Remuneration Policy is aimed at attracting and retaining international Supervisory Board members of the highest caliber and with experience and expertise relevant to our health technology businesses.

In compliance with the Dutch Corporate Governance Code, the 2020 Remuneration Policy provides that the remuneration for the members of the Supervisory Board is not dependent on the results of the company and does not include any shares (or rights to shares). Nevertheless, members of the Supervisory Board are encouraged to hold shares in the company for the purpose of long-term investment to reflect their confidence in the future course of the company. The company does not grant personal loans to members of the Supervisory Board.

The Supervisory Board reviews fee levels in principle every three years in order to monitor and take account of market developments and manage expectations of our key stakeholders. The levels are aimed at broadly median market levels (and around the 25th percentile market level for the Chairman) paid in the Quantum Peer Group (as used in the 2020 Remuneration Policy for the Board of Management).

The following table provides an overview of the current remuneration structure:

### Phillips Group

eration Supervisory Board in EUR

Chair Vice Chair Member
- Supervisory Board 115,000 115,000 100,000
Audit Committee 27,000 n.a. 18,000
Remuneration Committee 21,000 n.a. 14,000
Corporate Governance and Nomination & Selection Committee 21,000 n.a. 14,000
Quality & Regulatory Committee         21,000         n.a.         14,000
Attendance fee per inter-European trip 2,500 2,500 2,500 2,500
Attendance fee per intercontinental trip 5,000 5,000 5,000 5,000
Entitlement to Philips product errangement 2,000 2,000 2,000
Annual fixed net expense allowance 2,269 2,269 2,269
Other travel expenses As reasonably incurred

The members of the Supervisory Board benefit from coverage under the company's Directors and Officers (D&O) liability insurance.

### Remuneration of the Supervisory Board in 2022

The individual members of the Supervisory Board received, by virtue of the positions they held, the following remuneration in 2022:

### Philips Group

Remuneration of the Supervisory Board in EUR

membership compittees other compensation 1 total
F. Sijbesma 155,000 35,000 16,345 205,345 P.A.M. Stoffels 115,000 35,000 27,269 177,269
N. Dhawan 35,616 5,411 5,808 47,836
D.E.I. Pych 102,000 35,000 17,259 152,259
AM Harrison 100,000 14,000 12,269 176,269 M.E. Doherty 100,000 27,700 24,769 151,769
P 18cher 100 000 32 000 74 769 155 750
I Noovi 100,000 14,000 17,269 131,269
S.K. Chua 100,000 18,000 22,269 140,269
H. Verhagen 100,000 14,000 7,469 121,269 S. Pöonen 100,000 18,000 17,269 135,269
Iotal 1,105,616 248,411 192,574 1,545,602

<sup>2)</sup> The amounts mentioned under other compensation rolate to the fee for intercontinental travef, inter-European travef, the entitlement of EUR 2,000 under the Philips product arrangement and the annual fixed net expense allowance.

<sup>&</sup>lt;sup>2)</sup> The Ownership ratio is calculated by multiplying the total shares held by the share price of EUR 14.00 (based on the closing share price of December 31, 2022) and dividing this by the base compensation.

#### 11.3 Report of the Audit Committee

The Audit Committee is chaired by Liz Doherty. Its other members are Peter Löscher, Chua Sock Koong and Sanjay Poonen (who joined in the course of 2022). Feike Sijbesma also regularly attends Audit Committee meetings. The Committee assists the Supervisory Board in fulfilling its supervisory responsibilities, including ensuring the integrity of the company's financial statements, reviewing the company's internal controls and overseeing the enterprise risk management process.

In 2022, the Audit Committee held five regular meetings and two extraordinary meetings, which all Audit Committee members attended.

The CEO, CFO, Chief ESG & Legal Officer, Head of Internal Audit, Chief Accounting Officer and external auditor (Ernst & Young Accountants LLP) were invited to and attended all regular meetings.

The Committee, together with the Chief ESG & Legal Officer, also met separately in private sessions with the CEO, CFO, Head of Internal Audit and external auditor after every regular quarterly meeting of the Committee. Prior to the Committee meetings, the Audit Committee chair met one-on-one with the Group Treasurer as well as with each of the management who regularly attend the Audit Committee meetings (as set out in the previous paragraph) and with the external auditor (Ernst & Young Accountants LLP).

The following overview highlights matters that were reviewed and/or discussed during Committee meetings in the course of, or in respect of, the financial year 2022:

- The company's 2022 annual and interim financial statements and non-financial information, prior to publication. This review included the increase of EUR 165 million in the field action provision recorded in Q1 2022 in connection with the Philips Respironics voluntary recall notification related to the sound abatement foam in certain sleep and respiratory care products (announced on June 14, 2021), to cater for the higher expected volume of devices eligible for remediation, higher communication costs and potential higher cost of execution and to ensure the speed of the program in a volatile environment. The Committee also reviewed the increase of EUR 85 million in such provision recorded in Q4 2022, resulting from the increased proportion of new replacement devices in order to expedite the completion of the Philips Respironics voluntary recall. In each of the regular quarterly meetings of the Committee, the Committee reviewed the draft of the press release on the company's annual or interim financial statements.
- Matters relating to accounting policies, financial risks, reporting and compliance with accounting standards. Key accounting judgments were discussed indepth, and treatments were challenged, as were quality of earnings. Compliance with statutory and legal requirements and regulations, particularly in the financial domain, was also reviewed. Important findings, Philips' top and emerging areas of risk (including the internal auditor's reporting thereon, and the Chief ESG & Legal Officer's review of litigation and other claims, as well as material investigations), and follow-up actions and appropriate measures were examined thoroughly.
- The company's cash flow generation, liquidity and financing headroom, and its ability under its capital structure and credit ratings to pay dividends and to fund capital investments, including share repurchases and other corporate finance initiatives. The Committee also monitored ongoing goodwill impairment indicators, in particular in the Sleep & Respiratory Care business, which resulted in a EUR 1.3 billion non-cash charge in Q3 2022 for the impairment of goodwill of this business. The non-cash charge of EUR 168 million that was recorded in Q3 2022 in connection with the initiative to enhance the productivity in Research & Development (among others, by discontinuing certain Research & Development projects) has also been reviewed by the Committee. Furthermore, the Committee reviewed the goodwill impairment tests performed in the fourth quarter, risk management, legal compliance, and developments in regulatory investigations, as well as legal proceedings, including antitrust investigations and related provisions.
- The quarterly Internal Audit reports in which the Head of Internal Audit highlighted key findings of internal audits and fraud investigations by the Internal
  Audit Function in the previous quarter. The Committee discussed the adequacy of the remediation actions agreed with management and accountabilities for
  executing on these actions. In each meeting the Head of Internal Audit also presented the audit schedule for the upcoming quarter.
- Specific finance topics, share repurchases, and in particular the settlement of forward contracts entered into as part of the share repurchase program announced on July 26, 2021, (at the original settlement dates in 2023 and 2024, instead of in 2022 as earlier announced), capital spending and the company's debt financing strategy (including the EUR 1 billion credit facility the company entered into as announced on October 24, 2022).
- A post-investment review of projects in the areas of Information Technology, Research & Development, Real Estate, Operations and Restructuring, and
  assessment of the actual spend and timing of such projects against the original budget and timing.
- Review and approval of the revised Internal Audit charter, annual audit plan and budget, audit scope, and its coverage in relation to the scope of the external audit, as well as the staffing, independence, performance and organizational structure of the Internal Audit Function.
- The performance of the external auditor in conducting the group and statutory audits as required by the Auditor Policy and the results of the 2021 EY service quality review program for Philips. Taking into account this performance review, the Committee evaluated the proposal for re-appointment of Ernst & Young Accountants LLP. Subsequently, Ernst & Young Accountants LLP was re-appointed at the 2022 Annual General Meeting of Shareholders as external auditor for a term of one year, starting on January 1, 2023.
- Later in the year, the Committee also evaluated the auditor tender process which resulted in the Committee's recommendation to the Supervisory Board to
  submit to the 2023 Annual General Meeting of Shareholders proposals to re-appoint Ernst & Young Accountants LLP as the company's external auditor for a
  term of one year, starting on January 1, 2024 and to appoint PricewaterhouseCoopers Accountants N.V. as the company's new external auditor, starting on
  January 1, 2025 for a term of four years.
- The proposed 2022 external audit scope, including key audit areas, approach and fees, and non-audit services provided by the external auditor in conformity with the Phillips Auditor Policy.
- Review and challenge of the independence as well as the professional fitness and good standing of the external auditor and its engagement partners. For information on the fees of the Group auditor, please refer to Audit fees in the note income from operations.
- The company's policy on business controls, legal compliance and the General Business Principles (including deployment). The Committee reviewed, discussed and monitored closely the company's internal control certification processes, and in particular, compliance with section 404 of the US Sarbanes-Oxley Act and its requirements regarding assessment, review and monitoring of internal controls. The Committee also reviewed the status of previously reported significant deficiencies and progress made with respect to the remediation thereof. It also discussed on a regular basis the developments in, and findings relating to, conduct resulting from investigations into alleged violations of the General Business Principles and, if required, any measures taken.
- The company's structure and system on export controls and sanctions for compliance with the international sanctions and export controls.

Furthermore, the Committee received a report from the company's Head of Tax, updating the Committee on several tax aspects, including the company's effective tax rate, tax transparency and tax assets and liabilities.

In February 2023, the Committee reviewed, together with the other members of the Supervisory Board, the key audit matters and the critical audit matters identified by the auditor in relation to the 2022 financial statements included in the Annual Report 2022 and the Annual Report on Form 20-F respectively as well as the draft of the Annual Report 2022. In February 2023, the Committee also reviewed the draft of the company's 2022 Country Activity and Tax Report.

During each regular quarterly Audit Committee meeting, the Committee reviewed the quarterly report from the external auditor, in which the auditor set forth its findings and attention points during the relevant period. Apart from the Audit Committee meetings, the external auditor also attended all private sessions with the Audit Committee, where their observations were, if necessary, further discussed. The Annual Audit Letter was circulated to the full Supervisory Board, and planned actions to address the items raised were discussed with management in the subsequent Audit Committee meetings as well as in private sessions with management.

Finally, the Committee reviewed the Audit Committee Charter and concluded it remains appropriate.

### 11.4 Report of the Quality & Regulatory Committee

The Quality & Regulatory Committee was established in view of the importance of patient safety and the quality of the company's products, systems, services and solutions. The Committee provides broad oversight of compliance with the regulatory requirements that govern the development, manufacturing, marketing and servicing of the company's products, systems, services and solutions. The Quality & Regulatory Committee assists the Supervisory Board in fulfilling its oversight responsibilities in these areas. It is chaired by David Pyott and its members are Marc Harrison and Peter Löscher.

In 2022, the Quality & Regulatory Committee held six meetings and all Committee members attended these meetings. The Chief Executive Officer, the Chief ESG & Legal Officer, the Chief Operations Officer and the Chief Quality & Regulatory Officer were present during these meetings.

The following overview indicates some of the matters that were discussed during meetings in the course of 2022:

- The company's Quality & Regulatory strategy, focusing on patients and customers to ensure the safety and efficacy of the company's products and solutions and the status and progress of the company's Accelerating Patient Safety and Quality program. For more information, please refer to Quality & Regulatory and patient safety.
- The Philips Respironics voluntary recall notification related to the sound abatement foam in certain sleep and respiratory care products (announced on June 14, 2021) in the company's Sleep & Respiratory Care business. Management regularly updated the Committee on the trend of the number of devices registered for remediation and on the progress of the repair and replace program for the affected devices, as well as actions taken to accelerate the remediation. The Committee reviewed aspects of this issue, such as the program governance to enable effective execution, ongoing engagements with the FDA and DOJ, among others, with respect to the 518(a) Notification order issued by the FDA on March 10, 2022, the investigation initiated by the DOJ to which Philips Respironics is subject, and the consent decree that is currently under discussion with the US Department of Justice (DOJ), acting on behalf of the FDA and engagements with other regulatory authorities globally. Furthermore, the Committee reviewed and discussed with management the engagement with and communication efforts to patients, physicians, customers and durable medical equipment providers, the testing program and its outcomes, and health hazard evaluations. The Committee also discussed the increases in the field action provision of EUR 165 million and EUR 85 million, respectively, as set out in more detail in the report of the Audit Committee above. Finally, management updated the Committee on two problems detected in corrected Trilogy 100/200 ventilators that had already been repaired, as announced by the company on November 21, 2022; the potential root causes of these issues were discussed between the Committee and management.
- Management updated the Committee regularly with respect to other quality issues (other than the Philips Respironics voluntary recall notification mentioned
  in the previous bullet) and the Committee reviewed the progress made with solving and closing such other issues, including but not limited to the quality
  issue with respect to the pads of the HeartStart 1 devices (for which the company issued a Field Safety Notice on February 21, 2022).
- Review of progress in the transformation of the company's Quality & Regulatory function, aimed at further strengthening expertise and capabilities within the company's Quality & Regulatory function.
- Review of the progress made with global initiatives around the transformation, standardization and simplification of the company's structure and
  organizational processes relating to Quality Management Systems, Management Systems and regulated manufacturing sites (Legal Manufacturers).
- The status and outcome of Quality & Regulatory-related investigations and inspections by regulatory authorities and Notified Bodies globally across the
  organization. This in particular covered findings, related matters and follow-up actions taken by the company to address these findings and includes the
  progress made with respect to closing the open warning letter from the FDA in relation to the company's Hospital Respiratory Care business. Management
  also regularly provided the Committee with an overview of upcoming scheduled inspections across company sites by the FDA, other regulatory authorities
  and Notified Bodies, and the actions taken to prepare such inspections.
- Review of the 2022 dashboard of Quality & Regulatory key performance indicators, showing the trend of performance. The Committee also reviewed the Quality & Regulatory key performance indicators for 2023.

# 12 Corporate governance

#### 12.1 Introduction

Koninklijke Philips N.V. (Royal Philips), a company organized under Dutch law, is the parent company of the Philips group. Its shares have been listed on the Amsterdam stock exchange (Euronext Amsterdam) since 1912. Furthermore, its shares have been traded in the United States since 1962 and have been listed on the New York Stock Exchange given 1987.

Royal Phillips has a two-tier board structure consisting of a Board of Management and a Supervisory Board, each of which is accountable to the General Meeting of Shareholders for the fulfillment of its respective duties.

The company is governed by Dutch corporate and securities laws, its Articles of Association, and the Rules of Procedure of the Board of Management and the Executive Committee and of the Supervisory Board respectively. Its corporate governance framework is also based on the Dutch Corporate Governance Code (dated December 8, 2016) and US laws and regulations applicable to Foreign Private Issuers. Additionally, the Board of Management has implemented the Phillips General Business Principles (GBP) and underlying policies, as well as separate codes of ethics that apply to employees working in specific areas of our business, i.e., the Financial Code of Ethics and the Procurement Code of Ethics. Many of the documents referred to are published on the company's website and more information can be found in Our approach to risk management.

In this section of the Annual Report, the company addresses the main elements of its corporate governance structure, reports on how it applies the principles and best practices of the Dutch Corporate Governance Code and provides the information required by the Dutch governmental Decree on Corporate Governance (Besluit inhoud bestuursverslag) and governmental Decree on Article 10 Takeover Directive (Besluit artikel 10 overnamerichtlijn). When deemed necessary in the interests of the company, the company may deviate from aspects of the company's corporate governance structure, and any such deviations will be disclosed in the company's corporate governance report.

In compliance with the Dutch Corporate Governance Code, other parts of the management report (within the meaning of article 2:391 of the Dutch Civil Code) included in the Annual Report address the strategy and culture of Philips aimed at long-term value creation. Philips' strategy is driven by our purpose to improve people's health and wellbeing through meaningful innovation, as described in more detail in Strategy and Businesses. The Message from the CEO explains how the company's strategy was executed in 2022; in this regard, please refer also to Financial performance. Furthermore, reference is made to the Philips Business System, an interdependent, collaborative operating model that covers all aspects of how we operate – strategy, governance, processes, people, culture and performance management. As set out in Our culture, we set standards for behaviors, quality and integrity within Philips that will help achieve operational excellence and extend our solutions capability to address our customers' unmer needs. Finally, refer to Environmental, Social and Governance for more information on our approach to doing business responsibly and sustainably and our overall societal impact.

### 12.2 Board of Management and Executive Committee

#### Introduction

The Board of Management is entrusted with the management of the company. Certain key officers have been appointed to support the Board of Management in the fulfillment of its managerial duties. The members of the Board of Management and these key officers together constitute the Executive Committee. In this Corporate governance report, wherever the Executive Committee is mentioned, this also includes the members of the Board of Management, unless the context requires otherwise. Please refer to Board of Management and Executive Committee for an overview of the current members of the Board of Management and the Executive Committee.

Under the chairmanship of the President/Chief Executive Officer (CEQ), and supported by the other members of the Executive Committee, the members of the Board of Management drive the company's management agenda and share responsibility for the continuity of the Philips group, focusing on long-term value creation. Please refer to the Rules of Procedure of the Board of Management and the Executive Committee, which are published on the company's website, for a description of further responsibilities and tasks, as well as procedures for meetings, resolutions and minutes.

In fulfilling their duties, the members of the Board of Management and Executive Committee shall be guided by the interests of the company and its affiliated enterprise, taking into account the interests of its stakeholders. The Board of Management and the Executive Committee have adopted a division of responsibilities based on the functional and business areas, each of which is monitored and reviewed by the individual members. The Board of Management is accountable for the actions and decisions of the Executive Committee and has ultimate responsibility for the company's external reporting (including reporting to the shareholders of the company).

The Board of Management and the Executive Committee are supervised by the Supervisory Board. Members of the Board of Management and the Executive Committee will be present in the meetings of the Supervisory Board if so invited. In addition, the CEO and other members of the Board of Management (and if needed, the other members of the Executive Committee) meet on a regular basis with the Chairman and other members of the Supervisory Board. The Board of Management and the Executive Committee are required to keep the Supervisory Board informed of all facts and developments concerning Phillips that the Supervisory Board may need to be aware of in order to function as required and to properly carry out its duties.

Certain important decisions of the Board of Management require Supervisory 8oard approval, including decisions concerning; the operational and financial objectives of the company and the strategy designed to achieve these objectives; the Issue, repurchase or cancellation of shares; and major acquisitions or divestments.

### Appointment and composition

Members of the Board of Management, including the CEO, are appointed by the General Meeting of Shareholders upon a binding recommendation drawn up by the Supervisory Board after consultation with the CEO. This binding recommendation may be overruled by a resolution of the General Meeting of Shareholders adopted by a simple majority of the votes cast and representing at least one-third of the issued share capital. If a simple majority of the votes cast is in favor of the resolution to overrule the binding recommendation, but such majority does not represent at least one-third of the issued share capital, a new meeting may be convened, at which the resolution may be passed by a simple majority of the votes cast, regardless of the portion of the issued share capital represented by such majority. In the event that a binding recommendation has been overruled, a new binding recommendation shall be submitted to the General Meeting of Shareholders. If such second binding recommendation has been overruled, the General Meeting of Shareholders shall be free to appoint a board member.

The CEO and the other members of the Board of Management are appointed for a term of four years, it being understood that this term expires at the closing of the General Meeting of Shareholders to be held in the fourth calendar year after the year of their appointment or, if applicable, at a later retirement date or other contractual termination date in the fourth year, unless the General Meeting of Shareholders resolves otherwise. The same applies in the case of re-appointment, which is possible for consecutive terms of four years. A (re-)appointment schedule for the Board of Management is published on the company's website.

Pursuant to Dutch law, the members of the Board of Management are engaged by means of a services agreement (overeenkomst van opdracht). The term of the services agreement is aligned with the term for which the relevant member has been appointed by the General Meeting of Shareholders. In case of termination of the services agreement by the company, severance payment is limited to a maximum of one year's base salary. The services agreements provide no additional termination benefits.

Members of the Board of Management may be suspended by the Supervisory Board and by the General Meeting of Shareholders, and members of the Board of Management may be dismissed by the General Meeting of Shareholders (In each case in accordance with the Articles of Association). The other members of the Executive Committee are appointed, suspended and dismissed by the CEO, subject to approval by the Supervisory Board.

#### Introduction

The Supervisory Board supervises the policies, management and general affairs of Philips, and assists the Board of Management and the Executive Committee with advice on general policies related to the activities of the company. In fulfilling their duties, the members of the Supervisory Board shall be guided by the interests of the company and its affiliated enterprise, taking into account the interests of its stakeholders.

In the two-tier corporate structure under Dutch law, the Supervisory Board is a separate body that is independent of the Board of Management and the company. Its independent character is also reflected in the requirement that members of the Supervisory Board can be neither a member of the Board of Management nor an employee of the company. The Supervisory Board considers all its members to be independent under the Dutch Corporate Governance Code. Furthermore, the members of its Audit Committee are independent under the rules of the US Securities and Exchange Commission, applicable to the Audit Committee.

The Supervisory Board must approve certain important decisions of the Board of Management, Including decisions concerning the operational, business and financial objectives of the company and the strategy designed to achieve these objectives, the issue, repurchase or cancellation of shares and major acquisitions or divestments. The Supervisory Board and its individual members each have a responsibility to request from the Board of Management, the Executive Committee and the external auditor all information that the Supervisory Board needs in order to be able to carry out its duties properly as a supervisory body.

Please refer to the Rules of Procedure of the Supervisory Board, which are published on the company's website, for a description of further responsibilities and tasks, as well as procedures for meetings, resolutions and minutes.

In its report (included in the company's Annual Report), the Supervisory Board describes the composition and functioning of the Supervisory Board and its committees, their activities in the financial year, the number of committee meetings held and the main items discussed. Please refer to Supervisory Board report. Please also refer to Supervisory Board for an overview of the current members of the Supervisory Board.

#### Appointment and composition

Members of the Supervisory Board are appointed by the General Meeting of Shareholders upon a binding recommendation drawn up by the Supervisory Board. This binding recommendation may be overruled by a resolution of the General Meeting of Shareholders adopted by a simple majority of the votes cast and representing at least one-third of the issued share capital. If a simple majority of the votes cast is in favor of the resolution to overrule the binding recommendation, but such majority does not represent at least one-third of the issued share capital, a new meeting may be convened. At this new meeting the resolution may be passed by a simple majority of the votes cast, regardless of the portion of the issued share capital represented by such majority. In the event that a binding recommendation has been overruled, a new binding recommendation shall be submitted to the General Meeting of Shareholders. If such second binding recommendation has been overruled, the General Meeting of Shareholders shall be free to appoint a board member.

The term of appointment of members of the Supervisory Board expires at the dosing of the General Meeting of Shareholders to be held after a period of four years following their appointment. There is no age limit requiring the retirement of board members.

In line with the Dutch Corporate Governance Code, members of the Supervisory Board are eligible for re-appointment for a fixed term of four years once, and may subsequently be re-appointed for a period of two years, which appointment may be extended by at most two years. The report of the Supervisory Board must state the reasons for any re-appointment beyond an eight-year period.

A (re-)appointment schedule for the Supervisory Board is published on the company's website.

Members of the Supervisory Board may be suspended or dismissed by the General Meeting of Shareholders in accordance with the Articles of Association.

Candidates for appointment to the Supervisory Board are selected taking into account the company's Diversity Policy, which is published on the company's website. The Supervisory Board's composition furthermore follows the profile included in the Rules of Procedure of the Supervisory Board, and the size of the board may vary as it considers appropriate to support its profile. Please refer to Supervisory Board report by the Supervisory Board.

Effective 2022, Dutch law provides a mandatory gender quota, requiring that least one-third of the Supervisory Board members are women and at least one-third men (for calculation purposes, a total number of board members that cannot be divided by three, must be rounded up to the next number that can be divided by three). The quota is applicable to (i) the appointment of new Supervisory Board members, and (ii) the re-appointment of acting board members after eight years following their initial appointment. Except in certain exceptional circumstances, any appointment or re-appointment resulting in a Supervisory Board composition which does not meet (or no longer meets) the quota, will be invalid (null and void).

### Supervisory Board committees

The Supervisory Board, while retaining overall responsibility, has assigned certain tasks to four committees: the Corporate Governance and Nomination & Selection Committee, the Remuneration Committee, the Audit Committee, and the Quality & Regulatory Committee. Each committee reports to the full Supervisory Board. Please refer to the charters of the respective committees, which are published on the company's website as part of the Rules of Procedure of the Supervisory Board, for a description of their responsibilities, composition, meetings and working procedures.

The Corporate Governance and Nomination & Selection Committee is responsible for preparing selection criteria and appointment procedures for members of the Supervisory Board, the Board of Management and the Executive Committee. The Committee makes proposals to the Supervisory Board for the (re)appointment of such members, and periodically assesses their functioning. The Committee also periodically assesses the Executive Committee succession planning, and the Diversity Policy, and supervises the policy of the Executive Committee on the selection criteria and appointment procedures for Philips executives. At least once a year, the Committee reviews the corporate governance principles applicable to the company, and advises the Supervisory Board on any changes to these principles that it deems appropriate.

The Remuneration Committee is responsible for preparing decisions of the Supervisory Board on the remuneration of individual members of the Board of Management and the Executive Committee. The Committee prepares an annual remuneration report, which is published on the company's website by the Supervisory Board ahead of the Annual General Meeting of Shareholders. In performing its duties and responsibilities, the Remuneration Committee is assisted by an external consultant and an in-house remuneration expert.

The Audit Committee assists the Supervisory Board in fulfilling its oversight responsibilities for: the integrity of the company's financial statements; the financial reporting process; the effectiveness (also in respect of the financial reporting process) of the system of internal controls and risk management; the internal audit process; the internal and external auditor's qualifications, independence and performance; as well as the company's process for monitoring compliance with laws and regulations and the GBP (including related manuals, training and tools). It reviews the company's annual and interim financial statements, including non-financial information, prior to publication and advises the Supervisory Board on the adequacy and appropriateness of internal control policies and internal audit programs and their findings. The Committee furthermore supervises the internal audit function, maintains contact with and supervises the external auditor and prepares the nomination of the external auditor for appointment by the General Meeting of Shareholders.

The composition of the Audit Committee meets the relevant requirements under Dutch law and the applicable US rules. All of the members are considered to be independent and financially literate, and the Audit Committee as a whole has the competence relevant to the sector in which the company is operating. In addition, Liz Doherty is designated as an Audit Committee financial expert, as defined under the regulations of the US Securities and Exchange Commission. The Supervisory Board considers the expertise and experience available in the Audit Committee, in conjunction with the possibility to take advice from internal and external experts and advisors, to be sufficient for the fulfillment of the tasks and responsibilities of the Audit Committee.

The Quality & Regulatory Committee has been established by the Supervisory Board in view of the central importance of the quality and (patient) safety of the company's products, systems, services and software as well as the development, testing, manufacturing, marketing and servicing thereof, and the regulatory requirements relating thereto. The Quality & Regulatory Committee assists the Supervisory Board in fulfilling its oversight responsibilities in this area, whilst recognizing that the Audit Committee

assists the Supervisory Board in its oversight of other areas of regulatory, compliance and legal matters.

#### 12.4 Other Board-related matters

#### Remuneration and share ownership

The remuneration of the individual members of the Board of Management is determined by the Supervisory Board, taking into account the remuneration policy adopted by the General Meeting of Shareholders. The remuneration of the individual members of the Supervisory Board is determined by the General Meeting of Shareholders, also on the basis of a remuneration policy.

The current remuneration policies for the Board of Management and the Supervisory Board, respectively, were adopted in 2020 and are published on the company's website. Pursuant to Dutch law, the shareholders are entitled to vote on the adoption of the separate remuneration policies for the Board of Management and the Supervisory Board at the Annual General Meeting of Shareholders (at least) every four years. The adoption of a remuneration policy will require a special majority of three-quarters of the votes cast (as the Articles of Association do not provide for a lower majority).

A description of the composition of the remuneration paid and owed to the individual members of the Board of Management and the Supervisory Board is included in the annual remuneration report (as prepared by the Remuneration Committee, adopted by the Supervisory Board and published on the company's website). Shareholders have an advisory vote at each Annual General Meeting of Shareholders on the remuneration report relating to the preceding financial year.

Pursuant to Dutch law, the Supervisory Board is authorized to reduce or eliminate unpaid bonuses awarded to members of the Board of Management if payment or delivery of the bonus would be unacceptable according to the principles of reasonableness and fairness. The company, which in this respect may also be represented by the Supervisory Board or a special representative appointed for this purpose by the General Meeting of Shareholders, may also request return of bonuses already paid or delivered insofar as these have been granted on the basis of incorrect information on the fulfillment of the relevant performance criteria or other conditions. Bonuses are broadly defined as 'non-fixed' (variable) remuneration – either in cash or in the form of share-based compensation – that is conditional in whole or in part on the achievement of certain targets or the occurrence of certain circumstances. The explanatory notes to the balance sheet shall report on any moderation and/or claim for repayment of Board of Management remuneration. No such reduction of unpaid bonuses or requests for repayment occurred during the financial year 2022.

In compliance with the Dutch Corporate Governance Code, the company does not grant personal loans to and guarantees on behalf of members of the Board of Management or the Supervisory Board. No such loans were granted and no such guarantees were issued in 2022, nor were any loans or guarantees outstanding as of December 31, 2022.

Also in compliance with the Dutch Corporate Governance Code, the Articles of Association provide that shares or rights to shares shall not be granted to members of the Supervisory Board.

Members of the Board of Management and the Supervisory Board may only hold shares in the company for the purpose of long-term investment and must refrain from short-term transactions in Philips securities. According to Philips' internal rules of conduct with respect to inside information, members of the Board of Management and the Supervisory Board are only allowed to trade in Philips securities (including the exercise of stock options) during 'windows' of 20 business days following the publication of annual and quarterly results (provided further the person involved has no inside information regarding Philips at that time, unless an exemption is available). Furthermore, members of the Board of Management and the Supervisory Board are prohibited from trading, directly or indirectly, in securities of any of the companies belonging to Philips' peer group (as determined by the Supervisory Board) during one week preceding the disclosure of Philips' annual or quarterly results.

Transactions in Philips shares carried out by members of the Board of Management and the Supervisory Board are reported to the Dutch Authority for the Financial Markets (AFM) in accordance with the EU Market Abuse Regulation and, if necessary, to other relevant authorities.

#### Indemnification

Unless Dutch law provides otherwise, the members of the Board of Management and of the Supervisory Board shall be reimbursed by the company for various costs and expenses, such as the reasonable costs of defending claims, as formalized in the Articles of Association, Under certain circumstances, described in the Articles of Association, under certain circumstances, described in the Articles of Association, such as an act or failure to act by a member of the Board of Management or a member of the Supervisory Board that can be characterized as intentional (opzettelijk), intentionally reckless (bewast roekeloos) or seriously culpable (ernstig verwijtbaar), there will be no entitlement to this reimbursement unless the law or the principles of reasonableness and fairness require otherwise. The company has also taken out liability insurance (D&O – Directors & Officers) for the persons concerned.

### Diversity

Candidates for appointment to the Supervisory Board, the Board of Management and the Executive Committee are selected taking into account the company's Diversity Policy, which is published on the company's website. Effective 2022, Dutch law provides that (re-)appointments of members of the Supervisory Board must be in accordance with a mandatory gender quota, requiring that at least one-third of the supervisory board members are women (and at least one-third are men). There are certain exceptions where the gender quota does not apply, such as the re-appointments within eight years of the initial appointment and (re-)appointments made in exceptional circumstances.

For more details on the Diversity Policy and board diversity, please refer to Report of the Corporate Governance and Nomination & Selection Committee. For more details on the Diversity Policy, the profile of the Supervisory Board and board diversity please refer to Supervisory Board report, to Report of the Corporate Governance and Nomination & Selection Committee and to Inclusion & Diversity.

### Conflicts of interest

Dutch law on conflicts of interest provides that a member of the Board of Management or Supervisory Board may not participate in the adoption of resolutions if he or she has a direct or indirect personal conflict of interest with the company or related enterprise. If all members of the Board of Management have a conflict of interest, the resolution concerned will be considered by the Supervisory Board. If all members of the Supervisory Board have a conflict of interest, the resolution concerned must be considered by the General Meeting of Shareholders.

In compliance with the Dutch Corporate Governance Code, the company's corporate governance includes rules to specify situations in which a potential or actual conflict may exist, procedures to avoid such conflicts of interest as much as possible, and procedures to deal with such conflicts should they arise. Relevant matters relating to conflicts of interest, if any, must be mentioned in the Annual Report (specifically the management report) for the financial year in question. No decisions to enter into material transactions in which there are conflicts of interest with members of the Board of Management or the Supervisory Board were taken during the financial year 2022.

### Outside directorships

In compliance with the Dutch Corporate Governance Code, members of the Board of Management require the approval of the Supervisory Board before they can accept a position as a member of a supervisory board or a position as a non-executive director on a one-tier board (Non-Executive Directorship) at another company. The Supervisory Board must be notified of other important positions (to be) held by a member of the Board of Management.

Dutch law provides for certain limitations on the number of Non-Executive Directorships a member of the Board of Management or Supervisory Board may hold. No member of the Board of Management shall hold more than two Non-Executive Directorships at 'large' companies (naamloze vennootschappen or besioten vennootschappen) or 'large' foundations (stichtingen), as defined under Dutch law, and no member of the Board of Management shall hold the position of chairman of another one-tier board or the position of chairman of another supervisory board. No member of the Supervisory Board shall hold more than five Non-Executive Directorships at such companies or foundations, with a position as chairman counting for two. During the financial year 2022 all members of the Board of Management and the Supervisory Board compiled with the limitations described above in this paragraph.

### 12.5 General Meeting of Shareholders

### Meeting

The Annual General Meeting of Shareholders shall be held no later than six months after the end of the financial year. The agenda for the meeting typically includes: an

advisory vote on the remuneration report; discussion of the Annual Report; the adoption of the financial statements; policy on additions to reserves and dividends; any proposed dividends or other distributions; discharge of the members of the Board of Management and the Supervisory Board; any other matters proposed by the Supervisory Board, the Board of Management or shareholders in accordance with Dutch law and the Articles of Association.

Shareholders' meetings are convened by public notice via the company's website, and registered shareholders are notified by letter or by electronic means of communication at least 42 days prior to the day of the relevant meeting. Shareholders who wish to exercise the rights attached to their shares in respect of a shareholders' meeting are required to register for such meeting. Shareholders may attend a meeting in person, vote by proxy (via an independent third party) or grant a power of attorney to a third party to attend the meeting and vote on their behalf. Details on registration for meetings, attendance and proxy voting will be included in the notice convening the relevant meeting.

Pursuant to Dutch law, the record date for the exercise of voting rights and rights relating to shareholders' meetings is set at the 28th day prior to the day of the relevant meeting. Shareholders registered on such date are entitled to attend the meeting and to exercise the other shareholder rights (at the relevant meeting) notwithstanding any subsequent sale of their shares after the record date.

In accordance with the Articles of Association and Dutch law, requests from shareholders for items to be included on the agenda will generally be honored, subject to the company's rights to refuse to include the requested agenda item under Dutch law, provided that such requests are made in writing at least 60 days before a General Meeting of Shareholders to the Board of Management and the Supervisory Board by shareholders representing at least 1% of the company's outstanding capital or, according to the official price list of Euronext Amsterdam, representing a value of at least EUR 50 million. Written requests may be submitted electronically and shall comply with the procedure stoutage day the Board of Management, which procedure is posted on the company's website.

Pursuant to Dutch law, shareholders requesting an item to be included on the agenda of a meeting have an obligation to disclose their full economic interest (i.e., long position and short position) to the company. The company has the obligation to publish such disclosures on its website.

### Main powers of the General Meeting of Shareholders

The main powers of the General Meeting of Shareholders are:

- to appoint, suspend and dismiss members of the Board of Management and the Supervisory Board;
- to adopt remuneration policies for the Board of Management and the Supervisory Board, to determine the remuneration of the individual members of the Supervisory Board and to approve long-term incentive (equity-based) plans for the Board of Management;
- to adopt the annual accounts, to declare dividends and to discharge the Board of Management and the Supervisory Board from any liability in respect of the performance of their respective duties for the previous financial year;
- · to appoint the company's external auditor;
- · to adopt amendments to the Articles of Association and proposals to dissolve or liquidate the company;
- · to issue shares or rights to shares
- · to restrict or exclude pre-emptive rights of shareholders and to repurchase or cancel outstanding shares; and
- in accordance with Dutch law, to approve decisions of the Board of Management that are so far-reaching that they would greatly change the identity or nature of the company or the business.

The company applies principle 4.1 of the Dutch Corporate Governance Code within the framework of the Articles of Association and Dutch law and in the manner described in this corporate governance report. All issued and outstanding shares carry voting rights and each share confers the right to cast one vote in a shareholders' meeting. Pursuant to Dutch law, no votes may be cast at a General Meeting of Shareholders in respect of shares which are held by the company. There are no special statutory rights attached to the shares of the company and no restrictions on the voting rights of the company's shares exist. Subject to certain exceptions provided by Dutch law and/or the Articles of Association, resolutions of the General Meeting of Shareholders are passed by an absolute majority of votes cast and do not require a quorum.

### Share capital; issue and repurchase of (rights to) shares

The authorized share capital of the company amounts to EUR 800 million, divided into 2 billion common shares with a nominal value of 20 eurocents each and 2 billion preference shares also with a nominal value of 20 eurocents each. On December 31, 2022, the issued share capital amounted to EUR 177,863,016.40 divided into 889,315,082 common shares and no preference shares. All shares are fully paid-up. There are currently no limitations, either under Dutch law or the Articles of Association, to the transfer of the company shares.

Only Euroclear shares are traded on Euronext Amsterdam. Only New York Registry Shares are traded on the New York Stock Exchange. Pursuant to article 10:138(2) of the Dutch Civil Code, the laws of the State of New York are applicable to the proprietary regime with respect to the New York Registry Shares, which proprietary regime includes the requirements for a transfer of, on the creation of an in rem right in, such New York Registry Shares. Euroclear shares and New York Registry Shares may be exchanged for each other.

As per December 31, 2022, approximately 89% of the common shares were held through the system of Euroclear Nederland (Euroclear shares) and approximately 1.1% of the common shares were represented by New York Registry Shares issued in the name of approximately 843 holders of record. The latter include Cede & Co. Cede & Co acts as nominee for The Depository Trust Company, which holds the shares (indirectly) for individual investors as beneficiaries. Deutsche Bank Trust Company Americas is Philips' New York transfer agent, registrar and dividend disbursing agent. Since certain shares are held by brokers and other nominees, these numbers may not be representative of the actual number of United States beneficial holders or the number of New York Registry Shares beneficially held by US residents.

At the 2022 Annual General Meeting of Shareholders, it was resolved to authorize the Board of Management, subject to the approval of the Supervisory Board, to issue shares or to grant rights to acquire shares in the company as well as to restrict or exclude the pre-emption right accruing to shareholders up to and including November 9, 2023. This authorization is limited to a maximum of 10% of the number of shares issued as of May 10, 2022.

In addition, at the 2022 Annual General Meeting of Shareholders, it was resolved to authorize the Board of Management, subject to the approval of the Supervisory Board, to acquire shares in the company within the limits of the Articles of Association and within a certain price range up to and including November 9, 2023. The maximum number of shares the company may hold will not exceed 10% of the issued share capital as of May 10, 2022. The number of shares may be increased by 10% of the issued capital as of that same date in connection with the execution of share repurchase programs for capital reduction programs.

### 12.6 Annual financial statements and external audit

The annual financial statements are prepared by the Board of Management and reviewed by the Supervisory Board upon the advice of its Audit Committee, taking into account the report of the external auditor. Upon approval by the Supervisory Board, the accounts are signed by all members of both the Board of Management and the Supervisory Board and are published together with the opinion of the external auditor. The Board of Management is responsible, under the supervision of the Supervisory Board, for the quality and completeness of such publicly disclosed financial reports. The annual financial statements are presented for discussion and adoption at the Annual General Meeting of Shareholders, to be convened subsequently.

The external auditor is appointed by the General Meeting of Shareholders in accordance with the Articles of Association. Philips' current external auditor, Ernst & Young Accountants LLP, was appointed by the General Meeting of Shareholders held on May 7, 2015, for a term of four years starting January 1, 2016, was re-appointed at the Annual General Meeting of Shareholders held on May 9, 2019 for a term of three years starting January 1, 2020 and was re-appointed at the Annual General Meeting of Shareholders held on May 10, 2022 for a term of one year starting January 1, 2023.

European and Dutch law requires the separation of audit and certain non-audit services. The external auditor may only provide audit and audit-related services and is prohibited from providing any other services. This is reflected in the Auditor Policy, which is published on the company's website. The policy is also in line with (and in some ways stricter than) applicable US rules, under which the appointed external auditor must be independent from the company both in fact and appearance.

The Auditor Policy specifies certain audit services and audit-related services (also known as assurance services) that will or may be provided by the external auditor, and includes rules for the pre-approval by the Audit Committee of such services. Audit services must be pre-approved on the basis of the annual audit services engagement agreed with the external auditor. Proposed audit-related services may be pre-approved at the beginning of the year by the Audit Committee (annual pre-approval) or may be pre-approved during the year by the Audit Committee in respect of a particular engagement (specific pre-approval). The annual pre-approval is based on a detailed, itemized list of services to be provided, which is designed to ensure that there is no management discretion in determining whether a service has been approved, and to ensure that the Audit Committee is informed of each of the services it is pre-approving. Unless pre-approval with respect to a specific service has been given at the beginning of the year, each proposed service requires specific pre-approval during the year. Any annually pre-approved services where the fee for the engagement is expected to exceed pre-approved cost levels or budgeted amounts will also require specific pre-approval. The term of any annual pre-approval is 12 months from the date of the pre-approval unless the Audit Committee states otherwise. During 2022, there were no services provided to the company by the external auditor which were not pre-approved by the Audit Committee.

### 12.7 Stichting Preferente Aandelen Philips

Stichting Preferente Aandelen Philips, a Foundation (stichting) organized under Dutch law, has been granted the right to acquire preference shares in the capital of Royal Philips, as stated in the company's Articles of Association. In addition, the Foundation has the right to file a petition with the Enterprise Chamber of the Amsterdam Court of Appeal to commence an inquiry procedure within the meaning of article 2:344 of the Dutch Civil Code.

The object of the Foundation is to represent the interests of Royal Philips, the enterprises maintained by the company and its affiliated companies within the company's group, in such a way that the interests of the company, these enterprises and all parties involved with them are safeguarded as effectively as possible, and that they are afforded maximum protection against influences which, in conflict with those interests, may undermine the autonomy and identity of Philips and those enterprises, and also to do anything related to the above ends or conducive to them. This object includes the protection of Philips against (an attempt at) an unsolicited takeover or other attempt to exert (de facto) control of the company. The arrangement will allow Philips to determine its position in relation to the relevant third party (or parties) and its (their) plans, to seek alternatives and to defend the company's interests and those of its stakeholders.

The mere notification that the Foundation exercises its right to acquire preference shares will result in such shares being effectively issued. The Foundation may exercise this right for as many preference shares as there are common shares in the company outstanding at that time. No preference shares have been issued as of December 31, 2022.

The members of the self-electing Board of the Foundation are Messrs J.P. de Kreij, J.V. Timmermans, J. van der Veer and P.N. Wakkie. No Philips Supervisory Board or Board of Management members or Philips officers are represented on the board of the Foundation.

Other than the arrangements made with the Foundation referred to above, the company does not have any measures which exclusively or almost exclusively have the purpose of defending against unsolicited public offers for shares in the capital of the company. It should be noted that the Board of Management and the Supervisory Board remain under all circumstances authorized to exercise all powers vested in them to promote the interests of Philips.

The company has issued certain corporate bonds, the provisions of which contain a 'Change of Control Triggering Event' or a 'Change of Control Put Event'. Upon the occurrence of such events, the company might be required to offer to redeem or purchase any outstanding bonds at certain pre-determined prices. Please also refer to Debt.

### 12.8 Major shareholders

The Dutch Act on Financial Supervision imposes an obligation on persons holding certain interests to disclose (*inter alia*) percentage holdings in the capital and/or voting rights in the company when such holdings reach, exceed or fall below 3, 5, 10, 15, 20, 25, 30, 40, 50, 60, 75 and 95 percent (as a result of an acquisition or disposal by a person, or as a result of a change in the company's total number of voting rights or capital issued). Certain derivatives (settled in Kind or in cash) are also taken into account when calculating the capital interest. The statutory obligation to disclose capital interest relates not only to gross long positions, but also to gross short positions. Required disclosures must be made to the Dutch Authority for the Financial Markets (AFM) without delay. The AFM then notifies the company of such disclosures and includes them in a register, which is published on the AFM's website. Furthermore, an obligation to disclose (net) short positions is set out in the EU Regulation on Short Selling.

The AFM register shows the following notifications of substantial holdings and/or voting rights at or above the 3% threshold: BlackRock, Inc.: substantial holding of 5.75% and 7.45% of the voting rights (May 13, 2022); T. Rowe Price Group, Inc.: substantial holding of 4.98% and 4.96% of the voting rights (February 2, 2023); Artisan Investments GP LLC: substantial holding of 5.13% and 5.13% of the voting rights (May 5, 2022).

### 12.9 Corporate information

The company began as a limited partnership with the name Philips & Co in Eindhoven, the Netherlands, in 1891, and was converted into the company with limited liability N.V. Philips' Gloeilampenfabrieken on September 11, 1912. The company's name was changed to Philips Electronics N.V. on May 6, 1994, to Koninklijke Philips Electronics N.V. on April 1, 1998, and to Koninklijke Philips N.V. on May 15, 2013.

The majority of the shares in Royal Philips are held through the system maintained by the Dutch Central Securities Depository (Euroclear Nederland). In the past, Philips has also issued (physical) bearer share certificates ('Share Certificates'). A limited number of Share Certificates have not been surrendered yet, although the holders of Share Certificates are still entitled to a corresponding number of shares in Royal Philips. It is noted that, as a result of Dutch legislation that became effective per July 2019, the relevant shares were registered in the name of Royal Philips by operation of law per January 1, 2021. Owners of Share Certificates will continue to be entitled to a corresponding number of shares, but may not exercise the rights attached to such shares until they surrender their Share Certificates. Owners of Share Certificates may come forward to do so and to receive a corresponding number of shares until January 1, 2026, at the latest. As per January 2, 2026, entitlements attached to the Share Certificates not surrendered, will expire by operation of law. For more information, please contact the Investor Relations department by email (Investor relations@philips.com) or telephone (+31-20-59 77222).

The statutory seat of the company is Eindhoven, the Netherlands, and the statutory list of all subsidiaries and affiliated companies, prepared in accordance with the relevant legal requirements (Dutch Civil Code, Book 2, articles 379 and 414), forms part of the notes to the consolidated financial statements and is deposited at the office of the Commercial Register in Eindhoven, the Netherlands (file no. 17001910). The executive offices of the company are located at the Phillips Center, Amstelplein 2, 1096 BC Amsterdam, the Netherlands, telephone +31-20-59 77777.

### 12.10 Additional information

### Articles of association

Set forth below is a summary of certain provisions of the Articles of Association of the company, applicable Dutch law and related company policies. This summary does not constitute legal advice regarding those matters and should not be regarded as such.

### Object and purpose

The objects of the company are to establish, participate in, administer and finance legal entities, companies and other legal forms for the purpose of the manufacture and trading of electrical, electronic, mechanical or chemical products, the development and exploitation of technical and other expertise, including software, or for the purpose of other activities, and to do everything pertaining thereto or connected therewith, including the provision of security in particular for commitments of business undertakings which belong to its group, all this in the widest sense, as may also be conducive to the proper continuity of the collectivity of business undertakings, in the Netherlands and abroad, which are carried on by the company and the companies in which it directly or indirectly participates. These objects can be found in Article 2 of the Articles of Association.

### Share Capital

On December 31, 2022, the issued share capital amounted to EUR 177,863,016.40 divided into 889,315,082 common shares and no preference shares.

### Voting right:

All issued and outstanding shares carry voting rights and each share confers the right to cast one vote in a shareholders' meeting. Pursuant to Dutch law, no votes may be cast

at a General Meeting of Shareholders in respect of shares which are held by the company. There are no special statutory rights attached to the shares of the company and no restrictions on the voting rights of the company's shares exist. Major shareholders do not have different voting rights than other shareholders.

#### Dividends

A dividend will first be declared on preference shares out of net income. The Board of Management has the power to determine what portion of the net income shall be retained by way of reserve, subject to the approval of the Supervisory Board. The remainder of the net income, after reservations made, shall be available for distribution to holders of common shares subject to shareholder approval after year-end.

#### Liquidation rights

In the event of the dissolution and liquidation of the company, the assets remaining after payment of all debts and liquidation expenses are to be distributed in the following order of priority: to the holders of preference shares, the amount paid thereon; and the remainder to the holders of the common shares.

#### Preemptive rights

Shareholders have a pro rata preferential right of subscription to any common share issuance unless the right is restricted or excluded. If designated by the General Meeting of Shareholders, the Board of Management has the power to restrict or exclude the preferential subscription rights. A designation of the Board of Management will be effective for a specified period of up to five years and may be renewed. Currently, the Board of Management has been granted the power to restrict or exclude the preferential right of subscription up to and including November 9, 2023. If the Board of Management has not been designated, the General Meeting of Shareholders has the power to restrict or exclude such rights, upon the proposal of the Board of Management, which proposal must be approved by the Supervisory Board. Resolutions by the General Meeting of Shareholders referred to in this paragraph require approval of at least two-thirds of the votes cast if less than half of the issued share capital is represented at the meeting.

The foregoing provisions also apply to the issuance of rights to subscribe for shares.

#### General Meeting of Shareholders

The Annual General Meeting of Shareholders shall be held each year not later than the thirtieth day of June and, at the Board of Management's option, in Eindhoven, Amsterdam, The Hague, Rotterdam, Utrecht or Haarlemmermeer (including Schiphol airport); the notice convening the meeting shall inform the shareholders accordingly. Without prejudice to applicable laws and regulations, the Board of Management may resolve to give notice to holders of its listed and traded via a stock exchange shares via the company's website and/or by other electronic means representing a public announcement, which announcement remains directly and permanently accessible until the General Meeting of Shareholders. Holders of registered shares shall be notified by letter, unless the Board of Management resolves to give notice to holders of registered shares by electronic means of communication by sending a legible and reproducible message to the address indicated by the shareholder to the company for such purpose provided the relevant shareholder has agreed hereto.

In principle, all shareholders are entitled to attend a General Meeting of Shareholders, to address the meeting and to vote, except for shares held in treasury by the company. They may exercise the aforementioned rights at a meeting only for the common shares which on the record date are registered in their name. The record date is published in the above announcement and is, pursuant to Dutch law, set as the 28th day prior to the day of the relevant meeting. Holders of registered shares must advise the company in writing of their intention to attend the General Meeting of Shareholders. Holders of shares listed and traded via a stock exchange who either in person or by proxy wish to attend the General Meeting of Shareholders, should notify ABN AMRO Bank N.V., which is acting as agent for the company. They must submit a confirmation by a participating institution, in which administration they are registered as holders of the shares, that such shares are registered and will remain registered in its administration up to and including the record date, whereupon the holder will receive an admission ticket for the General Meeting of Shareholders. Holders of shares who wish to attend by proxy have to submit the proxy at the same time. A participating institution is a bank or broker which, according to the Dutch Securities Depository Act (Wet giraal effectenverkeer), is an intermediary (intermediair) of the Dutch Central Securities Depository (Euroclear Neederland).

In connection with the General Meeting of Shareholders, the company does not solicit proxies within the United States.

The Articles of Association of the company provide that there are no quorum requirements to hold a General Meeting of Shareholders. Subject to certain exceptions provided by Dutch law and/or the Articles of Association, resolutions of the General Meeting of Shareholders are passed by an absolute majority of votes cast and do not require a

# Limitations on right to hold or vote Common Shares

There are no limitations imposed by Dutch law or by the Articles of Association on the right of non-resident owners to hold or vote the Common Shares.

# Exchange controls

Cash dividends paid in euros on Dutch registered shares and bearer shares may be officially transferred from the Netherlands and converted into any other currency without Dutch legal restrictions, except that for statistical purposes such payments and transactions must be reported to the Dutch Central Bank. Furthermore, no payments, including dividend payments, may be made to jurisdictions subject to sanctions adopted by the government of the Netherlands and implementing resolutions of the Security Council of the United Nations.

The Articles of Association of the company provide that cash distributions on New York Registry Shares shall be paid in US dollars, converted at the rate of exchange on the stock market of Euronext Amsterdam at the close of business on the day fixed and announced for that purpose by the Board of Management.

# Significant differences in corporate governance practices

The corporate governance rules established by the New York Stock Exchange (NYSE) allow Foreign Private Issuers, like Royal Phillips, to follow home country practices on most corporate governance matters instead of those that apply to US domestic issuers, provided that they disclose any significant ways in which their corporate governance practices differ from those applying to listed US domestic issuers under the NYSE listing standards. The following paragraphs summarize what we believe to be the significant differences between certain Dutch practices on corporate governance matters and the corporate governance provisions applicable to US domestic issuers under the NYSE listing standards.

# Dutch corporate governance code

The company is a company organized under Dutch law, with its Common Shares listed on Euronext Amsterdam, and is subject to the Dutch Corporate Governance Code of December 8, 2016 (the Dutch Corporate Governance Code). Philips' New York Registry Shares, representing Common Shares of the company, are listed on the NYSE.

# Board structure

The NYSE listing standards prescribe regularly scheduled executive sessions of non-executive directors. The company has a two-tier corporate structure consisting of a Board of Management consisting of executive directors under the supervision of a Supervisory Board consisting exclusively of non-executive directors. Members of the Board of Management and other officers and employees cannot simultaneously act as member of the Supervisory Board. The Supervisory Board must approve specified decisions of the Board of Management.

# Independence of members of our Supervisory Board

The Dutch Corporate Governance Code sets forth certain best practices limiting the number of non-independent members of the Supervisory Board, and its committees. The Supervisory Board considers all its members to be independent under the Dutch Corporate Governance Code. The definitions of independence under the Dutch Corporate Governance Code, however, differ in their details from the definitions of independence under the NYSE listing standards. In some cases the Dutch requirements are stricter than the NYSE listing standards, and in other cases the NYSE listing standards are the stricter of the two. The members of the Audit Committee of the Supervisory Board are also independent under the NYSE listing standards.

# Committees of our Supervisory Board

The company has established four committees, consisting of members of the Supervisory Board only: the Audit Committee, the Remuneration Committee, the Corporate Governance and Nomination & Selection Committee and the Quality & Regulatory Committee. The roles, responsibilities and composition of these committees reflect the

requirements of the Dutch Corporate Governance Code, the company's Articles of Association and Dutch law, which differ from the NYSE listing standards in these respects. The role of each committee is to advise the Supervisory Board and to prepare the decision-making of the Supervisory Board. In principle, the entire Supervisory Board remains responsible for its decisions even if such decisions were prepared by one of the Supervisory Board's committees.

The NYSE requires that, when an audit committee member of a listed US domestic Issuer serves on four or more audit committees of public companies, the listed company should disclose (either on its website or in its Annual Report on Form 10-K) that the board of directors has determined that this simultaneous service would not impair the director's service to the listed company. Dutch law does not require the company to make such a determination.

In accordance with the procedures laid down in the Philips Auditor Policy and as mandatorily required by Dutch law, the external auditor of the company is appointed by the General Meeting of Shareholders on the proposal of the Supervisory Board, after the latter has been advised by the Audit Committee and the Board of Management.

#### Equity compensation plans

The company complies with Dutch legal requirements regarding shareholder approval of equity compensation plans for the members of the Board of Management. Dutch law does not require shareholder approval of certain equity compensation plans for which the NYSE listing standards would require such approval. The company is subject to a Dutch requirement to seek shareholder approval for equity compensation plans for its members of the Board of Management.

#### Code of business conduct

The listing standards of the NYSE prescribe certain parameters for listed company codes of business conduct and ethics. The company has implemented the Philips General Business Principles, which are applicable to all employees, and a Financial Code of Ethics, which is applicable to all employees performing an accounting or financial function. Walvers granted to Senior (Financial) Officers (as defined in our Financial Code of Ethics) must be disclosed. In 2022 the company did not grant any walvers of the Financial Code of Ethics.

#### Related party transactions

The NYSE listing standards require certain transactions with related parties to be reviewed by a company's audit committee or another independent body of the board of directors for potential conflicts of interest, and for the audit committee or other independent body to prohibit such a transaction if it determines it to be inconsistent with the interests of the company and its shareholders. However, foreign private issuers can rely on home country practice with respect to review and approval of related party transactions. Philips has internal procedures in place to confirm that related party transactions are entered into at arm's length and, if and to the extent required under Dutch law, to enable the Supervisory Board to assess the terms of significant related party transactions.

#### New York Registry Shares

Certain common shares of the company are registered in the register maintained by Deutsche Bank Trust Company Americas, as the New York transfer agent, registrar and dividend disbursing agent (the "New York Transfer Agent Agent and the company (such common shares, "New York Registry Shares"). As soon as practicable after receipt from the company, the New York Transfer Agent will provide holders of New York Registry Shares with a notice of any meeting or solicitation of consents or proxies with a notice prepared by the company, the New York Iransfer Agent will provide holders of New York Registry Shares with a notice of meeting and any solicitation materials (or a summary thereof in English provided by the company), (b) that each registered holder at the close of business on the record date set by the company therefor will be entitled, subject to any applicable provisions of Dutch law and the Articles of Association, to exercise the voting rights pertaining to the New York Registry Shares, and (c) the manner in which such voting rights may be exercised. The New York Transfer Agent may, to the extent not prohibited by applicable law or by the requirements of the New York Stock Exchange, in lieu of distribution of the materials provided to it in connection with any meeting of, or solicitation of consents or proxies from, holders of common shares, distribute to the registered holders of New York Registry Shares a notice that provides such holders with, or otherwise publicizes to such holders, instructions on how to retrieve such materials or receive such materials upon request (i.e. by reference to a website containing the materials for retrieval or a contact for requesting copies of the materials).

#### Major shareholders as filed with SEC

On February 5, 2020, BlackRock Inc. filed a Schedule 13G with the SEC Indicating that, as of December 31, 2019, it beneficially owned 9.2% (82,571,656 shares) of the company's common shares. On January 27, 2020, Wellington Management Group LLP, Wellington Group Holdings LLP, Wellington Investment Advisors Holdings LLP and Wellington Management Company LLP Jointhy filed a Schedule 13G with the SEC indicating that, as of December 31, 2019, Wellington Management Group LLP, Wellington Group Holdings LLP and Wellington Investment Advisors Holdings LLP each beneficially owned 7.17% (64,327,165 shares) of the company's common shares and Wellington Management Company LLP beneficially owned 6.80% (60,988,928 shares) of the company's common shares.

On January 29, 2021, BlackRock Inc. filed a Schedule 13G with the SEC indicating that, as of December 31, 2020, it beneficially owned 8.5% (77,552,149 shares) of the company's common shares. On February 3, 2021, Wellington Management Group LLP, Wellington Group Holdings LLP, and Wellington Investment Advisors Holdings LLP jointly filed a Schedule 13G with the SEC indicating that, as of December 31, 2020, Wellington Management Group LLP, Wellington Group Holdings LLP and Wellington Investment Advisors Holdings LLP each beneficially owned 1.85% (16.883.298 shares) of the company's common shares.

On January 28, 2022, Blackrock Inc. filed a Schedule 13G with the SEC indicating that, as of December 31, 2021, it beneficially owned 7.2% (63,499,693 shares) of the company's common shares.

On January 25, 2023, Blackrock Inc. filed a Schedule 13G with the SEC indicating that, as of December 31, 2022, it beneficially owned 8.8% (78,533,730 shares) of the company's common shares.

Please also refer to Major shareholders.

#### Group financial statements contents

- · 13.1Controls and Procedures
- · 13.2Reports of the independent auditor
- 13.3Independent auditor's report on internal control over financial reporting
- 13.4Independent auditor's report on the consolidated financial statements
- · 13.5Consolidated statements of income
- · 13.6Consolidated statements of comprehensive income
- · 13.7Consolidated balance sheets
- · 13.8Consolidated statements of cash flows
- 13.9Consolidated statements of changes in equity
- 13.10 Notes to the Consolidated financial statements
  - 1General information to the Consolidated financial statements
  - · 2Information by segment and main country
  - · 3Discontinued operations and assets classified as held for sale
  - 4Acquisitions and divestments
  - · 5Interests in entities
  - · 6Income from operations
  - · 7Financial income and expenses
  - · 8Income taxes
- 9Earnings per share
- · 10Property, plant and equipment

- 11Goodwill
- · 12intangible assets excluding goodwill
- 130ther financial assets
- 140ther assets
- 15Inventories
- 16Receivables
- 17Equity
- 18Debt
- 19Provisions
- 20Post-employment benefits
- 21Accrued liabilities
- 22Other liabilities
- · 23Cash flow statement supplementary information
- 24Contingencies
- 25Related-party transactions
- · 26Share-based compensation
- 27Information on remuneration
- 28Fair value of financial assets and liabilities
- 29Details of treasury and other financial risks
- 30Subsequent events

# 13 Group financial statements

# Introduction

#### Statutory financial statements

This section 'Group financial statements' and the section 'Company Financial Statements' together contain the statutory financial statements of the company. These statements are subject to adoption by the company's shareholders at the upcoming 2023 Annual General Meeting of Shareholders.

Management report and statement

# 13.1 Controls and Procedures

# 13.1.1 Disclosure controls and procedures

The Company's Chief Executive Officer and Chief Financial Officer have evaluated the effectiveness of the design and operation of the company's disclosure controls and procedures (as defined in Rules 13a15(e) and 15d15(e) under the Securities Exchange Act of 1934) as of the end of the period covered by the Annual Report. Based on that evaluation, the Chief Executive Officer and Chief Financial Officer have concluded that these disclosure controls and procedures are effective as of December 31, 2022.

# 13.1.2 Management's annual report on internal control over financial reporting

The Board of Management of Koninklijke Phillips N.V. (Royal Phillips) is responsible for establishing and maintaining an adequate system of internal control over financial reporting (as such term is defined in Rule 13a-15 (f) under the US Securities Exchange Act). Internal control over financial reporting is a process to provide reasonable assurance regarding the reliability of our financial reporting for external purposes in accordance with IFRS as issued by the IASB.

Internal control over financial reporting includes maintaining records that, in reasonable detail, accurately and fairly reflect our transactions; providing reasonable assurance that transactions are recorded as necessary for preparation of our financial statements; providing reasonable assurance that receipts and expenditures of company assets are made in accordance with management authorization; and providing reasonable assurance that unauthorized acquisition, use or disposition of company assets that could have a material effect on our financial statements would be prevented or detected on a timely basis. Because of its inherent limitations, internal control over financial reporting is not intended to provide absolute assurance that a misstatement of our financial statements would be prevented or detected. Also, projections of any evaluation of the effectiveness of internal control over financial reporting to future periods are subject to the risk that the controls may become inadequate because of changes in conditions, or that the degree of compliance with the policies or procedures may deteriorate.

The Board of Management conducted an assessment of Royal Philips' internal control over financial reporting based on the "Internal Control Integrated Framework (2013)" established by the Committee of Sponsoring Organizations of the Treadway Commission (COSO).

Based on the Board of Management's assessment of the effectiveness of Royal Phillips' internal control over financial reporting as of December 31, 2022, it has concluded that, as of December 31, 2022, Royal Phillips' internal control over Group financial reporting is considered effective.

# 13.1.3 Attestation report of the registered public accounting firm

The effectiveness of the Royal Phillips' internal control over financial reporting as of December 31, 2022, as included in this section Group financial statements, has been audited by Ernst & Young Accountants LLP, an independent registered public accounting firm, as stated in their report which follows hereafter.

# 13.1.4 Changes in internal control over financial reporting

There were no changes in our internal control over financial reporting during 2022 that have materially affected, or are reasonably likely to materially affect, our internal control over financial reporting.

# 13.2 Reports of the independent auditor

Management's report on internal control over financial reporting is set out on Management's annual report on internal control over financial reporting. The report set out on Independent auditor's report on internal control over financial reporting, is provided in compliance with standards of the Public Company Accounting Oversight Board in the US and includes an opinion on the effectiveness of internal control over financial reporting as at December 31, 2022, based on COSO criteria.

Ernst & Young Accountants LLP (PCAOB IO: 1396) has also issued a report on the consolidated financial statements in accordance with the standards of the Public Company

Accounting Oversight Board in the US, which is set out on Independent auditor's report on the consolidated financial statements.

#### 13.3 Independent auditor's report on internal control over financial reporting

Report of Independent Registered Public Accounting Firm

To: The Supervisory Board and Shareholders of Koninklijke Philips N.V.

#### Opinion on Internal Control over Financial Reporting

We have audited Koninklijke Philips N.V.'s internal control over financial reporting as of December 31, 2022, based on criteria established in Internal Control — Integrated Framework issued by the Committee of Sponsoring Organizations of the Treadway Commission (2013 framework) (the COSO criteria). In our opinion, Koninklijke Philips N.V. (the company) maintained, in all material respects, effective internal control over financial reporting as of December 31, 2022, based on the COSO criteria.

We also have audited, in accordance with the standards of the Public Company Accounting Oversight Board (United States) (PCAOB), the consolidated balance sheets of the company as of December 31, 2022 and 2021, the related consolidated statements of income, comprehensive income, cash flows and changes in equity for each of the three years in the period ended December 31, 2022, and the related notes and our report dated February 21, 2023 expressed an unqualified opinion thereon.

#### Basis for Opinion

The company's management is responsible for maintaining effective internal control over financial reporting, and for its assessment of the effectiveness of internal control over financial reporting included in the accompanying section 'Management's report on internal control', of this Annual Report. Our responsibility is to express an opinion on the company's internal control over financial reporting based on our audit. We are a public accounting firm registered with the PCAOB and are required to be independent with respect to the company in accordance with the U.S. federal securities laws and the applicable rules and regulations of the Securities and Exchange Commission and the PCAOB.

We conducted our audit in accordance with the standards of the PCAOB. Those standards require that we plan and perform the audit to obtain reasonable assurance about whether effective internal control over financial reporting was maintained in all material respects.

Our audit included obtaining an understanding of internal control over financial reporting, assessing the risk that a material weakness exists, testing and evaluating the design and operating effectiveness of internal control based on the assessed risk, and performing such other procedures as we considered necessary in the circumstances. We believe that our audit provides a reasonable basis for our opinion.

#### Definition and Limitations of Internal Control over Financial Reporting

A company's internal control over financial reporting is a process designed to provide reasonable assurance regarding the reliability of financial reporting and the preparation of financial statements for external purposes in accordance with generally accepted accounting principles. A company's internal control over financial reporting includes those policies and procedures that (1) pertain to the maintenance of records that, in reasonable detail, accurately and fairly reflect the transactions and dispositions of the assets of the company; (2) provide reasonable assurance that transactions are recorded as necessary to permit preparation of financial statements in accordance with generally accepted accounting principles, and that receipts and expenditures of the company are being made only in accordance with authorizations of management and directors of the company; and (3) provide reasonable assurance regarding prevention or timely detection of unauthorized acquisition, use, or disposition of the company's assets that could have a material effect on the financial statements.

Because of its inherent limitations, internal control over financial reporting may not prevent or detect misstatements. Also, projections of any evaluation of effectiveness to future periods are subject to the risk that controls may become inadequate because of changes in conditions, or that the degree of compliance with the policies or procedures may deteriorate.

/s/ Ernst & Young Accountants LLP

Amsterdam, the Netherlands February 21, 2023

# 13.4 Independent auditor's report on the consolidated financial statements

Report of Independent Registered Public Accounting Firm To: The Supervisory Board and Shareholders of Koninklijke Philips N.V.

# Opinion on the Financial Statements

We have audited the accompanying consolidated balance sheets of Koninklijke Philips N.V. (Philips or the Company) as of December 31, 2022 and 2021, the related consolidated statements of income, comprehensive income, cash flows and changes in equity for each of the three years in the period ended December 31, 2022, and the related notes (collectively referred to as the group financial statements). In our opinion, the group financial statements present fairly, in all material respects, the financial position of the Company at December 31, 2022 and 2021, and the results of its operations and its cash flows for each of the three years in the period ended December 31, 2022, in conformity with International Financial Reporting Standards as issued by the International Accounting Standards Board.

We have also audited, in accordance with the standards of the Public Company Accounting Oversight Board (United States) (PCAOB), the Company's internal control over financial reporting as of December 31, 2022, based on criteria established in Internal Control-Integrated Framework issued by the Committee of Sponsoring Organizations of the Treadway Commission (2013 framework), and our report dated February 21, 2023 expressed an unqualified opinion thereon.

# Basis for Opinion

These group financial statements are the responsibility of the Company's management. Our responsibility is to express an opinion on the Company's group financial statements based on our audits. We are a public accounting firm registered with the PCAOB and are required to be independent with respect to the Company in accordance with the US federal securities laws and the applicable rules and regulations of the Securities and Exchange Commission and the PCAOB.

We conducted our audits in accordance with the standards of the PCAOB. Those standards require that we plan and perform the audit to obtain reasonable assurance about whether the group financial statements are free of material misstatement, whether due to error or fraud. Our audits included performing procedures to assess the risks of material misstatement of the group financial statements, whether due to error or fraud, and performing procedures that respond to those risks. Such procedures included examining, on a test basis, evidence regarding the amounts and disclosures in the group financial statements. Our audits also included evaluating the accounting principles used and significant estimates made by management, as well as evaluating the overall presentation of the group financial statements. We believe that our audits provide a reasonable basis for our opinion.

# Critical audit matters

The critical audit matters communicated below are matters arising from the current period audit of the group financial statements that were communicated or required to be communicated to the Audit Committee of the Supervisory Board and that: (1) relate to accounts or disclosures that are material to the group financial statements and (2) involved our especially challenging, subjective or complex judgments. The communication of critical audit matters does not alter in any way our opinion on the group financial statements, taken as a whole, and we are not, by communicating the critical audit matters below, providing separate opinions on the critical audit matters or on the accounts or disclosures to which they relate.

#### Revenue recognition - Sales related accruals

Filtrairly in the Personal Realth businesses, the Company has sales promotion-related agreements with distributors and retailers whereby discounts and rebates are provided according to the quantity of goods sold and promotional and marketing activities performed by distributors and retailers. The estimation of the sales related accruals involve subjective management assumptions based on a combination of historical patterns and future expectations regarding which promotional largets are expected to be met by distributors and future expectations regarding which promotional largets are expected to be met by distributors relatives. We identified a fraud risk related to the estimation of the sales related accruals through inappropriate estimations. Further reference is made to Note 6, income from operations, section Sales composition and disaggregation, as included in the group financial statements.

Description of the Matter

Auditing the Company's measurement of sales related accruals is complex because the calculation involves subjective management assumptions around the extent to which promotional or marketing targets will be met by distributors and retailers and the related rebates that will be owed,

How We Addressea the Matter In Our

We obtained an understanding, evaluated the design and tested the operating effectiveness of the Company's controls that address the risks of material misstatement relating to measurement for sales related accruals. This included testing controls relating to management's verification that sales related accruals have been reviewed and underlying assumptions were based on management's best estimate.

aluated management's assumptions by performing, among other procedures, a retrospective review of actual settlements of prior period sales related accruals, confirmed the agreed upon terms and ons for a sample of contracts and performed cut off testing through assessing the sales promotions obligations around year-end.

We also assessed the adequacy of the sales related accruals disclosures as included in the group financial statements.

# Valuation of Goodwill for Cash Generating Unit Sleep & Respiratory Care

Goodwill is allocated to Cash Generating Units (CGUs) which management tests for impairment annually and whenever impairment indicators require. Further reference is made to Note 11, Goodwill, as included in the group financial statements.

In 2022, an impairment of EUR 1,331 million was recorded on the Goodwill of CGU Sleep & Respiratory Care (5&RC), Management revised the expected future cashilows of CGU S&RC to reflect assumption related to the consent decree that is currently under discussion on the S&RC business in the upcoming years, along with updates to expected business performance, and changes to the pre-tax discount rate following macro-economic developments. As of Occember 31, 2022, the total carrying value of goodwill allocated to CGU S&RC amounted to EUR 731 million.

suditing the calculation of the recoverable amount for CGU S&RC is complex, given the significant judgment and estimation uncertainty related to assumptions in the model used to determine whether the ecoverable amount of the CGU S&RC is appropriate. The most significant assumptions used within the model to support the recoverable amount of the CGU S&RC are sales growth rates, EBITA in the terminal value, pre-tax discount rate, and the scope and duration of the consent decree that is currently under discussion.

How We Addressed the Matter in Our

We obtained an understanding, evaluated the design and tested the operating effectiveness of controls over management's goodwill impairment review process related to the CGU S&RC. This includes controls over management's review and approval of the significant assumptions, controls over the mathematical accuracy of the calculation and the appropriateness of the valuation models used. For example, we tested controls over management's review and determination of sales growth, EBITA, pre-tax discount rate, and the scope and duration of the consent decree that is currently under discossion. We assessed by management in firs valuation model for the CGU S&RC by configuration and the assumptions used by management in firs valuation model for the CGU S&RC by configuration and the subject of the discount rate, and we performed sensitivity analyses over these key assumptions. We were assisted in our evaluation of the discount rate by EV valuation specialists. Further, we corroborated the assumptions of the consent decree that is currently under discussion, including the scope and duration to the underlying legal documentation. Additionally, to test the data used by management, we compared the cash flow projections used in the valuation model of the recoverable amount to the information approved by the Executive Committee and have evaluated the historical accuracy of management's estimates that drive the assessment, such as Business plans and expected growth rates. We gained an understanding of the developments of the performance and corroborated if they are in line with forecasted figures.

We also assessed the adequacy of management's disclosure around goodwill as included in the group financial statements.

# Measurement of provisions and disclosures for legal claims, litigations and contingent Habilities

The Company and certain of its group companies and former group companies are involved as a party in legal proceedings, including regulatory and other governmental proceedings, as well as being investigated by governmental authorities for alleged non-compliance with laws and regulations. As more fully described in Note 19, Provisions, and Note 24, Contingencies, this includes legal claims and litigation related to the Respirance Formation of Justice (DOI) regarding alleged tender regularities. In China, Bulgast, and Grazit. The Company recognities provisions for legal claims and litigation when it has a present tobligation; it is probable that an outflow of economic benefits will be required to settle the obligation and the amount can be estimated reliably. The Company has disclosed in Note 24 present obligations with a probable outflow of economic resources where the amount cannot be reliably estimated, as well as certain possible obligations arising from past events.

Auditing the provisions for legal claims and litigation, and the disclosure for provisions and contingent fiabilities, is complex and judgmental due to the difficulty in predicting the outcome of the matters and estimating the potential impact if the outcomes are unfovorable and the amounts involved are, or can be, material to the financial statements as a whole.

We obtained an understanding, evaluated the design and tested the effectiveness of the Company's Internal controls around the Identification and evaluation of legal claims, litigation and investigations, and

How We Addressed the Matter in Our

We obtained an understanding, evaluated the design and tested the effectiveness of the Company's Internal controls around the Identification and evaluation of legal claims, litigation and Investigations, and the recording and continuous re-assessment of the related provisions, contingent liabilities and disclosures.

To evaluate the allegations and test the Company's estimate of provisions for legal claims and litigation and the disclosure for provisions and contingent liabilities, we discussed the allegations with both Internal and external legal counsel and requested confirmation letters from in-house legal counsel and external legal counsel involved in these matters. We also discussed the allegations with the Company's finance department, inspected relevant correspondence with authorities, and inspected the minutes of the meetings of the Audit Committee, Supervisory Board, Board of Management and Executive Committee. For claims settled during the year, we read the related suttinent agreements and agreed the cash payments, as appropriate. Specifically related to ongoing investigations into alleged non-compliance with laws and regulations, we were supported by forensic specialists and legal specialists to assist us in in assessing certain technical aspects of the legal claims and litigation.

We also assessed the adequacy of the Company's disclosure for provisions for legal claims and litigation, and contingent liabilities, as included in the group financial statements.

Measurement and disclosure of the Respirants field action provision related to Sleep & Respiratory Care products

As more fully described in Note 19, Provisions, the Respirants field action provision amounted to EUR 390 million as of December 31, 2022.

Description Determining the Respirants field action provision is complex and requires significant judgment by management. Significant assumptions used to determine the provision relate to the estimated total quantity of devices remaining and the replacement share.

We obtained an understanding, evaluated the design and tested the operating effectiveness of the Company's controls relating to the Field Action provision calculation and utilization. This included testing controls relating to management's review of the provision, including the determination of significant assumptions. Further, we tested the controls over the completeness, the utilization and mathematical accuracy of the

How We the Matter in

provision.
Our audit procedures included, among others, the assessment of the significant assumptions and data used by management in its calculation model for the Respirance field action provision. For example, we accessed the estimated quantities of the devices through obtaining filtrid party confirmations for quantities already registered for remediation as of December 31, 2022, as well as combonated the remaining quantity estimate by evaluating the trend analysis of registrations over time. We corroborated the reasonability of the replacement share and performed procedures over historical accuracy. In our assessment we considered the contracted repair capacity, the upgraded in-house production capacity, and management's internal and external communication. We also performed an analysis of the significant assumptions to evaluate the sensitivity of the provision. In addition, we inspected the communication with regulatory authorities regarding the letterified quality issues and held discussions with management on the recall process, capacity considerations as well as the orgoing cooperation with the United States Food and Drug Administration. We have audited the utilization of the Respironics field action provision in advantage. mbination of analytical procedures and detailed testing procedures

We further assessed the adequacy of the disclosures as included in the group financial state

/s/ Ernst & Young Accountants LLP

We have served as the Company's auditor since 2016.

Amsterdam, the Netherlands February 21, 2023

# 13.5 Consolidated statements of income

Philips Group Consolidated statements of income in millions of EUR For the year ended December 31

	2020	2021	2022
Sales	17,313	17,156	17,827
Cost of sales	(9,493)	(9,988)	{10,633
Gross margin	7,820	7,168	7,194
Selling expenses	(4,054)	(4,258)	(4,609)
General and administrative expenses	[630)	(599)	(671
Research and development expenses	(1,822)	(1,806)	{2,103
Impairment of goodwill	(144)	(15)	(1,357
Other business income	122	186	12
Other business expenses	(29)	(123)	(109
ncome from operations	1,264	553	(1,529
Financial Income	158	149	58
Hnancial expenses	(202)	(188)	{258
nvestments in associates, net of income taxes	(9)	(4)	(2
ncome before taxes	1,211	509	(1,731
ncome tax expenses	(212)	103	11
ncome from continuing operations	999	612	11,618
Discontinued operations, net of income taxes	196	2,711	
Net income	1,195	3,323	{1,605
			Feet
Attribution of net income;			
Net Income attributable to shareholders of Koninklijke Phillips N.V.	1,187	3,319	(1,608
Net income attributable to non-controlling interests			
Philips Group Farnings per common share attributable to shareholders of Koninkiijke Philips N.V. In EUR			
personant programment of the state of the st	2020	2071	202
Basic earnings per common share attributable to shareholders of Koninklijke Philips N.V.			
Income from continuing operations	1.09	0.57	(1.84
Net Income	1.31	3,67	(1.87
minimization resident in the information of the first of the first of the first of the special property of the special	were the second of the second	*	
Diluted earnings per common share attributable to shareholders of Koninklijke Philips N.V.			12. 1. 1. 1. 1. 1. 1. 1. 1. 1. 1. 1. 1. 1.
Income from continuing operations	1.08	0.67	(1.84

Amounts may not add up due to rounding.

# 13.6 Consolidated statements of comprehensive income

Philips Group
Consolidated statements of comprehensive income in millions of EUR
For the year ended December 31

	2020	2021	2022
Net income for the period	1,195	3,323	{1,60S
	Na		
Pensions and other-post employment plans:			
Remeasurement, before tax	51 (12)	134	. 10
Income tax effection remeasurements  Notice with a contract of the contract of	[12]	(21)	[20
Financial assets fair value through OCI:			
Net current-period change, before tax	· · · · · · · · · · · · · · · · · · ·	(39)	(32
Income tax effect on net current-period change		1	
Total of items that will not be reclassified to Income Statement	39	74	41
Currency translation differences:			
Net current period change, before tax	(1,040)	1,078	74
income tax effect on net current-period change	1	(5)	
Reclassification adjustment for (gain) loss realized		36	
Reclassification adjustment for (gain) loss realized, in discontinued operations	144, 100, 4, 100, 111, 11, 11, 11, 11, 11, 11, 11,	69	
Cash flow hedges:			
Net current-period change, before tax	69	(52)	{29
Income tax effect on net current-period change	(17)	18	{10
Reclassification adjustment for (gain) loss realized	(6)	(14)	ś.: 6:
Total of items that are or may be reclassified to Income Statement	(992)	1,129	77
Other comprehensive income for the period	(953)	1,203	82
TO THE CONTROL OF THE WAY AND THE CONTROL OF THE CO			
Total comprehensive Income for the period	242	4,527	<b>{78</b> 2
Total comprehensive Income attributable to:			
Shereholders of Koninklyke Philips N.V.	235	4,520	(786
Non-controlling interests	5	7	

Amounts may not add up due to rounding.

# 13.7 Consolidated balance sheets

Amounts may not add up due to rounding.

Philips Group
Conscilidated balance sheets in millions of EUR unless otherwise stated
As of December 31

	2021		. 24
		11	<del></del>
on-current assets	a aran - Santo - Combination Co.	700000	
roperty, plant and equipment	2,699		. 2
oedwll	10,637		10
tangible assets excluding goodwill	3,650	(CO)	
on-current receivables	224		
vestments in associates	426	-	
ther non-current financial assets	630		
on-current derivative financial assets	2	1	200
eferred tax assets	2,215		
ther non-current assets	129	r	
tate non-current assets	20,613	1	20
tor porture design	20,023		
Urent assets			
ventories	3,450		
ther current (Thancial assets	2		
ther current assets	493	Y-10 100 11	200
urent derivotive financial assets	61		
come tax receivable	180		
rrent receivables	3,787		
sets classified as held for sale	71		
ash and cash equivalents	2,303		
tal current assets	10,347	10	1
tal assets	30,961	1	3
quity			=13
tareholders' equity	14,438		1
Common shares	177		
Capital in excess of par value	4,646	<u> </u>	
Reserves	748		Ϋ́L
Other	8,868		
on-controlling interests	36		
roup aquity	14,475	****	1
And the second control of the second			47
on-current l'abilities		-7.5	320
sng-term debt	6,473	*************	
on-cyrrent derivative financial liabilities	119		
ong-term provisions	1,315		
eforred tax liabilities	83		à i
on-current contract liabilities	445	Kara in it.	3
on-current tax llabilities	544		
ther non-current labilities	56		
tal non-current l'abilities	9,037		
urrent liabilities			
port-term debt	506		200
urrent derivative financial Babilities	83		
came taxpayable	128	Property St.	
Counts payable	1,872		
crued liabilities	1,784	k ramma a talah	
rrent ontract labilities	1,491		
ort-term provisions	998		
abilities directly associated with assets held for sale	1		#7
ther current liabilities	587	janty	
Na/current liabilities	7,450	YITTY III	- 11-3

# 13.8 Consolidated statements of cash flows

Amounts may not add up due to rounding.

Philips Group Consolidated statements of cash flows in millions of EUR For the year ended December 31

Cash flows from operating activities		:	
Net Income (foss)	1,195	3,323	(1,60
Results of discontinued operations, net of income tax	(196)	(2,711)	
Adjustments to reconcile net income to net cash provided by (used for) operating activities:			
Depreciation, amortization, and Impairment of assets	1,462	1,323	1,6
Impairment of goodwill	144	15	1.3
Share-based compensation	112	108	
Net loss (gain) on sale of assets	(1)	55	(1
Interest income	(13)	[18]	
Interest expense on debt, borrowings, and other liabilities	159	152	
investments in associates, net of income taxes	9	4	
investments in associates, net or intorne taxes income taxes	212	(103)	(1
	(98)	4 January 1 Manager	
Decrease (Increase) in working capital	CO C. 600 2	(401)	(8
Decrease (Increase) in receivables and other current assets	92	(39)	
Decreuse (Increase) in inventories	(578)	(581)	(5
increase (decrease) in accounts payable, accrued and other current liabilities	387	219	
Decrease (increase) in non-current receivables and other assets	(9)	(46)	
Increase (decrease) in other liabilities	50	93	
(ncrease (decrease) in provisions	(91)	427	11
Other items	95	(164)	
Interest received	13	17	
Interest paid	(148)	(151)	
Dividends received from investments in associates	4	14	
Income taxes paid	(390)	(249)	(3
Net cash provided by [used for] operating activities	2,511	1,629	[1
Cash flows from Investing activities			
Net capital expenditures	(876)	(729)	
Purchase of intangible assets	(114)	(107)	i i
Expenditures on development assets	(296)	(259)	
Capital expenditures on property, plant and equipment	(485)	(397)	- (4
Proceeds from sales of property, plant and equipment	19	33	
Net proceeds from (cash used for) derivatives and current financial assets	(13)	48	
	(131)		
Purchase of other non-current financial assets	(131)	(124)	
Proceeds from other non-current financial assets		124	
Purchase of businesses, net of cash acquired	(317)	(3,098)	
Net proceeds from sale of Interests in businesses, net of cash disposed	4	107	
Net cash provided by (used for) for investing activities	(1,267)	[3,672]	(1,4
Cash flows from financing activities			
Proceeds from Issuance (payments on) short-term debt	16	[25]	
Principal payments on current portion of long-term debt	(298)	(302)	(1,4
Proceeds from Issuance of long-term debt	1,065	76	
Re-issuance of treasury shares	46	23	
Purchase of treasury shares	(343)	(1,636)	C
Dividenuls paid to shareholders of Koninkilijke Philips N.V.	(3)	(482)	(4
Dividends paid to shareholders of non-controlling interests	(2)	(2)	
Net cash provided by [used for] financing activities	483	(2,347)	
Net cash provided by [used for] continuing operations	1,727	(4,390)	(1,
Net cash provided by [used for] discontinued operations	129	3,403	
Net cash provided by Lused for continuing and discontinued operations	1,856	[986]	
Effect of changes in exchange rates on cash and cash equivalents	(55)	65	
Cash and cash equivalents at the beginning of the period	1,425	3,226	
essur surer sessur seleurorientes de une neglinimité or me benon	TMED	3,220	· · · · · · · · · · · · · · · · · · ·

# 13.9 Consolidated statements of changes in equity

Philips Group

Consolidated statements of changes in equity in millions of EUR

For the year ended December 31

		and walter	,¢		difference's			adited.	1835
Controls states	tagikalin ekeresi	Todarus Cast value thrown	, OCL COST, FLOW HE	sset Curency tenses	Returned earliest	Treasury shares	Katal shreemolders'	Active Markatili	COUP EQUEY

			Re	serves		Other				
			- Innel	la el						
Balance as of January 1, 2020	179	3,671	(303)	(24)	978	8,296	(201)	12,597	28	12,625
Total comprehensive income (loss)				46	(1,036)	1,225		235	6	242
Dividend distributed	4	754				(782)		(25)	(2)	(25)
Minority Buy-out									(1)	(1)
Transfer of gain on disposal of equity investments at FVTOCI to retained earnings			(2)			2		•		-
Purchase of treasury shares	****					-	(130)	(130)		(130)
Re-issuance of treasury shares		(146)				7	161	23		23
Forward contracts			No. of Concession of the Concession	***************************************		(793)	(126)	{920}		(920)
Share call options						24	(55)	(31)		(31)
Cancellation of treasury shares	(1)	.,,				(151)	152			
Share-based compensation plans		116				. ' '		116		116
Income tax share-based compensation plans		4	VI		A. C. S. C. W. C.			4		4
Balance as of December 31, 2020	182	4,400	[305]	23	(58)	7,829	[199)	11,870	31	11,901
Total comprehensive income (loss)			(39)	(48)	1,175	3,432		4,520	7	4,527
Dividend distributed	1	290	anaman sissia	· zzw. 1 d. i		(773)		(482)	(2)	(484)
Minority Buy-out								* *.		****
Transfer of gain on disposal of equity investments at										
FVTOCI to retained earnings						-		-		-
Purchase of treasury shares						-	(758)	(757)	A. 200	(757)
Re-Issuance of treasury shares		(150)				18	143	11		11
Forward contracts		** ***				48	(869)	(821)	** ** ** ***	[821]
Share call options						12	(21)	(9)		(9)
Cancellation of treasury shares	(7)					(1,221)	1,228			
Share-based compensation plans		110				er e enisiwe in ex		110		110
Income tax share-based compensation plans		(4)						(4)		(4)
Balance as of December 31, 2021	177	4,646	(344)	(25)	1,117	9,344	{476}	14,438	36	14,475
Total comprehensive income (loss)			(32)	23 =	749	(1,527)		(786)	4	(782)
Dividend distributed	3	326				(741)		(412)	(6)	
Transfer of gain on disposal of equity investments at				latina.						
FVTOCI to retained earnings			(1)							
Purchase of treasury shares							(24)	{24}		[24]
Re-issuance of treasury shares		- (43)				(28)	77	<b>7</b>		7
Forward contracts						76	(140)	[64]		[64]
Share call options						5	(12)	(6)		(6)
Cancellation of treasury shares	(2)					(298)	299			
Share-based compensation plans		95						95		95
Income tax share-based compensation plans		1						1		1
Balance as of December 31, 2022	178	5,025	(376)	(2)	1,856	6,832	(275)	13,249	34	13,283

AND THE RESIDENCE OF THE PROPERTY OF THE PROPE

Amounts may not add up due to rounding.

# 13.10 Notes to the Consolidated financial statements

# General information to the Consolidated financial statements

# Reporting entity and its operations

Koninklijke Philips N.V. ('Royal Philips'), incorporated and domiciled in the Netherlands, is a public limited liability company organized under Dutch Law. Philips is headquartered in Amsterdam, the Netherlands and has its registered address at High Tech Campus 52, 5656 AG Eindhoven, the Netherlands. The consolidated financial statements of Royal Philips as of December 31, 2022 comprise Royal Philips and its subsidiaries (together referred to as the 'company' or 'Philips' or the 'Group'). Philips is a leading health technology company primarily involved in diagnostic imaging, image-guided therapy, patient monitoring and health informatics, as well as in consumer health and home care.

# Basis of preparation

The Consolidated financial statements are:

- prepared in accordance with International Financial Reporting Standards (IFRS) as adopted by the European Union (EU) and comply with the statutory provisions of Part 9, Book 2 of the Dutch Civil Code. All standards and interpretations issued by the International Accounting Standards Board (IASB) and the IFRS Interpretations Committee effective 2022 have been endorsed by the EU; consequently, the accounting policies applied by Philips also comply with IFRS as issued by the IASB. These accounting policies have been applied by group entities;
- authorized for issue by the Board of Management of Royal Philips on February 21, 2023;
- · prepared under the historical cost convention, unless otherwise indicated;
- prepared on a going concern basis;
- presented in euro, which is the presentation currency;
- rounded to the nearest million euro unless stated otherwise;
- subject to rounding, whereby amounts may not add up precisely to the totals provided.

# Accounting estimates and judgments

The preparation of financial statements requires management to make a number of estimates and judgments that affect the application of accounting policies and the reporting amounts of assets and liabilities, revenues and expenses, and the disclosure of contingent assets and liabilities. Amounts recognized are based on factors that are by default associated with uncertainty. Actual results may therefore differ from estimates, Estimates and underlying assumptions are reviewed on an ongoing basis. Revision to estimates are recognized prospectively. Where applicable, the estimates and judgments of specific financial statement items are described in the respective note to the

consolidated financial statements.

The areas involving a higher degree of judgment and complexity in applying accounting principles and for which changes in the assumptions and estimates could result in significantly different results than those recorded in the consolidated financial statements are the following:

- Assessment of control (below paragraph Basis of consolidation and Interests in entities)
- · Revenue recognition (Income from operations)
- For acquisitions, the identification and valuation of acquired assets and liabilities including contingent considerations provisions (Acquisitions and divestments, Provisions)
- Determination of deferred tax assets for losses carried forward and uncertain tax positions (income taxes)
- · Assumptions used for impairment testing (Property, plant and equipment, Goodwill, Intangible assets excluding goodwill)
- Assessments of exposure to credit risk of financial instruments (Note Other financial assets, Receivables, Debt, Fair value of financial assets and liabilities, Details of treasury and other financial risks)
- · Assumptions used to determine the net realizable value of inventories (Inventories)
- Actuarial assumptions of future events that are used in calculating post-employment benefit expenses and liabilities (Post-employment benefits)
- Estimating the likelihood of a potential outflow of resources, as well as the ability to make a reliable estimate of the obligation relating to provisions and contingent liabilities (Provisions, Contingencies)

The company regularly updates its significant assumptions and estimates to support the reported amounts of assets, liabilities, income and expenses. In relation to areas of judgment and estimates as disclosed in the accounting policies, those which are primarily impacted by the macroeconomic environment include impairment testing, valuation of inventories, valuation of deferred tax balances, measurement of financial instruments and the determination of fair values (for example fair values of acquired identifiable intangible assets, contingent considerations and certain investments).

in preparing the consolidated financial statements management has considered the impact of climate change, specifically the financial impact of Phillips meeting its internal and external climate related aims, the potential impact of climate related risks and the costs incurred to pro-actively manage such risks. These considerations did not have a material impact on the financial reporting judgments, estimates or assumptions. The specific financial impacts considered include, for example: specific climate mitigation measures, such as the use of lower carbon energy sources, the costs of developing more sustainable product offerings and expenses incurred to mitigate against the impact of extreme weather conditions.

#### Accounting policles

The general accounting policies as applied throughout the financial statements are described below. Accounting policies relating to specific financial statement items are included in the respective notes to the financial statements.

# Basis of consolidation

The Consolidated financial statements comprise the financial statements of Koninklijke Philips N.W. and all subsidiaries that the company controls on a consolidated basis. Control exists when the company is exposed or has rights to variable returns from its involvement with the investee and the company has the ability to affect those returns through its power over the investee. Generally, there is a presumption that a majority of voting rights results in control. To support this presumption and in cases where Philips has less than a majority of the voting or similar rights of an investee, Philips considers all relevant facts and circumstances in assessing whether it has power over an investee, including the contractual arrangement(s) with the other vote holders of the investee, rights arising from other contractual arrangements and the company's voting rights and the company is a potential voting rights. Subsidiaries are fully consolidated from the date that control commences until the date that control ceases. All intercompany balances and transactions have been eliminated in the Consolidated financial statements. Unrealized losses are eliminated in the same way as unrealized gains, but only to the extent that there is no evidence of impairment.

# Foreign currency transactions

The financial statements of all group entities are measured using the currency of the primary economic environment in which the entity operates (functional currency). The euro (EUR) is the functional currency of the company and the presentation currency of the consolidated financial statements. Foreign currency transactions are converted into the functional currency using the exchange rates prevailing at transaction date or the valuation date in cases where items are remeasured. Gains and losses resulting from the settlement of foreign currency transactions and those resulting from the conversion of foreign currency denominated monetary assets and liabilities at period-end exchange rates are recognized in the Consolidated statements of income, except for qualifying cash flow hedges, qualifying net investment hedges and equity investments measured at fair value through OCI which are recognized in other comprehensive income.

All foreign exchange differences are presented as part of Cost of sales, apart from tax items and financial income and expense, which are recognized in the same line item as they relate to in the Consolidated statements of income.

Non-monetary assets and liabilities denominated in foreign currencies that are measured at fair value are retranslated to the functional currency using the exchange rate at the date the fair value was determined. Non-monetary items in a foreign currency that are measured based on historical cost are translated using the exchange rate at the transaction date.

# Foreign operations

The assets and liabilities of foreign operations, including goodwill and fair value adjustments arising on acquisition, are translated to euros at the exchange rates prevailing at the reporting date. The income and expenses of foreign operations are translated to euros at the exchange rates prevailing at the dates of the transactions.

Foreign currency differences arising upon translation of foreign operations into euros are recognized in Other comprehensive income and presented as part of Currency translation differences in Equity. However, if the operation is not a wholly-owned subsidiary, the proportionate share of the translation difference is allocated to Non-controlling interests.

When a foreign operation is disposed of such that control, significant influence or joint control is lost, the cumulative amount in the Currency translation differences related to the foreign operation is reclassified to the Consolidated statements of income as part of the gain or loss on disposal. When the company disposes of only part of its interest in a subsidiary that includes a foreign operation while retaining control, the respective proportion of the cumulative amount is reattributed to Non-controlling interests. When the company disposes of only part of its investment in an associate or joint venture that includes a foreign operation while retaining significant influence or joint control, the relevant proportion of the cumulative amount is reclassified to the Consolidated statements of income.

Philips operates in two economies that are considered hyperinflationary, Argentina and Turkey. The impact of the application of IAS 29, Financial Reporting in Hyperinflationary Economies, is not material for the consolidated financial statements.

# New accounting policies effective in 2022

No new IFRS accounting standards or amendments to existing standards, effective in 2022, had a significant impact on the consolidated financial statements. The company has not early adopted any standards or amendments to existing standards.

# New accounting policies effective after 2022

The IASB has issued several IFRS accounting standards, or amendments to standards, with an effective date after 2022. The company does not anticipate that the application of these standards, or amendments to standards, will have a significant effect on the consolidated financial statements upon adoption.

# Changes in presentation from the prior year

Accounting policies have been applied consistently for all periods presented in these consolidated financial statements. Certain prior-year amounts have been reclassified to

conform to the current year presentation due to immaterial organizational changes.

# Information by segment and main country

#### Accounting policies

Segment accounting policies are the same as the accounting policies applied by the company. Operating segments are components of the company's business activities about which separate financial information is available that is evaluated regularly by the chief operating decision maker (the Executive Committee of the company). The Executive Committee decides how to allocate resources and assesses performance. Reportable segments comprise the operating segments Diagnosis & Treatment businesses, Connected Care businesses and Personal Health businesses. Additionally, besides these reportable segments, segment Other contains the items innovation & Strategy, IP Royalties, Central costs, and other small items.

The Philips operating segments are Diagnosis & Treatment businesses, Connected Care businesses and Personal Health businesses, each being responsible for the management of its business worldwide. As of the first quarter of 2021 the Domestic Appliances business was presented as a discontinued operation and therefore no longer part of the Personal Health segment, The comparative results prior to that were restated to reflect the treatment of the Domestic Appliances business as a discontinued operation. Refer to Discontinued operations and assets classified as held for sale.

Philips focuses on improving people's lives through meaningful innovation. The Diagnosis & Treatment segment unites the businesses related to the goal of precision diagnosis and disease pathway selection, and the businesses related to image-guided, minimally invasive treatment. The Connected Care segment focuses on patient care solutions, advanced informatics and analytics, and patient and workflow optimization inside and outside the hospital, and aims to unlock synergies from integrating and optimizing patient care pathways, and leveraging provider-payer-patient business models. The Personal Health segment focuses on healthy living and preventative care.

The Executive Committee of Philips is deemed to be the chief operating decision maker (CODM) for segment reporting purposes pursuant to IFRS 8 'Operating Segments'. The key segmental performance measure is Adjusted EBITA, which Management believes is the most relevant measure to evaluate the results of the segments.

Philips Group

	sales	sales including intercompany	depreciation and amortization 1	Adjusted EBITA
2022				
Diagnosis & Treatment	9,168	9,471	(559)	774
Connected Care	4,403	4,441	(514)	95
Personal Health	3,626	3,684	(132)	538
Other	629	596	(397)	
Inter-segment eliminations				
Philips Group	17,827	17,827	(1,602)	1,318
			and the second of the second o	9 99 9990 0 0004400 0 000444
2021			The second secon	
Diagnosis & Treatment	8,635	8,846	(459)	1,071
Connected Care	4,573	4,617	(382)	497
Personal Health	3,429	3,462	(131)	590
Other	519	531	(350)	(105)
Inter-segment eliminations		(299)		
Philips Group	17,156	17,156	(1.323)	2.054
2020	8,175	, , , , , , , , , , , , , , , , , , ,	(536)	818
2020 Diagnosis & Treatment	5,543	8,289 5,620	(536) (414)	
2020 Diagnosis & Treatment Connected Care Personal Health				818
2020 Diagnosis & Treatment Connected Care	5,543	5,620	(414)	818 1,191
2020 Diagnosis & Treatment Connocted Care Personal Health	5,543	5,620 3,198	(414) (145)	818 1,191 433

<sup>1)</sup> Includes impairments (excluding goodwill impairment); for impairment values please refer to Property, plant and equipment and Intangible assets excluding goodwill

The term Adjusted EBITA is used to evaluate the performance of Philips and its segments. EBITA represents Income from operations excluding amortization and impairment of acquired intangible assets and impairment of goodwill. Adjusted EBITA represents EBITA excluding gains or losses from restructuring costs, acquisition-related charges and other items.

Adjusted EBITA is not a recognized measure of financial performance under IFRS. Presented in the following table is a reconciliation of Adjusted EBITA to the most directly comparable IFRS measure, Net income, for the years indicated. Net income is not allocated to segments as certain income and expense line items are monitored on a centralized basis, resulting in them being shown on a Philips Group level only.

Phillips Group

Reconcilitation from net Income to Adjusted EBITA in millions of EUR

Transcription to the contract of the contract				Personal	
	Philips Group	Diagnosis & Treatment	Connected Care	Health	Other
2022 min of the efficiency distribution of the control of the cont					
Net licome	(1,605)				
Discontinued operations, net of income taxes	(13)				
Income tax expense	(113)	Modern and an IMI II - 1991 III 1691 I			
Investments in associates, net of income taxes	2:	Line harman and the later harman			
Financial expenses	258			MEN	
Financial income	(58)				
Income from operations	[1,529}	404	(2,246)	515	[202]
Amortization and impairment of acquired intangible assets	363	143	199	15	7
[mpairment of goodwil]	1,357	27	1,331		
EBITA		573	(716)	531	(196)
Restructuring and acquisition-related charges	202	21	108		61
Other Items:	925	180	703	(4)	46
Respironics field-action provision	250		250		
Respiranics field-action running remediation costs	210		210		
R&D project impairments	134	120		3.23	
Portfolfo realignment charges	109		109		
Impaliment of assets in S&RC	39		39		45.4
Provision for public investigations tender irregularities	60				
Provisions for quality actions in Connected Care	59		59		
Bernolaing items	63	The state of the second section is a second	-24	(6)	46
Adjusted EBITA:	1,318	774	95	538	[89]

			•	Personal		
	Philips Group	Diagnosis & Treatment	Connected Care	Health	Other	
2021						
Nat Incoma	3,323	,,,,,,,,,,,,,,,,,,,,,,,,,,,,,,,,,,,,,,,				
Discontinued operations, net of income taxes	(2,711)	bearings and control control control of	m *** ** · · · · · · · · · · · · · · · ·			
Income tax expense	(103)	and the state of t		. M		
Investments in associates, net of income taxes	4			20		
Financial expenses	188					
Financial Income	(149)					
Income from operations	553	941	(722)	576	(242)	
Amortization and impairment of acquired intangible assets	322	153	148	15	6	
Impairment of goodwili	15	2	13			
EBITA	890	1,097	(562)	591	[236)	
Restructuring and acquisition-related charges	95	7	93	(1)	(5)	
Other Items:	1,069	(32)	965	-	136	
Respironics field-action provision	719	-	719 .			
Respironics field-action running remediation costs	94		94			
Provisions for quality actions in Connected Care	94		94			
Loss on divestment of business	76	C Johanne C	sector ferta and other exercises of a		76	
Remaining Items	87	(32)	5 <b>8</b>		61	
Adjusted EBITA	2,054	1,071	497	590	(105)	

Philips Group
Reconciliation from net income to Adjusted EBITA in millions of EUR

				Personal	A	
	Philips Group	Diagnosis & Treatment	Connected Care	Health	Other	
2020						
Net income	1,195					
Discontinued operations, net of income taxes	(196)					
Income tax expense	212					
Investments in associates, net of income taxes	9					
Financial expenses	202					
Financial income	(158)					
Income from operations	1,264	497	704	362	(300)	
Amortization and impairment of intangible assets	377	209	134	15	18	
Impairment of goodwill	144	-	144			
EBITA	1,784	706	982	378	(282)	
Restructuring and acquisition-related charges	195	29	97	31	37	
Other Items	299	83	112	24	81	
Adjusted EBITA	2,277	818	1,191	433	(165)	

Transactions between the segments are mainly related to components and parts included in the product portfolio of the other segments. The pricing of such transactions was at cost or determined on an arm's length basis. Phillips has no single external customer that represents 10% or more of sales.

Philips Group

Main countries in millions of EUR

.,	sales 1)	tangible and intangible assets 2)
2022		
Nettierlands (1916) in a de grafie (1916) in a francisco de la companio del la companio de la companio del la companio de la companio de la companio del la companio de la companio de la companio del la c	540	1,746
United States	7,246	12,087
China	2,193	290
lapan .	1,077	436
Gernany	821	323
United Kingdom	463	527
France.	400	249
Other countries	5,085	744
Total main countries		16,402
021		
letherfands	570	1,934
nited States	6,420	12,615
hina	2,335	283
ipan	1,073	480
ermany	839	305
nited Kingdom	481	567
rance	397	49
ther countries	5,040	753
otal main countries	17,156	16,986
020		
etherlands	404	1,926
nited States	6,580	9,080
hina	2,319	313
pan	1,113	511
ermany	980	302
nited Kingdom	509	545
aly	383	111
ther countries	5,024	906
otal main countries	17,313	13,594

# Discontinued operations and assets classified as held for sale

# Accounting policies

Non-current assets (or disposal groups) are classified as held-for-sale if their carrying amounts are expected be recovered through a sale transaction rather than through continuing use. Non-current assets (or disposal groups) classified as held-for-sale are measured at the lower of their carrying amount or the fair value less costs of disposal. Depreciation or amortization of an asset ceases when it is classified as held-for-sale, When non-current assets (or disposal groups) are classified as held-for-sale, comparative balances prior to such date are not represented in the Consolidated balance sheets.

The sales are reported based on country of destination.
 Consists of Property plant and equipment, Intangible assets excluding goodwill and Goodwill

#### Discontinued operations

A discontinued operation is a component of the company that has either been disposed of or is classified as held-for-sale and represents a separate major line of business or geographical area of operations or is a part of a single coordinated plan to dispose of a separate major line of business or geographical area of operations. Any gain or loss from disposal, together with the results of these operations until the date of disposal, are reported separately as discontinued operations in the Consolidated statements of income.

The financial information of discontinued operations is excluded from the respective captions in the Consolidated financial statements and related notes for all periods presented. Comparatives are re-presented for presentation of discontinued operations in the Consolidated statements of income and Consolidated statements of cash flows.

#### Accounting estimates and judgments

The determination of the fair value less costs of disposal involves the use of estimates and assumptions that tend to be uncertain. Circumstances to which these adjustments may relate include resolution of uncertainties that arise from the terms of the disposal transaction, such as the resolution of purchase price adjustments and indemnifications, resolution of uncertainties that arise from and are directly related to the operations of the component before its disposal, such as environmental and assurance-type product warranty obligations retained by the company, and the settlement of employee benefit plan obligations provided that the settlement is directly related to the disposal transaction.

In 2020, 2021 and 2022 Discontinued operations consist primarily of the Domestic Appliances business. The following table summarizes the results of discontinued operations, net of income taxes, reported in the consolidated statements of income.

Philips Group Discontinued operations, net of income taxes in millions of EUR

	2020	2021 2022
Domestic Appliances Other	206	2,698 3 13 10
Discontinued operations, net of income taxes	196	

#### Discontinued operations: Domestic Appliances

In 2022, net results from discontinued operations for Domestic Appliances was EUR 3 million.

On March 25, 2021, Philips signed an agreement to sell its Domestic Appliances business to global investment firm Hillhouse Investment. Since the first quarter of 2021, the Domestic Appliances business is presented as a discontinued operation, and comparative results have been restated to reflect the treatment of the Domestic Appliances business as a discontinued operation, because the sale of the Domestic Appliances business constitutes the discontinuance of a major line of business from the Personal

The following table summarizes the results of Domestic Appliances included in the Consolidated statements of income as a discontinued operation.

Results of Domestic Appliances in millions of EUR

	2020	2021 2022
Sales	2,222	1,516 6
Costs and expenses	{1,944}	(1,322) (2)
Income from operations	279	194 4
Result on the sale of discontinued operations		3,241 1
Income before tax	279	3,435 5
Income tax expense ()	(72)	6(z)
Income tax related the sale of discontinued operations		(743)
Results from discontinued operations	206	2,698 3

<sup>&</sup>lt;sup>3)</sup>The income tax expense from discontinued operations is calculated based on the separate return method, as if Domestic Appliances was filing its own separate tax returns.

Costs of EUR 64 million incurred in relation to the separation of the Domestic Appliances business in 2021 have been accounted for in continuing operations, because these costs reflect expenses incurred by Royal Philips in the divestment process and are not considered representative of the core business results of the Domestic Appliances

On September 1, 2021, the company completed the sale of the Domestic Appliances business and recognized a transaction gain before tax of EUR 3,241 million. Philips received consideration of EUR 4,041 million, which is based on an enterprise value of EUR 3,850 million, increased by an amount of EUR 191 million for closing adjustments related to working capital and net indebtedness. The transaction gain before tax is the net effect of (i) the EUR 4,041 million consideration (ii) less the derecognition of net assets employed of EUR 715 million (iii) less transaction related costs of EUR 16 million, (iv) less the release of cumulative translation losses of EUR 69 million included in Other comprehensive income. The income tax charges related to the divestment process was EUR 743 million, resulting in an after-tax transaction gain of EUR 2,499 million. The income tax charge represents the consolidated tax expense resulting from asset transactions completed as part of the disentanglement of the business in anticipation of its sale, a significant portion of which relates to taxes payable in the Netherlands. In addition, Philips and the buyer entered into a 15-year brand license agreement with future annual payments that represents an estimated net present value of approximately EUR 0.7 billion, which will be received and recognized over time.

# Discontinued operations: Other

Certain costs related to other divestments, which were previously reported as discontinued operations, resulted in a net gain of EUR 10 million in 2022, a net gain of EUR 13 million in 2021 and a net loss of EUR 10 million in 2020.

# Discontinued operations cash flows

The following table presents the net cash provided by (used for) discontinued operations reported in the Consolidated statements of cash flows.

# Net cash provided by (used for) discontinued operations in millions of EUR

	2020	2021 2022
Net cosh provided by (used for) operating activities	129	85
Net cash provided by (used for) investing activities		3,319
Net cask provided by (used for) discontinued operations	129	3,403 (12)

In 2022, net cash used for discontinued operations was EUR (12) million and consisted primarily of cash flows related to the tax claims from the previously divested business.

In 2021, net cash provided for discontinued operations was EUR 3,403 million and consisted primarily of the net cash inflow of EUR 3,319 million from the sale of the Domestic Appliances business on September 1, 2021.

In 2020, net cash provided for discontinued operations was EUR 129 million and consisted primarily of cash flows provided by operating activities of the Domestic Appliances business, partly offset by advance income tax payments amounting to EUR 78 million

# Assets classified as held for sale

As of December 31, 2022, assets held for sale consists of property, plant and equipment mainly related to the APAC Center Singapore building. The sale was finalized in January

As of December 31, 2021, assets held for sale consists of property, plant and equipment mainly related to the APAC Center Singapore building.

#### Acquisitions and divestments

#### Accounting policies

#### Acquisitions

The company accounts for business combinations using the acquisition method when control is transferred to the group. The consideration transferred in the acquisition is generally measured at fair value, as are the identifiable net assets acquired and the liabilities assumed. Transaction costs are expensed as incurred. Any contingent consideration is measured at fair value at the acquisition date and is initially presented in Long-term provisions. When the timing and amount of the consideration become more certain, it is reclassified to Accrued liabilities. If the contingent consideration that meets the definition of a financial instrument is classified as equity, it is not remeasured and settlement is accounted for within equity. Otherwise, subsequent changes in the fair value of the contingent consideration are recognized in the Consolidated statements of become

Changes to the initial fair value of the acquired assets and liabilities, based on new information about the circumstances at the acquisition date, can be made up to twelve months after the acquisition date.

#### Divestments

Upon loss of control, the company derecognizes the assets and liabilities of the subsidiary, any non-controlling interests and the other components of equity related to the subsidiary. Any surplus or deficit arising from the loss of control is recognized in the Consolidated statements of income. If the company retains any interest in the previous subsidiary, such interest is measured at fair value at the date the control is lost. Subsequently it is accounted for as either an equity-accounted investee (associate) or as a financial asset, depending on the level of influence retained. Further information on loss of control can be found in Discontinued operations and assets classified as held for sale.

#### Accounting estimates and judgments

Intangible assets acquired in a business acquisition and the financial liability related to non-controlling interest are measured at fair value at the date of the acquisition.

To determine the fair value of intangible assets at the acquisition date, estimates and assumptions are required. The valuation of the identifiable intangible assets involves estimates of expected sales, earnings and/or future cash flows and require use of key assumptions such as discount rate, royalty rate and growth rates.

Estimates are also applied when determining the fair value of legal cases and tax positions in the acquired entity. The fair value is based on estimates of the likelihood, the expected timing and the amount of the potential cash outflow. Provisions for legal cases and non-income tax positions are recognized at fair value even if it is not probable that an outflow will be required to settle the obligation. After initial recognition and until the liability is settled, cancelled or expired, the liability is measured at the higher of the amount that would be recognized in accordance with IAS 37 'Provisions, contingent liabilities and contingent assets' and the initial liability amount. For income tax positions, the company applies IAS 12 'Income Taxes', which requires recognition of provisions only when the likelihood of cash outflow is considered probable.

#### 2022

#### Acquisitions

In 2022 Philips completed three acquisitions. The acquisitions involved aggregated net cash outflow of EUR 359 million and contingent consideration of EUR 96 million measured at fair value. Upon acquisition, the company recognized aggregated Goodwill of EUR 307 million, Other Intangible assets of EUR 179 million, Deferred tax assets of EUR 20 million and Deferred tax liabilities generated from the intangible assets of EUR 43 million.

Vesper Medical Inc. (Vesper) was the most notable acquisition and is discussed below. The remaining two acquisitions involved aggregated net cash outflow of EUR 139 million and contingent consideration of EUR 61 million measured at fair value. The two acquisitions resulted in aggregated Goodwill of EUR 130 million, Other intangible assets of EUR 95 million and Deferred tax liabilities of EUR 23 million.

The opening balance sheet positions reflect the preliminary determination of the fair value of identifiable assets acquired and liabilities assumed with the acquisitions. The final determination of the fair values will be completed in 2023. As of December 31, 2022, the valuation studies necessary to determine the fair value of the intangible assets and the valuation of goodwill are preliminary.

Since the respective acquisition dates through December 31, 2022, the contribution to sales to third parties and net income of the three acquired entities was not material. The sales and net income of the combined entities would not differ materially from these amounts if the acquisition date had been January 1, 2022. Acquisition-related costs were not material.

# Vespe

On January 11, 2022, Philips acquired all shares of Vesper for an amount of EUR 227 million in cash and EUR 34 million contingent consideration at fair value. Vesper, headquartered in Wayne, Pennsylvania, US, is a medical technology company that develops minimally-invasive peripheral vascular devices. The company is developing the Vesper DUO Venous Stent System®, commercialization of which is estimated to start after approval by the US Food and Drug Administration (FDA), expected in 2024. The Vesper DUO Venous Stent System® consists of venous stents intended to treat deep venous obstruction. It provides physicians with a modular portfolio to customize therapy, restore venous flow, and resolve the painful symptoms of deep venous disease for the broad range of patients suffering from chronic venous insufficiency. As of the acquisition date, Vesper forms part of the Image-Guided Therapy business portfolio of the Diagnosis & Treatment segment.

The condensed opening balance sheet of Vesper was as follows:

#### Philips Group Opening balance sheet in millions of EUR

Acceptable of the second of th
Vesper Medical II
Assets Intangible assets excluding goodwill Deferred lax assets
Deferred tax assets  Cash
Total Assets
Liabilities  Accounts payable and other payables  Deferred tax liabilities
Deferred tax habilities  [ Total Idabilities ]  [ Total Idabilities ]  [ Total Identifiable net assets at fair value
Total identifiable net assets at fair value
Goodwill arising on acquisition
Total purchase consideration 2
Of which
Purchase consideration transferred
Confinent consideration

Goodwill recognized in the amount of EUR 177 million mainly represents revenue synergies expected from the combination of Philips' peripheral vascular portfolio and Vesper's venous stenting solution to address the root cause of chronic deep venous disease (DVD). Strong clinical synergies between Vesper's innovative stenting solution and Philips' existing peripheral vascular offering will help to better support clinicians to decide, guide, treat and confirm during the procedure, thereby enhancing patient care. Vesper Goodwill is not tax-deductible.

The majority of the Intangible assets balance relates to capitalized development costs, the fair value of which is determined using the multi-period excess earnings method, which is a valuation technique that estimates the fair value of an asset based on market participants' expectations of the cash flows associated with that asset over its remaining useful life. The fair value of capitalized development costs is based on an estimate of positive future cash flows associated with incremental profits related to excess earnings, discounted at a rate of 12.0%. Capitalized development costs are tested for impairment on an annual basis until FDA approval is obtained and the asset is reclassified to an intangible asset that is depreciated over its economical useful life.

The contingent consideration arrangement requires Philips to pay the former owners of Vesper up to a maximum undiscounted amount of EUR 44 million contingent upon FDA approval of the Vesper DUO Venous Stent System. The fair value of the contingent consideration arrangement of EUR 34 million has been estimated by calculating the present value of the future expected cash flows. The estimate is based on a discount rate of 12% and assumed probability adjusted likelihood of FDA approval at a certain point in time.

#### Divestments

During 2022 Philips completed two divestments that were not material.

#### 2021

#### Acquisitions

In 2021 Philips completed two acquisitions, BioTelemetry, Inc. and Capsule Technologies, Inc., that involved aggregated net cash outflow of EUR 2,824 million. Including final purchase price adjustment processed in the course of 2022, the company recognized aggregated Goodwill of EUR 2,113 million, Other intangible assets of EUR 840 million and related Deferred tax liabilities of EUR 206 million.

The condensed opening balance sheets of BioTelemetry and Capsule Technologies were as follows:

#### Opening balance sheet in millions of EUR

	At acquisition date			
	BioTelemetry	Capsule Technologies		
Assets	generalistic in management of the general management in the second of the second in th			
Intangible assets excluding goodwill	623	217		
Property, plant and equipment	42	11		
Other non-current assets	48			
Deferred tax assets	77	17		
Inventories	11	11		
Receivables and other current assets	75	97		
to be a marked to the production of the control of the production of the product of the section of the product and a limit of Cash	205	19		
Total Assets	1,082	371		
No. 1 Control of the	**************************************			
Liabilities				
Accounts payable and other payables	(278)	(98)		
Deferred tax   abil ties	(160)	(46)		
Long-term liabilities	(82)	(11)		
Acquired provision for contingent considerations	(16)			
1.4 (19)	[536]	(155)		
Total Liabilities				
iotal (Jabilities				
	547	217		
iotal Liabilities  Total klentiflable net assets at fair value  Goodwill arising on acquisition	547 1,790	217		

# BioTelemetry

On February 9, 2021, Philips successfully completed a tender offer to acquire all issued and outstanding shares of BioTelemetry, Inc. for USD 72 per share. As a result, BioTelemetry shares were delisted from NASDAQ. The total equity purchase price and the settlement of stock option rights, including BioTelemetry's cash and debt, involved an amount of EUR 2,132 million and EUR 172 million equity awards consideration paid to employees after the acquisition day.

BioTelemetry, headquartered in Malvern, Pennsylvania, is a leading US-based provider of remote cardiac diagnostics and monitoring solutions. BioTelemetry offers a complete range of clinically validated ambulatory cardiac diagnostics and monitoring services: Short term Holter monitoring services, Long-term Holter monitoring services, Event recorder services, and Mobile Cardiac Outpatient Telemetry (MCOT) services. The acquisition of BioTelemetry is a strong fit with Philips' cardiac care portfolio, and its strategy to transform the delivery of care along the health continuum with integrated solutions. BioTelemetry, forms part of the Connected Care segment.

Goodwill recognized in the amount of EUR 1,790 million mainly represents revenue synergies expected from the combination of Philips' cardiac care portfolio and its strategy to transform the delivery of care along the health continuum with integrated solutions, and BioTelemetry complete range of clinically validated ambulatory cardiac diagnostics and monitoring services. BioTelemetry Goodwill is not tax-deductible.

The majority of the Intangible assets balance relates to the Customer relationships asset, the fair value of which is determined using the multi-period excess earnings method, which is a valuation technique that estimates the fair value of an asset based on market participants' expectations of the cash flows associated with that asset over its remaining useful life. The fair value of the Customer relationships asset is based on an estimate of positive future cash flows associated with incremental profits related to excess earnings, discounted at a rate of 10.0%. The amortization period of the Customer relationships asset is 14 years. Receivables and other current assets reflect the best estimate at the acquisition date of the contractual cash flows expected to be received.

Since the acquisition date through December 31, 2021, the contribution to sales to third parties and net income of BioTelemetry was EUR 387 million and EUR 32 million loss, respectively. The sales and net income would not differ materially from these amounts if the acquisition date had been on January 1, 2021.

In 2021, acquisition-related costs of EUR 40 million were mainly recognized in General and administrative expenses.

# Capsule Technologies

On March 4, 2021, Philips acquired all shares of Capsule Technologies, Inc. for an amount of EUR 520 million in cash. Capsule Technologies, headquartered in Andover, Massachusetts, is a leading provider of medical device integration and data technologies for hospitals and healthcare organizations. Capsule Technologies offers a leading vendor-neutral Medical Device Information Platform with a software-as-a-service business model. The acquisition of Capsule Technologies is a strong fit with Philips' strategy to transform the delivery of care along the health continuum with integrated solutions. Capsule Technologies, forms part of the Connected Care segment.

Goodwill recognized in the amount of EUR 322 million mainly represents revenue synergies expected from the combination of Philips' industry-leading portfolio of real-time patient monitoring, therapeutic devices, telehealth, informatics and interoperability solutions and Capsule's leading Medical Device Information Platform, connected through Philips' secure vendor-neutral cloud-based HealthSuite digital platform. Capsule Technologies Goodwill is not tax-deductible.

The majority of the Intangible assets balance relates to the Customer relationships asset, the fair value of which is determined using the multi-period excess earnings method,

which is a valuation technique that estimates the fair value of an asset based on market participants' expectations of the cash flows associated with that asset over its remaining useful life. The fair value of the Customer relationships asset is based on an estimate of positive future cash flows associated with incremental profits related to excess earnings, discounted at a rate of 12.0%. The amortization period of the Customer relationships asset is 17 years.

Receivables and other current assets reflect the best estimate at the acquisition date of the contractual cash flows expected to be received.

Since the acquisition date through December 31, 2021, the contribution to sales to third parties and net income of Capsule was EUR 75 million and EUR 10 million loss, respectively. The sales and net income would not differ materially from these amounts if the acquisition date had been on January 1, 2021.

In 2021, acquisition-related costs of EUR 11 million were mainly recognized in General and administrative expenses.

#### Directments

During 2021 Philips completed three divestments. On September 1, 2021, Philips sold its Domestic Appliances business to global investment firm Hillhouse Investment. For further details on this transaction, refer to note Discontinued operations and assets classified as held for sale.

In addition, the company completed the divestment of the PERS business on June 30, 2021 and completed the divestment of a small business of segment Other on September 17, 2021. As part of PERS divestment, Phillips acquired shares in the buyer Connect America Investment Holdings, LLC with a value of EUR 40 million. The investment is classified as a financial asset measured at Fair Value through Other Comprehensive Income (FVTOCI) and is reported as part of Other non-current financial assets. The divestment resulted in a loss of EUR 75 million, which is included in Other Business Expenses in the Statement of Income.

# Interests in entities

#### Accounting policies

Associates are all entities over which the company has significant influence, but not control or joint control. Significant influence is presumed with a shareholding of between 20% and 50% of the voting rights.

Investments in associates are accounted for using the equity method of accounting and are initially recognized at cost. The carrying amount of an investment in associate includes the carrying amount of goodwill identified on acquisition. An impairment loss on such investment is allocated to the investment as a whole.

The company's share of the net income of these associates is included in Investments in associates, net of income taxes, in the Consolidated statements of income, after adjustments to align the accounting policies with those of the company. Dilution gains and losses arising from investments in associates are recognized in the Consolidated statements of income as part of Investments in associates, net of income taxes. Impairment losses and gains or losses on sale of investments are recorded in the Consolidated statements of income, more specifically on the line item 'Investments in associates, net of income taxes'.

When the company's share of losses exceeds its interest in an associate, the carrying amount of that interest is reduced to zero and recognition of further losses is discontinued except to the extent that the company has an obligation or made payments on behalf of the associate.

The nature of the company's interests in its consolidated entities and associates, and the effects of those interests on the company's financial position and financial performance are discussed below.

#### Group companies

Below is a list of material subsidiaries as of December 31, 2022 representing greater than 5% of either the consolidated group Sales, income from operations or income from continuing operations (before any intra-group eliminations) of Group legal entities. All of the entities are fully consolidated in the group financial statements.

# Philips Group

Interests in group companies in alphabetical order by country

Legal entity name Principal co	untry of husiness
Legal entry name	3.6. 3.9. 3.223.232.232
Philips (China) Investment Company Ltd.	China
the same that th	
Philips Medizin Systeme Böblingen GmbH	Germany !}
will have a contract the contra	
Philips Japan, Ltd.	Japan
The state of the s	
Philips Consumer Lifestyle B.V.	Netherlands
proprietation and the second of the second o	
Philips Oral Healthcare B.V.	Netherlands
	11. 15. 1 64.4
Philips Ultrasound LLC	United States
200 particular and the second	United States
Philips North America LLC	Ottree states
Self-self-self-self-self-self-self-self-s	United Chairs
Philips USA Export Corporation	United States

<sup>&</sup>lt;sup>13</sup> Application of Sec. 264 [3] and Sec. 264b HGB. [German Commercial Code) for fully consolidated legal entities: Philips GmbH, Hamburg: Philips Medical Systems DMC GmbH, Hamburg: Respironics Deutschland GmbH & Co. KG. München; Philips Medizin Systeme Hofhelm-Waliau GmbH, Hamburg: Philips Medizin Systeme 8öblingen GmbH, Böblingen; TomTec Imaging Systems GmbH, Unterschleißheim; Forecare GmbH, Ratingen.

# Information related to non-controlling interests

As of December 31, 2022, four consolidated subsidiaries are not wholly owned by Phillips (December 31, 2021; four). in 2022, Sales to third parties and Net income for these subsidiaries in aggregate are EUR 472 million (December 31, 2021: EUR 522 million) and EUR 28 million (December 31, 2021: EUR 39 million), respectively.

# Investments in associates

Philips has investments in a number of associates. During 2022, Philips purchased eight investments in associates for a total amount of EUR 256 million. The most notable investment was a EUR 172 million investment in B-SOFT Co, Ltd, a China-based IT supplier for the medical and health sectors, listed on the stock exchange in Shenzhen. Philips acquired only a 10% interest, but determined that it is able to exercise significant influence amongst others due to its representation on B-SOFT's Board of Directors. None of these investments are regarded as individually material from the point of view of the consolidated financial statements.

In 2022, Philips recorded an Impairment of EUR 66 million in relation to its Interest in Candid Care Co. As part of the acquisition of Affera, Inc. by Medtronic plc in August 2022, the company sold its investment in Affera to Medtronic and recorded a gain of EUR 84 million on the sale.

Cumulative translation adjustments related to investments in associates were EUR 22 million as of December 31, 2022 (2021: EUR 32 million).

# Involvement with unconsolidated structured entities

Philips founded three Philips Medical Capital (PMC) entities, in the United States, France and Germany, in which Philips holds a minority interest. Philips Medical Capital, LLC in the United States is the most significant entity. PMC entities provide healthcare equipment financing and leasing services to Philips customers for diagnostic imaging equipment, patient monitoring equipment, and clinical IT systems.

The company concluded that it does not control, and therefore should not consolidate the PMC entities. In the United States, PMC operates as a subsidiary of De Lage Landen Financial Services, Inc. The same structure and treatment is applied to the PMC entities in the other countries, with other majority shareholders. Operating agreements are in place for all PMC entities, whereby acceptance of sales and financing transactions resides with the respective majority shareholder. After acceptance of a transaction by PMC, Philips transfers control and does not retain any obligations towards PMC or its customers, from the sales contracts.

As of December 31, 2022, Philips' shareholding in Philips Medical Capital, LLC had a carrying value of EUR 29 million (December 31, 2021: EUR 27 million).

The company does not have any material exposures to losses from interests in unconsolidated structured entities other than the invested amounts.

# 6 Income from operations

#### Accounting policies

#### Revenue recognition

The company recognizes revenue when it transfers control over a good or service to a customer, in an amount that reflects the consideration (i.e., transaction price) to which the company expects to be entitled to in exchange for the good or service. The consideration expected by the company may include fixed and/or variable amounts which can be impacted by sales returns, trade discounts and volume rebates. The company adjusts the consideration for the time value of money if the period between the transfer of the promised goods or services to the customer and payment by the customer exceeds six months.

Transfer of control varies depending on the individual terms of the contract of sale. For consumer-type products in the segment Personal Health businesses, control is transferred when the product is shipped and delivered to the customer and title and risk have passed to the customer (depending on the delivery conditions) and acceptance of the product has been obtained.

Revenues from transactions relating to distinct goods or services are accounted for separately based on their relative stand-alone selling prices. The stand-alone selling price is the price that would be charged for the goods or service in a separate transaction under similar conditions to similar customers. The transaction price is determined (considering variable considerations) and allocated to performance obligations based on their relative stand-alone selling prices. These transactions mainly occur in the segments Diagnosis & Treatment businesses and Connected Care businesses and include arrangements that require subsequent installation and training activities to make distinct goods operable for the customer. As such, the related installation and training activities are part of equipment sales rather than separate performance obligations. Revenue is recognized when the performance obligation is satisfied, i.e., when the installation has been completed and the equipment is ready to be used by the customer in the way contractually agreed.

Variable consideration is included in the transaction price to the extent that it is highly probable that a significant reversal in the amount of cumulative revenue recognized will not occur once associated uncertainties are resolved. Such assessment is performed on each reporting date to check whether it is constrained. For products for which a right of return exists during a defined period, revenue recognition is determined based on the historical pattern of actual returns, or in cases where such information is not available, revenue recognition is postponed until the return period has lapsed. Return policies are typically based on customary return arrangements in local markets. A provision is recognized for assurance-type product warranty at the time of revenue recognition and reflects the estimated costs of replacement and free-of-charge services that will be incurred by the company with respect to the products sold. For certain products, the customer has the option to purchase the warranty separately, which is considered a separate performance obligation on top of the assurance-type product warranty. For such warranties which provide distinct service, revenue recognition occurs on a straight-line basis over the extended warranty contract period.

In the case of loss under a sales agreement, the loss is recognized immediately.

#### Sale of goods

Revenues are recognized at a point in time when control of the goods passes to the buyer, based on the allocation of the transaction price to the performance obligation.

#### Revenue from services

Revenues are recognized over time as the company transfers control of the services to the customer which is demonstrated by the customer simultaneously receiving and consuming the benefits provided by the company. The amount of revenues is measured by reference to the progress made towards complete satisfaction of the performance obligation, which in general is evenly over time. Service revenue related to repair and maintenance activities for goods sold is recognized ratably over the service period or as services are rendered.

# income from royalties

Royalty income from brand license arrangements and from intellectual property rights, such as technology licenses or patents, is recognized on an accrual basis in accordance with the substance of the relevant agreement.

# Shipping and handling

Expenses incurred for shipping and handling are mainly recorded as cost of sales. When shipping and handling are part of a project and billed to the customer, then the related expenses are recorded as cost of sales. Shipping and handling related to sales to third parties are partly recorded as selling expenses. When shipping and handling billed to customers are considered a distinct and separate performance obligation, the fees are recognized as revenue and costs included in cost of sales.

# Other business income (expenses)

Other business income (expenses) includes gains and losses on the sale of property, plant and equipment, gains and losses on the sale of businesses as well as other gains and losses not related to the company's operating activities.

# Government grants

Grants from governments are recognized at their fair value when there is a reasonable assurance that the grant will be received and the company will comply with the conditions. Grants related to costs are deferred in the consolidated balance sheet and recognized in the consolidated statement of income as a reduction of the related costs that they are intended to compensate. Grants related to assets are deducted from the cost of the asset and presented net in the consolidated balance sheets.

# Accounting estimates and Judgments

# Sales-related accruals

The company has sales promotions-related agreements with distributors and retailers designed to promote the sale of products. Among the programs are arrangements under which rebates and discounts can be earned by the distributors and retailers by attaining agreed upon sales levels, or for participating in specific marketing programs.

Management estimates the sales-related accruals associated with these arrangements based on a combination of historical patterns and future expectations regarding which promotional targets are expected to be met by distributors and retailers. Accrued customer rebates are presented as other current liabilities, unless there is a right to offset against the respective accounts receivable.

A breakdown by nature of the income (loss) from operations is as follows:

# Philips Group Sales and costs by nature in millions of EUR

Sales and costs by nature in millions of EUR		
	2020	2021
Sales	17,313	17,156
Costs of materials used	(4,221)	(4,142) (4,320)
Employee benefit expenses	(6,289)	(6,246) (6,952)
Depreciation and amortization 4	(1,462)	(1,323) (1,602)
impairment of goodwill	[144]	(15) [1,357]
Shipping and handling	(554)	(645) (756)
Advertising and promotion	(696)	(752) (739)
Lease expenses	(34)	(19) (39)
Gilter operational costs	(2,741)	(3,524) (3,609)
Other business income (expenses)	92	63
Income from operations	1,264	553 (1,529)

<sup>&</sup>lt;sup>13</sup> Includes impairments; for impairment values please refer to Property, plant and equipment and intangible assets excluding goodwill

# Sales composition and disaggregation

For information related to sales on a segment and geographical basis, refer to information by segment and main country,

Philips Group Sales composition in millions of EUR

	2020	2021 2022
Goods	12,491	11,981 12,139
Services	4,058	4,374 4,878
Royaltles	301	383 419
Total sales from contracts with customors	16,851	16,738 17,435
Sales from other sources	462	418 391
Total sales	17,313	17,156 17,827

Total sales from other sources mainly relates to leases, including sublease income from right-of-use assets and related services of EUR 258 million (2021: EUR 293 million 2020: EUR 325 million). Sales represent revenue from external customers.

As of December 31, 2022, the aggregate amount of the transaction price allocated to remaining performance obligations from a sale of goods and services was EUR 16.57 million. The company expects to recognize approximately 50% of the remaining performance obligations within 1 year. Revenue expected to be recognized beyond 1 year is mostly related to longer term customer service and software contracts.

Sales over time represent services and Other also includes royalties over time (2022: EUR 292 million 2021: EUR 200 million 2020: EUR 211 million).

Disaggregation of Sales per segment in millions of EUR

Transferring contracting the manufacture of the contraction of the con
Sales at a Sales at a Sales (com Sales from
point in time Deer time contracts with customers other sources sales
Diagnosis & Treatment 5,565 3,547 9,112 56 9,168
Connected Care 2,603 1,266 4,068 335 4,403
Personal Health 3,615 11 3,626 3,626
Other 279 348 629 629
Philips Group 12,263 5,172 17,435 391 17,827

Philips Group Disaggregation of Sales per segment in millions of EUR

		2021					
		Sales at a pint in time	Sales over time	Total sales from contracts with customers	Sales from other sources	Total sales	
Diagnosis & Treatment		5,408	3,177	E,583	52	8,635	
Connected Care		3,116	1,090	4,207	366	4,573	
Personal Health		3,423	6	3,429		3,429	
Other	2. 2. 2. 2. 2. 2. 2. 2. 2. 2. 2. 2. 2. 2	194	323	518		519	
Phillips Group		12,142	4,596	16,738	418	17,156	

Philips Group Disaggregation of Sales per segment in militons of EUR

The state of the s	2020				
	Sales at a	Sales over time	Total sales from contracts with customers	Sales from other sources	Total sales
Diagnosis & Treatment	5,133	2,997	8,129	46	8,175
Connected Care	4,183	943	5,126	417	5,543
Personal Health	3,195	4	3,199		3,199
Other	69	• 327	396		396
Philips Group	12,580	4,271	16,851	462	17,313

Philips Group Disaggregation of Sales per geographical cluster in millions of EUR

2022
Sales at a Sales Total sales from Sales from Total
point in time over time contracts with customers other sources sales
Western Europe 2,387 1,183 3,572 31 3,603
North America 4,889 2,612 7,502 66 7,588
Other mature geographies 972 399 1,369 274 1,663
Total mature geographies 8,248 4,194 12,443 390 12,833
Growth geographies 4,015978 4,992 1 4,993
Sales 12,263 5,172 17,435 391 17,827

Philips Group
Disaggregation of Sales per geographical cluster in millions of EUR

and the commence of the control of the state	2921				
	Sales at a point in time	Sales over time	Total sales from contracts with customers	Sales from other sources	Total sales
Western Europe	2,537	1,087	3,624	21	3,645
North America	4,427	2,268	6,695	86	6,781
Other mature geographies	1,000	385	1,386	309	1,694
Total mature geographies	7,964	3,741	11,705	415	12,120
Growth geographies	4,178	856	5,033	3	5,036
Sales	12,142	4,596	16,739	418	17,156

Philips Group
Disaggregation of Sales per geographical cluster in millions of EUR

			2020		
	Sales at a point in time	Sales over time	Total sales from contracts with customers	Sales from other sources	Total sales
Western Europe	2,747	936	3,682	19	3,702
North America	4,654	2,135	6,789	95	6,884
Other mature geographies	1,035	373	1,408	342	1,750
Total mature geographies	8,435	3,444	11,879	457	12,336
Growth geographies	4,145	828	4,972	5	4,977
Sales	12,580	4,271	16,851	462	17,313

#### Costs of materials used

Cost of materials used represents the inventory recognized in cost of sales.

#### Employee benefit expenses

Philips Group Employee benefit expenses in millions of EUR

	2020	2021 2022
Salaries and wages excluding share-based compensation	5,085	5,014 5,594
Share-based compensation	119	115 104
Post-employment benefit costs	418	396 439
Other social security and similar charges:		21 H. A.
Required by law	556	529 590
Voluntary	111	192 225
Employee benefit expenses	6,289	6,246 6,952

The employee benefit expenses relate to employees who are working on the payroll of Philips, both with permanent and temporary contracts.

For further information on post-employment benefit costs, refer to Post-employment benefits.

For details on the remuneration of the members of the Board of Management and the Supervisory Board, refer to Information on remuneration.

#### Employees

The average number (full-time equivalents, or FTEs) of employees by category is summarized as follows:

# Philips Group

Employees by category in FTEs

	2020	2021 2022
Production	35,482	38,618 39,742
Research & development	10,812	10,751 11,690
Other	22,474	22,543 23,019
Employees	68,769	71,912 74,451
Third party workers	4,998	4,533 4,086
Philips Group	73,767	76,445 78,538

Employees consist of those persons working on the payroll of Philips and whose costs are reflected in employee benefit expenses. Other consists of employees in commercial, general and administrative functions. Third party workers consist of personnel hired on a per-period basis, via external companies.

#### Philips Group

Employees by geographical location in FTEs

to the first the second of	2020	2021 - 2022
Netherlands	11,146	11,142 11,180
Other countries	62,621	65,303 - 67,357
Philips Group	73,767	76.445 78.538

# Depreciation and amortization

Depreciation of property, plant and equipment and amortization of intangible assets, including impairments, are as follows:

Philips Group Depreciation and amortization <sup>31</sup> in millions of EUR

	2020	2021 2022
Depreciation of property, plant and equipment	691	630 711
Amortization of software	76	88
Amortization of other intangible assets	377	322
Amortization of development costs	319	784 411
Depreciation and amortization	1,462	1,323 1,602

<sup>1)</sup> Includes impairments; for impairment values please refer to Property, plant and equipment and Intangible assets excluding goodwill

Depreciation of property, plant and equipment is mainly included in cost of sales. Amortization of software is mainly included in general and administration expenses. Armortization of other intangible assets is included in selling expenses for brand names and customer relationships and is included in cost of sales for technology based and other intangible assets. Amortization of development costs is included in research and development expenses.

# Impairment of goodwill

During 2022, EUR 1,331 million of goodwill impairment charges were recorded in the Sleep & Respiratory Care business, due to revisions to the expected future cash flows. In addition, a EUR 27 million goodwill impairment was recognized in the Precision Diagnosis Solutions business. For further information refer to note Goodwill.

# Shipping and handling

Shipping and handling costs are included in cost of sales and selling expenses in the Consolidated statements of income.

# Advertising and promotion

Advertising and promotion costs are included in selling expenses in the Consolidated statements of income.

# Lease expense

Lease expense relates to short-term and low value leases.

# Other operational costs

Other operational costs contain items which are dissimilar in nature and individually insignificant in amount to disclose separately. These costs contain among others expenses for outsourcing services, mainly in Information Technology and Human Resources, third party workers, consultants, warranty, patents, costs for travelling and external legal service. Government grants of EUR 103 million were recognized as cost reduction in 2022 (2021: EUR 104 million 2020: EUR 98 million). The grants mainly relate to research and development activities and business development. The increase in other operational costs 2021 versus 2020 is mainly due to the Respironics field action provision, For more details refer to Provisions .

# Audit and audit-related fees

The following table shows the fees attributable to the fiscal years 2020, 2021 and 2022 for services rendered by the external auditors.

	2020			2021		2022	
	EY NL 1)	EY Network	Total	EY NL 1)	EY Network	Total	EY NC 11 Network Jotal
Audit fees	9.0	5.6	14.6	10.3	5.4	15.7	8.9 5.5 14.4
consolidated financial statements	9.0	2.9	11.9	10.3	2.7	13.0	B.9 3.0 11.9
statutory financial statements		2.7	2.7		2.7	2.7	2.5 2.5
Audit-related fees <sup>2)</sup>	2.2	0.5	2.7	0.6	0.3	0.9	0.7 0.2 0.9
divestment	1.5	0,2	1.7				
sustaina bility assurance	0.5		0.5	0.5		0.5	0.6
other	0.2	0.3	0.5	0.1	0.3	0.4	0.1 0.2 0.3
Tax fees All other fees							
Fees	11.2	6.1	17.3	10.9	5.7	16.5	9.6 5.7 15.3

<sup>1)</sup> Ernst & Young Accountants LLP

#### Other business income (expenses)

Other business income (expenses) consists of the following:

Philips Group Other business income (expenses) in millions of EUR

THE THE THE THE TWO IS AND ADMINISTRATION OF THE PROPERTY OF THE	2020	2021 2022
Result on disposal of businesses:		
home	-	- 4
expenses		(75)
Result on disposal of fixed assets:		**************************************
Income	2	24 3-
expenses		(1)
Result on other remaining businesses:		
Income	120	161
expenses	[30]	(43) (109)
Other Business Income (expenses)	92	63 18
fotal other business Income	122	186
Total other business expenses	(29)	(123) (109)

The result on disposal of businesses mainly relates to divestment of non-strategic businesses. For more information refer to Acquisitions and divestments.

The result on disposal of fixed assets mainly relates to the sale of real estate assets.

The result on other remaining businesses mainly relates to the revaluation of contingent consideration and various legal matters. For information on contingent consideration, refer to Provisions.

# Financial income and expenses

# Accounting policies

Financial income and expenses are recognized on the accrual basis in the consolidated statements of income. Interest income and expense are measured using the effective interest method. Dividend income is recognized in the consolidated statements of income on the date that the company's right to receive payment is established, which in the case of quoted securities is normally the ex-dividend date.

Philips Group Knancial Income and expenses in millions of EUR

	2020	2021	2022
Interest Income	13	18	25
Interest income from loans and receivables	8	7	7
interest income from cash and cash equivalents	5	11	18
Dividend income from financial assets	3		33
Net gains from disposal of financial assets	2	-	
Net change in fair value of financial assets through profit or loss	129	95	9
Other financial income	12	33	20
Financial income	158	149	58
Interest expense	(173)	(159)	(235)
Interest expense on debt and borrowings	(130)	(126)	(200)
Finance charges under lease contract	(29)	(25)	(25)
Interest expense on pensions	(13)	(8)	(10)
Provision-related accretion expenses	(10)	(5)	(9)
Net foreign exchange gains (losses)	4	- -	g
Other financial expenses	(23)	[24]	(24)
Financial expenses	[202]	(188)	[258]
Financial income and expenses	[44]	(39)	[200]

In 2022, Financial Income and expenses increased by EUR 161 million year-on-year, mainly due to higher interest expense and lower fair value gains. The lower fair value gains are mainly from investments in limited-life funds (mainly Gilde Healthcare) and other investments recognized at fair value through profit or loss compared with in 2021. Net interest expense in 2022 was EUR 69 million higher than in 2021, mainly due to the financial charges related to early redemption of EUR and USD bonds and issuance of new EUR bonds issued in 2022. The decrease in other financial income is mainly due to higher interest income on tax in 2021.

In 2021, Financial income and expenses decreased by EUR 5 million year-on-year, mainly due to higher other financial income and lower interest expense, offset by lower fair value gain. Fair value gains of EUR 95 million are from investments in limited-life funds (mainly Gilde Healthcare) and other investments recognized at fair value through profit or loss. Net interest expense in 2021 was EUR 19 million lower than in 2020, mainly due to lower interest expense on borrowings and provisions, and interest expense on pensions. The increase in other financial income is mainly due to higher interest income on tax.

# Income taxes

# Accounting policies

Income taxes comprise current, non-current and deferred tax. Income tax is recognized in the Consolidated statements of income except to the extent that it relates to items recognized directly within equity or in other comprehensive income. Current tax is the expected taxes payable on the taxable income for the year, using tax rates enacted or

substantively enacted at the reporting date, and any adjustment to tax payable in respect of previous years.

In cases where it is concluded it is not probable that tax authorities will accept a tax treatment, the effect of the uncertainty is reflected in the recognition and measurement of tax assets and liabilities or, alternatively, a provision is made for the amount that is expected to be settled, where this can be reasonably estimated. This assessment relies on estimates and assumptions and may involve a series of judgments about future events. New information may become available that causes the company to change its judgment regarding the adequacy of existing tax assets and liabilities. Such changes to tax assets and liabilities will impact the income tax expense in the period during which such a determination is made.

Deferred tax assets and liabilities are recognized, using the consolidated balance sheets method, for the expected tax consequences of temporary differences between the carrying amounts of assets and liabilities and the amounts used for taxation purposes. Deferred tax is not recognized for the following temporary differences: the initial recognition of goodwill: the initial recognition of assets and liabilities in a transaction that is not a business combination and that affects neither accounting nor taxable profit: and differences relating to investments in subsidiaries, joint ventures and associates where the reversal of the respective temporary difference can be controlled by the company and it is probable that it will not reverse in the foreseeable future. Deferred taxes are measured at the tax rates that are expected to be applied to temporary differences when they reverse, based on the laws that have been enacted or substantively enacted by the reporting date. Deferred tax assets and liabilities are offset if there is a legally enforceable right to offset current tax liabilities and assets, and they relate to income taxes levied by the same tax authority on the same taxable entity or on different taxable entities, but the company intends to settle current tax liabilities and assets on a net basis or their tax assets and liabilities will be realized simultaneously.

A deferred tax asset is recognized for unused tax losses, tax credits and deductible temporary differences to the extent that it is probable that there will be future taxable profits against which they can be utilized. The ultimate realization of deferred tax assets is dependent upon the generation of future taxable income in the countries where the deferred tax assets originated and during the periods when the deferred tax assets become deductible. Management considers the scheduled reversal of deferred tax liabilities, projected future taxable income and tax planning strategies in making this assessment.

Deferred tax liabilities for withholding taxes are recognized for subsidiaries in situations where the income is to be paid out as dividend in the foreseeable future and for undistributed earnings of unconsolidated companies to the extent that these withholding taxes are not expected to be refundable or deductible. Changes in tax rates and tax laws are reflected in the period when the change was enacted or substantively enacted by the reporting date.

Any subsequent adjustment to a tax asset or liability that originated in discontinued operations and for which no specific arrangements were made at the time of divestment, due to a change in the tax base or its measurement, is allocated to discontinued operations (i.e. backwards tracing). Examples are a tax rate change or change in retained assets or liabilities directly relating to the discontinued operation. Any subsequent change to the recognition of deferred tax assets is allocated to the component in which the taxable gain is or will be recognized. The above principles are applied to the extent the 'discontinued operations' are sufficiently separable from continuing operations.

#### Accounting estimates and judgments

#### Deferred tax recoverability

Deferred tax assets are recognized to the extent that it is probable that there will be future taxable profits against which these can be utilized. Significant judgment is involved in determining whether such profits are probable. Management determines this on the basis of expected taxable profits arising from the reversal of recognized deferred tax liabilities, appropriate tax planning opportunities to support business goals and on the basis of forecasts.

#### Uncertain tax positions

Uncertain tax positions are recognized as liabilities if and to the extent it is probable that additional tax will be due and the amount can be reliably measured. Significant judgment is involved in determining these positions.

The income tax benefit of continuing operations amounts to EUR 113 million (2021: EUR 103 million tax benefit, 2020: EUR 212 million tax expense).

The components of income before taxes and income tax expense are as follows:

ne tax expense in millions of EUR

	2020	2021 2022
Income before taxes	1,211	509 [1,731]
Investments in associates, net of income taxes	(5)	(4) (2)
Income before taxes and Investment in associates	1,220	513
Current tax (expense) benefit	(380)	(298) (97)
Deferred tax (expense) benefit	167	401 210
Income tax (expense) of continuing operations	(212)	103

Income tax benefit of continuing operations excludes the tax benefit of the discontinued operations of EUR 18 million (2021; EUR 737 million expense, 2020; EUR 81 million expense), mainly related to the release of provisions.

The components of income tax expense of continuing operations are as follows:

# Philips Group

Current income tax expense in millions of EUR

see a street and the self of t	2020	2021 2022
Current year tax (expense) benefit	(390)	(291) (111)
Prior year tax (expense) benefit	10	(7) 14
Current tax (axpense) benefit	(380)	(298) [97]

# Philips Group

erred income tax expense in millions of EUR

	2020	2021 2022
Recognition of previously unrecognized tax loss and credit carryforwards	5	138 2
Unrecognized fax loss and credit carryforwards		(10) (13)
Changes to recognition of temporary differences	19	(1) (4)
Prior year tax (expense) benefit	(8)	20 (1)
Tax rate changes	12	10 (18)
Origination and reversal of temporary differences, tax losses and tax credits	137	245 244
Deferred tax (expense) benefit	167	401 210

Philips' operations are subject to income taxes in various foreign jurisdictions. The statutory income tax rate varies per country, which results in a difference between the weighted average statutory income tax rate and the Netherlands' statutory income tax rate of 25.8% (2021; 25.0% 2020; 25.0%).

A reconciliation of the weighted average statutory income tax rate to the effective income tax rate of continuing operations is as follows:

#### Philips Group Effective income tax rate in %

	2020	2021 2022
Weighted average statutory income tax rate in %	25.2	22.7 23.6
Recognition of previously unrecognized tax loss and credit carryforwards	(0.5)	(26.9) 0.1
Unrecognized tax loss and credit carryforwards	0.0	1.9 {0.7}
Changes to recognition of temporary differences	(1.6)	0.3 {0.2}
Non-taxable Income and tax Incentives	(12,9)	(40.6) 5.8
Non-deductible expenses	7.0	19.3 (22.9)
Withholding and officer taxes	0.6	7.2 (1.4)
Tax rate changes	(1.0)	(1.9) (1.0)
Prior year tax	(0.2)	(2.4) 0.7
Tax expense [benefit] due to change in uncertain tax treatments	1.2	4.4 2.8
Others, net	(0,2)	(4.0) (0.2)
Effective income tax rate	17.6	(20.0) 6.5

The effective income tax rate is lower than the weighted average statutory income tax rate in 2022 mainly due to a non-deductible goodwill impairment in the Sleep & Respiratory Care business and other non-deductible expenses such as share based compensation expenses, partly offset by recurring favorable tax incentives related to R&D investments, the innovation box regime in the Netherlands and export activities.

Due to the loss position in 2022, items such as non-deductible expense lead to a decrease of the effective income tax rate and items such as tax incentives lead to an increase in the effective income tax rate.

#### Deferred tax assets and liabilities

Deferred tax assets are recognized for temporary differences, unused tax losses, and unused tax credits to the extent that realization of the related tax benefits is probable. The ultimate realization of deferred tax assets is dependent upon the generation of future taxable income in the countries where the deferred tax assets originated and during the periods when the deferred tax assets become deductible. Management considers the scheduled reversal of deferred tax liabilities, projected future taxable income, and tax planning strategies in making this assessment.

Net deferred tax assets relate to the following underlying assets and liabilities and tax loss carryforwards (including tax credit carryforwards) and their movements during the years 2022 and 2021 respectively are presented in the following tables.

The net deferred tax assets of EUR 2.358 million (2021; EUR 2.134 million) consist of deferred tax assets of EUR 2.449 million (2021; EUR 2.216 million) and deferred tax (labilities of EUR 91 million (2021: EUR 83 million). Of the total deferred tax assets of EUR 2,449 million as of December 31, 2022 (2021: EUR 2,216 million), EUR 1,453 million (2021; EUR 12 million) is recognized in respect of entities in various countries where there have been tax losses in the current or preceding period. The increase is mainly related to the United States where there has been a tax loss in 2022, among others due to the consequences of the Respironics field action. Management's projections support the assumption that it is probable that the results of future operations will generate sufficient taxable income to utilize the tax losses as well the deductible temporary differences. The projections include forward-looking assumptions whereby the most recent available information was used to determine the expected period of recovery of the deferred tax assets. Relevant developments potentially impacting the period and probability of recovery will be monitored closely.

As of December 31, 2022 the temporary differences associated with investments, including potential income tax consequences on dividends, for which no deferred tax liabilities are recognized, aggregate to EUR 355 million (2021; EUR 298 million).

#### Phillips Group

Deferred tax assets and liabilities in millions of EUR

Galance as of January (), recognized in income Balance as of December 31, 2022 statement other 11 2022 Assets Liabilities
Intangible assets 587 63 (20) 630 783 (152)
Properly, plant and equipment 25 (33) 2 (2) 49 (52)
Inventories 25 25 17. 464 473 (6)
Other assets 68 (1.6) (8) 44 98 (55)
Pensions and other employee benefits 180 6 (32) 153 175 (22)
Other liabifities 499 (34) 17 483 550 (77)
Deferred fax assets on tax loss carryforwards 38 586 585
Set-off deferred tax positions 1122 - 1 1 1 1 1 1 1 1 1 1 1 1 1 1 1 1
Net deferred tax assets 2,134 210 14 2,358 2,449 [91]

<sup>1)</sup> Other includes the movements of assets and liabilities recognized in equity and OCI, which includes foreign currency translation differences, acquisitions and divestments.

# Philips Group

sate and linklifting in millions of CITE

	Balance as of January 1,	recognized in income		Balance as of December 31,		
	2021	statement	other 1]	2021	Assets	Liabilitles
Intangible assets	240	535	(188)	587	716	(130)
Property, plant and equipment	32	13	(16)	29	55	(26)
Inventories	313	31,	28	372	381	(9)
Other assets	97	(30)	1	68	112	(43)
Pensions and other employee benefits	245	(45)	(21)	180	182	(2)
Other liabilities	384	91	25	499	584	(84)
Deferred tax assets on tax loss carryforwards	1/19	(194)	143	398	398	
Set-off deferred tax positions					(211)	211
Net deferred tax assets	1,761	401	(28)	2,134	2,216	[83]

<sup>1)</sup> Other includes the movements of assets and liabilities recognized in equity and OCL which includes foreign currency translation differences, acquisitions and divestments.

The company has available tax loss and credit carryforwards, which expire as follows:

Philips Group

Finalize years of net operating loss and credit carryforwards in millions of EUR

exbut leng at the photocolic loss and ecour south	or maray at thinletts of both		
		Unrecognized balance as of December	Unrecognized balance as of December
	Total Balance as of December 31, 2021	31, 2021	Total Balance as of December 31; 2022
Within 1 year	1,593	1,592	English and the second of the
1 to 2 years	G	-	5
2 to 3 years	9	-	9
3 to 4 years	7	-	4
4 to 5 years	18	-	38
Later	751	21	812
Unlimited	1,567	934	2,301
Total	3,951	2,547	3,187

As of December 31, 2022, the amount of deductible temporary differences for which no deferred tax asset has been recognized in the balance sheet was EUR 45 million (2021: EUR 33 million). The unrecognized balance as of December 31, 2021 (expiring within 1 year, EUR 1,592 million) which were partly utilized and the remainder expired unutilized.

#### Tax risks

Philips is exposed to tax risks and uncertainty over tax treatments. For particular tax treatments that are not expected to be accepted by tax authorities, Philips either recognizes a liability or reflects the uncertainty in the recognition and measurement of its current and deferred tax assets and tax attributes. For the measurement of the uncertainty, Philips uses the most likely amount or the expected value of the tax treatment. The expected liabilities resulting from the uncertain tax treatments are included in non-current tax liabilities (2022: EUR 435 million, 2021: EUR 544 million, decrease due to release of liabilities, in combination with higher tax losses or similar tax carryforwards that can be used if uncertain tax treatments were settled for the presumed amount at balance sheet date). The positions include, among others, the following:

#### Transfer pricing risks

Philips has issued transfer pricing directives, which are in accordance with international guidelines such as those of the Organization of Economic Co-operation and Development. In order to reduce the transfer pricing uncertainties, monitoring procedures are carried out by Group Tax to safeguard the correct implementation of the transfer pricing directives. However, tax disputes can arise due to inconsistent transfer pricing regimes and different views on "at arm's length" pricing.

# Tax risks on general and specific service agreements and licensing agreements

Due to the centralization of certain activities (such as research and development, IT and group functions), costs are also centralized. As a consequence, these costs and/or revenues must be allocated to the beneficiaries, i.e. the various Philips entities. For that purpose, service contracts such as intra-group service agreements and licensing agreements are signed with a large number of group entities. Tax authorities review these intra-group service and licensing agreements, and may reject the implemented intra-group charges. Furthermore, buy in/out situations in the case of (de)mergers could affect the cost allocation resulting from the intragroup service agreements between countries. The same applies to the specific service agreements.

#### Tax risks due to disentanglements and acquisitions

When a subsidiary of Philips is disentangled, or a new company is acquired, tax risks may arise. Philips creates merger and acquisition (M&A) teams for these disentanglements or acquisitions. In addition to representatives from the involved business, these teams consist of specialists from various group functions and are formed, among other things, to identify tax risks and to reduce potential tax claims.

#### Tax risks due to permanent establishments

A permanent establishment may arise when a Philips entity has activities in another country, tax claims could arise in both countries on the same income.

# Earnings per share

#### Accounting policies

The company presents basic and diluted earnings per share (EPS) data for its common shares. Basic EPS is calculated by dividing the Net income (loss) attributable to shareholders by the weighted average number of common shares outstanding (after deduction of treasury shares) during the period. Diluted EPS is determined by adjusting the Net income (loss) attributable to shareholders and the weighted average number of common shares outstanding (after deduction of treasury shares) during the period, for the effects of all dilutive potential common shares, which comprise performance shares, restricted shares and share options granted under share-based compensation plans as well as forward contracts to repurchase shares.

#### Philips Group

Earnings per share in millions of EUR unless otherwise stated 1)

	2020	2021	2022
Income from continuing operations	999	612	[1,618]
Income from continuing operations attributable to shareholders	991	608	(1,622)
Income from continuing operations attributable to non-controlling interests	8	4	
Income from discontinued operations	196	2,711	13
Income from discontinued operations attributable to shareholders	195	2,711	13:
Net Income	1,195	3,323	(1,605)
Net Income attributable to shareholders	1,187	3,319	(1,608)
Net income attributable to non-controlling interests	8	4	3
Weighted average number of common shares outstanding (after deduction of treasury shares) during the period	907,721,150	904,271,675	881,615,862
Plus Incremental shares from assumed conversions of:			7
Share options	757,622	387,125	-25,506
Performance shares	5,561,501	2,548,891	1,147,790
Restricted shares	2,584,728	2,376,736	1,986,538
Forward contracts to repurchase shares		70,329	17,611,920
Dilutive potential common shares 3	8,903,851	5,383,080	20,771,753
Diluted weighted average number of shares outstanding [after deduction of treasury shares] during the period	916,625,001	909,654,754	881,615,862
Basic earnings per common share in EUR			
Income from continuing operations attributable to shareholders	1.09	0.67	(1,84)
Income from discontinued operations attributable to shareholders	0.22	3.00	0.02
Net income attributable to shareholders	1.31	3.67	(1,82)
Diluted earnings per common share in EUR 2)			
Income from continuing operations attributable to shareholders	1.08	0.67	(1.84)
become from discontinued operations attributable to shareholders	0.21	2.98	0.02
Net income attributable to shareholders	1.29	3.65	(1.82)
Dividend distributed per common share in EUR	D.85	0.85	0.85

<sup>&</sup>lt;sup>1)</sup> Shareholders in this table refers to shareholders of Koninklijke Philips N.V.

# Property, plant and equipment

# Accounting policies

# Owned assets

The cost of property, plant and equipment comprise all directly attributable costs (including the cost of material and direct labor).

Depreciation is generally calculated using the straight-line method over the useful life of the asset, Land and assets under construction are not depreciated. When assets under construction are ready for their intended use, they are transferred to the relevant asset category and depreciation starts. All other property, plant and equipment items are depreciated over their estimated useful lives to their estimated residual values.

The estimated useful lives of property, plant and equipment are as follows:

To parenomers in this table refers to shareholders or koninkupse Philips N.V.

The dilutive potential common shares are not taken into account in the periods for which there is a loss, as the effect would be antidibutive

Philips Group Useful lives of property, plant and equipment

from 5 to 50 years
trom 3 to 20 years
from 1 to 10 years

Property, plant and equipment are reviewed for impairment whenever events or changes in circumstances indicate that the book value of the assets concerned may not be recoverable. An impairment loss is recognized for the amount by which the asset's book value exceeds their recoverable amount. Impairments are reversed if and to the extent that the impairment no longer exists. The recoverable amount is defined as the higher of the asset's fair value less costs of disposal and its value in use.

Gains and losses on the sale of property, plant and equipment are included in other business income. Costs related to repair and maintenance activities are expensed in the period in which they are incurred unless they extend the asset's original lifetime or capacity.

The company leases various items of real estate, vehicles and other equipment. The company determines whether an arrangement constitutes or contains a lease based on the substance of the arrangement at the lease inception. The arrangement constitutes or contains a lease if fulfillment is dependent on the use of a specific asset and the arrangement conveys a right to use the asset, even if that asset is not explicitly specified in the arrangement.

The company recognizes right-of-use assets and lease liabilities for leases with a term of more than twelve months if the underlying asset is not of low value. Payments for short-term and low-value leases are expensed over the lease term. Extension options are included in the lease term if their exercise is reasonably certain. Right-of-use assets are measured at cost less accumulated depreciation and impairment losses, adjusted for any remeasurements. Right-of-use assets are depreciated using the straight-line method over the shorter of the lease term and the useful life of the underlying assets.

#### Company as a Jesson

When the company acts as a lessor, it determines at lease inception whether a lease is a finance lease or an operating lease. Leases in which the company does not transfer substantially all the risks and rewards incidental to ownership of an asset are classified as operating leases. The company recognizes lease payments received under operating leases as income on a straight-line basis over the lease term in the Consolidated statement of income.

#### Accounting estimates and judgments

# Impairment of owned and right-of-use assets

Judgments are required, not only to determine whether there is an indication that an asset may be impaired, but also whether indications exist that impairment losses previously recognized may no longer exist or may have decreased (impairment reversal). After indications of impairment have been identified, estimates and assumptions are used in the determination of the recoverable amount of a fixed asset. These involve estimates of expected future cash flows (based on future growth rates and remaining useful life) and residual value assumptions, as well as discount rates to calculate the present value of the future cash flows.

Estimates are required to determine the (remaining) useful lives of fixed assets. Useful lives are determined based on an asset's age, the frequency of its use, repair and maintenance policy, technology changes in production and expected restructuring. The company estimates the expected residual value per asset item. The residual value is the higher of the asset's expected sales price (based on recent market transactions of similar sold items) and its material scrap value.

Significant judgment is required to determine the lease term. The assessment of whether the company is reasonably certain to exercise extension options impacts the lease term, which could affect the amount of lease liabilities and right-of-use assets recognized.

Property, plant and equipment are fixed assets that are owned or right-of-use assets under a lease agreement.

Owned and right-of-use assets are held for use in Philips' operating activities.

# Phillips Groun

Property, plant and equipment in millions of EUR

	2021 2022
Owned assets	1,641
Right-of-use assets	1,058 919
Total	2,699 2,638

# Philips Group

Property, plant and equipment - owned assets in millions of EUR

Land and   Other
Balance as of January 1, 2022         1,097         1,585         1,382         208         4,2           Cost         1,097         1,585         1,382         208         4,2           Accomulated depreciation         (591)         (1,074)         (967)         (2,6           Book value         506         511         415         208         1,5           Additions         1         102         77         314         4
Accommisted depreciation         (591)         (1,074)         (967)         (2,6           Bookvalue         506         511         415         208         1,0           Additions         1         102         77         314         4
Accommisted depreciation         (591)         (1,074)         (967)         (2,6           Bookvalue         506         511         415         208         1,0           Additions         1         102         77         314         4
Bookvalue         506         511         415         208         1,0           Additions         1         102         77         314         4
Bookvalue         506         511         415         208         1,0           Additions         1         102         77         314         4
Additions 1 102 77 314 4
Absets 474 algorite for each and a second an
the state of the s
Depreciation (58) (215) (176) (4
Impairments
- Transfer (to) Irom AHIS
Reclassifications 18 14 (5) 2
Translation differences and other 16 26 2 5
Total change:
8 (23) (6) 100
Balance as of December 31, 2022
Cost 1,135 1,775 1,454 309 4,6
Accumulated depreciation (521) (1,291) (1,045) (2,9
Book value 514 488 408 309 1,7

Property, plant and equipment - right-of-use assets in millions of EUR

Land and Other Duildings Mackinery and installations equipment Total
Balance as of January 1, 2022  Cost 176 216 176 216 177
Accumulated depreciation (418) (139) (109) (66
Book value 37 107 1,0
Additions 52 54 54 1
Assets available for use:
Depreciation         (155)         (2)         (58)         (21)           Impairments         (8)
Transfer (to) from AHS 3
Reclassifications         (19)         (13)         (3)           Translation differences and other         31         (23)         (6)
Translation differences and other
Total change         [92]         [37)         [9]         (13)
Balence as of December 31, 2022
Cost         1,365         206         1,5           Accomulated depreciation         (543)         (108)         (65)
Verentralized achievrorini (2)
Book value!!

Philips Group

	Land and		Other		
	buildings	Machinery and installations	equipment	Assets under construction	Total
Balance as of January 1, 2021					
Cost	1,076	1,506	1,572	261	4,415
Accumulated depreciation	(539)	(1,028)	(1,185)		(2,752)
Book ya jue	537	478	` 387	261	1,663
Additions	9	62	77	261	409
Assets available for use	72	110	117	(305)	(5)
Acquisitions		9	43		53
Depreciation	(53)	(144)	(158)		(355)
Impairments	(1)	(6)	(11)	*	(18)
Transfer (to) from AHFS	(87)	(16)	(46)	(20)	(170)
Reclassifications	6	2	(10)	1	-
Translation differences and other	23	14	16	10	65
Total change	(31)	33	29	(53)	[22]
Balanca as of December 31, 2021		the second of th	The second second second second		
Cost	1,097	1,585	1,382	208	4,273
Accumulated depreciation	(591)	(1,074)	(967)		(2,632)
Book value	506	511	415	208	1,641

Philips Group Property, plant and equipment - right-of-use assets in millions of EUR

	Land and		Other		
	buildings	Machinery and installations	equipment	Assets under construction	Total
Balance as of January 1, 2021					
Cost	1,147	199	213	1	1,550
Accumulated depreciation	(310)	(144)	(86)		(540)
Book value	837	55	126	1	1,020
Additions	150	21	44	and the agree of the control of the	215
Assets available for use	2		3		5
Acquisitions	43				43
Depreciation	(157)	(32)	(63)		(252)
Impairments	1	(5)			(4)
Transfer (to) from AHFS	(7)	•	(1)		(8)
Reclassifications			2	(1)	1
Translation differences and other	44	(2)	(4)		39
Total change	77	(18)	[20]	(1)	38
Balance as of December 31, 2021					
Cost	1,332	176	216		1,724
Accumulated depreciation	(418)	(139)	(109)		(666)
Book value	914	37	107		1,058

# Lease related notes

Below are the references with respect to year-end disclosures as lessee:

- Short-term and low-value leases, are disclosed in Income from operations;
- Disclosures regarding interest expenses on lease liabilities, are disclosed in Financial income and expenses;
- For disclosure on leasing related cash outflow and the split between interest and principal payments, refer to Cash flow statement supplementary
- For disclosure on sale and leaseback transactions, refer to Details of treasury and other financial risks;
- For disclosure on lease liabilities and maturity analysis, refer to Debt;
- Other qualitative and quantitative disclosures regarding the nature of lessee's leasing activities and future lease obligations, refer to Debt.

Below are the references with respect to year-end disclosures as lessor:

- For disclosures on lease income and sublease income, refer to Details of treasury and other financial risks;
- Other qualitative disclosures regarding the nature of lessors leasing activities and risk management, refer to Details of treasury and other financial risks.

# **⊕** Goodwill

# Accounting policies

The measurement of goodwill at initial recognition is described in the Acquisitions and divestments note. Goodwill is subsequently measured at cost less accumulated impairment losses.

Goodwill is not amortized but tested for impairment annually and whenever impairment indicators require. Internal or external sources of information are considered to assess if there are indicators that an asset or a CGU may be impaired. In most cases the company identifies its cash-generating units for goodwill at one level below that of an operating segment. Cash flows at this level are substantially independent from other cash flows and this is the lowest level at which goodwill is monitored by the Executive Committee. An impairment loss is recognized in the Consolidated statements of income whenever and to the extent that the carrying amount of a cash-generating unit exceeds the unit's recoverable amount, whichever is the greater, its value in use or its fair value less cost of disposal. Value in use is measured as the present value of future cash flows expected to be generated by the asset. Fair value less cost of disposal is measured as the amount obtained from the sale of an asset in an arm's length transaction, less costs of disposal.

#### Accounting estimates and judgments

The cash flow projections used in the value in use calculations for goodwill impairment testing contain various judgments and estimations as described in the key assumptions sections below.

The changes in 2021 and 2022 were as follows:

# Phillips Group

		2022
Balance as of January 1		
	,094	11,793
Impairments (4,		(1,156)
Book value 8	,014	10,637
Acquisitions	,095	317
Impelments	(15)	(1,357)
Divestments and transfers to assets classified as held for sale	1001	i despris de la compressa de l
Translation differences and other	732	641
	,522	(399)
Balance as of December 31		
Cost	,793	12.747
Impairments (1	1001	{2,509}
Book value 11	,637	10,238

In 2022, goodwill decreased by EUR 399 million, primarily as a result of goodwill impairments of EUR 1,357 million partially offset by translation differences of EUR 641 million and acquisitions of EUR 317 million (which includes changes in the provisional opening balance sheet position for certain 2021 acquisitions, refer to Acquisitions and divestments).

In 2021, goodwill increased by EUR 2,622 million, primarily as a result of provisional goodwill recognized on new acquisitions of BioTelemetry (EUR 1,776 million) and Capsule Technologies of (EUR 325 million), and translation differences of EUR 732 million. This was partially offset by EUR 15 million of impairment losses primarily related to the PERS CGU and EUR 189 million divested in the period, mostly relating to the Domestic Appliances business. For details on the impact of new acquisitions and the divestment of the Domestic Appliances business, refer to Acquisitions and divestments.

#### Goodwill reallocations in 2022 and 2021

In 2022 and 2021 there were changes to the CGU structure following internal reorganizations. These resulted in a goodwill reallocation across certain CGUs, none of which had a significant impact on headroom or led to goodwill impairments. These reallocations were performed using a relative value approach. In addition there were also certain CGU movements and/or combinations within businesses that did not result in a reallocation of goodwill, but resulted in changes to the business structure. This did not have a significant impact on headroom or lead to goodwill impairments.

# Impairments

During 2022 goodwill impairment charges of EUR 1,357 million were recognized. This relates to the third quarter impairment charge of EUR 1,331 million in the Sleep & Respiratory Care (S&RC) CGU of the Connected Care segment. In addition, as a result of the annual impairment testing a goodwill impairment charge of EUR 27 million was recognized in relation to the Precision Diagnosis Solutions (PDS) CGU which is part of the Diagnosis & Treatment segment. The value in use methodology was used to estimate the recoverable amount for the PDS CGU.

During 2021 an impairment charge of EUR 15 million was recognized. The majority of this related to the PERS CGU which was classified as an asset held for sale as of Q4 2020. The PERS CGU was divested as of June 30, 2021. Prior to the divestment a goodwill impairment of EUR 13 million was recorded to reflect a decrease in the recoverable amount of the CGU, this reduced the goodwill balance of the CGU to zero. The fair value less cost of disposal methodology was used to estimate the recoverable amount for the PERS CGU, this was based on Level 3 inputs. Key assumptions and inputs used in the calculation included the signed purchase agreement for the PERS divestment. The impairment of EUR 13 million was recorded in the Connected Care segment.

# Interim goodwill impairment testing

As explained in the accounting policy above, goodwill is tested for impairment annually and whenever impairment indicators require. In the third quarter of 2022, an impairment indicator was noted in relation to the S&RC CGU as a consequence of revisions to the expected future cashflows of the CGU. The drivers of the revised forecast (which form the basis for the future cashflow assumptions) were current assumptions regarding the estimated impact of a consent decree that is currently under discussion with the US Department of Justice (DoJ), acting on behalf of the FDA, along with updates to expected business performance and changes to the pre-tax discount rate. An impairment test was performed in order to determine if the carrying amount of the cash-generating unit exceeded the unit's recoverable amount, which was determined on a value in use basis. As a result of this test a goodwill impairment charge of EUR 1,331 million was recognized. Following the impairment charge, the estimated recoverable amount, based on the CGU's value in use, for the S&RC CGU was EUR 1,001 million and equal to its carrying value.

The assumptions used to determine the recoverable amount of the CGU at the interim testing date are presented below:

#### Philips Group Kev assumptions - Interim impairment testing

compodind salks growth rate U
used to aculate terminal
mical lorecast period extrapolation period / value ? pre-tax discount faces
Sleep & Respiratory Care         1.5%         4.3%         2.5%         9.5%

Compound sales growth rate is the annualized stoady nominal growth rate over the forecast period

In addition to the above assumptions, assumptions were made regarding the estimated impact of a consent decree on the business. These assumptions included the expected financial impact of the scope and duration of a consent decree, as well as expected additional costs. These assumptions were determined by management based on discussions held in relation to the consent decree and other available sources of information.

# Annual goodwill impairment testing

For impairment testing, goodwill is allocated to cash generating units (typically one level below segment level, i.e. at the business level), which represent the lowest level at which the goodwill is monitored internally for management purposes.

<sup>&</sup>lt;sup>2]</sup> Also referred to later in the text as compound long-term sales growth rate

<sup>3)</sup> The historical long-term growth rate is only applied to the first year after the extrapolation period, after which no further growth is assumed for the terminal value calculation

Goodwill allocated to the cash generating units Ambulatory Monitoring & Diagnostics, Hospital Patient Monitoring and Image-Guided Therapy, is considered to be significant in comparison to the total book value of goodwill for the Group as of December 31, 2022. The amounts associated as of December 31, 2022 are presented in the following table:

Goodwill allocated to the cash-generating units in millions of EUR

	2021 2022
Ambulatory Monitoring & Diagnostics	1,897 2,215
Hospital Patient Monitoring	1,563 1,806
Image-Gulded Therapy	2,802 3,154
Sleep & Respiratory Care	2,031 731
Other (units carrying a non-significant goodwill balance)	2,245 . 2,332
Book value	10,637 10,238

Unless otherwise noted, the basis of the recoverable amount used in the annual impairment tests for the units disclosed further in this note is the value in use. The fair value less cost of disposal methodology was used as a basis for the recoverable amount in the annual impairment test when greater than the value-in-use test. Refer to the 'key assumptions-general' section for further detail on the methodology.

#### Key assumptions - general

Key assumptions used in the value-in-use impairment tests for the units were sales growth rates, EBITA'l in the terminal value and the rates used for discounting the projected cash flows. These cash flow projections were determined using Royal Philips managements' internal forecasts that cover an initial forecast period from 2023 to 2025. Projections were extrapolated with stable or declining growth rates for an extrapolation period of 4 years (2026-2029), after which a terminal value was calculated per 2030. For the terminal value calculation, growth rates were capped at a historical long-term average growth rate. In the case of the Ambulatory Monitoring & Diagnostics CGU management's internal forecasts were used in the value in use test for a period of 5 years (2023-2027).

The sales growth rates and EBITA\*) used to estimate cash flows are based on past performance, external market growth assumptions and industry long-term growth averages. EBITA\*) in all units mentioned in this note is expected to increase over the projection period as a result of volume growth and cost efficiencies.

In 2022 there continued to be uncertainty and volatility related to global, industry-wide macroeconomic challenges including global supply chain constraints, COVID lockdown measures in China, inflationary pressures and the Russia-Ukraine war. Where relevant, and to the extent possible, the estimated impact of these factors and the resulting uncertainties have been reflected in the forecasts used for the value-in-use calculations. As was the case in 2021, the company uses scenarios in the business forecasting process and the most reasonable and supportable assumptions which represent management's best estimate are used as the basis for the value-in-use tests,

The rates used for discounting the projected cash flows in goodwill impairment testing is based on a business weighted cost of capital (WACC), which in turn is based on business-specific inputs along with other inputs as mentioned below. The WACC is based on post-tax cost of equity and cost of debt, and is further calculated based on market data and inputs to accurately capture changes to the time value of money, such as the risk-free interest rate, the beta factor and country risk premium. In order to properly reflect the different risk-profiles of different businesses, a WACC is determined for each business. As such, the beta factor is determined based on a selection of peer companies, which can differ per business. Different businesses have different geographical footprints, resulting in business-specific inputs for variables like country risk. Philips performs the value in use calculation using post-tax cashflows and discount rate, the implicit pre-tax rate discount rate is derived from an iterative calculation for disclosure

In 2022 the pre-tax discount rates increased for all CGUs primarily due to the impact on the WACC of higher interest rates. As explained above, for S&RC this increased pre-tax discount rate contributed to the impairment charge recognized in the third quarter of 2022.

Key assumptions and sensitivity analysis relating to cash-generating units to which a significant amount of goodwill is allocated

In 2022 cash flow projections of Ambulatory Monitoring & Diagnostics, Hospital Patient Monitoring, Image-Guided Therapy and Sleep & Respiratory Care are based on the key assumptions included in the following table, which were used in the annual impairment test performed in the fourth quarter.

# Phillips Group

	initial forecast period		used to calculate terminal
Ambulatory Monitoring & Diagnostics Hospital Patient Monitoring Image-Guided Therapy Sleep & Respiratory Cure	4.8% 8.7%	3.4% 5.0%	2.5% 8.5% 8.5% 2.5% 8.5% 10.6% 2.5% 10.6% 9.9%

<sup>&</sup>lt;sup>1)</sup> Compound sales growth rate is the annualized steady nominal growth rate over the forecast period

The assumptions used for the 2021 cash flow projections were as follows:

# Philips Group You assumptions 2021

compound sales growth rate 1) extrapolation period 2) initial forecast period pre-tax discount rates Ambulatory Monitoring & Diagnostics 11.9% 2.5% 7.3% Hospital Patient Monitoring 5 4% 3.4% 2 5% 7 8% 5.4% Image-Guided Therapy 10.2% 2.5% 8.9% Sleep & Respiratory Care 9.2%

Impairment tests are performed based on forward looking assumptions, using the most recent available information. By their nature, these assumptions involve risk and uncertainty because they relate to future events and circumstances and there are many factors that could cause actual results and developments to differ materially from the plans, goals and expectations set forth in these assumptions.

In performing the value-in-use test for the S&RC CGU it was necessary for management to make assumptions regarding the estimated impact of a consent decree on the business. These assumptions included the expected financial impact of the scope and duration of a consent decree, as well as expected additional costs. These assumptions were determined by management based on discussions held in relation to the consent decree and other available sources of information. There have been no significant changes to these assumptions since the interim goodwill testing in the third quarter of 2022 (see Interim Goodwill impairment testing section above).

For the Sleep & Respiratory Care CGU, based on the annual goodwill impairment testing performed by management during the fourth quarter of 2022 in accordance with the methodology discussed above, no additional impairment charge was warranted. However, following the interim impairment charge, the annual impairment cest indicates that the value in use of the CGU remains sensitive to the assumptions set out above. This means that there is a higher risk that deviations in the mentioned key assumptions could

<sup>&</sup>lt;sup>2)</sup> Also referred to later in the text as compound long-term sales growth rate

<sup>34</sup> The historical long-term growth rate is only applied to the first year after the extrapolation period, after which no further growth is assumed for the terminal value calculation

Compound sales growth rate is the annualized steady nominal growth rate over the forecast period

<sup>&</sup>lt;sup>23</sup> Also referred to later in the text as compound long-term sales growth rate
<sup>34</sup> The historical long-term growth rate is only applied to the first year after the extrapolation period, after which no further growth is assumed for the terminal value calculation

cause the recoverable amount to fall below the level of its carrying value. There continues to be significant uncertainty associated with the initiated voluntary recall notification in the United States and field safety notice outside the United States for certain sleep and respiratory care products, the associated legal matters and the outcome of a consent decree. The legal matters are described in further detail in Contingencies.

Based on the annual impairment test of Sleep & Respiratory Care, it was noted that an increase of 40 basis points in the pre-tax discount rate, a 160 basis points decline in the compound long-term sales growth rate or a 7% decrease in terminal value would, individually, cause its recoverable amount to fall to the level of its carrying value. Additionally, any significant adverse changes to the assumptions related to the expected financial impact of a consent decree could cause the recoverable amount of the CGU to fall below its carrying value, resulting in impairment.

The results of the annual impairment tests of the Ambulatory Monitoring & Diagnostics CGU indicate that the value in use of the CGUs is sensitive to the assumptions set out above. This means that there is a higher risk that deviations in the mentioned key assumptions could cause the recoverable amount to fall below the level of its carrying value. Based on the annual impairment test of Ambulatory Monitoring & Diagnostics, it was noted that an increase of 40 basis points in the pre-tax discount rate, a 210 basis points decline in the compound long-term sales growth rate or a 8% decrease in terminal value would, individually, cause its recoverable amount to fall to the level of its carrying value.

The results of the annual impairment test of Hospital Patient Monitoring and Image-Guided Therapy indicate that a reasonably possible change in key assumptions would not cause the value in use to fall to the level of the carrying value.

#### Additional information relating to cash-generating units to which a non-significant amount relative to the total goodwill is allocated

The results of the annual impairment tests of the Emergency Care CGU indicate that the value in use of the CGU is sensitive to the assumptions set out above. This means that there is a higher risk that deviations in the mentioned key assumptions could cause the recoverable amount to fall below the level of its carrying value. Based on the annual impairment test of Emergency Care, it was noted that an increase of 190 basis points in the pre-tax discount rate, a 900 basis points decline in the compound long-term sales growth rate or a 26% decrease in terminal value would, individually, cause its recoverable amount to fall to the level of its carrying value.

With the exception of those described above, for the cash generating units to which a non-significant amount relative to the total goodwill is allocated, any reasonable change in assumptions would not cause the value in use to fall to the level of the carrying value.

1) The definition of this non-IFRS measure and a reconciliation to the IFRS measure is included in information by segment and main country

# Intangible assets excluding goodwill

#### Accounting policies

Acquired finite-lived intangible assets are amortized using the straight-line method over their estimated useful life. The useful lives are evaluated annually, Intangible assets are initially capitalized at cost, with the exception of intangible assets acquired as part of a business combination, which are capitalized at their acquisition date fair value.

The company expenses all research costs as incurred. Expenditure on development activities, whereby research findings are applied to a plan or design for the production of new or substantially improved products and processes, is capitalized as an intangible asset if the product or process is technically and commercially feasible, the company has sufficient resources and the intention to complete development and can measure the attributable expenditure reliably.

The capitalized development expenditure comprises of all directly attributable costs (including the cost of materials and direct labor). Other development expenditures and expenditures on research activities are recognized in the Consolidated statements of income. Capitalized development expenditure is stated at cost less accumulated amortization and impairment losses. Amortization of capitalized development expenditure is charged to the Consolidated statements of income on a straight-line basis over the estimated useful lives of the intangible assets.

The expected useful lives of the Intangible assets excluding goodwill are as follows:

# Philips Group

# Expected useful lives of intangible assets excluding goodwill in years

Brand names	2-20
Customer relationships	2-25
Technology	3-20
Other	1-10
Software	1-10
Product development	3-10

The weighted average expected remaining life of brand names, customer relationships, technology and other intangible assets is 9.4 years as of December 31, 2022 (2021: 9.6 years).

# Impairment of intangible assets not yet ready for use

Intangible assets not yet ready for use are not amortized but are tested for impairment annually and whenever impairment indicators require. In the case of intangible assets not yet ready for use, either internal or external sources of information are considered to assess if there are indicators that an asset or a CGU may be impaired.

# $Impairment \ of \ non-financial \ assets \ other \ than \ goodwill, \ intangible \ assets \ not \ yet \ ready for \ use, \ inventories \ and \ deferred \ tax \ assets$

Non-financial assets other than goodwill, intangible assets not yet ready for use, inventories and deferred tax assets are reviewed for impairment whenever events or changes in circumstances indicate that the carrying amount of an asset may not be recoverable. Recoverability of assets to be held and used is assessed by a comparison of the carrying amount of an asset with the greater of its value in use and fair value less cost of disposal. Value in use is measured as the present value of future cash flows expected to be generated by the asset. Fair value less cost of disposal is measured as the amount obtained from a sale of an asset in an arm's length transaction, less costs of disposal. If the carrying amount of an asset is deemed not recoverable, an impairment charge is recognized in the amount by which the carrying amount of the asset exceeds the recoverable amount. The review for impairment is carried out at the level where cash flows occur that are independent of other cash flows.

Impairment losses recognized in prior periods for Intangible assets other than goodwill are assessed at each reporting date for any indications that the loss has decreased or no longer exists. An impairment loss is reversed if and to the extent that there has been a change in the estimates used to determine the recoverable amount. The loss is reversed only to the extent that the asset's carrying amount does not exceed the carrying amount that would have been determined, net of depreciation or amortization, if no impairment loss had been recognized. Reversals of impairment are recognized in the Consolidated statements of income.

# Accounting estimates and judgments

The cash flow projections used in the value in use calculations for intangible assets excluding goodwill contain various judgments and estimations. For

intangible assets excluding goodwill, estimates are required to determine the (remaining) useful lives.

# Philips Group Integrally assets excluding goodwilt in millions of EUR

mai na na na mai na na amana (i a ann an antain de dha					product development	TERES	
	brand names	customer relationships	technology	product development	construction in progress	software	other total
Balance as of January 1, 2022							
Cost	644	2,590	2,605	2,701	505	754	146 9,944
Amortization / Impairments	(481)	(1,447)	(1,605)	(2,102)	(91)	(467)	(101) (6,294)
Book value	162	1,143	1,000	599	414	287	3,650
Additions	(3)		51		257	109	1 415
Assets available for use	De Bilger om Derekommen er grækken			- 118	(118)		
Acquisitions	::::::::::::::::::::::::::::::::::::::		177				180
Amortization	(24)	(141)	(140)	(206)	(1)	(100)	(3) (614)
Impairments		(6)	(46)	{123}	(81)	(17)	(276)
Translation differences and other	4	71	59	5	31		-(2)-
Total change	(22)	(74)	102	(205)	88	(7)	_{6}(125)
			anien Fenies Esti				Notice delice of the first
Balance as of December 31, 2022							
Cost	647	2,735	2,947	2,605	648	869	152 10,602
Amortization / Impairments	(507)	(1,665)	(1,845)	(2,212)	(146)	(589)	(113) (7,077)
Book Value	140	1,070	1,102	393	502	280	. 39 3,526

#### Philips Group Intangible assets excluding goodwill in millions of EUR

	braæd names	customer relationships	technology	product development	product development construction in progress	softwara	other	total
Balance as of January 1, 2021								
Cost	556	2,035	2,434	2,519	480	723	135	8,883
Amortization / impairments	(437)	(1,385)	(1,565)	(1,897)	(83)	(427)	(91)	(5,886)
Book value	120	651	869	622	398	295	44	2,997
Additions			9	1	261	117	2	392
Assets available for use		me ee meet wat sess t		247	(247)	-		
Acquisitions	62	544	235			-	-	841
Amortization	[21]	(126)	(114)	(219)	-	(85)	(3)	(568)
Impairments		(3)	(57)	(51)	(15)	-	<u>-</u>	(126)
Transfers to assets classified as held for sale	(10)	(3)	(11)	(17)	(6)	(34)		(82)
Translation differences and other	12	80	59	17	23	(7)	1	195
Total change	42	492	131	(22)	17	(8)	1	653
Balance as of December 31, 2021				#****** ···· · · · · · · · · · · · · · ·				
Cost	644	2,590	2,605	2,701	505	754	146	9,944
Amortization / impairments	(481)	(1,447)	(1,605)	(2,102)	(91)	(467)	(101)	(6,294)
Book Value	162	1,143	1,000	599	414	287	44	3,650

Acquisitions in 2022 involved Intangible assets of EUR 180 million in aggregate (2021: EUR 841 million). For more information, refer to Acquisitions and divestments.

Impairments in 2022 were EUR 276 million (2021; EUR 126 million) and mainly relate to technology (EUR 46 million) and product development (EUR 204 million), including product development construction in progress. In the third quarter of 2022 an initiative was undertaken to enhance productivity in R&D, specifically to shift the focus to fewer, high-impact projects in the innovation pipeline. As a result of this initiative EUR 132 million of product development (including product development construction in progress) asset impairments were recognized.

The most notable impairments in 2022, recognized as part of the above productivity initiative, were in the Diagnosis & Treatment segment, for product development assets in Precision Diagnosis (PD) of EUR 36 million and Image Guided Therapy-Systems (IGT Systems) of EUR 41 million (EUR 16 million of which was product development construction in progress). The basis of the recoverable amount used in these tests was the value-in-use. After the impairment charge the recoverable amount of the related intangible assets is EUR 0 million.

In 2022 there continued to be uncertainty and volatility related to by global, industry-wide macroeconomic challenges including global supply chain constraints, COVID lockdown measures in China, inflationary pressures and the Russia-Ukraine war. Where relevant, and to the extent possible, the estimated impact of these factors and the resulting uncertainties have been reflected in the forecasts used for the VIU calculations. As was the case in 2021, the company uses scenarios in the business forecasting process and the most reasonable and supportable assumptions which represent management's best estimate are used as the basis for the value-in-use tests

The amortization of intangible assets is specified in Income from operations.

The most notable intangible assets as of December 31, 2022 relate to the BioTelemetry customer relationships and technology with a carrying value of EUR 385 million and EUR 150 million and a remaining amortization period of 14 years and 10 years, respectively and Spectranetics customer relationships and technology with a carrying value of EUR 291 million and EUR 203 million and a remaining amortization period of 15 years and 10 years, respectively. The most notable intangible assets as of December 31, 2021 relate to the BioTelemetry customer relationships and technology with value of EUR 391 million and EUR 162 million and a remaining amortization period of 15 years and 11 years, respectively and Spectranetics customer relationships and technology with a carrying value of EUR 292 million and EUR 210 million and a remaining amortization period of 16 years and 11 years, respectively.

# Other financial assets

# Accounting policies

# Classification and measurement of financial assets

The classification of financial assets at initial recognition depends on the financial asset's contractual cash flow characteristics and the company's business model for managing them.

The company initially measures a financial asset at its fair value plus, in the case of a financial asset not at fair value through profit or loss, transaction costs.

For the purposes of subsequent measurement, financial assets are classified into four categories:

- · Financial assets at amortized cost (debt instruments).
- . Financial assets at fair value through other comprehensive income (OCI) with recycling of cumulative gains and losses (debt instruments).
- · Financial assets designated at fair value through OCI with no recycling of cumulative gains and losses upon derecognition (equity instruments).
- Financial assets at fair value through profit or loss (debt instruments and equity instruments).

#### impairment of financial assets

The company recognizes a loss allowance for expected credit losses for trade receivables, contract assets, lease receivables, debt investments carried at amortized cost and fair value through other comprehensive income (FVTOCI).

At each balance sheet date, the company assesses whether there is objective evidence that a financial asset or a group of financial assets is impaired and recognizes a loss allowance for expected credit losses for financial assets measured at either amortized costs or at fair value through other comprehensive income. If, at the reporting date, the credit risk on a financial instrument has not increased significantly since initial recognition, the company measures the loss allowance for the financial instrument at an amount equal to 12 months of expected credit losses. If, at the reporting date, the credit risk on a financial instrument has increased significantly since initial recognition, the company measures the loss allowance for the financial instrument at an amount equal to the lifetime-expected credit losses. For all trade receivables, contract assets and lease receivables the company measures the loss allowance at an amount equal to lifetime-expected credit losses.

#### Accounting estimates and judgments

The determination of fair value is subject to estimates for investments that are not publicly traded. Refer to Fair value of financial assets and liabilities

Financial assets classified at amortized cost and at fair value through OCI are subject to impairment assessment. The calculation of expected credit losses requires the company to apply significant judgment and make estimates and assumptions that involve significant uncertainty at the time they are made. Changes to these estimates and assumptions can result in significant changes to the timing and amount of expected credit losses to be recognized.

#### Other current financial assets

In 2022, Other current financial assets increased from EUR 2 million to EUR 11 million (2021: increased from EUR nil million to EUR 2 million).

#### Other non-current financial assets

The company's investments in Other non-current financial assets mainly consist of investments in common shares of companies in various industries and investments in limited life funds. The changes during 2022 and 2021 were as follows:

#### Philips Group

#### Other non-current financial assets in millions of EUF

Non-current financial assets at FVTP&L Non-current financial assets at Amortized cost Total:
Balance as of January 1, 2022 283 300. 477 630
Changes
Acquistions/additions 114 18 13 150
Sales/redemptions/reductions (8) (86) (86) (75) (3) (1) (5)
Value adjustment through OCI (35). (35)
Value adjustment through P&L
Translation differences and other: (2) 5 (1) 2
Reciassifications [2] [3] [2] Balance as of December 31, 2022 284 54 660
34

# Philips Group Other non-current financial assets in millions of EUR

None common approximation about complex on special approximation appropriate consistency part or consistency	Non-current financial assets at FVTP&L	Non-current financial assets at FVTOCI	Non-current financial assets at Amortized cost	Total
Balance as of January 1, 2021	248	146	37	430
Changes:				
Acquisitions/additions	54	59	10	123
Sales/redemptions/reductions	{122}	-	(3)	(126)
Value adjustment through OCI		(43)		(43)
Value adjustment through P&L	95		-	95
Translation differences and other	8	19	2	29
Reclassifications	(1)	120	ž .	122
Balance as of December 31, 2021	283	300	47	630

As of December 31, 2022, equity investments of EUR 259 million (2021: EUR 273 million) are accounted under the FVTOCI category based on the company's election at initial recognition mainly because such investments are neither held for trading purposes nor primarily for their increase in value and the elected presentation is considered to reflect the nature and purpose of the investment.

# Other assets

# Accounting policies

The company recognizes contract assets for revenue earned from installation services because the receipt of consideration is conditional on successful completion of the installation. Upon completion of the installation and acceptance by the customer, the amount recognized as contract assets is reclassified to trade receivables.

Other assets are measured at amortized cost minus any impairment losses.

# Other non-current assets

Other non-current assets as of December 31, 2022 were EUR 98 million (2021; EUR 129 million). These are mainly related to prepaid expenses.

Other current assets as of December 31, 2022 of EUR 490 million (2021: EUR 493 million) included contract assets of EUR 292 million (2021: EUR 290 million), accrued income of EUR 24 million (2021: EUR 31 million) and prepaid expenses of EUR 174 million (2021: EUR 172 million) mainly related to Diagnosis & Treatment businesses and Connected Care businesses.

# Inventories

# Accounting policies

Inventories are stated at the lower of cost or net realizable value. The cost of inventories comprises all costs of purchase, costs of conversion and other costs incurred in bringing the inventories to their present location and condition. The costs of conversion of inventories include direct labor and fixed and variable production overheads, considering the stage of completion and the normal capacity of production facilities. Costs of idle facility and abnormal waste are expensed. The cost of inventories is determined using the first-in, first-out (FIFO) method.

# Accounting estimates and judgments

Inventory is reduced for the estimated losses due to obsolescence. This reduction is determined for groups of products based on sales in the recent past and/or expected future demand.

inventories are summarized as follows:

Philips Group Inventories in millions of EUR

	2021 2022
Raw materials and supplies	1.143
Work in process	646 648
Finished goods	1,660 1,860
Inventories	3,450 4,049

The write-down of inventories to net realizable value was EUR 215 million in 2022 (2021: EUR 177 million). The write-down is included in cost of sales,

In 2022, the limited availability and delays in the supply of certain components and products internationally, resulted in an increase in inventories compared to December 31, 2021, as work in process inventories could not be translated to finished goods available for sale due to the scarcity of certain components. While there was an increase in inventories, this has not resulted in a significant write-down of inventories, as the expectation is that such components will become available in the near future.

#### Receivables

#### Accounting policies

Receivables are held by the company to collect the related cash flows. These receivables are measured at fair value and subsequently measured at amortized cost minus any impairment losses.

Receivables are derecognized when the company has transferred substantially all risks and rewards, which includes transactions in which the company enters into factoring transactions, or if the company does not retain control over the receivables.

#### Accounting estimates

Receivables are subject to impairment assessment, which involves estimating expected credit losses. Refer to Other financial assets for accounting policies on impairment of financial assets.

#### Non-current receivables

Non-current receivables are associated mainly with customer financing in the Diagnosis & Treatment businesses amounting to EUR 70 million (2021: EUR 44 million), for Signify indemnification amounting to EUR 26 million (2021: EUR 46 million), an income tax receivable amounting to EUR 126 million (which includes an interest receivable of EUR 10 million) for which Philips expects to get a refund (2021: EUR 78 million) and insurance receivables in Other in the US amounting to EUR 30 million (2021: EUR 37 million).

#### Current receivables

Current receivables of EUR 4,115 million (2021: EUR 3,787 million) as of December 31, 2022 included trade accounts receivable (net of allowance) of EUR 3,832 million (2021: EUR 3,559 million), accounts receivable other of EUR 228 million (2021: EUR 188 million) and accounts receivable from investments in associates of EUR 55 million (2021: EUR 40 million).

The trade accounts receivable, net, per segment are as follows:

Trade accounts receivable, net in millions of EUR

9/14 Add	2021 2022
Diagnosis & Treatment	1,759 2,013
Connected Care	980 1,114
Personal Health	575 / initial internal 479 in
Other	245
Trade accounts receivable, net	3,559 3,832

The aging analysis of trade accounts receivable, net, representing current and overdue but not fully impaired receivables, is as follows:

# Phillps Group

Aging analysis in millions of EUR

22	021 2022
	075 3,280
Overdue 1-30 days	160 169
Dyeinie 21-180 days	245
Overdue more than 180 days	79 101
Trade accounts receivable, net 3,	559 3,832

The changes in the allowance for doubtful accounts receivable are as follows:

Philips Group Allowance for accounts receivable in millions of EUR

The same and an anadisc separate in the same and	
	2021 2022
Balance as of January 1	195 190
Additions charged to expense Deductions from allowance 1	4 66 (17) (51)
Transfer to assets held for sale	(8)
Other movements	16 21
Balance as of December 31	190 226

 $<sup>^{\</sup>underline{\mathrm{i}}\underline{\mathrm{j}}}$  Write-offs for which an allowance was previously provided.

The allowance for doubtful accounts receivable has been primarily established for receivables that are past due.

Included in the above balances as of December 31, 2022 are allowances for individually impaired receivables of EUR 222 million (2021: EUR 188 million).

# Equity

# Accounting policies

Common shares are classified as equity. Incremental costs directly attributable to the issuance of shares are recognized as a deduction from equity. Where the company repurchases the company's equity share capital (treasury shares), the consideration paid, including any directly attributable incremental transaction costs (net of income taxes), is deducted from shareholders' equity until such treasury shares are cancelled or reissued.

Where such treasury shares are subsequently reissued, any consideration received, net of any directly attributable incremental transaction costs and the related income tax

effects, is included in shareholders' equity.

Call options on own shares are treated as equity instruments.

Dividends are recognized as a liability in the period in which they are declared and approved by shareholders. The income tax consequences of dividends are recognized when a liability to pay the dividend is recognized.

#### Common shares

As of December 31, 2022, authorized common shares consist of 2 billion shares (December 31, 2021: 2 billion; December 31, 2020: 2 billion) and the issued and fully paid share capital consists of 889,315,082 common shares, each share having a par value of EUR 0.20 (December 31, 2021: 883,898,969; December 31, 2020: 911,053,001).

As a means to protect the company against (an attempt at) an unsolicited takeover or other attempt to exert (de facto) control of the company, the 'Stichting Preferente Aandelen Phillips' has been granted the right to acquire preference shares in the company. As of December 31, 2022, no such right has been exercised and no preference shares have been issued. Authorized preference shares consist of 2 billion shares as of December 31, 2022 (December 31, 2021: 2 billion; December 31, 2020: 2 billion).

#### Ontions, restricted and performance shares.

Under its share-based compensation plans, the company granted stock options on its common shares up to 2013 and other conditional rights to receive common shares in the future such as restricted shares and performance shares (refer to Share-based compensation).

#### Treasury shares

In connection with the company's share repurchase programs, shares which have been repurchased and are held in Treasury for the purpose of (i) delivery under share-based compensation plans upon exercise of options, or vesting of restricted or performance shares, and (ii) capital reduction, are accounted for as a reduction of shareholders' equity. Treasury shares are recorded at cost, representing the market price on the acquisition date. When treasury shares are delivered by the company under its share-based compensation plans, such shares are removed from treasury shares on a first-in, first-out (FIFO) basis.

When treasury shares are delivered by the company upon exercise of options (granted to employees up to 2013), the difference between the cost and the cash received is recorded in retained earnings. When treasury shares are delivered by the company upon vesting of restricted shares or performance shares (granted under the company's share-based compensation plans), the difference between the market price of the shares and the cost is recorded in retained earnings, and the market price is recorded in capital in excess of par value.

The following table shows the movements in the outstanding number of shares over the last three years:

Outstanding number of shares

	2020	2021
Balance as of January 1	890,973,790	905,128,293 870,182,445
Dividend distributed	18,080,198	6,345,968 14,174,568
Purchase of treasury shares	{B,669,622}	[45,486,392] (5,080,693)
Delivery of treasury shares	4,695,170	4,194,577 -2,204,207
Issuance of new shares	48,757	
Balance as of December 31	905,128,293	870,182,445 881,480,527

The following table reflects transactions that took place in relation to former and current share-based compensation plans:

Transactions related to share-based compensation plans

Continue and Control of the Control	2020	2021	2022
Shares acquired	5,351,411	3,996,576	2,142,445
Average market price	EUR 33,81	EUR 36.15	EUR 31.76
Amount paid	EUR 181 million	EUR 144 million	EUR 68 million
Shares delivered	4,695,170	4,194,577	2,204,207
Average price (FIFO)	EUR 34,35		EUR 35.16
Cost of delivered shares	EUR 161 million	EUR 143 million	
Total shares in treasury at year-end	5,924,708	5,726,708	5,664,946
Total cost	EUR 199 million	EUR 201 million	EUR 191 million

The following transactions took place for capital reduction purposes:

Philips Group Transactions related to capital reduction

and the state of t	2020	2021 2022
Shares acquired	3,318,211	41,489,816
Average market price	EUR 39.21	EUR 36.22
Amount paid	EUR 130 million	EUR 1,503 million EUR 108 million
Cancellation of treasury shares (shares)	3,809,675	33,500,000 8,758,455
Cancellation of treasury shares (EUR)	EUR 152 million	EUR 1,216 million EUR 299 million
Total shares in treasury at year-end		7,989,815 2,169,609
Total cost		EUR 287 million EUR 33 million

Share purchase transactions related to employee option and share plans, as well as transactions related to the reduction of share capital, involved a cash outflow of EUR 187 million, A cash inflow of EUR 12 million from treasury shares mainly relates to the exercise of employee stock options (granted until 2013).

# Share repurchase methods for share-based remuneration plans and capital reduction purposes

Phillips uses different methods to repurchase shares in its own capital; (i) share buyback repurchases in the open market via an intermediary; (ii) repurchase of shares via forward contracts for future delivery of shares; and (iii) the unwinding of call options on own shares. During 2022, Philips used methods (i) to repurchase shares for capital reduction purposes and methods (ii) and (iii) to repurchase shares for share-based compensation plans.

Forward contracts to repurchase shares

# For share-based compensation plans

On June 13, 2022, Royal Philips announced that it will repurchase up to 3.2 million shares to cover certain of its obligations arising from its long-term incentive and employee stock purchases plans. Under this program, Philips entered into one forward contract for an amount of EUR 63 million to acquire 3.2 million shares with settlement dates in November 2024 and December 2024 and a weighted average forward price of EUR 19.75.

On May 19, 2021, Royal Philips announced that it will repurchase up to 2 million shares to cover certain of its obligations arising from its long-term incentive and employee stock purchase plans. Under this program, Philips entered into one forward contract for an amount of EUR 90 million to acquire 2 million shares with settlement dates in October 2023 and November 2023 and a weighted average forward price of EUR 44.85.

On January 29, 2020, Philips announced that it will repurchase up to 6 million shares to cover certain of its obligations arising from its long-term incentive and employee stock purchase plans. Under this program, Philips entered into three forward contracts to acquire in total 5 million for an amount of EUR 174 million to acquire with settlement dates varying between October 2021 and November 2022 and a weighted average forward price of EUR 34.85. On October 26, 2022, the original settlement date of two tranches entered into under this program (in total 1.75 million shares) has been extended from November 23, 2022 to November 2023, and November 2024, respectively. As of December 31, 2022, a total of 3.3 million shares (December 31, 2021; 1.5 million) under this program were acquired (settled in the fourth quarter of 2021 and 2022, respectively). This resulted in a EUR 57 million (December 31, 2021; EUR 61 million) increase in retained earnings against treasury shares.

As of December 31, 2022, the remaining forward contracts to cover obligations under share-based remuneration plans related to 7.0 million shares (December 31, 2021: 5.5 million) and amounted to EUR 211 million (December 31, 2021: EUR 203 million).

#### For capital reduction

On July 26, 2021, Philips announced a share buyback program for share cancellation purposes for an amount of up to EUR 1.5 billion. Consequently, in the third quarter of 2021 Philips entered into three forward contracts for an amount of EUR 731 million to acquire 20 million shares with settlement dates in 2022, 2023 and 2024 and a weighted average forward price of EUR 37.36. Philips executed the remainder of the program through open market purchases by an intermediary in the fourth quarter of 2021 (acquiring 21 million shares) and January 2022 (acquiring 0.8 million shares). This resulted in a EUR 781 million increase in retained earnings against treasury shares. As of December 31, 2022, a total of 2.2 million shares under this program were acquired (in the fourth quarter of 2022). This resulted in EUR 83 million increase in retained earnings against treasury shares.

As of December 31, 2022, the remaining forward contracts entered into for capital reduction purposes relate to 17.4 million shares (December 31, 2021: 19.6 million) and amounted to EUR 648 million (December 31, 2021: EUR 731 million).

#### Share call options

In 2016, Philips purchased EUR-denominated and USD-denominated call options on its own shares to hedge options granted to employees up to 2013.

In 2022, the company unwound 239,880 EUR-denominated and 152,565 USD-denominated call options against the transfer of the same number of its own shares (392,445 shares) and an additional EUR 6 million cash payment to the buyer of the call options.

As of December 31, 2022, the remaining EUR-denominated call options related to 55,750 shares while there are no remaining USD-denominated call options.

#### Shares cancellation

In June 2022, Philips completed the cancellation of 8.8 million of its common shares (with a cost price of EUR 299 million). The cancelled shares were acquired as part of the Philips' EUR 1.5 billion share repurchase programs announced on July 26, 2021.

#### Dividend distribution

#### 2023

In May 2022, Philips distributed a dividend of EUR 0.85 per common share, representing a total value of EUR 741 million (including costs). Shareholders could elect for a cash dividend or a share dividend. Approximately 45% of the shareholders elected for a share dividend, resulting in the Issuance of 14,174,568 new common shares. The settlement of the cash dividend involved an amount of EUR 4.11 million (including costs).

A proposal will be submitted to the 2023 Annual General Meeting of Shareholders to pay a dividend of EUR 0.85 per common share, in common shares only, against retained earnings for 2022.

#### 202

In June 2021, Philips distributed a dividend of EUR 0.85 per common share, representing a total value of EUR 773 million (including costs). Shareholders could elect for a cash dividend or a share dividend. Approximately 38% of the shareholders elected for a share dividend, resulting in the issuance of 6,345,968 new common shares. The settlement of the cash dividend involved an amount of EUR 482 million (including costs).

# 2020

In July 2020, Philips distributed a dividend of EUR 0.85 per common share, representing a total value of EUR 758 million (including costs). The dividend was distributed in the form of shares only resulting in the issuance of 18,080,198 new common shares.

# Limitations in the distribution of shareholders' equity

As of December 31, 2022, pursuant to Dutch law, certain limitations exist relating to the distribution of shareholders' equity of EUR 3,054 million. Such limitations relate to common shares of EUR 178 million, as well as to legal reserves required by Dutch law included under retained earnings of EUR 1,010 million and unrealized currency translation differences of EUR 1,866 million. The unrealized loss related to cash flow hedges of EUR 2 million and unrealized loss related to fair value through OCI financial assets of EUR 376 million qualify as revaluation reserves and reduce the distributable amount due to the fact that these reserves are negative.

The legal reserves required by Dutch law of EUR 1,010 million included under retained earnings relates to any legal or economic restrictions on the ability of affiliated companies to transfer funds to the parent company in the form of dividends.

As of December 31, 2021, these limitations in distributable amounts were EUR 1,947 million and related to common shares of EUR 1,77 million, as well as to legal reserves required by Dutch law included under retained earnings of EUR 654 million and unrealized currency translation differences of EUR 1,117 million. The unrealized losses related to fair value through OCI financial assets of EUR 344 million and unrealized loss related to cash flow hedges of EUR 25 million qualify as a revaluation reserve and reduce the distributable amount due to the fact that this reserve is negative.

# Non-controlling interests

Non-controlling interests relate to minority stakes held by third parties in consolidated group companies.

# Capital management

Philips manages capital based upon the IFRS measures, net cash provided by operating activities and net cash used for investing activities as well as the non-IFRS measure net debt. The definition of this non-IFRS measure and a reconciliation to the IFRS measure is included below.

Net debt is defined as the sum of long and short-term debt minus cash and cash equivalents. Group equity is defined as the sum of shareholders' equity and non-controlling interests. This measure is used by Philips Treasury management and investment analysts to evaluate financial strength and funding requirements. The Philips net debt position is managed with the intention of retaining the current strong investment grade credit rating. Furthermore, Philips' aim when managing the net debt position is dividend stability and a pay-out ratio of 40% to 50% of Adjusted income from continuing operations attributable to shareholders (reconciliation to the most directly comparable IFRS measure, Net income, is provided at the end of this note).

#### Phillps Grow

Net debt and group equity ratio	24:76	24:76 35:65
Group equity	11,901	14,475 13,283
Non-controlling Interests	31	36
Shareholders' equity	11,870	14,438 13,249
Net debt	3,708	4,676 7,028
Cash and cash equivalents	3,226	2,303
Total debt	6,934	6,980 8,201
Short-term debt	1,229	506 931
Long-term debt	5,705	6,473 7,270
AND DESIGNATION OF THE PARTY OF	2020	2021 2022

Adjusted income from continuing operations attributable to shareholders is not a recognized measure of financial performance under IFRS. The reconciliation of Adjusted income from continuing operations attributable to shareholders to the most directly comparable IFRS measure, Net income for 2022 is included in the following table.

Philips Group

Adjusted income from continuing operations attributable to shareholders 44 in millions of EUR

djusted income from continuing operations attributable to shareholders 4	1,594	1,497	84
Tax impact of adjusted items and tax only adjusting items	(285)	(527)	(370
Net finance income/expenses	(125)	(84)	
Remaining Items	299	87	6
Loss on divestment of business	**************************************	76	
Provisions for quality actions in Connected Care		94	5
Provision for public investigations tender irregularities			6
Impairment of assets in S&RC			
Portfolio realignment charges			30
R&D project impairments			13
Respironics field-action running remediation cost		94	21
Respironics field-action provision		719	2!
Other items:	299	1,069	92
Restructuring costs and acquisition-related charges	195	95	20
Impairment of goodwill	144	15	1,3!
Amortization and impairment of acquired intangible assets	377	322	3
justments for:			
come from continuing operations attributable to shareholders 1)	991	608	1,62
come from continuing operations attributable to non-controlling interests	(8)	(4)	<u> </u>
come from continuing operations	999	612	(1,61
scontinued operations, net of income taxes	(196)		(1
t Income	1,195	3,323	[1,60
	2020	2021	20:

<sup>&</sup>lt;sup>1)</sup> Shareholders in this table refers to shareholders of Koninklijke Philips N.V.

#### Debt

#### Accounting policies

Debt is initially measured at fair value net of directly attributable transaction costs, Subsequently, debt is measured at amortized cost using the effective interest rate method. Amortized cost is calculated by taking into account any discount or premium on acquisition and fees or costs that are an integral part of the effective interest rate. Debt is derecognized when the obligation under the liability is discharged, cancelled or has expired.

Lease liabilities are measured at the present value of the lease payments due over the lease term, generally discounted using the incremental borrowing rate. Lease liabilities are subsequently measured at amortized cost using the effective interest method. Lease liabilities are remeasured in case of modifications or reassessments of the lease.

Phillips has a USD 2.5 billion Commercial Paper Program and a EUR 1 billion committed standby revolving credit facility that can be used for general group purposes, such as a backstop of its Commercial Paper Program. As of December 31, 2022, Phillips did not have any loans outstanding under either facility. These facilities do not have a material adverse change clause, have no financial covenants and no credit-rating-related acceleration possibilities. Philips issued commercial paper of EUR 200 million in September 2022 and EUR 101 million in October 2022, that was repaid throughout the fourth quarter of 2022. In addition, Philips secured a EUR 1 billion credit facility in the fourth quarter of 2022 that can be used for general corporate purposes. As of December 31, 2022, Philips had EUR 500 million outstanding under the credit facility. The facility does not have a material adverse change clause, has no financial covenants and no credit-rating-related acceleration possibilities. As per March 9, 2020, Philips established a Euro Medium-Term Note (EMTN) program, a framework that facilitates the issuance of notes for a total amount up to EUR 10 billion. In 2022 Philips issued three new tranches under the program for a total of EUR 2 billion, while also redeeming its outstanding 2023 and 2024 Notes and issuing a tender offer on the outstanding 2025 and 2026 Notes.

The provisions applicable to all USD-denominated corporate bonds issued by the company in March 2008 and March 2012 (due 2038 and 2042) contain a 'Change of Control Triggering Event'. If the company would experience such an event with respect to a series of corporate bonds the company might be required to offer to purchase the bonds that are still outstanding at a purchase price equal to 101% of their principal amount, plus accrued and unpaid interest, if any. Furthermore, the conditions applicable to the EUR-denominated corporate bonds issued in 2018, 2019, 2020 and 2022 (due 2025, 2026, 2027, 2028, 2029, 2030 and 2033) contain a similar provision ('Change of Control Put Event'), Upon the occurrence of such an event, the company might be required to redeem or purchase any of such bonds at their principal amount together with interest accrued. Philips' outstanding long-term debt do not contain financial covenants.

In April 2022, Philips announced a series of Liability Management transactions to optimize its debt maturity profile. The transactions included the issuance of three series of Notes under its EMTN program for a total of EUR 2 billion with maturities in 2027, 2029 and 2033. Part of the proceeds were used to tender certain of Phillips' outstanding US Dollar denominated bonds due 2025 and 2026 and Euro-denominated bonds due 2023, 2024 and 2025, as well as make-whole and fully redeem the Euro-denominated bonds due 2023 and 2024 that were not purchased as part of the Euro tender offer. Philips issued Commercial Paper of EUR 200 million in September 2022 and EUR 101 million in October 2022. These tranches were repaid throughout the fourth quarter of 2022. In addition, in October 2022 Philips entered into a EUR 1 billion credit facility that can be used for general corporate purposes. The credit facility matures in October 2023 and has a 12-month extension option at Philips discretion. Per year-end 2022, EUR 500 million was utilized and outstanding under the credit facility. In 2022, Philips entered into a total amount of EUR 63 million forward contracts relating to the company's long-term incentive and employee stock purchase plans. A total of EUR 57 million forward contracts relating to the long-term incentive and employee stock purchase plans as announced in 2020 and EUR 83 million of forwards related to the share buyback program announced in 2021 matured throughout 2022.

In February 2021, Philips entered into two new bilateral loans amounting to a total of EUR 500 million (EUR 250 million each) with a tenor of up to one year, that were repaid In September 2021. In 2021, Philips also entered into a total amount of EUR 731 million of forward contracts relating to the EUR 1.5 billion share buyback program announced on July 26, 2021, with maturity dates in 2022, 2023 and 2024. A total amount of EUR 745 million of forward contracts matured in 2021, which completed the settlement of the EUR 1.5 billion share buyback program announced on January 29, 2019. In addition, Philips entered into a total amount of EUR 90 million of forward contracts in 2021 relating to the long-term incentive and employee stock purchase plans announced on May 19, 2021, with maturity dates in 2023, and a total amount of EUR 123 million of forward contracts matured in 2021 relating to the company's long-term incentive and employee stock purchase plans announced on October 22, 2018 and January 29, 2020.

# Long-term debt

The following tables present information about the long-term debt outstanding, its maturity and average interest rates in 2022 and 2021.

Philips Group Long-term debt in millions of EUR unless otherwise stated

				2022			
	amount outstanding	Current portion	Non-current portion	Between 1 and 5 years	amount due after 5 years	average remaining term [In years]	average rate of interest
USD bonds	1,378			250	1,128		6.3%
Foretard contracts	4,061 858	1.00.000					
Lease Kabilities	1,082	230		504	348		2.4%
Bank borrowings	705		702	702			1.7%
Other long-term debt	28	4		17.		8.9	2.9%
Long-term debt	8,111	842	7,270	3,562	3,706	6.1	2.4%

Philips Group Long-term debt in millions of EUR unless otherwise stated

	2021						
	amount outstanding	Current portion	Non-current portion	Between 1 and 5 years	amount due after 5 years	average remaining term (In years)	average rate of interest
USD bands	1,313		1,313	255	1,058	15.1	6.3%
EUR bonds	3,233		3,233	2,242	991	4.4	1.0%
Forward contracts	934	196	738	738		1.6	
Lease liabilities	1,220	257	963	580	383	4.2	2.1%
Bank borrowings	203	1	202	202		3.2	0.1%
Other long-term debt	30	5	26	18		8,6	3.5%
Long-term debt	6,933	459	6,473	4,034	2,439	5.0	2.1%

#### Bonds

The following table presents the amount outstanding and effective rate of bonds.

Phillips Group
Unsecured Bonds in millions of EUR unless otherwise stated

	effective rate	2021	2022
Unsecured EUR Bonds	·		,
Due 05/09/2023; 1/2%	0,634%	500	
Due 02/05/2024; 3/4%	0.861%	500	
Due 22/05/2026; 1/2%	0.608%	750	750
Due 02/05/2028; 1 3/8%	1.523%	500	500
Due 30/03/2025; 1 3/8%	1.509%	500	346
Due 30/03/2030; 2%	2.128%	500	500
Due 05/05/2027; 1 7/8%	2.049%		750
Due 05/11/2029; 2 1/8%	2.441%		650
Due 05/05/2033; 2 5/8%	2.710%		600
Unsecured USD Bonds	1		
Due 15/05/2025; 7 3/4%	7,429%	56	51
Due 01/06/2026; 7 1/5%	6.885%	120	119
Due 15/05/2025; 7 1/8%	6.794%	74	7.8
Due 11/03/2038; 6 7/8%	7.210%	641	683
Due 15/03/2042; 5%	5.273%	441	470
Adjustments <sup>11</sup>	•	(37)	(57)
Unsecured Bonds		4,545	5,439

 $<sup>^{1)}</sup>$  Adjustments related to both EUR and USD bonds and concern bond discounts, premium and transaction costs.

# Leases

The following table presents a reconciliation between the total of future minimum lease payments and their present value.

Philips Group Lease liabilities in millions of EUR

2021			Z022 ( )	
	future minimum lease payments	Interest	present value of minimum lease payments	future minimum lease paymentsinterest:present value of minimum lease payments
Less than one year	280	22	257	251 21 230
Between one and five years	636	56	580	
More than five years	417	34	383	376 28 376 376
Lease liabilities	1,333	113	1,220	

# Short-term debt

Philips Group Short-term debt in millions of EUR

	2021 2022
Shart-term bank borrowings	47
Current portion of long-term debt	459 842
Short-term debt	506 931

During 2022, the weighted average interest rate on the bank borrowings was 5.7% (2021: 1.2%). This increase was mainly driven by financial market conditions across various countries globally.

# Provisions

# Accounting policies

A provision is a liability of uncertain timing or amount. Provisions are recognized if, as a result of a past event, the company has a present legal or constructive obligation, it is probable that an outflow of economic benefits will be required to settle the obligation and the amount can be estimated reliably. Provisions are measured at the present value of the expenditures expected to be required to settle the obligation using a pre-tax discount rate that reflects current market assessments of the time value of money. The increase in the provision due to passage of time (accretion) is recognized as interest expense.

#### Restructuring-related provisions

Provisions for severance and termination benefits are recognized for those costs only when the company has a detailed formal plan for the restructuring and has raised a valid expectation with those affected that it will carry out the restructuring by starting to implement that plan or announcing its main features to those affected by it. Before a provision is established, the company recognizes any impairment loss on the assets associated with the restructuring.

### Accounting estimates and judgments

By their nature, the recognition of provisions require estimates and assumptions regarding the timing and the amount of outflow of resources. The main estimates include:

- Respironics field-action provision the provision requires management to make estimates and assumptions about items such as quantities and the portion of products to be remediated through replacement or repair.
- Product warranty provisions the provisions for assurance-type product warranty reflect the estimated costs of replacement and free-of-charge services that will be incurred by the company with respect to products sold and include costs to execute field change orders.
- Environmental provisions provisions for environmental remediation can change significantly due to the emergence of additional information regarding the extent or nature of the contamination, the need to utilize alternative technologies, actions by regulatory authorities as well as changes in judgments and discount rates.
- Legal provisions provisions for legal claims and investigations reflect the best estimate of the outflow of resources, supported by internal and external legal counsel, when it is probable that such outflow of resources will be required to settle an obligation.
- Contingent consideration provisions the provision for contingent consideration reflects the fair value of the expected payment to former shareholders of an acquired company for the exchange of control if specified future events occur or conditions are met, such as the achievement of certain regulatory milestones or the achievement of certain commercial milestones. The provision for contingent consideration can change significantly due to changes in the estimated achievement of milestones and changes in discount rates. Changes in fair value of the contingent consideration liability are reflected in other business income (expenses).

### Phillips Group Provisions in millions of EUR

	2021			2022			
<del></del>	long-term	short-term	total	long-term short-term total			
Post-employment benefits 1)	659		659	546			
Respironics field-action provision	52	525	577	390			
Product warranty provisions	32	207	238	57. 287 344			
Environmental provisions	99	26	124	83 20 104			
Restructuring-related provisions	8	58		6 134 140			
Legal provisions	53	39	91	19			
Contingent consideration provisions	156	52	208	89 23 113			
Other provisions	257	92	349	279			
Provisions	1,315	998	2,313	1,097 1,018 2,115			

<sup>1]</sup> For more details refer to Post-employment benefits.

### Respironics field action provision

On June 14, 2021, Phillips' subsidiary, Philips Respironics initiated a voluntary recall notification in the United States and field safety notice outside the United States for certain sleep and respiratory care products related to the polyester-based polyurethane (PE-PUR) sound abatement foam in these devices.

The repair and replacement program is under way globally. Because of the prioritization of the repair and replace program, Phillips is currently not taking new orders for sieep therapy systems, while masks and other consumables continue to be sold. As of December 31, 2022, approximately 90% of the production required for the delivery of replacement devices to patients has been completed. The time to complete the program is impacted by the dependency on supply of materials, including from China, and global logistics capacity. Philips Respironics is also conducting a test and research program with independent laboratories.

Philips has recognized a provision based on Philips' best estimate of the costs to repair or replace devices subject to the Respironics field action. The provision is related to the cost to repair and/or replace affected devices and includes, amongst others, the costs for the remaining production, the cost of intensified communication with physicians and patients, material costs, labor cost and logistics. The provision does not include any product liability costs or other claims. Movements during the year were as follows:

#### Philips Group Respironics Hafd-action provision in millions of EUR

	2021 2022
Balance as of January 1	577
Additions	719 250
Utilizations	(175) (486)
Translation differences	33 7
Salance as of December 31	577 - 390

Additions for the year reflect updated expectations in relation to the volume of devices eligible for remediation as well as additional costs related to the acceleration of the program. As of December 31, 2022, Philips Respironics expects to remediate a total of around 5.6 million devices (specific CPAP, BiPAP and mechanical ventilator devices) globally, excluding certain end-of-life devices that are expected to be retired. In 2022, following Phillips Respironics' comprehensive patient and customer communication outreach and based on current insights, the total expected units to be remediated have increased by approximately 0.4 million, primarily in the US. Furthermore, efforts to accelerate the program resulted in a shift towards replacement, which increased the replacement share to 60% (compared to 46% as of December 31, 2021) and as a result further reduced repair quantities. Utilizations for the year reflect the costs incurred in executing the repair and replace program during the year.

The completion of the field action continues to be subject to significant uncertainties, which require management to make estimates and assumptions about items such as quantities and the portion to be replaced or repaired. As of December 31, 2022, the impact of changes in these main assumptions and estimates, holding other assumptions constant, on the field action provision are as follows:

## Philips Group Main assumptions in millions of EUR unless otherwise stated

a consistence i man condition de la consistence la children la chi	Increase [decrease] in pro	ovision
Assumption	Increase individual assumption by 10%	Decrease individual assumption by 10%
Total quantity of devices remaining	26	(26)
Replacement share	12	[12]

Actual outcomes in future periods may differ from these estimates and affect the company's results of operations, financial position and cash flows.

In addition, running remediation costs of EUR 210 million (2021; EUR 94 million) related to the remediation, such as testing, external advisory and regulatory response and additional right-of-return and warranty provisions have been incurred.

Following the FDA's inspection of certain of Philips Respironics' facilities in the US in 2021 and the subsequent inspectional observations, the US Department of Justice, acting on behalf of the FDA, in July 2022 started discussions with Philips regarding the terms of a consent decree to resolve the identified issues. At the end of December 2022, the discussions are ongoing. Furthermore, Philips is a defendant in a number of consumer class action lawsuits from users of the affected devices and a number of individual

personal injury and other compensation claims. To date no provisions have been recorded for the litigation and investigations associated with the Respironics field action. For legal matters including claims refer to Contingencies.

#### Product warranty provisions

The provisions for assurance-type product warranty reflect the estimated costs of replacement and free-of-charge services that will be incurred by the company with respect to products sold, and include costs to execute field change orders. The field action provision in connection with the Philips Respironics voluntary recall notification is shown separately above.

The company expects the provisions to be utilized mainly within the next year.

Philips Group Provisions for assurance-type product warranty in millions of EUR

12 That Miles 1991 William Street Was a Commission of the Administration of the Administ	2022 2022
Balance as of January 1	167 238
Additions	364 320
Utilizations	(265) (224)
Transfer to liabilities associated with assets held for sale	(37)
Translation differences and other	10 9
Balance as of December 31	238 344

Additions in 2022 include quality actions of EUR 108 million in the Connected Care segment, mainly for the following matters:

In February 2022, Philips issued a field safety notice notifying customers of a potential issue with the Adult SMART Pads Cartridge (M5071A) and the Infant/Child SMART Pads Cartridge (M5072A) for use specifically with the HeartStart HS1 Automated External Defibrillator (AED) devices. Phillips has identified that for affected pads the HS1 AED could deliver less effective or ineffective therapy. Philips is actively working on replacing these pads and has commenced the replacement program in 2022.

In March 2022, Phillips Respironics issued a voluntary recall notification/field safety notice to customers of its V60, V60 Plus and V680 ventilators, regarding a potential issue that could affect the main electrical circuit ("35V Rail") powering the ventilator and alarm. This notification was updated in April 2022 with additional customer instructions. In June 2022, Phillips issued a further update to this notification, regarding the projected correction for this matter. To address the issue with the 35V Rail, Phillips Respironics has commenced the remediation program in 2022.

#### Environmental provisions

The environmental provisions include accrued costs recorded with respect to environmental remediation in various countries. In the United States, subsidiaries of the company have been named as potentially responsible parties in state and federal proceedings for the clean-up of certain sites.

Provisions for environmental remediation can change significantly due to the emergence of additional information regarding the extent or nature of the contamination, the need to utilize alternative technologies, actions by regulatory authorities as well as changes in judgments and discount rates.

Approximately EUR 73 million of the long-term provision is expected to be utilized after one to five years, with the remainder after five years. For more details on the environmental remediation refer to Contingencies.

Philips Group Environmental provisions in millions of EUR

SANGER STATE OF THE STATE OF TH	2021	2022
Balance as of January 1	183	124
Additions	18	15
Viillations	(15)	[17]
Releases	(64)	(2)
Changes in discount rate	(10)	[27]
Accretion	3	1
Translation differences and other	9	1- (
Balance as of December 31	124	104

The additions and the releases of the provisions originate from additional insights in relation to factors like the estimated cost of remediation, changes in regulatory requirements and efficiencies in completion of various site work phases.

Based on the progressive insight with respect to site remediation experience, technological progress and risk-based clean-up strategies, the estimated remaining duration of remediation activities for environmental liabilities for infinite environmental sites was revised in 2021 from 60 years to 30 years. The resulting release was EUR 55 million of which EUR 33 million is recorded in continuing operations and EUR 22 million in discontinued operations.

## Restructuring-related provisions

## Philips Group

Restructuring-related provisions in millions of EUR

January 1, 2022 additions villoations releases other changes December 31, 202
750
Complete City
Personal Health 9 9 (7) (2) 0
Other 16 52 (14) (5) 0
_Philips Group 66 154 (61) (18) (1) 14

In 2022, Philips initiated general productivity actions aimed at simplifying the organization to streamline the way of working and reduce operating expenses. This includes an immediate reduction of around 4,000 positions globally across the organization, subject to consultation with the relevant workers councils and social partners, with severance and termination-related costs expected to be approximately EUR 130 million in aggregate, of which EUR 80 million was recorded in 2022.

In addition, restructuring projects were executed during the year, of which the most significant impacted Diagnosis & Treatment and Other and mainly took place in the US and Netherlands. The restructuring mainly comprised product portfolio rationalization and the reorganization of global support functions. The company expects the provisions to be utilized mainly within the next year.

In 2021, the most significant restructuring projects impacted Diagnostic & Treatment and Connected Care businesses and mainly took place in the Netherlands and US.

The movements in the provisions for restructuring in 2021 are presented by segment as follows:

#### Philips Group

Restructuring-related provisions in millions of EUR

	January 1, 2021	additions	utilizations	releases	other changes	December 31, 2021
Diagnosis & Treatment	33	23	(19)	(13)	1	25
Connected Care	17	16	(12)	(4)	-	17
Personal Health	28	6	(21)	(6)	2	9
Other	38	10	(21)	(16)	4	14
Philips Group	117	55	(73)	(39)	6	66

### Legal provisions

The company and certain of its group companies and former group companies are involved as a party in legal proceedings, including regulatory and other governmental proceedings

Philips Group Legal provisions in militons of EUR

	2021	2022
Balance as of January 1	72	91
Additions	43	89
Acquisitions	38	4
Utilizations	(17)	(100)
Releases	(48)	(3)
Accretion	1	
Translation differences and other	3	7
Balance as of December 31	91	89

The majority of the movements in the above schedule are: Additions mainly relate to a provision recognized for alleged tender irregularities as disclosed in note Contingencies and provisions recognized for CRT matters. Utilizations mainly relate to the settlement of investigations in the Connected Care businesses (unrelated to the Philips Respironics voluntary recall notification).

For details of other legal matters, including regulatory and other governmental proceedings, refer to Contingencies.

The company expects the provisions to be utilized mainly within the next three years.

## Contingent consideration provisions

#### Philips Group

Contingent consideration provisions in millions of EUR

	2021
Balance as of January 1	318 208
Acquisitions	16 95
Utilizations	(48) (105)
Fair value changes	(78)
Balance as of December 31	208 113

The provision for contingent consideration reflects the fair value of the expected payment to former shareholders of an acquiree for the exchange of control if specified future events occur or conditions are met, such as the achievement of certain regulatory milestones or the achievement of certain commercial milestones. The provision for contingent consideration can change significantly due to changes in the estimated achievement of milestones and changes in discount rates. Changes in fair value of the contingent consideration liability are reflected in other business income.

In 2021 and 2022, the fair value changes mainly related to EPD. In 2022, the decrease of EUR 61 million in the fair value of the contingent consideration comprised of EUR 30 million due to the revisions to EPD's forecast due to more severe short-term impacts of COVID-19 and the competitive environment, and EUR 31 million due to delays in achievement of certain milestones. In 2021, the decrease of EUR 45 million in the fair value of the contingent consideration comprised of EUR 14 million due to the revisions to EPD's forecast due to more severe short-term impacts of COVID-19 and the competitive environment, and EUR 31 million due to delays in achievement of certain milestones.

The company expects the provisions to be utilized mainly within the next three years.

## Other provisions

Phillips Group Other provisions in millions of EUR

	2021 2022
Balance as of January 1	372 349
Additions	89 160
Utilizations	(87) (95)
Releases	(29) (35)
Accretion	(5) (3)
Translation differences and other	9 14
Balance as of December 31.	349 390

The main elements of other provisions are:

- provisions for employee jubilee funds EUR 83 million (2021: EUR 94 million);
- self-insurance provisions of EUR 57 million (2021: EUR 43 million);
- provisions for non-income taxes/social security of EUR 46 million (2021; EUR 37 million);
- provisions for rights of return of EUR 36 million (2021: EUR 40 million);
- provisions for decommissioning costs of EUR 33 million (2021: EUR 33 million);
- provisions for onerous contracts of EUR 38 million (2021: EUR 12 million), reflecting non-cancellable commitments on supplies for which no future demand or alternative usage has been identified, primarily caused by volatility in demand due to COVID-19.
- the remaining provisions relate to a variety of positions, for example provision for disability of employees and provision for royalty obligations.
- the releases in 2021 and 2022 are due to the reassessment of the positions in other provisions throughout the year.

The company expects the provisions to be utilized mainly within the next five years, except for:

- · provisions for employee jubilee funds of which half is expected to be utilized after five years;
- provisions for decommissioning costs of which half is expected to be utilized after five years;
- · provisions for rights of return to be utilized mainly within the next year.

### Post-employment benefits

#### Accounting policies

#### Defined contribution plans

A defined contribution plan is a post-employment benefit plan for which the company pays fixed contributions into a separate entity and will have no legal or constructive obligation to pay further amounts. Obligations for contributions to defined contribution pension plans are recognized as an employee benefit expense in the Consolidated statements of income in the periods during which services are rendered by employees.

#### Defined Benefit plans

A defined benefit plan is a post-employment benefit plan that is not a defined contribution plan. Defined benefit plans define an amount of pension benefit that an employee will receive after retirement. That pension benefit typically depends on several factors such as years of service, age and salary.

The net pension asset or liability recognized in the Consolidated balance sheets in respect of defined benefit plans is the fair value of plan assets less the present value of the projected defined benefit obligation at the Consolidated balance sheets date. The defined benefit obligation is calculated annually by qualified actuaries using the projected unit credit method. Recognized assets are limited to the present value of any reductions in future contributions or any future refunds. The net pension liability is presented as a long-term provision; no distinction is made for the short-term portion.

For the company's major plans, a full discount rate curve of high-quality corporate bonds is used to determine the defined benefit obligation, where available. The curves are based on the Mercer Yield Curve methodology, which uses data of corporate bonds rated AA or equivalent. For the other plans the Mercer Yield Curve/Mercer Methodology has also been used taking into account the cash flows as much as possible in case there is a deep market in corporate bonds. For plans in countries without a deep corporate bond market, the discount rate is based on government bonds and the plan's maturity.

Pension costs in respect of defined benefit plans primarily represent the increase of the actuarial present value of the obligation for post-employment benefits based on employee service during the year and the interest on the net recognized asset or liability in respect of employee service in previous years.

Remeasurements of the net defined benefit asset or liability comprise actuarial gains and losses, the return on plan assets (excluding interest) and the effect of the asset ceiling (excluding interest). The company recognizes all remeasurements in Other comprehensive income.

Past service costs arising from the introduction of a change to the benefit payable under a plan or a significant reduction of the number of employees covered by a plan (curtailment) are recognized in full in the Consolidated statements of income.

Short-term employee benefit obligations are measured on an undiscounted basis and are expensed as the related service is provided. The company recognizes a liability and an expense for bonuses and incentives based on a formula that takes into consideration the profit attributable to the company's shareholders after certain adjustments.

The company's net obligation in respect of other long-term employee benefits is the amount of future benefit that employees have earned in return for their service in the current and prior periods, such as jubilee entitlements. That benefit is discounted to determine its present value. Remeasurements are recognized in the Consolidated statements of income in the period in which they arise.

Further information on other employee benefits can be found in Provisions in the Other provisions section.

### Accounting estimates and Judgments

To make the actuarial calculations for the valuation of defined benefit obligations, assumptions are needed for interest rates, healthcare cost increases, future pension increases, life expectancy and employee turnover rates. The actuarial calculations are made by external actuaries based on inputs from observable market data, such as corporate bond returns and yield curves to determine the discount rates to apply, mortality tables to determine life expectancy and inflation rates to determine future salary and pension growth assumptions.

Employee post-employment benefit plans have been established in many countries in accordance with the legal requirements, customs and the local practice in the countries involved. The larger part of post-employment benefits are company pension plans, of which some are funded and some are unfunded. All funded post-employment benefit plans are considered to be related parties.

Most employees that take part in a company pension plan are covered by defined contribution (DC) pension plans. The main DC plans are in the Netherlands and the United States. The company also sponsors a number of defined benefit (DB) pension plans. The benefits provided by these plans are based on employees' years of service and compensation levels.

The company also sponsors a limited number of DB retiree medical plans. The benefits provided by these plans typically cover a part of the healthcare costs after retirement. None of these plans are individually significant to the company and are therefore not further separately disclosed.

The larger funded DB and DC plans are governed by independent Trustees who have a legal obligation to protect the interests of all plan members and operate under the local regulatory framework.

The DB plans in Germany and the United States make up most of the defined benefit obligation (DBO) and the net position. The company also has DB plans in the rest of the world; however these are individually not significant to the company and do not have a significantly different risk profile that would warrant separate disclosure.

The adjacent table provides a break-down of the present value of the funded and unfunded DBO, the fair value of plan assets and the net position in Germany, the United States and in Other Countries. The table also provides the value of reimbursement rights.

# Philips Group Post-employment benefits in millions of EUR

	Germany		United	United States		Other Countries		Total	
-	2021	2022	2021	2022	2021	2022	2021	2022	
Present value of funded DBQ	(606)	(489)	(558)	(440)	(206)	(179)	(1,370)	(1,108)	
Present value of unfunded DBO	(316)	(249)	{149}	(128)	(135)	(136)	(G00)	(513)	
Total present value of DBO	(921) 🕾	(738)	(708)	[568]	(341)	(315)	(1,970)	{1,621]	
Fair value of plan assets		477	623	474	185	171	1,380	1,122	
Net position	(349)	[261]	(84)	[94]	(157)	(144)	(590]	[499]	
	3.3			(1.00) (1.00) (1.00) (1.00) (1.00) (1.00) (1.00) (1.00) (1.00) (1.00) (1.00) (1.00) (1.00) (1.00) (1.00) (1.00) (1.00) (1.00) (1.00) (1.00) (1.00) (1.00) (1.00) (1.00) (1.00) (1.00) (1.00) (1.00) (1.00) (1.00) (1.00) (1.00) (1.00) (1.00) (1.00) (1.00) (1.00) (1.00) (1.00) (1.00) (1.00) (1.00) (1.00) (1.00) (1.00) (1.00) (1.00) (1.00) (1.00) (1.00) (1.00) (1.00) (1.00) (1.00) (1.00) (1.00) (1.00) (1.00) (1.00) (1.00) (1.00) (1.00) (1.00) (1.00) (1.00) (1.00) (1.00) (1.00) (1.00) (1.00) (1.00) (1.00) (1.00) (1.00) (1.00) (1.00) (1.00) (1.00) (1.00) (1.00) (1.00) (1.00) (1.00) (1.00) (1.00) (1.00) (1.00) (1.00) (1.00) (1.00) (1.00) (1.00) (1.00) (1.00) (1.00) (1.00) (1.00) (1.00) (1.00) (1.00) (1.00) (1.00) (1.00) (1.00) (1.00) (1.00) (1.00) (1.00) (1.00) (1.00) (1.00) (1.00) (1.00) (1.00) (1.00) (1.00) (1.00) (1.00) (1.00) (1.00) (1.00) (1.00) (1.00) (1.00) (1.00) (1.00) (1.00) (1.00) (1.00) (1.00) (1.00) (1.00) (1.00) (1.00) (1.00) (1.00) (1.00) (1.00) (1.00) (1.00) (1.00) (1.00) (1.00) (1.00) (1.00) (1.00) (1.00) (1.00) (1.00) (1.00) (1.00) (1.00) (1.00) (1.00) (1.00) (1.00) (1.00) (1.00) (1.00) (1.00) (1.00) (1.00) (1.00) (1.00) (1.00) (1.00) (1.00) (1.00) (1.00) (1.00) (1.00) (1.00) (1.00) (1.00) (1.00) (1.00) (1.00) (1.00) (1.00) (1.00) (1.00) (1.00) (1.00) (1.00) (1.00) (1.00) (1.00) (1.00) (1.00) (1.00) (1.00) (1.00) (1.00) (1.00) (1.00) (1.00) (1.00) (1.00) (1.00) (1.00) (1.00) (1.00) (1.00) (1.00) (1.00) (1.00) (1.00) (1.00) (1.00) (1.00) (1.00) (1.00) (1.00) (1.00) (1.00) (1.00) (1.00) (1.00) (1.00) (1.00) (1.00) (1.00) (1.00) (1.00) (1.00) (1.00) (1.00) (1.00) (1.00) (1.00) (1.00) (1.00) (1.00) (1.00) (1.00) (1.00) (1.00) (1.00) (1.00) (1.00) (1.00) (1.00) (1.00) (1.00) (1.00) (1.00) (1.00) (1.00) (1.00) (1.00) (1.00) (1.00) (1.00) (1.00) (1.00) (1.00) (1.00) (1.00) (1.00) (1.00) (1.00) (1.00) (1.00) (1.00) (1.00) (1.00) (1.00) (1.00) (1.00) (1.00) (1.00) (1.00) (1.00) (1.00) (1.00) (1.00) (1.00) (1.00) (1.00) (1.00) (1.00) (1.00) (1.00) (1.00) (1.00) (1.00) (1.00) (1.00) (1.00) (1.00) (1.00) (1.00) (1				100 1 10 A 11 A 1 A 1 A 1 A 1 A 1 A 1 A	
Value of reimbursement rights	i:			According to the control of the cont		j		6	

The classification of the net position is as follows:

Classification net position in millions of FUR

	Germany	United States	Other Countries	Total	
	2021 2022	2021 2022	2021 2022	2021 2022	
Total asset for plans in a surplus	3	65 34	1 girdi 2000 40	69 46	
Total liability for plans in a deficit	(352) (270)	(149) (128)	(157) (148)	(659) (546)	
Provisions for post-employment benefit plans under		kielieikeine K	Zeod do conferencia de la Carta	77.1 171.1 7 7 7 111.1	
AHFS		Marine in the control	,	100 201 000000	
Net position	(349) [261]	[84] [94]	[157] [144]	(590) (499)	

#### Germany

The company has several DB plans in Germany which for the largest part are unfunded, meaning that after retirement the company is responsible for the benefit payments to

Due to the relatively high level of social security in Germany, the company's pension plans mainly provide benefits for the higher earners. The plans are open for future pension accrual. Indexation is mandatory due to legal requirements. Some of the German plans have a DC design, but are accounted for as DB plans due to a legal minimum return requirement.

Company pension commitments in Germany are partly protected against employer bankruptcy via the "Pensions-Sicherungs-Verein" which charges a fee to all German companies providing pension promises.

Philips is one of the sponsors of Philips Pensionskasse VVaG in Germany, which is a multi-employer plan. The plan is classified and accounted for as a DC plan.

### The United States

The US DB pension plans are closed plans without future pension accrual. For the funding of any deficit in the US plan the Group adheres to the minimum funding requirements of the US Pension Protection Act.

The assets of the US funded pension plans are in Trusts governed by fiduciaries. The non-qualified pension plans that cover accrual above the maximum salary of the funded

The company's qualified pension commitments in the United States are covered via the Pension Benefit Guaranty Corporation which charges a fee to US companies providing DB pension plans. The fee is also dependent on the amount of unfunded vested liabilities.

#### Risks related to DB plans

DB plans expose the company to various demographic and economic risks such as longevity risk, investment risks, currency and interest rate risk and in some cases inflation risk. The latter plays a role in the assumed wage increase but more importantly in some countries where indexation of pensions is mandatory.

The company has an active de-risking strategy in which it constantly looks for opportunities to reduce the risks associated with its DB plans. Liability-driven investment strategies, lump sum cash-out options, buy-ins, buy-outs and a change to DC are examples of the strategy.

## Investment policy in the largest pension plans

Pension fund trustees are responsible for and have full discretion over the investment strategy of the plan assets. The plan assets of the Philips pension plans are invested in well diversified portfolios. The Interest rate sensitivity of the fixed income portfolio is closely aligned to that of the plan's pension liabilities for most of the plans. Any contributions from the sponsoring company are used to further increase the fixed income part of the assets. As part of the investment strategy, any improvement in the funded ratio over time is used to further decrease the interest rate mismatch between the plan assets and the pension liabilities.

## Summary of pre-tax costs for post-employment benefits and reconciliations

The adjacent table contains the total of current and past service costs, administration costs and settlement results as included in Income from operations and the interest cost as included in Financial expenses.

Philips Group
Pre-tax costs for post-employment benefits in millions of EUR

condensation in the control of the shift of the control of the shift of the control of the contr	2020	2021 2022
Defined benefit plans	74	36 50
- Included in Income from operations	59	28 39
- Included in financial expense	13	8
included in Discontinued operations	1	1 100
Defined contribution plans	366	375400
- included in Income from operations	328	36B 400
Included in Discontinued operations	8	7
Post-employment benefits costs .	440	411 449

## Summary of the reconciliations for the DBO and plan assets

The adjacent tables contain the reconciliations for the DBO and plan assets.

Philips Group Defined benefit obligations in millions of EUR

		2022
Balance as of January 1	2,153	1,970
Service cost		32
Interest cost		36
Employee contributions	7	in it it it.
Actuarial (gains) / losses		
- demographic assumptions	3	
- financial assumptions	(86)	(366)
- experience adjustment	(6)	12
(Negative) past service cost		16
Settlements	(00)	Temporal Community
Benefits paid from plan		(95)
Benefits paid directly by employer	(33)	(41)
Translation differences and other	52	52
Balance as of December 31	1,970	1,621

## Philips Group

Plan assets in millions of EUR

	2021 2022
Belance as of January 1	1,403
Interest Income on plan assets	25 26
Admin expenses paid	(1)
Return on plan assets excluding Interest income	44 (254)
Employee contributions	7
Employer contributions	33 17
Settlements	(86) . O
Benefits pald from plan	(96) (95)
Translation differences and other	50 45
Balance as of December 31	1,380 1,122

The past service cost in 2022 mainly relates to the retiree medical plans in Brazil. The settlement amounts of 2021 mainly relate to the transfer of the provident fund plan into the government provident fund in India.

### Plan assets allocation

The asset allocation in the company's DB plans as of December 31 was as follows:

Phillips Group Plan assets allocation in millions of EUR

2021 :::	2022
Assets quoted in active markets	
- Debt securities 790	560
**************************************	
- Other	203
ASSECTION QUICE IN RECEIVE THAT KETS  1. The beautiful for the second of	
- Equity securities	101
01	258
Total assets 1,380 ii	1,122

The plan assets in 2022 contain 32% (2021; 29%) unquoted plan assets. Plan assets in 2022 do not include property occupied by or financial instruments issued by the company.

The mortality tables used for the company's largest DB plans are:

Germany: Heubeck-Richttafeln 2018 Generational, assuming 93% of mortality rates for male retirees between age 60 and 85 US: PRI-2012 Generational with MP2021 improvement scale + white collar adjustment

The weighted averages of the assumptions used to calculate the DBO as of December 31 were as follows:

Assumptions used for defined benefit obligations in Germany, the United States and the rest of the world in %

	Germany	United States	Other Countries	Total
	2021 2022	2021 2022	2021 2022	2021 2022
Discount rate	1.1% 4.1%	2.6% 5.2%	2.1% 4.9%	1.8% 4.7%
Inflation rate	1.8% 2.0%	2.2% 2.3%	2.0% 2.6%	2.0% 2.2%
Salary Increase	2.5% 2.8%	0.0% 0.0%	2.9% 3.3%	2.6% 2.9%

## Sensitivity analysis

The following table illustrates the approximate impact on the DBO from movements in key assumptions. The DBO was recalculated using a change in the assumptions of 1% which overall is considered a reasonably possible change. The impact on the DBO because of changes in discount rate is normally accompanied by offsetting movements in plan assets, especially when using matching strategies.

The average duration of the DBO of the DB plans is 8 years (Germany: 9, United States: 8, and Other countries: 8) as of December 31, 2022 (2021: 11 years).

Philips Group Sensitivity of key assumptions in millions of EUR

	2021	2022
	2027	LULE ,
Increase		I
INCIDENCE OF THE PROPERTY OF T		
Direction (10V	(196)	71337
Discount rate (1% movement)		
	OD	received the contract of the
Pension increase (1% movement)		prince a comment of the first
Ed		
Salary increase (1% movement)	13	,,,,,,,,,,,,,,,,,,,,,,,,,,,,,,,,,,,,,,,
1		39
Longevity		
Decrease		
. A COLUMN AND AND A COLUMN AND AND A COLUMN AND AND AND A COLUMN AND AND AND AND AND AND AND AND AND AN		,,,
Discount rate (1% movement)	241	
SANYA CANADA MANDA		
Pension increase (1% movement)	(83)	(49)
Secretification and the manufacture and assessment as the contraction of the contraction and the contracti	1221	4
Salary increase (1% movement)	(18)	;::::::\:::::::(11}:

<sup>1)</sup> The mortality table (i.e. longevity) also impacts the DBO. The above sensitivity table illustrates the impact on the DBO of a further 10% decrease in the assumed rates of mortality for the company's major plans. A 10% decrease in assumed mortality rates equals improvement of life expectancy by 0.5 - 1 year.

## Cash flows and costs in 2023

Cash outflows in relation to post-employment benefits are estimated to amount to EUR 464 million in 2023, consisting of:

- EUR 19 million employer contributions to funded DB plans (Germany: EUR 7 million, United States: EUR 0 million, Other Countries: EUR 12 million);
- EUR 43 million cash outflows in relation to unfunded DB plans (Germany: EUR 20 million, United States: EUR 11 million, Other Countries: EUR 12 million); and
- EUR 402 million employer contributions to DC plans (Netherlands: EUR 186 million, United States: EUR 153 million, Other Countries: EUR 63 million).

The service and administration cost for 2023 is expected to amount to EUR 29 million for DB plans. The net interest cost for 2023 for the DB plans is expected to amount to EUR 21 million. The cost for DC pension plans in 2023 is equal to the expected DC cash flow.

### Accrued liabilities

#### Accounting policies

Accrued flabilities are initially measured at fair value and subsequently at amortized cost and are derecognized when the obligation under the liability is discharged, cancelled or has expired.

Accrued liabilities are summarized as follows:

Philips Group
Accrued liabilities in millions of EUR

	2021 2022
Personnel-related costs:	
- Salaries and wages	566
- Accrued holiday entitlements	127 97
- Other personnel-related costs	108 101
Fixed-asset-related costs:	
- Gas, water, electricity, rent and other	33 46
Communication and IT costs	82 64
Distribution costs	122
Sales-related costs:	1
- Commission payable	7   1.2711-2711   3   1.11 - 8 -
- Advertising and marketing-related costs	175
- Other sales-related costs	20 20
Material-related costs	130 132
Interest related accruals	52
Other accrued liabilities	362 361
Accrued liabilities	1,784 1,626

## Other liabilities

### Accounting policies

Other liabilities are initially measured at fair value and subsequently at amortized cost and are derecognized when the obligation under the liability is discharged, cancelled or

The company recognizes contract liabilities if a payment is received or a payment is due (whichever is earlier) from a customer before the company transfers the related goods or services. Contract liabilities are recognized as revenue when the company performs under the contract (i.e., transfers control of the related goods or services to the customer).

#### Other non-current liabilities

Non-current liabilities were EUR 60 million as of December 31, 2022 (December 31, 2021: EUR 56 million).

Non-current liabilities are associated mainly with indemnification and non-current accruals.

## Other current liabilities

Other current liabilities are summarized as follows:

Philips Group
Other current liabilities in millions of EUR

	2021 2022
Accrued customer rebates	280 213 190 115
Other taxes including social security premiums  Other labilities	
Other current liabilities	587 448

## Contract liabilities

Non-current contract liabilities were EUR 515 million as of December 31, 2022 (December 31, 2021: EUR 446 million) and current contract liabilities were EUR 1,696 million as of December 31, 2022 (December 31, 2021: EUR 1,491 million).

The current contract liabilities increased by EUR 205 million, which is mainly driven by an increase in deferred balances for customer service contracts.

The current contract liabilities as of December 31, 2021 resulted in revenue recognized of EUR 1,491 million in 2022.

## Cash flow statement supplementary information

## Accounting policies

## Cash and cash equivalents

Cash and cash equivalents include all cash balances, certain money market funds and short-term highly liquid investments with an original maturity of three months or less  $that are readily convertible into known amounts of cash. Bank overdrafts are included in borrowings in current \verb|liab|| littles.$ 

## Cash flow statements

The cash flow statement is prepared using the indirect method. Cash flows related to interest and tax are included in operating activities. Assets and liabilities acquired as part of a business combination are included in investing activities (net of cash acquired). Dividends paid to shareholders are included in financing activities. Dividends received are included in operating activities.

Cash flows arising from transactions in a foreign currency are translated into the company's functional currency using the exchange rate at the date of the cash flow. Cash flows from derivative instruments that are accounted for as cash flow hedges are classified in the same category as the cash flows from the hedged items. Cash flows from other derivative instruments are classified as investing cash flows.

## Cash paid for leases

In 2022, gross lease payments of EUR 316 million (2021: EUR 308 million; 2020: EUR 325 million) included interest of EUR 25 million (2021: EUR 25 million; 2020: EUR 29 million).

## Net cash used for derivatives and current financial assets

In 2022, a total of EUR 72 million cash was paid with respect to foreign exchange derivative contracts related to activities for liquidity management (2021: EUR 48 million inflow; 2020: EUR 13 million outflow).

Purchase and proceeds from non-current financial assets In 2022, the net cash outflow is EUR 38 million.

In 2021, the net cash flow is EUR 0 million.

In 2020, the net cash outflow of EUR 66 million was mainly the cash outflow due to investment in DC Health amounting to EUR 45 million in China.

### Reconciliation of liabilities arising from financing activities

Certain items in the statements of cash flows do not correspond to the differences between the balance sheet amounts for the respective items, principally because of the effects of translation differences and consolidation changes.

	Salance as of	Currer	ncy effects and consolidation		T
	December 31, 2021	Cash flow	changes	Other 1)	Balance as of December 31, 2022
ong term debt 2)	6,933	1,045	107		8,111
EUR bonds	3,233	827	F - 100 to	An an annual Cold	4,061
USD bands	1,313	(20)	85		1,378
Leases	1,220	[260)	17	105	1,082
Forward contracts 3)	934		•	(75)	858
Bank borrowings	203	498	4		705
Other long-term debt	30	(1)	1	(1)	28
ort term debt <sup>2)</sup>	47	47	(6)	1	8:
Short-term bank borrowings	47	47	(6)		8
Other short-term loans					
Forward contracts (3)					
quity	(1,410)	(593)		869	(1,133)
Dividend payable		(418)		418	
Forward contracts 9)	(934)			76	(858
Treasury shares	(476)	(174)			(275
Total		500			12.12.13.14.14.14.14.14.14.14.14.14.14.14.14.14.

<sup>19</sup> Besides non-cash, other includes interest paid on leases, which is part of cash flows from operating activities

Philips Group
Reconciliation of liabilities arising from financing activities in millions of EUR

	Balance as of		effects and consolidation		Balance as of
	December 31, 2020	Cash flow	changes	Other 1	December 31, 2021
Long term debt <sup>2)</sup>	6,857	(226)	200	101	6,933
EUR bonds	3,229			4	3,233
USD bonds	1,210		103		1,313
Leases	1,216	(239)	98	145	1,220
Forward contracts 3)	982			(48)	934
Bank borrowings	205	(1)		w. s. w	203
Other long-term debt	16	14			30
Short term debt 21	75	[25]	(5)		47
Short-term bank borrowings	76	(24)	(5)		47
Other short-term loans	1	(1)			* * * *
Forward contracts 31					
Equity	[1,181]	(2,096)		1,868	{1,410}
Dividend payable	and I have refer to the second	(484)	1. 14 1	484	
Forward contracts 3]	(982)			48	(934)
Treasury shares	(199)	(1,613)		1,336	(476)
Total		(2,347)	***************************************		

<sup>&</sup>lt;sup>1)</sup> Bosides non-cash, other includes interest paid on finance leases, which is part of cash flows from operating activities <sup>2)</sup> In this table, current portion of long-term debt is included in long-term debt (and excluded from short-term debt).

## Contingencies

# Accounting policies

A contingent liability is a liability of uncertain timing and amount. Contingencies are not recognized in the balance sheet because they are dependent on the occurrence or non-occurrence of one or more uncertain future events not wholly within the control of the company or because the risk of loss is estimated to be possible but not probable or because the amount cannot be measured reliably. Pursuant to IAS 37, Provisions, Contingent Liabilities and Contingent Assets, certain information is not disclosed for legal proceedings for which the company concludes that disclosure can be expected to seriously prejudice the outcome of the matter.

## Financial guarantees

Philips' policy is to provide guarantees and other letters of support only in writing. Philips does not stand by other forms of support. The company recognizes a liability at the fair value of the obligation at the inception of a financial guarantee contract. The guarantee is subsequently measured at the higher of the best estimate of the obligation or the amount initially recognized less, when appropriate, cumulative amortization.

## Accounting estimates and judgments

Significant judgment is required to determine the likelihood of a potential outflow of resources. In addition, judgment is involved in determining whether the amount of an obligation can be measured with sufficient reliability. Contingencies involve inherent uncertainties including, but not limited to, court rulings, negotiations between affected parties, governmental actions, tax and environmental remediation.

## Contingent assets

As of December 31, 2022, the company had no material contingent assets.

The total fair value of guarantees recognized on the balance sheet amounts to EUR nil million for both 2022 and 2021. Remaining off-balance-sheet business related guarantees on behalf of third parties and associates to EUR 2 million in 2022 (December 31, 2021: EUR 2 million).

The company and its subsidiaries are subject to environmental laws and regulations. Under these laws, the company and/or its subsidiaries may be required to remediate the effects of certain manufacturing activities on the environment.

<sup>&</sup>lt;sup>2)</sup> In this table, current portion of long-term debt is included in long-term debt (and excluded from short-term debt) <sup>3)</sup> The forward contracts are related to the share buyback program and LTI plans

<sup>&</sup>lt;sup>3)</sup> The forward contracts are related to the share buyback program and LTI plans

#### Legal proceedings

The company and certain of its group companies and former group companies are involved as a party in legal proceedings, regulatory and other governmental proceedings, including discussions on potential remedial actions, relating to such matters as competition issues, commercial transactions, product liability, participations, and environmental pollution.

While it is not feasible to predict or determine the outcome of all pending or threatened legal proceedings, regulatory and governmental proceedings, the company is of the opinion that the cases described below may have, or have had in the recent past, a significant impact on the company's consolidated financial position, results of operations and cash flows.

### **Public Investigations**

The company is engaged in discussions with, and has provided information to, the US Securities and Exchange Commission (SEC) and US Department of Justice (DoI) regarding afleged tender irregularities in the medical device industry in certain jurisdictions. These interactions are primarily focused on a number of compliance findings that the company is addressing in Brazil, China and Bulgaria. In connection with these discussions and their status, the company recorded a provision in the amount of EUR 60 million.

Given the significant uncertainty regarding the nature of the relevant events and obligations, Philips is not currently able to reliably estimate the full financial effect of a range of possible outcomes in connection with the abovementioned discussions with the SEC and DoJ beyond the recorded provision. The outcomes of these matters could have a material impact on the company's consolidated financial position, results of operations and cash flows.

#### Respironics field action

On June 14, 2021, Philips' subsidiary Philips RS North America LLC (Philips Respironics) issued a voluntary recall notification in the United States and field safety notice outside the United States for specific Philips Respironics CPAP, Bi-Level PAP, and mechanical ventilator devices (the "Recalled Devices").

#### Consent decree

On August 26, 2021, the US Food and Drug Administration (FDA) commenced an inspection of the Philips Respironics manufacturing facility in Murrysville, Pennsylvania and provided Philips Respironics with its preliminary inspectional observations on November 9, 2021. Philips Respironics responded to the FDA's inspectional observations in December 2021, which described the actions already taken by the company, as well as additional planned actions. Philips Respironics is also providing periodic updates to the FDA on its progress for the planned actions. In July 2022, Philips started discussions with the DoJ acting on behalf of the FDA on a consent decree that would address compliance requirements for future sales, the resolution of the inspectional findings and the completion of the recall. At the end of December 2022, the discussions are ongoing.

#### Dol investigation

On April 8, 2022, Philips Respirances and certain of Philips' subsidiaries in the US received a subpoena from the US DoJ to provide information related to events leading to the Respirances recall. The relevant subsidiaries are cooperating with the investigation. The criminal and civil investigation is being conducted by the US DoJ's Consumer Protection Branch and Civil Fraud Section, and the US Attorney's Office for the Eastern District of Pennsylvania. Given the early stages of the investigation, the company is not able to reliably estimate the financial impact, if any.

#### Product Hability claims

Following the voluntary recall notification, a number of civil complaints have been filed in several jurisdictions against Philips Respironics and certain of its affiliates (including the company) generally alleging economic loss, personal injury and/or the potential for personal injury allegedly caused by devices subject to the recall.

In the United States, consumer and commercial class action lawsuits have been filed alleging economic loss and medical monitoring claims. Individual personal injury lawsuits have also been filed. On October 8, 2021, a Multi-District Litigation (MDL) in the US District Court for the Western District of Pennsylvania was formed, and most of these class action and personal injury lawsuits have been consolidated in the MDL for pre-trial proceedings. As of December 31, 2022, plaintiffs have filed a consolidated economic loss class action complaint on behalf of device users, hospitals, and insurers and other third-party payers, a consolidated medical monitoring class action complaint on behalf of device users, and over 300 individual personal injury complaints. The company anticipates that the number of individual personal injury complaints will increase in 2023.

In September 2022, the MDL court established a voluntary, court-approved census registry, and associated tolling, for potential claimants who have not filed claims, but may file claims in the future, relating to the Recalled Devices. The census registry replaces the private tolling agreement that had been in effect before the establishment of the census registry. At the time of termination, approximately 60,000 individuals had entered into the private tolling agreement. In the event these individuals wish to pursue or preserve their claims, they will need to file a lawsuit or register on the census registry. By December 31, 2022, approximately 13,500 individuals had joined the census registry. The company anticipates that the number of individuals on the census registry will increase in 2023.

In Australia, a consumer class action lawsuit alleging personal injury was filed against the company's subsidiary Philips Electronics Australia Ltd on October 4, 2021. In the course of 2022, the plaintiff in the case has sought leave of the court to discontinue the class action citing that there is insufficient evidence to warrant the continuation of the class action and that since the issue of proceedings, Philips Respironics has been repairing, replacing, or refunding the devices which are the subject of the recall, meaning that any compensation relating to financial loss would be relatively confined. It is expected that the case will be discontinued in the first half of 2023.

Philips Respironics and certain of its affiliates (including the company) are also defendants in consumer class action lawsuits in Canada and Israel and collective actions in Chile, France and the Netherlands alleging economic loss and/or personal injury.

While the company believes it is probable that these lawsuits will in the aggregate lead to an outflow of economic resources for Philips Respironics or other Philips entities, given the significant uncertainty regarding the nature of the relevant events and potential obligations, the company is not currently able to reliably estimate the amount of the obligation associated with these various lawsuits. The final outcome of the lawsuits and the cost to resolve them cannot currently be determined due to a number of variables, including uncertainty regarding the ultimate number of claimants and their allegations. Moreover, Philips Respironics has not yet completed its test and research program for all of the categories of the Recalled Devices.

For the United States specifically, the relative early stage of the census registry, and lack of clarity around the nature of the specific injury each claimant is claiming, contribute to the uncertainty. In addition, the MDL court has not yet decided several significant motions, including motions to clismiss all of the complaints, and plaintiffs have not yet filed their motions for class certification in the economic loss and medical monitoring actions. Further, discovery is still in its early stages, and expert discovery has not yet begun. Moreover, Philips Respironics has not yet completed its test and research program for all of the categories of the Recalled Devices. An adverse outcome with respect to any or all of these lawsuits and/or any future claims could have a material impact on the company's consolidated financial position, results of operations and cash flows.

## Securities claim

On August 16, 2021, a securities class action complaint was filed against the company, its former CEO and its CFO in the United States District Court for the Eastern District of New York alleging violations of the Securities Exchange Act of 1934 causing damage to investors. On January 3, 2022, the lead plaintiff in the case filed its amended complaint seeking to represent individuals that purchased Philips shares between February 23, 2016, through November 12, 2021. Following the filing and briefing of the company's motion to dismiss in the first half of 2022, plaintiff filed a second amended complaint on November 30, 2022, in which the alleged damage period was expanded to include certain share price declines that were allegedly based on disclosures made in 2022. The second amended complaint now focuses on share price declines that allegedly occurred as a result of various disclosures starting on April 26, 2021 through October 2022. The company's motion to dismiss the second amended complaint is due in the first quarter of 2023.

On September 11, 2022, the company received a letter from shareholders representative organization European Investors-VEB ("VEB"). The VEB holds Philips and its (former) managing and supervisory directors liable for — inter alla — allegedly failing to timely disclose price-sensitive information to shareholders regarding indications of potential (severe) health risks from the use of Recalled Devices, failing to exercise proper oversight over Philips Respironics and implement and ensure a proper information and risk management structure; providing incorrect or incomplete information in the company's financial disclosures.

It is the company's assessment that it is possible but not probable that these cases could lead to a certain outflow of economic resources. The company is not able to reliably estimate the financial impact, if any. An adverse outcome of these cases could have a material impact on the company's consolidated financial position, results of operations and cash flows.

#### Other claims

On October 12, 2021, SoClean, a company offering ozone-based cleaning products for sleep devices, filed a lawsuit against the company and certain of its affiliates alleging that the defendants' statements about the potential adverse effect ozone cleaning may have on the recalled devices has significantly damaged its business. Philips believes that the claim is without merit and will vigorously defend itself. Motions to dismiss the case were filed in November and December 2022.

In addition, some of Philips Respironics' business partners such as distributors and durable medical equipment providers have filed or threatened to file claims alleging economic losses suffered as a consequence of the voluntary recall. In particular, Philips Respironics is engaging with certain of its business partners on the level of compensation they allege to be entitled to under Philips Respironics' replacement program of the Recalled Devices.

It is the company's assessment that it is possible but not probable that these cases could lead to a certain outflow of economic resources. The company is not able to reliably estimate the financial impact, if any. In the event of an adverse outcome, these matters could have a material impact on the company's consolidated financial position, results of operations and cash flows.

To date no provisions have been recorded for the litigation and investigations associated with the Respironics field action.

#### Miscallanaous

For details on other contractual obligations, please refer to liquidity risk in Details of treasury and other financial risks,

### Related-party transactions

In the normal course of business, Philips purchases and sells goods and services from/to various related parties in which Philips typically holds between 20% and 50% equity interest and has significant influence. These transactions are generally conducted with terms comparable to transactions with third parties.

#### Philips Group

Related-party transactions in millions of EUR

		2020	2021 2022
Sales of goods and services		204	116 111
Purchases of goods and services		57	41 46
Receivables from related parties		37	40 55
Payables to related parties	The state of the State of the second of the	1	

In the previous table, sales transactions between Philips and PMC are included amounting to EUR 101 million in 2022 (2021: EUR 106 million; 2020: EUR 191 million), under which PMC has leased the equipment to the ultimate customer. In addition to that, as part of its S&RC operations in the US, Philips Medical Capital LLC funded durable medical equipment (DMEs) providers, through loans and leases. PMC-funded transactions these DMEs entered into with Philips amount to EUR 117 million in 2022 (2021: EUR 162 million). The associated costs of these funding transactions are borne by the ultimate customer and settled directly with Philips Medical Capital LLC.

Philips Medical Capital LLC, a Pennsylvania limited liability company, is owned 60% by De Lage Landen Financial Services, Inc. (DLL) and 40% by Philips Electronics North America Corporation (Philips).

In light of the composition of the Executive Committee, the company considers the members of the Executive Committee and the Supervisory Board to be the key management personnel as defined in IAS 24 Related Party Disclosures.

For remuneration details of the Executive Committee, the Board of Management and the Supervisory Board see Information on remuneration.

For Post-employment benefit plans see Post-employment benefits.

## Share-based compensation

## Accounting policies

Philips share-based compensation is an equity-settled plan comprising restricted and performance shares. The restricted shares are subject to a three-year service condition and the performance shares include both market and non-market-based performance conditions, in addition to a three-year vesting period. These shares are awarded to the Executive Committee and Senior Management.

The grant date fair value of market-based performance shares is determined through a Monte Carlo valuation model. The grant date fair value of non-market-based performance shares and restricted shares is determined as the share price at the grant date as participants are eligible to receive dividends throughout the vesting period. The costs of share-based compensation plans are revised for expected performance (non-market-based performance shares) and forfeiture and are spread evenly over the service period.

Share-based compensation is recognized over the vesting period as personnel expense in the consolidated statement of income, with a corresponding increase to equity.

## Accounting estimates and judgments

The use of a valuation model to determine market-based performance share fair value requires estimates for the expected volatility of the Philips share price and correlation among input variables.

At each reporting date, Philips calculates the expected realization the of non-market-based performance targets and revises the expected share-based compensation expense. The cumulative effect is recorded in the consolidated statement of income with a corresponding adjustment in equity.

No expense is recognized for awards that do not ultimately vest because non-market performance and/or service conditions have not been met.

The purpose of the share-based compensation plans is to align the interests of management with those of shareholders by providing incentives to improve the company's performance on a long-term basis, thereby increasing shareholder value.

The company has the following plans:

- performance shares: rights to receive common shares in the future based on performance and service conditions;
- restricted shares: rights to receive common shares in the future based on a service condition; and
- options on its common shares, including the 2012 and 2013 Acceleratel grant.

Since 2013 the Board of Management and other members of the Executive Committee are only granted performance shares. Performance shares as well as restricted shares can be granted to executives, certain selected employees and new employees. Prior to 2013 options were also granted.

Under the terms of employee stock purchase plans established by the company in various countries, employees are eligible to purchase a limited number of Philips shares at discounted prices through payroll withholdings.

Share-based compensation costs were EUR 104 million (2021; EUR 115 million; 2020; EUR 119 million). This includes the employee stock purchase plan of EUR 9 million, which is not a share-based compensation that affects equity. In the Consolidated statements of changes in equity EUR 95 million is recognized in 2022 and represent the costs of the share-based compensation plans. The amount recognized as an expense is adjusted for forfeiture. USD-denominated performance shares, restricted shares and options are granted to employees in the United States only.

### Performance shares

The performance is measured over a three-year performance period. The performance shares granted in 2019 have two performance conditions, relative Total Shareholders' Return ('TSR') compared to a peer group of 20 companies including Philips (2021: 20 companies; 2020: 20 companies, 2019; 20 companies) and adjusted Earnings Per Share growth'" ('EPS'). For performance shares granted in 2020 onwards, an additional non-financial criterion was added around sustainability. The introduction of the sustainability criterion reflects a further alignment of the remuneration package for the Board of Management with Philips' mission, vision and aim to act as a responsible member of society. The criterion is based on three Sustainable Development Goals ('SDG') as defined by the United Nations that are included in Philips' strategy on sustainability (refer to Environment, Social and Governance).

The performance shares vest three years after the grant date. The number of performance shares that will vest is dependent on achieving the performance conditions provided that the grantee is still employed with the company. For the performance shares with a grant date in 2019 the two financial conditions, TSR and EPS, are equally weighted, while for the performance shares with a grant date in 2020, 2021, and 2022 the TSR is weighted 50%, EPS 40% and SDG 10%.

The amount recognized as an expense is adjusted for actual performance of adjusted EPS growth\*\*) and the actual realization of the SDGs since these are non-market performance conditions. It is not adjusted for non-vesting or extra vesting of performance shares due to a relative TSR performance that differs from the performance anticipated at the grant date, since this is a market-based performance condition.

The fair value of the performance shares is measured based on Monte-Carlo simulation, which takes into account dividend payments between the grant date and the vesting date by including reinvested dividends as well as the market conditions expected to impact relative Total Shareholders' Return performance in relation to selected peers. The following weighted-average assumptions were used for the 2022 grants:

- · Risk-free rate: 0.43%
- · Expected share price volatility: 32%

The assumptions were used for these calculations only and do not necessarily represent an indication of Management's expectation of future developments for other purposes. The company has based its volatility assumptions on historical experience measured over a ten-year period.

A summary of the status of the company's performance share plans as of December 31, 2022 and changes during the year are presented in the following table;

# Philips Group

	2021		Y 2022
	shares	weighted average grant-date fair value	shares weighted average grant-date fair value
EUR-denominated			
Outstanding as of January 1	3,545,312	41,31	3,097,713 45.28
Granted	1,121,001	50.73	2,323,435 20.55
Notional dividends 1)	62,872	45.22	155,067 33.91
Vested/Issued	(1,465,223)	39.18	(434,329) 40,90
Forfeited	(272,873)	45.90	(233,556) 38.67
Adjusted quantity 4	107,624	37.67	(522,493) 40.48
Outstanding as of December 31	3,097,713	45,28	4,385,837 33.13
USD-denominated			
Outstanding as of January 1	2,412,767	47.10	2,005,000 51.48
Granted	693,918	61.32	1,530,585
Notional dividends 1)	41,324	51,42	98,883 37.15
Vested/Issued	(947,772)	47.48	(248,848) 45.23
Forfelted	(268,500)	51,29	(309,570) 44,04
Adjusted quantity 23	73,264	50.06	(326,066) 45.26
Outstanding as of December 31	2,005,000	51.48	2,749,983 36.66

<sup>&</sup>lt;sup>1)</sup> Dividend declared in 2022 on outstanding shares

As of December 31, 2022, a total of EUR 103 million of unrecognized compensation costs relate to non-vested performance shares (as of December 31, 2021 EUR 110 million; as of December 31, 2020 EUR 116 million). These costs are expected to be recognized over a weighted-average period of 1.83 years.

## Restricted shares

The fair value of restricted shares is equal to the share price at grant date. The company issues restricted shares that, in general, have a 3 year cliff-vesting period provided that the grantee is still employed with the company.

A summary of the status of the company's restricted shares as of December 31, 2022 and changes during the year are presented in the following table:

### Philips Group Restricted share

We have believe that the second and		2021	2022
	shares	weighted average grant-date fair value	shares weighted average grant-date fair value
EUR-denominated			A . A
Outstanding as of January 1	1,813,385	36.20	1,618,488 39.93
Granted	631,347	44.41	1,349,003 22.03
Notional dividends 1)	33,430	39,69	81,500 35.67
Vested/Issued	(671,703)	33.96	(580 930)
Forfeited	(187,648)	40.19	(186,811) 35.06
Cancelled	(323)	35.72	
Outstanding as of December 31	1,618,488	89,98	2,321,250 30.73
USD-denominated			
Outstanding as of January 1	1,549,847	71.14	1,611,021 46:26
Granted	721,469	53.42	1,463,855 23.60
Notional dividends 1)	30,551	44.99	83,151 39,37
Vested/Issued	(584,833)	40.64	(541;336) 41,48
Forfelted	(206,013)	46,09	(271,427) 38.51
Outstanding as of December 31	1,611,021	46.26	2,345,263 33.87

<sup>&</sup>lt;sup>1)</sup> Dividend declared in 2022 on outstanding shares.

<sup>&</sup>lt;sup>2)</sup> Adjusted quantity includes the adjustments made to Performance shares outstanding due to updates on the actual TSR and EPS.

As of December 31, 2022, a total of EUR 72 million of unrecognized compensation costs relate to non-vested restricted shares (as of December 31, 2021 EUR 66 million; as of December 31, 2020 EUR 62 million). These costs are expected to be recognized over a weighted-average period of 1.84 years.

The company granted options that expire after ten years. These options vest after three years, provided that the grantee is still employed with the company. All outstanding options have yested as of December 31, 2022.

The following tables summarize information about the company's options as of December 31, 2022 and changes during the year:

### Philips Group

#### Ontions on EUR-denominated listed share

options weighted average exercise urice
Outstanding as of January 1, 2022 239,077 14.93
The first of the control of the cont
£xercised (226,377) - 14.31
Expired
Outstanding as of December 31, 2022 750 22.43
TO A TOTAL CONTROL OF THE PROPERTY OF THE PROP
130 DE SELECTION DE LA CONTRACTION DEL CONTRACTION DE LA CONTRACTI
Exercisable as of December 31, 2022

The exercise prices range from EUR 14.82 to EUR 22.43. The weighted average remaining contractual term for options outstanding and options exercisable as of December 31, 2022, was 0.1 years. The aggregate intrinsic value of the options outstanding and options exercisable as of December 31, 2022, was EUR 0 million.

The total intrinsic value of options exercised during 2022 was EUR 3 million (2021: EUR 6 million, 2020: EUR 9 million).

#### Philips Group

## Options on USD-denominated listed share

options weighted average exertise price
Quistanding as of January 1, 2022. 150,165 19.75
Dercised (196,665) 19.53
Expliced (11,550) 20,62
Outstanding as of Desember 31, 2022 1,950 30.27
Exercisable as of December 31, 2022 30.227

The exercise prices range from 19.50 to 30.27. The weighted average remaining contractual term for options outstanding and options exercisable as of December 31, 2022, was 0.1 years. The aggregate intrinsic value of the options outstanding and options exercisable as of December 31, 2022, was 0 million.

The total intrinsic value of options exercised during 2022 was USD2 million (2021; USD 7 million, 2020; USD 11 million).

As of December 31, 2022 there were no unrecognized compensation costs related to outstanding options. Cash received from exercises under the company's option plans amounted to EUR 6 million in 2022 (2021: EUR 9 million, 2020: EUR 21 million), The actual tax deductions realized as a result of USD option exercises totaled approximately 0.6 million in 2022 (2021: EUR 1 million, 2020: EUR 3 million).

The outstanding options as of December 31, 2022 are categorized in exercise price ranges as follows:

# Philips Group Outstanding options in millions of EUR unless otherwise stated

options intrinsic Value in millions weighted average remaining contractu	al term
10-15 C 10-7	
20-25	0.1
USD-denominated 15-20 20-25 25-30 30-35	0.1
Outstanding options 1,950	U,1

The aggregate intrinsic value in the tables and text above represents the total pre-tax intrinsic value (the difference between the company's closing share price on the last trading day of 2022 and the exercise price, multiplied by the number of in-the-money options) that would have been received by the option holders if the options had been

The following table summarizes information about the company's Acceleratel options as of December 31, 2022 and changes during the year:

## Philips Group

Acceleratel options
options weighted average exercise pince
EUR-denominated
Outstanding as of January 1, 2022.
Outstanding as of December 31, 2022 55,000 22,43
Exercisable as of December 31, 2022 55,000 22.43 USO-denominated
Outstanding as of January 1, 2022. 17,500 20.02
Chistanding as of December 31, 2022  Exercisable 2s of December 31, 2022

The exercise prices of the Acceleratel options are EUR 15.24 and EUR 22.43 for EUR-denominated options and is USD 20.02 for USD-denominated options. The weighted average remaining contractual term for EUR-denominated Acceleratel options outstanding and exercisable as of December 31, 2022 was 0.1 years. The weighted average remaining contractual term for USD-Acceleratel options outstanding and exercisable as of December 31, 2022 was 0 years. The aggregate intrinsic value of the EURdenominated Accelerated options outstanding and exercisable as of December 31, 2022, was EUR 0 million. The aggregate intrinsic value of the USD-denominated Accelerated options outstanding and exercisable as of December 31, 2022 was USD 0 million.

The total intrinsic value of Acceleratel options exercised during 2022 was EUR 1.1 million for EUR-denominated options (2021; EUR 0.7 million, 2020; EUR 1.6 million) and USD 0.3 million for USD-denominated options (2021: USD 0.7 million, 2020: USD 0.9 million).

Cash received from exercises for EUR-denominated and USD-denominated Acceleratel options amounted to EUR 1.6 million in 2022 (2021: EUR 0.7 million, 2020: EUR 1.4 million). The actual tax deductions realized as a result of Acceleratel USD options exercises totaled approximately EUR 0.1 million in 2022 (2021: EUR 0.1 million, 2020: EUR 0.1 million).

1) Executive Committee members can receive restricted share rights as a sign-on LTI awards upon hiring.

### Information on remuneration

### Remuneration of the Executive Committee

in 2022, the total remuneration costs relating to the members of the Executive Committee (consisting of 14 members throughout the year, including the members of the Board of Management) amounted to EUR 25.6 million (2021: EUR 33.4 million; 2020: EUR 33.2 million) consisting of the elements in the following table.

Remuneration costs of the Executive Committee 1] in EUR

manda almada et es alam datum messe signiste species que el que montaminamentaminament en cestadada no de la este distribuir en communicativament en manda data no de la este de la este distribuir en communicativament en manda data no de la este de la estada da este de la estada da estada de estada da esta	2020	2021 2022
Base salary/Base compensation	9,299,794	9,598,588 9,528,279
Annual incentive 2)	6,726,768	5,250,408 208,370
Performance shares 3)	13, 153,975	12,610,073 11,242,581
Restricted share rights 3	288,372	1,380,644 1,191,529
Pension allowances 4	2,054,570	2,107,953 1,949,204
Pension scheme costs	382,513	306,694 288,179
Other compensation <sup>3)</sup>	1,264,908	2,104,044 1,215,163
Total	33,170,901	33,358,405 25,624,305

1] The Executive Committee consisted of 13 members as per December 31, 2022 (2021: 13 members; 2020: 15 members)

<sup>2]</sup> The annual incentives are related to the performance in the year reported which are paid out in the subsequent year.

3) Costs of performance shares and restricted share rights are based on accounting standards (IFRS) and do not reflect the value of performance shares at the vesting/release date.
4) Pension allowances are gross taxable allowances paid to the Executive Committee members in the Netherlands. These allowances are part of the pension arrangement

As of December 31, 2022, the members of the Executive Committee (including the members of the Board of Management) held 0 stock options (2021: 184,900; 2020:

### Remuneration of the Board of Management

In 2022, the total remuneration costs relating to the members of the Board of Management amounted to EUR 8.4 million (2021: EUR 10.3 million; 2020: EUR 11.4 million), see the following table.

# Philips Group Remuneration costs of inclividual members of the Board of Management in EUR

	base compen-	annual	performance	restricted share	pension	pension schema	other compen-	
	sation/salary	Incentive 1)	shares 2)	rights <sup>2)</sup>	allowances 3)	costs	sation	total costs
2022								
2022 R. Jakobs <sup>41</sup>	256,438		112,737		57,973	6,012	11,507	444,667
F.A. van Houten 4	1,041,849	208,370			444,051	22,121	42,533	4,688,992
A. Bhattacharya	806,250				237,250	28,133	61,308	1,896,081
-M.I. van Ginneken	626,250		585,490		141,622	28,133	35,343	1,416,837
	2,730,788		4,391,434		880,895	84,398	150,691	8,446,577
2021							* **	
F.A. van Houten	1,325,000	850,915	2,626,295		565,403	27,462	57,224	5,452,299
	1,325,000 790,000	850,915 360,103	2,626,295 1,172,533		565,403 233,857	27,462 27,462	57,224 68,908	5,452,299 2,652,864
F.A. van Houten	<ul> <li>A. A. 192 (982) 621 621 721 1111 112 122 122 122 122 122 122</li></ul>				.,, -,,,,			
F.A. van Houten A. Bhattacharya	790,000	360,103	1,172,533		233,857	27,462	68,908	2,652,864
F.A. van Houten A. Bhattacharya	790,000 605,000	360,103 317,192	1,172,533 886,035		233,857 150,755	27,462 27,462	68,908 42,610	2,652,864 2,029,054
F.A. van Houten A. Bhattacharya M.J. van Ginneken	790,000 605,000	360,103 317,192	1,172,533 886,035	-	233,857 150,755	27,462 27,462	68,908 42,610	2,652,864 2,029,054
F.A. van Houten A. Bhattacharya M.I. van Ginnekan 2020	790,000 605,000 2,720,000	360,103 317,192 1,528,211	1,172,533 886,035 4,684,863		233,857 150,755 950,014	27,462 27,462 82,387	68,908 42,610 168,742	2,652,864 2,029,054 10,134,217
F.A. van Houten A. übattacharya M.I. van Ginneken 2020 F.A. van Houten	790,000 605,000 2,720,000 1,325,000	360,103 317,192 1,528,211 1,298,500	1,172,533 886,035 4,684,863 2,874,467		233,857 150,755 950,014 565,922	27,462 27,462 82,387 27,001	68,908 42,610 168,742 62,176	2,652,864 2,029,054 10,134,217 6,153,067

1) The annual incentives are related to the performance in the year reported which are paid out in the subsequent year.

2) Costs of performance shares and restricted share rights are based on accounting standards (IFRS) and do not reflect the value of performance shares at the vesting/release date

31 The stated amounts mainly concern (share of) allowances to members of the Board of Management that can be considered as remuneration. In a situation where such a share of an allowance can be considered as (indirect) remuneration (for example, private use of the company car), then the share is both valued and accounted for here. The method employed by the fiscal authorities is the starting point for the value stated.

4 As per October 15, 2022, Roy Jakobs was appointed as CEO of the company. The table includes actual costs incurred in respect of the remuneration received by Mr Van Houten and Mr Jakobs, respectively, as CEO.

The accumulated annual pension entitlements and the pension costs of individual members of the Board of Management are as follows:

Philips Group
Accumulated annual pension entitlements and pension-related costs in EUR unless otherwise stated

accumulated annual pension as o	of December 31,	
age at December 31, 2022	2022	total pension related costs
[K. Jakobs     18 *       A. Bhattecherya     61 *       M.J. vaa Ginneken     49 *	37.446	
Pension Kosts		965,294

When pension rights are granted to members of the Board of Management, necessary payments (if insured) and all necessary provisions are made in accordance with the applicable accounting principles. In 2022, no (additional) pension benefits were granted to former members of the Board of Management.

## Remuneration of the Supervisory Board

The remuneration of the members of the Supervisory Board amounted to EUR 1.5 million (2021: EUR 1.3 million); 2020: 1.3 million). Former members received no

The members of the Supervisory Board do not receive any share-based remuneration. Therefore, as of December 31, 2022 the members of the Supervisory Board held no stock options, performance shares or restricted shares.

The individual members of the Supervisory Board received, by virtue of the positions they held, the following remuneration:

<sup>&</sup>quot;) The definition of this non-IFRS measure and a reconciliation to the IFRS measure is included in Equity

If ne stated amounts mainly concern (share of) allowances to members of the Executive Committee that can be considered as remuneration. In a situation where such a share of an allowance can be considered as (indirect) remuneration (for example, private use of the company car), then the share is both valued and accounted for here. The method employed by the fiscal authorities is the starting point for the value stated

··· · · · · · · · · · · · · · · · · ·	me mbership	committees	other compensation 1)	total
2022				Handadatt
F. Sijbesma	155,000	35,000	16,345	206,345
P.A.M. Stoffels	115,000	35,000	27,269	177,269
N. Dhawan	35,616	6,411	5,808	47,836
D.E.I. Pyott	100,000	35,000	17,269	152,269
A.M. Harrison	100,000	14,000	12,269	125,269
M.E. Doherty	100,000	27,000	24,769	151,769
P. Löscher	100,000	32,008	24,769	156,769
I. Nooyl	100,000	14,000	17,269	131,269
S.K. Chita	100,000	18,000	22,269	140,269
H. Verhagen	100,000	14,000	7,269	121,269
S. Poonen	100,000	18,000	17,269	135,269
	1,105,616	248,411	192,574	1,546,602
2021				
. van der Veer	53,507	12,082	3,916	69,505
CA. Poon	39,699	16,915	783	57,397
I. Dhawan	100,000	18,000	2,269	120,269
). Gadiesh	34,521	4,833	783	40,137
D.E.I. Pyott	100,000	36,370	2,269	138,639
RA.M. Stoffels	109,863	27,808	4,769	142,440
A.M. Harrison	100,000	14,000	2,269	116,269
vi.E. Doherty	100,000	27,000	4,769	131,769
Löscher	100,000	32,000	4,769	136,769
Sijbesma	141,901	27,808	8,237	177,346
. Nouyi	100,000	14,000	2,269	116,269
.K, Chua	65,753	11,836	1,492	79,081
	1,044,644	242,652	38,595	1,325,891
020				
, van der Veer	155,000	35,000	11,345	201,345
.A. Poon	115,000	49,000	7,269	171,269
Löscher	56,667	21,333	1,513	89,513
. Sijbesma	76,667	9,333	1,513	87,513
I. Dhawan	100,000	18,000	7,269	125,269
), Gadiesh	100,000	14,000	2,269	115,269
LE.I. Pyott	100,000	42,000	12,269	154,269
A.M. Stoffels	100,000	9,333	9,769	119,102
.M. Harrison	100,000	14,000	2,269	116,269
A.E. Doherty	100,000	24,000	9,769	133,769
	1,013,933	236,000	65,254	1,314,587

<sup>3)</sup> The amounts mentioned under other compensation relate to the fee for intercontinental travel, inter-European travel, the entitlement of EUR 2,000 under the Philips product arrangement and the annual fixed net expense allowance.

Supervisory Board members' and Board of Management members' interests in Philips shares

Members of the Supervisory Board and of the Board of Management are prohibited from writing call and put options or similar derivatives of Phillips securities.

Philips Group Shares held by Board members <sup>3) 2)</sup> in number of shares

The state of the s	
December 31, 2021	December 31, 2022
R. Jakobs 101,156	109,422
F.A. van Houten 525,761	578,840
A. Bhattacharya 148,365	169,517
M.J. van Ginneken 110,528	123,914
P. Stoffels	17,000
S. Poonen -	3,000
I. Nooyi	3.100
D. Pyott -	19,000
S. Fr. Citat	2,000
F. Sijbesma	12,500
	1,500
P. Löscher -	20,732

## Fair value of financial assets and liabilities

## Accounting policies

## Fair value hierarchy

For financial reporting purposes, financial instruments are categorized into Level 1, 2 or 3, based on the degree to which the inputs to the fair value measurements are observable and the significance of the inputs to the fair value measurement in its entirety, which are as follows:

- Level 1 inputs are quoted prices (unadjusted) for identical assets or liabilities in active markets that the company can access at the measurement date.
- Level 2 all significant inputs (other than quoted prices included within Level 1) are observable for the asset or liability, either directly (as prices) or indirectly (derived from prices).
- Level 3 one or more of the significant inputs are not based on observable market data, such as third-party pricing information without adjustments, for the

Transfers between levels of the fair value hierarchy are recognized at the end of the reporting period during which the change has occurred.

## Offsetting and master netting agreements

Financial assets and liabilities are offset and the net amount is reported in the balance sheet when, and only when, the company has currently a legally enforceable right to set-off the amounts and the group intends either to settle them on a net basis or to realize the asset and settle the liability simultaneously.

## Accounting estimates and judgments

Determining the fair value of financial instruments requires the use of estimates according to the method applied for each type of financial asset of liability. The estimated fair value of financial instruments has been determined by the company using available market information and appropriate valuation methods. The estimates presented are not necessarily indicative of the amounts that will ultimately be realized by the company upon maturity or disposal. The use of different market assumptions and/or estimation methods may have a material effect on the estimated fair value amounts.

Reference date for board membership is December 31, 2022.
 The total shares held by the members of the Board of Management is less than 2% of the company's issued share capital.

Specific valuation techniques used to value financial instruments include:

#### Level 1

instruments included in level 1 are comprised primarily of listed equity investments classified as financial assets carried at fair value through profit or loss or carried at fair value through other comprehensive income. The fair value of financial instruments traded in active markets is based on quoted market prices at the balance sheet date. A market is regarded as active if quoted prices are readily and regularly available from an exchange, dealer, broker, industry group, pricing service, or regulatory agency, and those prices represent actual and regularly occurring market transactions on an arm's length basis.

### Level 2

The fair value of financial instruments that are not traded in an active market (for example, over-the-counter derivatives or convertible bond instruments) is determined by using valuation techniques. These valuation techniques maximize the use of observable market data where it is available and rely as little as possible on entity-specific estimates. If all significant inputs required to fair value an instrument are based on observable market data, the instrument is included in level 2. The fair value of derivatives is calculated as the present value of the estimated future cash flows based on observable interest yield curves, basis spread and foreign exchange rates. The valuation of convertible bond instruments uses observable market quoted data for the options and present value calculations using observable vield curves for the fair value of the bonds.

#### Level 3

If one or more of the significant inputs are not based on observable market data, such as third-party pricing information without adjustments, the instrument is included in level 3.

The fair value of debt is estimated on the basis of the quoted market prices for certain issuances, or on the basis of discounted cash flow analysis using market rates plus Philips' spread for the particular tenors of the borrowing arrangement. Accrued interest is not included within the carrying amount or estimated fair value of debt.

The fair value of contingent consideration is dependent on the terms of the respective acquisition agreement that may require Philips to pay additional consideration to former shareholders if specified future events occur or conditions are met, such as the achievement of certain regulatory milestones or the achievement of certain commercial milestones. The fair value of the contingent consideration provision is generally determined using a probability-weighted and a risk-adjusted approach to estimate the achievement of future regulatory and commercial milestones, respectively. The discount rates used in the risk adjusted approach reflect the inherent risk related to achieving the commercial milestones. Both regulatory and commercial milestones are discounted for the time value of money at risk-free rates. The fair value measurement is based on management's estimates and assumptions and hence classified as Level 3 in the fair value hierarchy.

The following tables show the carrying amounts and fair values of financial assets and financial liabilities, including their levels in the fair value hierarchy. Fair value information for financial assets and financial liabilities not carried at fair value is not included if the carrying amount is a reasonable approximation of fair value.

## Philips Group Fair value of financial assets and liabilities in millions of FUR

	carrying amount	estimated fair value 11	Level 1	Level 2	Level 3
December 31, 2022				india (SI)	
Financial assets					
Carried at fair value:					
Debt instruments	232	232			232
Equity instruments		4	1		2
Other financial assets	86			35	51
Financial assets carried at FVTP&L	322	322	1.	35	285
Debt instruments	25	25		25	
Equity instruments	259	259	30		229
Current financial assets	9	9			
Receivables - current	26-	26			26
Financial assets carried at FVTOCI		319	30	25	264
Derivative financial instruments	127	127		127	
Financial assets carried at fair value	768	768	32	187	549
Carried at (amortized) cost:					
Cash and cash equivalents	1,172				
Loans and receivables:				quindilli	
Current loans receivables					
Other non-current loans and receivables	54	·			
Receivables - current	4,088				
Receivables - hon-current	279				
inancial assets carried at (amortized) cost	5,596				
otal financial assets	6,364				
inancial liabilities					
Carried at fair value:					
Contingent consideration	(113)	(113)			(113)
Financial liabilities carried at FVTP&L	[113]	[113]			(113)
Derivative financial instruments		(211)		(Z11)	
Financial liabilities carried at fair value	(324)	(324)		(211)	(113)
Carried at [amortized] cost:					
Accounts payable	(1,968)				
nterest accrual	(71)		2	27.000	
Debt (Corporate bonds and leases)	(6,520)	(6,083)	(5,001)	(1,082)	
Debt (excluding corporate bonds and leases)	(1,680)				
Financial liabilities carried at (amortized) cost	[10,240]		1.20.		Arrivini ali
Total financial liabilities	(10,564)		<del></del>		

<sup>&</sup>lt;sup>1)</sup> For Cash and cash equivalents, Loans and receivables, Accounts payable, Interest accrual and Debt (excluding corporate bonds and leases), the carrying amounts approximate fair value because of the nature of these instruments (including maturity and interest conditions) and therefore fair value information is not included in the table above.

Fair value of financial assets and liabilities in millions of EUR  ca	rrying amount	estimated fair value 1)	Level 1	Level 2	Level 3
December 31, 2021					
n with the control of					.,.,.
Carried at fair value:					
pebt instruments	233	233			233
	. 4		a		
Equity instruments Other financial assets	46	46		34	12
Injancial assets carried at EVTP&L	283	283	4	34	245
Debt Instruments	27	27		27	
manufacture and the control of the c	273	273	63		210
Equity instruments Current financial assets					
Receivables - current	68				68
Financial assets carried at FVTOCI	368	368	53	27	278
Derivative financial instruments	63	63	,	63	
Financial assets carried at fair value	714	714	67	124	523
- Uabcia  assets catalog at fait Aaring	714				
Cerried at (amortized) cost:					
Cosh and cash equivalents	2,303				
oans and receivables:					**, **, ***
Current loans receivables	2				W. 1. 1 1.111 1 2
Other non-current loans and receivables	47				
Receivables - current	3,720				
Receivables - non-current	224		.,		
Financial assets carried at (a mortized) cost	6,296				
Total financial assets	7,010	<del></del>			
The second secon	ar ar anna San ar Maria			and the second	17 - 15 - 100 AM AM
Financiat liabilities	*				
Carried at fair value:					
Contingent consideration	(208)	(208)			[208)
Financial liabilities carried at FVTP&L	(208)	(208)			(208)
Derivative financial instruments	(202)	(202)		(202)	
Financial liabilities carried at fair value	(410)	(410)		(202)	(208)
The state of the s					
Carried at (amortized) cost:					
Accounts payable	(1,872)				
nterest accrual	(52)				
		(6,396)	[5,177)	[1,220]	
	(5,765)				
Debt (Corporate bonds and leases)	(5,765) (1,214)	follows			
Debt (Corporate bonds and leases)  Debt (excluding corporate bonds and leases)  Financial liabilities carried at (amortizad) cost	(5,765) (1,214) (8,904)	19350			

<sup>&</sup>lt;sup>1)</sup> For Cash and cash equivalents, Loans and receivables, Accounts payable, interest accrual and Debt (excluding corporate bonds and leases), the carrying amounts approximate fair value because of the nature of these instruments (including maturity and interest conditions) and therefore fair value information is not included in the table above.

The following table shows the reconciliation from the beginning balance to the end balance for Level 3 fair value measurements.

Philips Group Reconcilitation of Level 3 fair value measurements in millions of EUR

Financial liabilities Financial liabilities
Acquisitions 95
Purchase 133
Purchase 133
10 Control of the con
Pirchase 1.3 Sales 176)
[/b]
A PARTICULAR DE LA CONTRACTOR DE LA CONT
Recognized in profit and loss:
(95)
other business income
financial income and expenses 4
Vision and an appropriate the property of the
Recognized in other comprehensive Income II
Receivables held to collect and sell.
Company of the compan
Reclassification 5
Balance as of December 31, 2022 549 549 549 549 549 549 549 549 549 549
A CONTROL OF THE CONT

<sup>1)</sup> Refer to Financial Income and expenses for details.

The second secon	Financial assets	Financial liabilities
Balance as of Januery 1, 2021	411	318
Acquisitions		16
urchase	113	
alos	(172)	
hilizations		(48)
ecognized in profit and loss;		
other business income		(87)
financial income and expenses	98	1
ecognized in other comprehensive income 1)	12	9
eceivables held to collect and sell	(25)	
The state of the s	36	
Reclassification from associates		

<sup>1)</sup> Includes translation differences

## Offsetting and master netting agreements

Transactions in derivatives are subject to master netting and set-off agreements. In the case of certain termination events, under the terms of the master agreement, Philips can terminate the outstanding transactions and aggregate their positive and negative values to arrive at a single net termination sum (or close-out amount). This contractual right is subject to the following:

- The right may be limited by local law if the counterparty is subject to bankruptcy proceedings.
- · The right applies on a bilateral basis.

Philips Group

Financial assets subject to offsetting, enforceable master netting arrangements or similar agreements in millions of EUR

		2022
Derivatives		
Gross amounts of recognized financial assets	63	127
Gross amounts of recognized financial liabilities offset in the balance sheet		helinin midini
Net amounts of financial assets presented in the balance sheet		127
the state of the s		
reacted actions in one of in the parameter street		(54)
Net amount .	17	73

#### Phillips Group

Financial liabilities subject to offsetting, enforceable master netting arrangements or similar agreements in millions of EUR

	2021 2022
Derivatives	
Gross amounts of recognized financial liabilities	[202] (211)
Gross amounts of recognized financial assets offset in the balance sheet	
Net amounts of financial liabilities presented in the balance sheet	{202} {211)
Related amounts not offset in the balance sheet	
Financial instruments	47 54
Net amount	[155] [157]

## Details of treasury and other financial risks

### Accounting policies

### Derivative financial instruments, including hedge accounting

The company uses derivative financial instruments principally to manage its foreign currency risks and, to a more limited extent, interest rate and commodity price risks. All derivative financial instruments are accounted for at the trade date and classified as current or non-current assets or liabilities based on the maturity date or the early termination date. The company measures all derivative financial instruments at fair value that is derived from the market prices of the instruments, calculated on the basis of the present value of the estimated future cash flows based on observable interest yield curves, basis spread, credit spreads and foreign exchange rates, or derived from option pricing models, as appropriate. Gains or losses arising from changes in fair value of derivatives are recognized in the Consolidated statements of income, except for derivatives that are highly effective and qualify for cash flow or net investment hedge accounting,

Changes in the fair value of foreign exchange forward contracts attributable to forward points and changes in the time value of the option contracts are deferred in the cash flow hedges reserve within equity. The deferred amounts are recognized in the Consolidated statements of income against the related hedged transaction when it occurs.

Changes in the fair value of a derivative that is highly effective and that is designated and qualifies as a cash flow hedge are recorded in OCI until the Consolidated statements of income are affected by the variability in cash flows of the designated hedged item. To the extent that the hedge is ineffective, changes in the fair value are recognized in the Consolidated statements of income.

The company formally assesses, both at the hedge's inception and on an ongoing basis, whether the derivatives that are used in hedging transactions are highly effective in offsetting changes in fair values or cash flows of hedged items. When it is established that a derivative is not highly effective as a hedge or that it has ceased to be a highly effective hedge, the company discontinues hedge accounting prospectively. When hedge accounting is discontinued because it is expected that a forecasted transaction will not occur, the company continues to carry the derivative on the Consolidated balance sheets at its fair value, and gains and losses that were accumulated in OCI are recognized immediately in the same line item as they relate to in the Consolidated statements of income.

Foreign currency differences arising upon retranslation of financial instruments designated as a hedge of a net investment in a foreign operation are recognized directly in the currency translation differences reserve through OCI, to the extent that the hedge is effective. To the extent that the hedge is ineffective, such differences are recognized in the Consolidated statements of income.

## Accounting estimates and Judgments

Financial assets are subject to impairment assessment, which involves estimating expected credit losses. Refer to Other financial assets for accounting policies on impairment of financial assets.

Philips is exposed to several types of financial risks which are further analyzed below. Philips does not purchase or hold derivative financial instruments for speculative purposes. Information regarding financial instruments is included in Fair value of financial assets and liabilities.

Liquidity risk is the risk that an entity will encounter difficulty in meeting obligations associated with financial liabilities.

Liquidity risk for the group is monitored through the Treasury liquidity committee, which tracks the development of the actual cash flow position for the group and uses input from a number of sources in order to forecast the overall liquidity position on both a short and longer term basis. Philips invests surplus cash in short-term deposits with appropriate maturities to ensure sufficient liquidity is available to meet liabilities when due and in money market funds.

The rating of the company's debt by major rating agencies may improve or deteriorate. As a result, Philips' future borrowing capacity may be influenced and its financing costs may fluctuate. Philips has various sources to mitigate the liquidity risk for the group. As of December 31, 2022, Philips had EUR 1,172 million in cash and cash equivalents (2021: EUR 2,303 million), within which short-term deposits of EUR 482 million (2021: EUR 1,357 million). Cash and cash equivalents include all cash balances, money market funds and short-term highly liquid investments with an original maturity of three months or less that are readily convertible into known amounts of cash. Philips pools cash from subsidiaries to the extent legally and economically feasible; cash not pooled remains available for the company's operational or investment needs.

Philips faces cross-border foreign exchange controls and/or other legal restrictions in a few countries that could limit its ability to make these balances available on short notice for general use by the group.

Philips has a USD 2.5 billion Commercial Paper Program and a EUR 1 billion committed standby revolving credit facility that can be used for general group purposes, such as a backstop for its Commercial Paper Program. As of December 31, 2022, Philips did not have any loans outstanding under either facility. These facilities do not have a material adverse change clause, have no finandal covenants and no credit-rating-related acceleration possibilities. Philips issued commercial paper of EUR 200 million in September 2022 and EUR 101 million in October 2022, that was repaid throughout the fourth quarter of 2022. In addition, Philips secured a EUR 1 billion credit facility in the fourth quarter of 2022 that can be used for general corporate purposes. As of December 31, 2022, Philips had EUR 500 million outstanding under the credit facility. The facility does not have a material adverse change clause, has no financial covenants and no credit-rating-related acceleration possibilities. As per March 9, 2020, Philips established a Euro Medium-Term Note (EMTN) program, a framework that facilitates the issuance of notes for a total amount up to EUR 10 billion. In 2022, Philips issued three new tranches under the program for a total of EUR 2 billion, while also redeeming its outstanding 2023 and 2024 Notes and issuing a tender offer on the outstanding 2025 and 2026 Notes. For a description of Philips' credit facilities, refer to Debt.

In addition to cash and cash equivalents, as of December 31, 2022, Philips also held EUR 32 million of listed (level 1) equity investments at fair value (classified as other non-

The following table presents a summary of the Group's fixed contractual cash obligations and commitments as of December 31, 2022. These amounts are an estimate of future payments which could change as a result of various factors such as a change in interest rates, foreign exchange, contractual provisions, as well as changes in business strategy and needs. Therefore, the actual payments made in future periods may vary from those presented in the following table:

Philips Group

Contractual cash obligations 1) 2) in millions of EUR

payments due by period
total less then 1 year 1-3 years 3-5 years after 5 years
753 Jams 754 Lans 1891
Long-term debt \$,168 842 1,760 1,809 3,757
There is a second of the secon
Short-term debt 89
Interest on debt 159 304 269 256 255
Derivative liabilities 210 208 2
Purchase obligations 31 782 336 412 21 12
Trade and other payables 1.968 1.968
Haire and one i bakenes : :::::::::::::::::::::::::::::::::
Contractual cash obligations 12,901 3,603 2,478 2,094 4,725

Philips has contracts with investment funds where it committed itself to make, under certain conditions, capital contributions to these funds of an aggregated remaining amount of EUR 127 million (2021: EUR 116 million). As of December 31, 2022 capital contributions already made to these investment funds are recorded as non-current financial assets.

Philips offers voluntary supply chain finance programs with third parties which provide participating suppliers the opportunity to factor their trade receivables at the sole discretion of both the suppliers and the third parties. Philips continues to recognize these liabilities as trade payables and settles them accordingly on the invoice maturity date based on the terms and conditions these arrangements. As of December 31, 2022 approximately EUR 151 million (2021: EUR 139 million) of the Philips account payable were transferred under these arrangements.

With respect to the Respironics field action, please refer to Contingencies. The management continues to monitor the risks associated with such potential claims and its impact on liquidity position, if any,

#### Leasing activities

The company leases various items of real estate, vehicles and other equipment where it acts as a lessee. The company has multiple extension and termination options in a number of lease contracts. These are used to maximize operational flexibility in terms of managing the assets used in the company's operations. The options considered reasonably certain are part of lease liabilities. However, the options not considered reasonably certain are not part of lease liability, which exposes the company to potential future cash outflows amounting to EUR 400 million. In addition, the company is committed to leases not yet commenced to EUR 93 million. The company's lease contracts do not contain financial covenants

The company enters into sale-and-leaseback transactions primarily for its Sleep & Respiratory Care businesses. These transactions are accounted for at market value, The payments for these leases are considered in determining lease liabilities. Principal repayments are part of cash flows used for financing activities and interest payments are part of cash flows used for operating activities. The cash inflows arising from the sales transactions are part of cash flows provided by financing activities. Lease payments under sale-and-leaseback arrangements for 2022 were EUR 72 million (2021; EUR 85 million), The remaining minimum payment under sale-and-leaseback arrangements included in lease obligations above are as follows:

Remaining minimum payments under sale-and-leaseback arrangements in millions of EUR

	, (,,,,,,,,,,,,,,,,,,,,,,,,,,,,,,
2023	55
2024	38
2025	23
2026	14
2027	5
Thereafter	18

Philips has leasing activities where it acts as lessor. In such arrangements, Philips provides the customer with a right to use of medical equipment in exchange for a series of payments. Residual values of assets under lease form an insignificant part of the carrying amount of those assets. Residual values are influenced by asset market prices and are therefore subject to management estimation. Residual values are at least reassessed on an annual basis, or more often when necessary. Reassessments are based on a combination of realization of assets sold, expert knowledge and judgment of local markets. For lease receivables, the value of unguaranteed residual values as of December 31, 2022 was EUR 0.6 million (2021: EUR 0.2 million). In order to reduce residual value risk exposures there may be residual value guarantees or purchase options embedded in the customer contract. Credit risk for lease receivables is reviewed regularly and mitigated, for example, by retaining a security interest in the leased asset.

## Currency risk

Currency risk is the risk that reported financial performance or the fair value or future cash flows of a financial instrument will fluctuate because of changes in foreign exchange rates. Philips operates in many countries and currencies and therefore currency fluctuations may impact Philips' financial results. Philips is exposed to currency risk in the

- · Transaction exposures, related to anticipated sales and purchases and on-balance-sheet receivables/payables resulting from such transactions
- · Translation exposure of foreign-currency intercompany and external debt and deposits
- · Translation exposure of net income in foreign entities
- Translation exposure of foreign-currency-denominated equity invested in consolidated companies
- Translation exposure to equity interests in non-functional-currency investments in associates and other non-current financial assets.

It is Philips' policy to reduce the potential year-on-year volatility caused by foreign-currency movements on its net earnings by hedging the anticipated net exposure of foreign currencies resulting from foreign-currency sales and purchases. In general, net anticipated exposures for the Group are hedged during a period of 15 months in layers of 20% up to a maximum hedge of 80%. Philips' policy requires significant committed foreign currency exposures to be fully hedged, generally using forwards. However, not every foreign currency can or shall be hedged as there may be regulatory barriers or prohibitive hedging cost preventing Philips from effectively and/or efficiently hedging its currency exposures. As a result, hedging activities cannot and will not eliminate all currency risks for anticipated and committed transaction exposures.

The following table outlines the estimated nominal value in millions of EUR for committed and anticipated transaction exposure and related hedges for Philips' most significant currency exposures consolidated as of December 31, 2022:

Dithis table excludes post-employment benefit plan contribution commitments and income tax liabilities in respect of tax risks because it is not possible to make a reasonably reliable estimate of the actual period of cash settlement.

<sup>3)</sup> Purchase obligations are agreements to purchase goods or services that are enforceable and legally binding for the Group. They specify all significant terms, including fixed or minimum quantities to be purchased, fixed, minimum or variable price provisions and the approximate timing of the transaction. They do not include open purchase orders or other commitments which do not specify all significant terms.

on the state of th	Sules/Recel	vables	Purchases/Pay	able
_	exposure	hedges	exposure	hedges
Balance as of December 31, 2022 Exposture currency USD DPY GBB CNY CAD AUD CHE CXX SEE	179- 479 303 346 5203 65 139 139 48	(2,539) (289) (188) (259) (138) (62) (62) (92) (56)	(3)	30 3 7 72 1
SEK RUB Others Total 2022	3,779	(2.920)	(129) (259) [1,468]	
Total 2021	5,131	(3,363)	(1,559)	1,322

Philips uses foreign exchange spot and forward contracts, as well as zero cost collars in hedging the exposure. The derivatives related to transactions are, for hedge accounting purposes, split into hedges of on-balance-sheet accounts receivable/ payable and forecasted sales and purchases. Changes in the value of on-balance-sheet foreign-currency accounts receivable/payable, as well as the changes in the fair value of the hedges related to these exposures, are reported in the income statement under costs of sales. The RUB as shown in the table above was hedged for part of the year till Q2 2022. Hedges related to forecasted transactions, where hedge accounting is applied, are accounted for as cash flow hedges. The results from such hedges are deferred in other comprehensive income within equity to the extent that the hedge is effective. As of December 31, 2022, a loss of EUR 2 million was deferred in equity as a result of these hedges (2021: EUR 25 million loss). The result deferred in equity will be released to earnings mostly during 2023 at the time when the related hedged transactions affect the income statement. During 2022, EUR 1 million (2021: EUR nill million net gain) was recorded in the consolidated statement of income as a result of ineffectiveness on certain anticipated cash flow hedges. Ineffectiveness arises when anticipated exposures are no longer expected to be highly probable. During 2022, a loss of EUR 2 million included in the cash flow hedges reserve in equity pertaining to changes in fair value of foreign exchange forward contracts attributable to forward points and changes in the time value of option contracts was released to income statement.

The total net fair value of hedges related to transaction exposure as of December 31, 2022, was an unrealized gain of EUR 6 million. The estimated impact of a 10% increase of value of the EUR is estimated to be EUR 114 million. The following table contains an overview of the instantaneous 10% increase in the value of EUR against major currencies.

## Philips Group Estimated impact of 10% increase of value of the EUR on the fair value of hedges in millions of EUR

	2021 2022
USD	78
JPY	13 [] [ [ [ [ [ [ [ [ [ [ [ [ [ [ [ [ [ [
GBP	14
CHF	5 ####################################
PLN	3
RUB	10 Little

The EUR 114 million increase includes a gain of EUR 41 million that would impact the income statement, which would largely offset the opposite revaluation effect on the underlying accounts receivable and payable, and the remaining gain of EUR 73 million would be recognized in equity to the extent that the cash flow hedges were effective.

Foreign exchange exposure also arises as a result of inter-company loans and deposits. Where the company enters into such arrangements, the financing is generally provided in the functional currency of the subsidiary entity. The currency of the company's external funding and liquid assets is matched with the required financing of subsidiaries, either directly through external foreign currency loans and deposits, or synthetically by using foreign exchange derivatives, including cross currency interest rate swaps and foreign exchange forward contracts. In certain cases where group companies may also have external foreign currency debt or liquid assets, these exposures are also hedged through the use of foreign exchange derivatives. Changes in the fair value of hedges related to this exposure are recognized within financial income and expenses in the statements of income. When such loans would be considered part of the net investment in the subsidiary, net investment hedging would be applied.

Translation exposure of foreign-currency equity invested in consolidated entities is generally not hedged. If a hedge is entered into, it is accounted for as a net investment hedge. Net current-period change, before tax, of the currency translation reserve of EUR 748 million mainly relates to the development of the USD versus the EUR. As of December 31, 2022, a weakening of USD by 10% versus the EUR would result in a decrease in the currency translation reserve in equity of approximately EUR 1,132 million, while a strengthening of USD by 10% versus the EUR would result in an increase in the currency translation reserve in equity of approximately EUR 1,384 million. Refer to the country risk paragraph for countries with significant foreign currency denominated equity invested.

As of December 31, 2022, cross-currency interest rate swaps for a nominal value of USD 500 million (liability at fair value: EUR 147 million) and external bond funding for a nominal value of USD 1,490 million (liability at book value: EUR 1,378 million) were designated as net investment hedges of financing investments in foreign operations for an equal amount. During 2022 a total loss of EUR 1.1 million was recognized in the income statement as ineffectiveness on net investment hedges, arising from counterparty and own credit risk.

The total net fair value of financing derivatives as of December 31, 2022, was a liability of EUR 147 million. An instantaneous 10% increase in the value of the EUR against all currencies would lead to an increase of EUR 192 million in the value of the derivatives, including a EUR 191 million increase related to the USD.

As of December 31, 2021, cross-currency interest rate swaps for a nominal value of USD 500 million (liability at fair value: EUR 116 million) and external bond funding for a nominal value of USD 1,473 million (liability at book value: EUR 1,313 million) were designated as net investment hedges of financing investments in foreign operations for an equal amount. During 2021 a total gain of EUR 1.1 million was recognized in the income statement as ineffectiveness on net investment hedges, arising from counterparty and own credit risk.

The total net fair value of financing derivatives as of December 31, 2021, was a liability of EUR 116 million. An instantaneous 10% increase in the value of the EUR against all currencies would lead to an increase of EUR 40 million in the value of the derivatives, including a EUR 40 million increase related to the USD.

Philips does not currently hedge the foreign exchange exposure arising from equity interests in non-functional-currency investments in associates and other non-current financial assets.

## Interest rate risk

Interest rate risk is the risk that the fair value or future cash flows of a financial instrument will fluctuate because of changes in market interest rates. As of December 31, 2022, Philips had outstanding debt of EUR 8,201 million (2021: EUR 6,980 million), which constitutes an inherent interest rate risk with potential negative impact on financial results. At year-end, Philips held EUR 1,172 million in cash and cash equivalents (2021: EUR 2,303 million), and had total long-term debt of EUR 7,270 million (2021: EUR 6,473 million) and total short-term debt of EUR 931 million (2021: EUR 506 million). As of December 31, 2022, Philips had a ratio of fixed-rate long-term debt to total outstanding debt of approximately 80% compared to 90% one year earlier. Philips debt has a long maturity profile with an average tenor of long-term debt of 6.1 years with maturities up to 2042.

The following table provides the impact of a 1% increase/decrease of interest rates on the fair value of the debt and the annualized net interest expenses.

Phillips Group Net debt 4 and interest rate sensitivity in millions of EUR

2	2021	2022
Impact 1% Interest increase on the fair value of the fixed-rate long-term debt <sup>2) 3)</sup>	297)	(274)
Impact 1% Interest decrease on the fair value of the fixed-rate long-term debt 213	298	274
impact 1% interest increase on the annualized net interest expense <sup>q</sup>	20	Terrer = 1 - 1 - 1 - 1 - 1 - 1 - 1 - 1 - 1 - 1

<sup>))</sup> The definition of this non-IFRS measure and a reconciliation to the IFRS measure is included in Equity

Global regulators and central banks have been driving international efforts to reform key benchmark interest rates (Interbank Offered Rate or IBOR rates). The market has transitioned to alternative risk-free reference rates (RFRs) that are transaction-based. LIBOR has been discontinued for most currencies and maturities after December 31, 2021, except for the US-dollar for which certain maturities are expected to be phased out in 2023. The company has no interest rate hedging relationships which get affected by the reform and does not expect any significant impact on existing contracts due to change in the interest rates. The company implemented new alternative risk-free rates from January 1, 2022 and the impact upon transition was EUR 1 million financial expense.

### Equity price risk

Equity price risk is the risk that the fair value or future cash flows of a financial instrument will fluctuate because of changes in equity prices.

Philips is a shareholder in some publicly listed companies and as a result is exposed to potential financial loss through movements in their share prices. The aggregate equity price exposure in such financial assets amounted to approximately EUR 32 million as of December 31, 2022 (2021: EUR 67 million). Philips does not hold derivatives in the above-mentioned listed companies. Philips also has shareholdings in several privately-owned companies amounting to EUR 229 million, mainly consisting of minority stakes in companies in various industries. As a result, Philips is exposed to potential value adjustments.

#### Commodity price risk

Commodity price risk is the risk that the fair value or future cash flows of a financial instrument will fluctuate because of changes in commodity prices.

Philips is a purchaser of certain base metals, precious metals and energy. Philips may hedge certain commodity price risks using derivative instruments to minimize significant. unanticipated earnings fluctuations caused by commodity price volatility. As of December 31, 2022 and 2021, respectively, Philips did not have any significant outstanding financial commodity derivatives.

#### Credit risk

Credit risk represents the loss that would be recognized at the reporting date, if counterparties falled completely to perform their payment obligations as contracted. Credit risk is present within Philips trade receivables and contract assets. To have better insights into the credit exposures. Philips performs ongoing evaluations of the financial and non-financial condition of its customers and adjusts credit limits when appropriate. In instances where the credit worthiness of a customer is determined not to be sufficient to grant the credit limit required, there are a number of mitigation tools that can be utilized to close the gap, including reducing payment terms, cash on delivery, pre-payments and pledges on assets.

Philips invests available cash and cash equivalents with various financial institutions and is exposed to credit risk with these counterparties. Philips is also exposed to credit risks in the event of non-performance by financial institutions with respect to financial derivative instruments. Philips actively manages concentration risk and on a daily basis measures the potential loss under certain stress scenarios, should a financial institution default. These worst-case scenario losses are monitored and limited by the company.

The company does not enter into any financial derivative instruments to protect against default by financial institutions. However, where possible the company requires all financial institutions with which it deals in derivative transactions to complete legally enforceable netting agreements under an International Swap Dealers Association master agreement or otherwise prior to trading, and whenever possible, to have a strong credit rating. Philips also regularly monitors the development of the credit risk of its financial counterparties. Wherever possible, cash is invested and financial transactions are concluded with financial institutions with strong credit ratings or with governments or government-backed institutions.

The following table shows the number of financial institutions with credit rating A- and above with which Philips has cash at hand and short-term deposits above EUR 10 million as of December 31, 2022.

Cledit lisk with Willing of conflict barries in debosits above con to minion
10-100 million 100-500 million 500 million 500 million and above
AA: rated bank counterparties 1 0 0 0 0 0 0 0 0 0 0 0 0 0 0 0 0 0 0
A chaldback connecostiss
A rated bank counterparties 1 1 5
0

For an overview of the overall maximum credit exposure related to debt instruments, derivatives and loans and receivables, refer to Fair value of financial assets and liabilities.

Country risk is the risk that political, legal, or economic developments in a single country could adversely impact performance. The country risk per country is defined as the sum of the equity of all subsidiaries and associated companies in country cross-border transactions, such as intercompany loans, accounts receivable from third parties and intercompany accounts receivable. The country risk is monitored on a regular basis.

As of December 31, 2022, the company had country risk exposure of EUR 14.0 billion in the United States, EUR 1.3 billion in China (including Hong Kong). Other countries higher than EUR 500 million are Germany EUR 808 million, United Kingdom EUR 766 million, and Japan EUR 639 million. Other country which have significant exposure is Singapore EUR 206 million. The degree of risk of a country is taken into account when new investments are considered. The company does not, however, use financial derivative instruments to hedge country risk.

The impact of hyperinflation is also routinely assessed and was not material for the periods presented.

Philips is insured for a broad range of losses by global insurance policies in the areas of property damage/ business interruption, general and product liability, transport, directors' and officers' liability, employment practice liability, crime and cybersecurity. The counterparty risk related to the insurance companies participating in the above mentioned global insurance policies is actively managed, As a rule, Philips only selects insurance companies with a financial strength of at least Ar. Throughout the year the counterparty risk is monitored on a regular basis.

To lower exposures and to avoid potential losses, Philips has a global Risk Engineering program in place. The main focus of this program is on property damage and business interruption risks including company interdependencies. Regular on-site assessments take place at Philips locations and business-critical suppliers by risk engineers of the insurer in order to provide an accurate assessment of the potential loss and its impact, The results of these assessments are shared across the company's stakeholders. On-site assessments are carried out against the predefined Risk Engineering standards, which are agreed between Phillips and the insurers. Recommendations are made in a Risk Improvement report and are monitored centrally. This is the basis for decision-making by the local management of the business as to which recommendations will be Implemented.

<sup>7)</sup> The sensitivity analysis conducted shows that if long-term interest rates were to increase/decrease instantaneously by 1% from their level of December 31, 2022, with all other variables (including foreign exchange rates) held constant.

<sup>3)</sup> Fixed-rate long-term debt is excluding forward contracts.

The impact is based on the outstanding net cash position (after excluding fixed-rate debt) as of December 31, 2022,

For all policies, deductibles are in place, which vary from EUR 0.3 million to EUR 10 million per occurrence and this variance is designed to differentiate between the existing risk categories within Philips. Above a first layer of working deductibles, Philips operates its own re-insurance captive, which during 2022 retained EUR 25 million per claim and EUR 50 million in the annual aggregate for general, product, professional liability, and marine cargo claims.

New contracts were signed effective December 31, 2022, for the coming year, whereby the re-insurance captive retentions remained the same.

## Subsequent events

On January 30, 2023, Philips announced plans to create value with sustainable impact, which is based on focused organic growth to deliver patient- and people-driven innovation at scale with improved execution as key value driver, prioritizing patient safety and quality, supply chain reliability and a simplified operating model. In addition to the reduction of its workforce by 4,000 roles announced in October 2022, Philips plans to reduce its workforce by an additional 6,000 roles globally by 2025, of which 3,000 will be implemented in 2023 in line with the relevant local regulations and processes. These reductions are focused on Corporate and Functions optimization and non-core activities, for which charges in 2023 are expected to be approximately EUR 470 million.

# 14 Further information

## 14.1 Reconciliation of non-IFRS information

In this Annual Report Philips presents certain financial measures when discussing Philips' performance that are not measures of financial performance or liquidity under IFRS ('non-IFRS'). These non-IFRS measures (also known as non-GAAP or alternative performance measures) are presented because management considers them important supplemental measures of Philips' performance and believes that they are widely used in the industry in which Philips operates as a means of evaluating a company's operating performance and liquidity. Philips believes that an understanding of its sales performance, profitability, financial strength and funding requirements is enhanced by reporting the following non-IFRS measures:

- · Comparable sales growth;
- EBITA;
- Adjusted EBITA:
- · Adjusted income from continuing operations attributable to shareholders;
- Adjusted income from continuing operations attributable to shareholders per common share (in EUR) diluted (Adjusted EPS);
- Adjusted EBITDA:
- Free cash flow;
- · Net debt : group equity ratio; and
- Organic Return on Invested Capital (ROIC)

Non-IFRS measures do not have standardized meanings under IFRS and not all companies calculate non-IFRS measures in the same manner or on a consistent basis. As a result, these measures may not be comparable to measures used by other companies that have the same or similar names. Accordingly, undue reliance should not be placed on the non-IFRS measures contained in this Annual Report and they should not be considered as substitutes for sales, net income, net cash provided by operating activities or other financial measures computed in accordance with IFRS.

This chapter contains the definitions of the non-IFRS measures used in this Annual Report as well as reconciliations from the most directly comparable IFRS measures. The non-IFRS measures discussed in this Annual Report are cross referenced to this chapter. These non-IFRS measures should not be viewed in isolation or as alternatives to equivalent IFRS measures and should be used in conjunction with the most directly comparable IFRS measures.

The non-IFRS financial measures presented are not measures of financial performance or liquidity under IFRS, but measures used by management to monitor the underlying performance of Philips' business and operations and, accordingly, they have not been audited or reviewed by Philips' external auditors.

Additionally, Philips provides forward-looking targets for comparable sales growth, adjusted EBITA margin improvement, free cash flow and organic ROIC, which are non-IFRS financial measures. Philips has not provided a quantitative reconciliation of these targets to the most directly comparable IFRS measures because certain information needed to reconcile these non-IFRS financial measures to the most comparable IFRS financial measures are dependent on specific items or impacts which are not yet determined, are subject to uncertainty and variability in timing and amount due to their nature, are outside of Philips' control, or cannot be predicted, including items and impacts such as currency exchange rates, acquisitions and disposals, legal and tax gains and losses and pension settlements, charges and costs such as impairments, restructuring and acquisition-related charges, amortization of intangible assets and net capital expenditures. Accordingly, reconciliations of these non-IFRS forward looking financial measures to the most directly comparable IFRS financial measures are not available without unreasonable effort. Such unavailable reconciling items could significantly impact the results of operations and financial condition.

## Comparable sales growth

Comparable sales growth represents the period-on-period growth in sales excluding the effects of currency movements and changes in consolidation. As indicated in General information to the Consolidated financial statements, foreign currency sales and costs are translated into Philips' presentation currency, the euro, at the exchange rates prevailing at the respective transaction dates. As a result of significant foreign currency sales and currency movements during the periods presented, the effects of translating foreign currency sales amounts into euros could have a material impact on the comparability of sales between periods. Therefore, these impacts are excluded when presenting comparable sales in euros by translating the foreign currency sales of the previous period and the current period into euros at the same average exchange rates. In addition, the years presented were affected by a number of acquisitions and divestments, as a result of which various activities were consolidated or deconsolidated. The effect of consolidation changes has also been excluded in arriving at the comparable sales. For the purpose of calculating comparable sales, when a previously consolidated entity is sold or control is lost, relevant sales for that entity of the corresponding prior year period are excluded. Similarly, when an entity is acquired and consolidated, relevant sales for that entity of the current year period are excluded.

Comparable sales growth is presented for the Philips Group, operating segments and geographic area. Philips' believes that the presentation of comparable sales growth is meaningful for investors to evaluate the performance of Philips' business activities over time. Comparable sales growth may be subject to limitations as an analytical tool for investors, because comparable sales growth figures are not adjusted for other effects, such as increases or decreases in prices or quantity/volume. In addition, interaction effects between currency movements and changes in consolidation are not taken into account.

Sales growth composition by segment in %

	nominal growth	consolidation changes	currency effects	comparable growth
2022 versiis 2021 Diagnosis & Treatment Connected Care Personal Health				
Diagnosis & Treatment	6.2	ao-	(8.9)	(0;7)
Connected Care	(3.7)	(0.1)	(7.0)	(10.8)
Personal Health		0.0	{5.7}	0.1
Phillips Group	3.9	{0.2}	[6.5]	[2.8]
2021 yersus 2020				
Diagnosis & Treatment	5.6	0,0	2.5	8.1
Connected Care	(17.5)	(7.2)	2,2	(22.6)
Personal Health	7.2	0,0	1.6	8.8
Philips Group	(0.9)	[2.5]	2.2	(1,2)
2020 versus 2019				
Diagnosis & Treatment	(3.7)	(1.0)	2.3	(2.3)
Connected Care	18.6	0,7	2.3	21.6
Personal Health	(9.0)	0.0	2.8	{6.2}
Ph lips Group	1,0	(0.5)	2,4	2.9

	nominal growth	consolidation changes	currency effects	comparable growth
2022 versus 2021		consolidation changes		
Western Europe	(1.2)	(1.3)	(0.4)	(2.8)
Western Europe North America	11,9	0.2	(12.4)	(0.3)
Other mature geographies	(3.0)			(0.5)
Total mature geographies  Growth geographies	5.9	(6.3)	(6.7) (6.0)	(1.1)
Growth geographies	(0.8)		(6.0)	(6.9)
Philips Group	3.9	(0.2)	{6.5}	(2.8)
2021 versus 2020				
Western Europe	(1.5)	(1.3)	(0.4)	(3.2)
North America	(1.5)	(5.5)	3.6	(3.4)
Other mature geographies	(3.2)	(0.1)	3.6	0,3
Total mature geographies	(1.8)	(3.5)	2.4	(2.8)
Growth geographies	1.2	-	1.8	3.0
Philips Group	[0.9)	{2.5}	2.2	(1,2)
2020 versus 2019				
Western Europs	11.2	(1.1)	0.1	
North America	(0.3)	(0.3)	1.9	1.3
Other mature geographies	(3.0)	(0.5)	0.4	(3.1)
Total mature geographies	2.5	(0.6)	1.1	3.0
Growth geographies	(2.6)	(0.2)	5.4	2.6
Philips Group	1,0	(0.5)	2.4	2.9

## EBITA and Adjusted EBITA

The term Adjusted EBITA is used to evaluate the performance of Philips and its segments. EBITA represents income from operations excluding amortization and impairment of acquired intangible assets and impairment of goodwill. Adjusted EBITA represents EBITA excluding gains or losses from restructuring costs, acquisition-related charges and other items.

Restructuring costs are defined as the estimated costs of initiated reorganizations, the most significant of which have been approved by the Executive Committee, and which generally involve the realignment of certain parts of the industrial and commercial organization.

Acquisition-related charges are defined as costs that are directly triggered by the acquisition of a company, such as transaction costs, purchase accounting related costs and integration-related expenses.

Other items are defined as any individual item with an income statement impact (loss or gain) that is deemed by management to be both significant and incidental to normal business activity. This includes the following: litigation costs and settlements in favor of (or against) the company, gains (or losses) on sale of businesses or assets, remediation costs, impairment of assets, portfolio realignment charges, environmental charges and other items which are individually above an amount of EUR 20 million in a quarter, or an individual item which is above EUR 40 million across multiple quarters. Refer to Net income, (ncome from operations (EBIT) and Adjusted EBITA within the Results of operations section of Financial performance.

Philips considers the use of Adjusted EBITA appropriate as Philips uses it as a measure of segment performance and as one of its strategic drivers to increase profitability through re-allocation of its resources towards opportunities offering more consistent and higher returns. This is done with the aim of making the underlying performance of the businesses more transparent.

EBITA excludes amortization and impairment of acquired intangible assets (and impairment of goodwill), which primarily relates to brand names, customer relationships and technology, as Philips believes that such amounts are inconsistent in amount and frequency, are significantly impacted by the timing and/or size of acquisitions and do not factor into its decisions on allocation of its resources across segments. Although we exclude amortization and impairment of acquired intangible assets from the Adjusted EBITA measure, Philips believes that it is important for investors to understand that these acquired intangible assets contribute to revenue generation.

Philips believes Adjusted EBITA is useful to evaluate financial performance on a comparable basis over time by factoring out restructuring costs, acquisition-related charges and other incidental items which are not directly related to the operational performance of Philips Group or its segments.

Adjusted EBITA may be subject to limitations as an analytical tool for investors, as it excludes restructuring costs, acquisition-related charges and other incidental items and therefore does not reflect the expense associated with such items, which may be significant and have a significant effect on Philips' net income.

Adjusted EBITA margin refers to Adjusted EBITA divided by sales expressed as a percentage.

Adjusted EBITA is not a recognized measure of financial performance under IFRS. The reconciliation of Adjusted EBITA to the most directly comparable IFRS measure, Net income, for the years indicated is presented in the following table. Net income is not allocated to segments as certain income and expense line items are monitored on a centralized basis, resulting in them being shown on a Philips Group level only.

Philips Group
Reconciliation of Net Income to Adjusted EBITA in millions of EUR

The state of the s		Diagnosis &			
	Philips Group	Treatment	Connected Care	Personal Health	Other
2022					
Net Income	(1,605)				
Discontinued operations, net of income taxes	(13)				
Income tax expense	(113)			407	
Investments in associates, net of income taxes.	2			7 1 1 1 1 1 1 1 1 1 1 1 1 1 1 1 1 1 1 1	
Financial expenses	258				
Financial income	(58)				
Income from operations	(1,529)	404	(2,246)	515	[202]
Amortization and Impairment of acquired intangible assets	369	143	199		
Impairment of goodwill	1,357	27	1,331		August III. viide
EBITA	192	573	(716)	531	(196)
Restructuring and acquisition-related charges	202	21	108	11	61
Other items:	925	180	703	(4)	40
Respirantes field action provision	250		250		
Respironics field-action running remediation costs	210		210		
R&O project impairments	134	120		3 /	
Portfolio realignment charges	109		109		
Impairment of assets in S&RC	39	"	39		
Pravision for public investigations tender irregularities:	60	60			
Provisions for quality actions in Connected Cure	59				27 - 27
Remoliting items	63			(6)	46
Adjusted EBITA	1,318	774	95	338 · · · · · · · · · · · · · · · · · ·	(89)

## ciliation of Net income to Adjusted EBITA in millions of EUR

ay appropriation of propriation to the propriation of the section		Diagnosis &		.,	
	Philips Group	Treatment	Connected Care	Personal Health	Other
2021					
NetIncome	3,323		•		
Discontinued operations, net of income taxes	(2,711)				
Income tax expense	(103)				
Investments in associates, net of income taxes	4				
Financial expenses	188				
Financial income	(149)				
Income from operations	553	941	[722]	576	(242)
Amortization and impairment of acquired Intangible assets	322	153	148	15	. 6
Impairment of goodwill	15	2	13		
EBITA	890	1,097	(562)	591	(236)
Restructuring and acquisition-related charges	95	7	93	(1)	(5)
Other items:	1,069	(32)	965		136
Respironics field-action pravision	719		719		-
Respiranics field-action running remediation costs	94		94		
Provisions for quality actions in Connected Care	94		94		
Loss on divestment of business	76				76
Remaining items	87	(32)	58	-	61
Adjusted EBITA	2,054	1,071	497	590	(105)

#### Philips Group

#### Reconcillation of Net income to Adjusted EBITA in millions of EUR

CONTRACTOR OF THE CONTRACTOR O	COLUMN TO THE PERSON OF THE PE	Diagnosis &			
	Philips Group	Treatment	Connected Care	Personal Health	Other
2020					
Net Income	1,195				
Discontinued operations, net of Income taxes	(196)				
Income tax expense	212				
Investments in associates, net of Income taxes	9				
Financial expenses	202			, , , , , , , , , , , , , , , , , , ,	
Financial Income	(158)				
Income from operations	1,264	497	704	362	[300]
Amortization and impairment of acquired intangible assets	377	209	134	16	18
Impairment of goodwill	144		144		
EBITA	1,784	706	982	378	(282)
Restructuring and acquisition-related charges	195	29	97	31	37
Other Items	299	83	112	24	81
Adjusted EBITA	2,277	818	1,191	433	(165)

### Adjusted income from continuing operations attributable to shareholders

The term Adjusted income from continuing operations attributable to shareholders represents income from continuing operations less continuing operations non-controlling interests, amortization and impairment of acquired intangible assets, impairment of goodwill, excluding gains or losses from restructuring costs and acquisition-related charges, other items, adjustments to net finance expenses, adjustments to investments in associates and adjustments to tax expense. Shareholders refers to shareholders of Koninklijke Philips N.V.

Restructuring costs, acquisition-related charges and other items are all defined in the EBITA and Adjusted EBITA section above.

Net finance expenses are defined as either the financial income or expense component of an individual item already identified to be excluded as part of the Adjusted income from continuing operations, fair value movements of equity investments in limited life funds recognized at fair value through profit or loss or a financial income or expense component with an income statement impact (gain or loss) that is deemed by management to be both significant and incidental to normal business activity.

The adjustments to tax expense include the tax impact of the adjustments to income from continuing operations as well as tax only adjusting items, and uses the Weighted Average Statutory Tax Rate plus any recurring tax costs or benefits.

Philips considers the use of Adjusted income from continuing operations attributable to shareholders appropriate as Philips uses it as the basis for the Adjusted income from continuing operations attributable to shareholders per common share (in EUR) - diluted, a non-IFRS measure.

Adjusted income from continuing operations attributable to shareholders may be subject to limitations as an analytical tool for investors, as it excludes certain items and therefore does not reflect the expense associated with such items, which may be significant and have a significant effect on Philips' net income. Net income, for the years indicated is included in the following table. Net income is not allocated to segments as certain income and expense line items are monitored on a centralized basis, resulting in them being shown on a Philips Group level only.

Adjusted income from continuing operations attributable to shareholders is not a recognized measure of financial performance under IFRS. The reconciliation of Adjusted income from continuing operations attributable to shareholders to the most directly comparable IFRS measure, Net income, for the years indicated is included in the following

Adjusted income from continuing operations attributable to shareholders per common share (in EUR) - diluted (Adjusted EPS) Adjusted income from continuing operations attributable to shareholders per common share (in EUR) - diluted is calculated by dividing the Adjusted income from continuing operations attributable to shareholders by the diluted weighted average number of shares (after deduction of treasury shares) outstanding during the period, as defined in General information to the Consolidated financial statements, earnings per share section.

Philips considers the use of Adjusted income from continuing operations attributable to shareholders per common share (in EUR) - diluted appropriate as it is a measure that is useful when comparing its performance to other companies in the HealthTech industry. However, it may be subject to limitations as an analytical tool for investors, as it uses Adjusted income from continuing operations attributable to shareholders which has certain items excluded.

Adjusted income from continuing operations attributable to shareholders per common share (in EUR) - diluted is not a recognized measure of financial performance under IFRS. The most directly comparable IFRS measure, income from continuing operations attributable to shareholders per common share (in EUR) - diluted for the years indicated, is included in the following table,

Adjusted income from continuing operations attributable to shareholders 1) in millions of EUR unless otherwise stated

	2020	2021	2022
Net Income	1,195	3,323	(1,605)
Discontinued operations, net of income taxes	(196)	(2,711)	(13)
Income from continuing operations	999	612	[1,618]
Income from continuing operations attributable to non-controlling interests	(8)	(4)	. (3)
Income from continuing operations attributable to shareholders 1)	991	608	(1,622)
Adjustments for:			
Amortization and impairment of acquired intangible assets	377	322	363
(mpairment of goodwill	144	15	1,357
Restructuring costs and acquisition-related charges	195	95	202
Other Items:	299	1,069	925
Respironics field-action provision	,	719	250
Respironics field-action running remediation costs		94	210
R&D project impairments			134
Partfolia realignment charges		, , , , , , , , , , , , , , , , , , , ,	109
Impolment of assets in SBRC			39
Provision for public investigations tender irregularities			60
Provisions for quality actions in Connected Care		94	59
Loss on divestment of business		76	F
Remaining Items	299	87	63
Net finance income/expenses	(125)	(84)	(4)
Tax Impact of adjusted items and tax only adjusting items	(285)	(527)	(376)
Adjusted Income from continuing operations attributable to sharoholders 1)	1,594	1,497	845
Earnings per common share:			
Income from continuing operations attributable to shareholders 1) per common share (in EUR) - diluted	1.08	0.67	[1.84]
Adjusted Income from continuing operations attributable to shareholders 11 per common share (in EUR) - diluted	1.74	1.65	0.96

<sup>4)</sup> Shareholders refers to shareholders of Koninklijke Philips N.V.

### Adjusted EBITDA

Adjusted EBITDA is defined as income from operations excluding amortization and impairment of intangible assets, impairment of goodwill, depreciation and impairment of property, plant and equipment, restructuring costs, acquisition-related charges and other items.

Philips understands that Adjusted EBITDA is broadly used by analysts, rating agencies and investors in their evaluation of different companies because it excludes certain Items that can vary widely across different industries or among companies within the same industry. Philips considers Adjusted EBITDA useful when comparing its performance to other companies in the HealthTech industry. However, Adjusted EBITDA may be subject to limitations as an analytical tool because of the range of Items excluded and their significance in a given reporting period. Furthermore, comparisons with other companies may be complicated due to the absence of a standardized meaning and calculation framework. Philips management compensates for the limitations of using Adjusted EBITDA by using this measure to supplement IFRS results to provide a more complete understanding of the factors and trends affecting the business rather than IFRS results alone. In addition to the limitations noted above, Adjusted EBITDA excludes items that may be recurring in nature and should not be disregarded in the evaluation of performance. However, we believe it is useful to exclude such items to provide a supplemental analysis of current results and trends compared to other periods. This is because certain excluded items can vary significantly depending on specific underlying transactions or events. Also, the variability of such items may not relate specifically to ongoing operating results or trends and certain excluded items, while potentially recurring in future periods and may not be indicative of future results. A reconciliation from net income to Adjusted EBITDA is provided in the following table. Net income, for the years indicated is included in the following table. Net income, for the years indicated being shown on a Philips Group level only.

Philips Group
Reconciliation of Net income to Adjusted EBITDA in millions of EUR

		Diagnosis &		n (15. h)	<b>~</b> 11
	Philips Group	Treatment	Connected Care	Personal Health	Other
2022					
Net income	(1,605)				
Discontinued aperations, net of income taxes	(13)				
Income fax expense	(113)		Jan Barana and A		
Investments in associates, net of income taxes					
Financial expenses	258		11		
Financial Income	(58)	1.X. 1. 1. 1. 1. 1. 1. 1. 1. 1. 1. 1. 1. 1.			(A. 1.311)
Income from operations	(1,529)	404	(2,246)	515	[202]
Depreciation, amortization and impairment of fixed assets	1,602	559	514	132	397
Impairment of goodwill	1,357	27	1,331		
Restructuring and acquisition-related charges	202	21	108		61
Other kems:	925	180	703	(4)	45
Respirances field-action provision	250		250		
Respiranics field-action running remediation costs	210		210		
R&D project impairments	134		12		
Partfallo realignment charges	109		109		2
Impairment of assets in S&RC	39		39		
Provision for public investigations tender irregularities	60	60			
Provisions for quality actions in Connected Care	59		59		
Remaining Items	63		24	(6)	46
Adding back impairment of fixed assets included in Restructuring and acquisition-related changes and Other	(252)	/1251	(84)	121	/301
tems	(232)	(133)		191	(30)
Adjusted EBITDA	2,305	1,055	326	652	272

		Diagnosis &	****		
	Philips Group	Treatment	Connected Care	Personal Health	Other
2021					
Net Income	3,323				
Discontinued operations, net of Income taxes	(2,711)				
Income tax expense	(103)				
Investments in associates, net of income taxes	4				
Financial expenses	188				
Financial income	(149)				
Income from operations	558	941	(722)	576	(242)
Depreciation, amortization and impairment of fixed assets	1,323	459	382	131	350
Impairment of goodwill	15	2	13		
Restructuring and acquisition-related charges	95	7	93	(1)	(5)
Other items:	1,069	(32)	965		136
Respiranics field-action pravision	719	·	719		
Respiranics field-action running remediation costs	94		94		
Provisions for quality actions in Connected Care	94		94		
Lass on divestment of business	76				76
Remaining items	87	(32)	58		61
Adding back impairment of fixed assets included in Restructuring and acquisition-related changes and Other items	(70)	(21)	(51)		2
Adjusted EBITDA	2,985	1,358	680	706	241

Philips Group Reconcillation of Net Income to Adjusted EBITDA in millions of EUR

MARCHARD, M. M. S. H. S. D. March. Phys. Cer. 1994, Cymhinia and prophine and announce and announced announced design of the co. of the Co. C.	*** *****	Diagnosis &			
	Philips Group	Treatment	Connected Care	Personal Health	Other
2020					
Net Income	1,195				
Discontinued operations, net of income taxes	(196)				
Income tax expense	212				
Investments in associates, net of income taxes	9				
Financial expenses	202		7 7	50 Marie 25 25 11 2 13 1	
Financial income	(158)				
Income from operations	1,264	497	704	362	(300)
Depreciation, amortization and Impairment of fixed assets	1,462	536	414	145	368
Impairment of goodwill	144	o .	144		
Restructuring and acquisition-related charges	195	29	97	31	37
Other Items	299	83	112	24	81
Adding back impairment of fixed assets included in Restructuring and acquisition-related changes and Other items	(102)	(35)	(64)	1	{4}
Adjusted EBITDA	3,262	1,111	1,407	563	180

### Free cash flow

Free cash flow is defined as net cash flows from operating activities minus net capital expenditures. Net capital expenditures are comprised of the purchase of intangible assets, expenditures on development assets, capital expenditures on property, plant and equipment and proceeds from sales of property, plant and equipment.

Philips discloses free cash flow as a supplemental non-IFRS financial measure, as Philips believes it is a meaningful measure to evaluate the performance of its business activities over time. Phillips understands that free cash flow is broadly used by analysts, rating agencies and investors in assessing its performance. Philips also believes that the presentation of free cash flow provides useful information to investors regarding the cash generated by the Philips operations after deducting cash outflows for purchases of intangible assets, capitalization of product development, expenditures on development assets, capital expenditures on property, plant and equipment and proceeds from disposal of property, plant and equipment. Therefore, the measure gives an indication of the long-term cash generating ability of the business. In addition, because free cash flow is not impacted by purchases or sales of businesses and investments, it is generally less volatile than the total of net cash provided by (used for) operating activities and net cash provided by (used for) investing activities.

Free cash flow may be subject to limitations as an analytical tool for investors, as free cash flow is not a measure of cash generated by operations available exclusively for discretionary expenditures and Philips requires funds in addition to those required for capital expenditures for a wide variety of non-discretionary expenditures, such as payments on outstanding debt, dividend payments or other investing and financing activities. In addition, free cash flow does not reflect cash payments that may be required in future for costs already incurred, such as restructuring costs.

## Philips Group

Composition of free cash flow in millions of EUR

Amendadari di Tara amandamini amandamini amandamini amanda (1947 - 1 15 MM 1 115 a a 2 k albu aliannamini amandamini amanda Masanamini ata a amanda (175 M 1	2020	2021 2022
Net cash flows provided by operating activities	2,511	1,629 (173)
Net capital expenditures:	(876)	(729) (788)
Purchase of intongible assets	(114)	{107} {105]
Expenditures on development assets	(296)	(259) (257)
Capital expendituras on property, plant and equipment	[485)	{397)
Proceeds from disposals of property, plant and equipment	19	33 18
Free cash flow	1,635	900 [961]

## Net debt : group equity ratio

Net debt : group equity ratio is presented to express the financial strength of Philips. Net debt is defined as the sum of long- and short-term debt minus cash and cash equivalents, Group equity is defined as the sum of shareholders' equity and non-controlling interests. This measure is used by Phillips Treasury management and investment analysts to evaluate financial strength and funding requirements. This measure may be subject to limitations because cash and cash equivalents are used for various purposes, not only debt repayment. The net debt calculation deducts all cash and cash equivalents whereas these items are not necessarily available exclusively for debt repayment at any given time.

Philips Group
Composition of net debt to group equity in millions of EUR unless otherwise stated

composition of the dept to group equity in millions of Lore and Lore was stated			
AND THE REPORT OF THE PROPERTY	2020	2024	2022
Long-term debt	5,705	6,473	7,270
Short-term debt	1,229	506	931
Total debt	6 <sub>1</sub> 934	6,980	8,201
Cash and cash equivalents	3,226	2,303	1,172
Net debt	41.44	4,676	7,028
Shareholders' equity		4,438	13,249
Non-controlling interests	31	36	34
Group equity	11,901 1	4,475	13,283
Net debt : group equity ratfo	24:76	24,76	35:65

## Organic Return on Invested Capital

Organic Return on Invested Capital (ROIC) is defined as organic return which includes income from operations for the year excluding the impact of: Income or Loss from operations of businesses acquired in the five year period prior to the measurement date; certain tax gains and losses determined by management to be material in nature and require separate disclosure and; certain other items; and tax effects of the other adjustments (calculated at group effective tax rate) divided by average of the Net operating capital at the end of each of the five quarters ending on the relevant measurement date excluding the average net operating capital at the end of each of the five quarters ending on the relevant measurement date of the businesses acquired in the five year period prior to the measurement date, expressed as a percentage.

Net operating capital is defined as tangible fixed assets, intangible fixed assets, including goodwill, inventories and receivable balances, minus payable balances and provisions, all as further defined below. Net operating capital is adjusted to exclude assets and liabilities of businesses acquired in the five year period prior to the relevant measurement date, and adjustments determined by management to be necessary for comparability.

Other items are defined as material in nature and require separate disclosure and have the same nature as the items excluded from Adjusted EBITA. In the years 2020-2022 these other items included legal provisions, pension settlements, results of divestments, remediation costs, impairment of assets and portfolio realignment charges. Refer to Net income, Income from operations (EBIT) and Adjusted EBITA within the Results of operations section of Financial performance. Organic ROIC is calculated after taxes.

The term Organic Return on Invested Capital (ROIC) is used by management to evaluate Philips' efficiency at allocating the capital under its control to profitable investments and how well the company uses capital to generate returns. Philips believes that Organic ROIC provides useful information to investors because it excludes the impact of recently acquired businesses, giving a more accurate representation of how the Phillips Business System is leveraged to drive operational excellence and removes irregularity caused by various operating models of recently acquired businesses. Philips also believes that excluding certain items determined by management to be material in nature and requiring separate disclosure enhances comparability across several periods. Organic ROIC may be subject to limitations as an analytical tool for investors, as it excludes Income or Loss from operations of acquired businesses and tax gains and losses and certain other items, which may have a significant effect on ROIC. Organic ROIC is not a recognized measure of financial performance under IFRS.

The most comparable IFRS measure to Organic ROIC is Return on total assets, calculated as Income from operations for the year divided by total assets as of the end of the year. Return on total assets as of the balance sheet date for the years ended December 31, 2020, 2021 and 2022 is included in the following table.

Philips Group
Return on total assets in millions of EUR unless otherwise stated

	2020	2021 2022
Income from operations	1,264	553 (1,529)
Total assets	27,713	30,961 30,688
Return on total assets (%)	4.6%	1.8% {5.0}%

The reconciliation of Average Net operating capital and the reconciliation of Net income to Organic ROIC for the years ended December 31, 2020, 2021 and 2022 are included in the following tables.

Reconciliation of Average Net operating capital <sup>11</sup> in millions of EUR

	2020	2021
Tangible fixed assets	2,799	2,716
Intarigible assets (Including goodwill)	11,789	13,454 14,684
Inventories	3,056	3,248 3,999
Receivable balances <sup>21</sup>	5,010	4,648 5,043
Payable balances 1)	(6,520)	(6,627) (7,129)
Provisions 0	(2,066)	(2,178) (2,313)
Group Average Net operating capital	14,068	15,261 16,999
Net operating capital of businesses acquired	(3,176)	(5,739)
Average Net operating capital	10,892	9,750 11,260

<sup>1)</sup> All line items represent the average of each of the five quarters ending before the relevant measurement date

Reconciliation of Net Income to Organic ROIC in millions of EUR unless otherwise stated

100 CT   100	2020	2021	التحاصيات المسائدات
			2022
Vet Income	1,195	3,323	(1,605)
Discontinued operations, net of income taxes	(196)		(13)
Income tax expense	212	(103)	(113)
Investments in associates, net of income taxos	9	4	2
Inancial expenses	202	188	258
Financial income	(158)	(149)	(58)
ncome from operations	1,264	553	[1,529]
Loss from operations of businesses acquired	265	124	178
Tax gains and losses	(22)	(197)	-(169)
Goodwill Impairment	144	15	1,357
Other items:	59	872	802
Respironics field-action provision		719	250 210
Respironles field-action running remediation costs	,	94	210
R&D project impairments			4
Portfalio realignment charges			109 39
impairment of assets in S&RC			39
Loss on divestment of business	P	76	
Provision for specified legal matters	38	(17)	60
Pension liability derisking	21		
ncome tax expense	(212)	103	
Tax effects of other adjustments	30	(33)	(45)
Organic return	1,528	1,437	707
Average Net operating capital	10,892	9,750	11,260
Organic ROIC (%)	14.0%	14.7%	6.3%

## 14.2 Other Key Performance Indicators

In addition to monitoring the IFRS and non-IFRS financial measures discussed under Financial performance, Philips' management also uses the following other key performance Indicators to monitor the performance of the business and to manage the business. Comparative results have been restated to reflect the treatment of the Domestic Appliances business as a discontinued operation (for more information, please refer to Discontinued operations and assets classified as held for sale).

Receivable balances consists of (Mon-)Current receivables, Other (non-)current assets, (Non-)Current derivative financial assets and income tax receivable.

<sup>&</sup>lt;sup>37</sup> Payable bilances consist of Counts psyche, Accrued liabilities, (Non-)Current contract liabilities, Other (Non-)current liabilities, (Non-)current derivative financial liabilities and (Non-)Current tax liabilities.

(Non-)Current liabilities, (Non-)Current derivative financial liabilities and (Non-)Current tax liabilities.)

Other Key Performance Indicator

	2020	2021 2022
Lives improved, in billions	1.53	1.67 1.81
Operational carbon footprint, in kilotonnes CO <sub>2</sub> equivalent	518	519 438
Circular revenues	15%	16% 18%
Waste to landfill	2.5%	0.1% 0.0%
Closing the Loop 11	N/A	34% 35%
Comparable order Intake	9%	4% (3)%

<sup>1)</sup> We expanded the definition of our Closing the Loop practices to include all professional medical equipment in 2021. Complete figures are not available for 2020.

#### Lives Improved

The purpose of Philips is to improve people's health and well-being through meaningful innovation and we aim to improve the lives of 2 billion people a year by 2025, including 300 million in underserved communities, rising to 2.5 billion and 400 million respectively by 2030. We use Lives Improved as a measurement of our societal impact. In the course of 2021 we changed the definition of 'lives improved' (effective January 2021) to align more closely with our purpose. The new definition includes only products or solutions that contribute to people's health and well-being, and no longer includes the contribution from our Green Products and Solutions that support a healthy ecosystem. Additionally, as we discontinued our Domestic Appliances business, we have removed the impact of this business from the Lives Improved results. The combined impact of these changes resulted in an overall drop of 223 million lives improved in 2021. We calculate Lives Improved as the number of individual interactions for each product sold (based on market intelligence and statistical data) and multiply by the number of those products delivered in a year (eliminating double counting for multiple different product touches per individual). See Improving people's lives for more information on Lives Improved.

#### Operational Carbon Footprint

We aim to minimize our environmental impact and we use the Operational Carbon Footprint as one of the measurements of our impact. We define Operational Carbon Footprint as the total greenhouse gas emissions caused by an organization, event, product or person; expressed in kilotonnes CO<sub>2</sub>-equivalent. We calculate our Operational Carbon Footprint on a monthly basis and include industrial sites (manufacturing and assembly sites), non-industrial sites (offices, warehouses, IT centers and R&D facilities), business travel (lease and rental cars and airplane travel) and logistics (air, sea and road transport) See Sustainable Operations for more information on our Operational Carbon Footprint.

#### Circular Revenues

As a company committed to the transition to a circular economy, we aim to decouple economic growth from the use of natural resources and ecosystems by using those resources more effectively. We define Circular Revenues as revenues generated through products and solutions that meet specific Circular Economy requirements (including performance and access-based business models, refurbished, reconditioned and remanufactured products and systems, refurbished, reconditioned and remanufactured components, upgrades or refurbishment on site or remote, and products with a recycled plastics content of >25% post-consumer recycled plastics or >30% post-industrial/postconsumer recycled plastics by total weight of eligible plastics}. We calculate Circular Revenues as annual revenues attributable to products and solutions that meet the Circular Economy requirements.

#### Waste to Landfill

At Philips, as a responsible company, we strive to reduce our environmental impact. We define Waste to Landfill as total waste that is delivered for landfill and exclude one-time-only waste and waste delivered to landfill due to regulatory requirements. We calculate Waste to Landfill in kilotonnes per year. See Sustainable Operations for more information on Waste to Landfill.

### Closing the Loop

At Philips, we are committed to offer a trade-in on all our professional medical equipment and to take care of responsible repurposing of such trade-in systems. We call this "Closing the Loop". We calculate Closing the Loop as Process Adherence (%) multiplied by Reclaim (%), Process adherence (%) is defined as the % of won Replacement Philips deals which are associated with a trade in request in our CRM system. Reclaim (%) is defined as the % of won Replacement Philips deals with a customer accepted trade in request in our CRM system and a repurposing strategy that fulfills our reclaim requirements.

Philips believes that the five other key performance indicators described above (Lives Improved, Operational Carbon Footprint, Circular Revenues, Waste to Landfill and Closing the Loop) provide important information to investors and are important to understanding the long-term performance and prospects of the business. In addition, these other key performance indicators are also used for management compensation purposes. Members of the Board of Management are eligible for grants of performance shares under the Long-Term Incentive (LTI) Plan, and the vesting of the performance shares is subject to performance over a period of 3 years and based on certain criteria, including a 10% weighting for Sustainability Objectives, which Philips defines as the five other key performance indicators described above: Lives Improved, Carbon Footprint, Circular Revenues, Waste to Landfill and Closing the Loop. Philips believes that including these other key performance indicators in our remuneration policy encourages management to act responsibly and sustainably, supporting the company's overall performance and enhancing the long-term value of the company. See Remuneration of the Board of Management in 2022 for more information on the Philips' Long-Term Incentive (LTI) Plan.

## Comparable order intake

Comparable order intake represents the period-on-period growth, expressed as a percentage, in order intake excluding the effects of currency movements and changes in consolidation. Comparable order intake is reported for equipment and software in the Diagnoses & Treatment and Connected Care businesses, and is defined as the total contractually committed value of equipment and software to be delivered within a specified timeframe, and is an approximation of expected future revenue growth in the respective businesses. Comparable order intake does not derive from the financial statements and a quantitative reconciliation is thus not provided.

Philips has simplified its order intake policy by aligning horizons for all modalities to 18 months to revenue. Order intake for software contracts corresponds to the same 18 months to revenue horizon, meaning that only the next 18 months conversion to revenue under the contract is recognized. Philips believes this policy eliminates major variances in order intake growth and better reflects expected revenue in the short term from order intake booked in the reporting period.

Philips uses comparable order intake as an indicator of business activity and performance. Comparable order intake is not an alternative to revenue and may be subject to limitations as an analytical tool due to differences in amount and timing between booking orders and revenue recognition. Due to divergence in practice, other companies may calculate this or a similar measure (such as order backlog) differently and therefore comparisons between companies may be complicated.

## 14.3 Investor information

### 14.3.1 Share information

Philips Group Share information at year-end 2022

Philip International Control of the
Share listings Euronext Amsterdam, New York Stock Exchange
Tierreda.
No. of shares Issued 889 million
No, of share's Issued and outstanding 881 million
Merket capitalization EUR 12 billion
- BILLOW PARTY OF THE PARTY OF
M2CT: HEalth Cale Edinbuseut
ICR: Madical Foulthment
51OXX Europe 600 Healthcare,
Members of indices MSCI Furnise Health Care

The following information is based on a shareholder base analysis carried out for investor relations purposes by an independent provider in December 2022.

Philips Group
Shareholders by region at year-end 1

	2022
United States	44%
United Kingdom	13%
Canada	5%
France	5%
Rest of Europe	15%
Retail and Other <sup>2)</sup>	18%

Approximate split based on shareholders identified.
 No geography identified for Retail and Other.

Philips Group
Shareholders by style at year-end 1)

Character 1 and 1	2022
	and the same of the same of
	2702
	3 70%
	i i iiiii a decili
GARP	18%
	15%
	73%
	1364
** ************************************	
Other	8%
Madaa Fund	
	2%

<sup>&</sup>lt;sup>1)</sup> Approximate split based on shareholders identified.

## 14.3.2 Financial calendar

Financia| calendar

Record date 2023 AGM	April 11, 2023
2023 AGM	May 9, 202
Quarterly reports 13	
rist quarter results 2023 Second quarter results 2023	July 24, 2023
First quarter results 2023 Second quarter results 2023 Third quarter results 2023	

 $<sup>^{33}</sup>$  Subject to updates of the financial calendar as published on the company's website

## 2023 Annual General Meeting of Shareholders

The Agenda and the explanatory notes to the Agenda for the Annual General Meeting of Shareholders on May 9, 2023, will be published on the company's website.

For the 2023 Annual General Meeting of Shareholders, a record date of April 11, 2023 will apply. Those persons who, on that date, hold shares in the company, and are registered as such in one of the registers designated by the Board of Management for the Annual General Meeting of Shareholders, will be entitled to participate in, and vote at, the meeting.

## 14.3.3 Investor contact

Shareholders and other interested parties can make inquiries about the Annual Report 2022 to:

Royal Philips Annual Report Office Philips Center P.O. Box 77900 1070 MX Amsterdam, The Netherlands E-mail: annual.report@philips.com

The Annual Report on Form 20-F is filed electronically with the US Securities and Exchange Commission.

Holders of shares listed on Euronext Amsterdam

Communications concerning share transfers, share certificates, dividends and change of address should be directed to:

ABN AMRO Bank N.V.

Department Equity Capital Markets/Corporate Broking and Issuer Services HQ7212

Gustav Mahlerlaan 10,

1082 PP Amsterdam, The Netherlands

Telephone: +31-20-628-6070

E-mail: corporate,broking@nl.abnamro.com

Holders of New York Registry shares

Communications concerning share transfers, share certificates, dividends and change of address should be directed to:

Deutsche Bank Trust Company Americas C/O AST 6201 15th Avenue Brooklyn, NY 11219 Telephone (toll-free US): +1-866-706-8374 Telephone (outside of US): +1-718-921-8137 Website: www.astfinancial.com E-mail: db@astfinancial.com

### International direct investment program

Royal Philips offers a Dividend Reinvestment and Direct Stock Purchase Plan designed for the US market. This program provides existing shareholders and interested Investors with an economical and convenient way to purchase and sell Philips New York Registry shares (listed at the New York Stock Exchange) and to reinvest cash dividends. Deutsche Bank (the registrar of Philips NY Registry shares) has been authorized to implement and administer both plans for registered shareholders of and new investors in Philips NY Registry shares. Philips does not administer or sponsor the Program and assumes no obligation or liability for the operation of the plan. For further information on this program and for enrollment forms, contact:

Deutsche Bank Global Direct Investor Services
Telephone (toll-free US): +1-866-706-8374
Telephone (outside of US): +1-718-921-8137
Monday through Friday 8:00 AM EST through 8:00 PM EST
Website www.astfinancial.com
E-mail: db@astfinancial.com

or write to:

Deutsche Bank Trust Company Americas IC/O AST 6201 15th Avenue Brooklyn, NY 11219

Analysts' coverage

Royal Philips is covered by approximately 20 analysts. For a list of our current analysts, please refer to: www.philips.com/a-w/about/investor/stock-info/analyst-coverage.html

How to reach us

Investor Relations contact Royal Philips Philips Center P.O. Box 77900 1070 MX Amsterdam, The Netherlands Telephone: +31-20-59 77222 Website: www.philips.com/investor E-mail: investorrelations@philips.com

Leandro Mazzoni Head of Investor Relations Telephone: +31-20-59 77222

Derya Guzel Investor Relations Director Telephone: +31-20-59 77222

Dorin Danu Investor Relations Director Telephone: +31-20-59 77222

Global Sustainability contact
Royal Philips
High Tech Campus 51, 1st floor
5656 AG Eindhoven, The Netherlands
Telephone: +31-40-27 83651
Website: www.philips.com/sustainability
E-mail: philips.sustainability@philips.com

Global Press Office contact
Royal Phillips
Phillips Center
Amstelplein 2
1096 BC Amsterdam, The Netherlands
E-mail: group.communications@phillips.com
For media contacts please refer to:
https://www.philips.com/a-w/about/news/contacts.html

Registered address

High Tech Campus 52, 5656 AG Eindhoven, The Netherlands

## 14.3.4 New York Registry Shares

Fees and Charges Payable by a Holder of New York Registry Shares

Deutsche Bank Trust Company Americas ("Deutsche Bank"), as the US registrar, transfer, dividend disbursement and shareholder servicing agent ("Agent") under Philips' New York Registry Share program (the "Program"), collects fees for the issuance, cancellation and/or transfer of New York Registry Shares directly from investors depositing ordinary shares or surrendering New York Registry Shares for the purpose of withdrawal or from intermediaries acting for them. The Agent collects fees for making distributions to investors by deducting those fees from the amounts distributed or by selling a portion of the distributable property to pay the fees.

The Agent may charge shareholders a fee of up to USD 5.00 per 100 shares for the exchange of New York Registry shares for shares and vice versa, for certain free distributions of shares and for shares issued upon exercise of rights, as well as for certain taxes, fees and expenses incurred in connection with issuances and cancellations. The Agent is also permitted to charge a distribution fee of USD 0.05 per share to holders of New York Registry Shares in connection with a corporate action or event unless certain fees are otherwise charged to Phillips.

### Fees and Payments made by the Agent to Philips

The Agent has agreed to reimburse certain expenses of Phillips related to the Program and Incurred by Phillips in connection with the Program. The Agent has also agreed to waive certain fees for standard costs associated with the administration of the program.

The Agent has reimbursed EUR 651,311 directly to Philips in the year ended December 31, 2022. The Agent paid a total amount of EUR 213,651 directly to third parties in the year ended December 31, 2022.

#### Category of Expense paid directly to third parties in EUR

THE PARTY OF THE P
amount in the year ended December 31, 2022
Reimbursement of Proxy Proress Expenses 128,989
Reimbursement of Scrip Dividend Evnenses
The state of the s
NYSE Listing Fee
Expense paid directly to third parties 213,651

Under certain circumstances, including removal of the Agent or termination of the Program by Phillips, Phillips is required to repay the Agent certain amounts reimbursed and/or expenses paid to or on behalf of Phillips.

## 14.4 Definitions and abbreviations

### Brominated flame retardants (BFR)

Brominated flame retardants are a group of chemicals that have an inhibitory effect on the ignition of combustible organic materials. Of the commercialized chemical flame retardants, the brominated variety are most widely used.

#### CO,-equivalen

CO<sub>2</sub>-equivalent or carbon dioxide equivalent is a quantity that describes, for a given mixture and amount of greenhouse gas, the amount of CO<sub>2</sub> that would have the same global warming potential (GWP), when measured over a specified timescale (generally 100 years).

#### Circular economy

A circular economy aims to decouple economic growth from the use of natural resources and ecosystems by using those resources more effectively. By definition it is a driver for innovation in the areas of material, component and product reuse, as well as new business models such as solutions and services. In a Circular Economy, the more effective use of materials makes it possible to create more value, both by cost savings and by developing new markets or growing existing ones.

### Circular Material Management

Circular Material Management has replaced the recycling percentage at Philips, as we endeavor to reduce total material use. The Circular Material Management percentage includes circular measures such as waste prevented, reuse and other recovery, but excludes waste delivered to landfill and incineration (with and without energy recovery) due to regulatory requirements.

## Circular Revenues

Circular Revenues are defined by revenues generated through products and solutions that meet specific Circular Economy requirements. These include performance and access-based business models, refurbished, reconditioned and remanufactured products and systems, refurbished, reconditioned and remanufactured components, upgrades or refurbishment on site or remote, and products with a recycled plastics content of >25% post-consumer recycled plastics or >30% post-industrial/post-consumer recycled plastics by total weight of eligible plastics.

## Dividend yield

The dividend yield is the annual dividend payment divided by Philips' market capitalization. All references to dividend yield are as of December 31 of the previous year.

## EcoHeroes

Philips' 'EcoHeroes' concept aims to drive innovation beyond our EcoDesign requirements, delivering solutions that are demonstrably setting the pace in terms of environmental impact. EcoHeroes outperform the relevant benchmark in at least one of the focal areas; any comparative sustainability claim is underpinned by a quantitative analysis. Our target is to have 25% of total hardware revenue coming from EcoHeroes by 2025.

## Employee Engagement Index (EEI)

The Employee Engagement Index (EEI) is the single measure of the overall level of employee engagement at Philips. It is a combination of perceptions and attitudes related to employee satisfaction, commitment and advocacy.

## Energy-using Products (EuP)

An energy-using product is a product that uses, generates, transfers or measures energy (electricity, gas, fossil fuel). Examples include boilers, computers, televisions, transformers, industrial fans and industrial furnaces.

## Full-time equivalent employee (FTE)

Full-time equivalent is a way to measure a worker's involvement in a project. An FTE of 1.0 means that the person is equivalent to a full-time worker, while an FTE of 0.5 signals that the worker works half-time.

## Global Reporting Initiative (GRI)

The Global Reporting Initiative (GRI) is a network-based organization that pioneered the world's most widely used sustainability reporting framework. GRI is committed to the framework's continuous improvement and application worldwide. GRI's core goals include the mainstreaming of disclosure on environmental, social and governance performance.

## Green/EcoDesigned Innovation

Green/EcoDesigned Innovation comprises all R&D activities directly contributing to the intended development of Green/EcoDesigned Products or Green/EcoDesigned Technologies. Innovation projects are characterized as Green/EcoDesigned based on the innovation brief; this designation is not revised during the project lifetime.

## Green/EcoDesigned Products

Green/EcoDesigned Products offer a significant environmental improvement in one or more Green Focal Areas: Energy efficiency, Packaging, Hazardous substances, Weight, Circularity, and Lifetime reliability. The life cycle approach is used to determine a product's overall environmental improvement. It calculates the environmental impact of a product over its total life cycle (raw materials, manufacturing, product use and disposal). Green/EcoDesigned Products need to prove leadership in at least one Green Focal Area compared to industry standards, which is defined by a segment-specific peer group. This is done either by outperforming reference products (which can be a competitor or predecessor product in the particular product family) by at least 10%, by outperforming product-specific eco-requirements or by being awarded with a recognized eco-performance label. Because of different product portfolios, businesses have specified additional criteria for Green/EcoDesigned Products, including product specific minimum requirements where relevant.

### Green/EcoDesigned Revenues

Green/EcoDesigned Revenues are generated through products and solutions which offer a significant environmental improvement in one or more of the Green Focal Areas: Energy efficiency, Packaging, Hazardous substances, Weight, Circularity, and Lifetime reliability. Green/EcoDesigned Revenues are determined by classifying the environmental impact of the product or solution over its total life cycle. Philips uses Green/EcoDesigned Revenues as a measure of social and economic performance in addition to its environmental results. The use of this measure may be subject to limitations as it does not have a standardized meaning and similar measures could be determined differently by other companies. A product or solution that has been determined to contribute to Green/EcoDesigned Revenues will continue to do so until it is decommissioned.

#### Growth geographies

Growth geographies are the developing geographies comprising of Asia Pacific (excluding Japan, South Korea, Australia and New Zealand), Latin America, Central & Eastern Europe, Middle East & Turkey (excluding Israel) and Africa.

#### Hazardous substances

Hazardous substances are generally defined as substances posing imminent and substantial danger to public health and welfare or the environment.

#### Income from operations (EBIT)

Income from operations as reported on the IFRS consolidated statement of income. The term EBIT (earnings before interest and tax) has the same meaning as income from operations.

#### Income from continuing operations

Income from continuing operations as reported on the IFRS consolidated statement of income, which is net income from continuing operations, or net income excluding discontinued operations.

#### Large medical equipment

MRI systems, CT scanners, NM systems, 0XR equipment, and IGT Fixed systems. This includes all Main Article Groups (MAGs) in the portfolio of these business units, except for the MAGs that represent non-life-extending upgrades: 'T82', 'Q72', 'I66', 'X19', 'Q71', 'W62', 'P10', 'S08', 'S14', 'Q74', 'S47', 'S33', 'Z44', 'S66', 'Q76', 'B19'.

#### Lear

The basic insight of Lean thinking is that if every person is trained to identify wasted time and effort in their own job and to better work together to improve processes by eliminating such waste, the resulting enterprise will deliver more value at less expense.

#### Lives improved by Philip

To calculate how many lives we are improving, market intelligence and statistical data on the number of people touched by the products contributing to the social or ecological dimension over the lifetime of a product are multiplied by the number of those products delivered in a year. After elimination of double counts – multiple different product touches per individual are only counted once – the number of lives improved by our innovative solutions is calculated.

#### Long-term strategic partnership

Multi-year contractual agreement that represents a partnership to enable long-term collaboration.

#### Market/Market Group

A Market consists of one or more countries operating as a single organization under a Market Leader. Our 17 Market organizations are organized in three market groups; North America, Greater China and International Markets.

### Mature geographies

Mature geographies are the highly developed markets comprising of Western Europe, North America, Japan, South Korea, Israel, Australia and New Zealand.

## Net Promoter Score

Net Promoter Score\*, or NPS\*, measures customer experience and predicts business growth. NPS is calculated by taking the answer to a key question on a 0-10 scale: How likely is it that you would recommend [brand] to a friend or colleague?

Respondents are grouped as follows:

- Promoters (score 9-10) are loyal enthusiasts who will keep buying and refer others, fueling growth.
- Passives (score 7-8) are satisfied but unenthusiastic customers who are vulnerable to competitive offerings.
- Detractors (score 0-6) are unhappy customers who can damage the brand and impede growth through negative word-of-mouth.

Subtracting the percentage of Detractors from the percentage of Promoters yields the Net Promoter Score, which can range from a low of -100 (if every customer is a Detractor) to a high of 100 (if every customer is a Promoter).

## Operational carbon footprint

A carbon footprint is the total set of greenhouse gas emissions caused by an organization, event, product or person; usually expressed in kilotonnes CO<sub>2</sub>-equivalent. Philips' operational carbon footprint is calculated on a monthly basis and includes industrial sites (manufacturing and assembly sites), non-industrial sites (offices, warehouses, IT centers and R&D facilities), business travel (lease and rental cars and airplane travel) and logistics (air, sea and road transport).

## Philips Lighting/Signify

References to 'Signify' in this Annual Report relate to Philips' former Lighting segment (prior to deconsolidation as from the end of November 2017 and when reported as discontinued operations), Philips Lighting N.V. (before or after such deconsolidation) or Signify N.V. (after its renaming in May 2018), as the context requires.

## Polyvinyl chloride (PVC)

Polyvinyl chloride, better known as PVC or vinyl, is an inexpensive plastic so versatile it has become completely pervasive in modern society.

## Quadruple Aim

At Philips, we make value-based care principles actionable by addressing the Quadruple Aim – better health outcomes, improved patient experience, improved staff experience, and lower cost of care.

## REACH

Registration, Evaluation, Authorization and Restriction of Chemicals (REACH) is a European Union regulation that addresses the production and use of chemical substances, and their potential impact on both human health and the environment.

## Responsible Business Alliance (RBA)

The Responsible Business Alliance (formerly known as The Electronic Industry Citizenship Coalition (EICC)) was established in 2004 to promote a common code of conduct for the electronics and information and communications technology (ICT) industry. EICC now includes more than 100 global companies and their suppliers.

## Restriction on Hazardous Substances (RoHS)

The RoHS Directive prohibits all new electrical and electronic equipment placed on the market in the European Economic Area from containing lead, mercury, cadmium, hexavalent chromium, poly-brominated biphenyls (PBB) or polybrominated diphenyl ethers (PBDE), except in certain specific applications, in concentrations greater than the values decided by the European Commission. These values have been established as 0.01% by weight per homogeneous material for cadmium and 0.1% for the other five

#### substances

#### Solution

A combination of Philips (and 3rd-party) systems, devices, software, consumables and services, configured and delivered in a way to solve customer (segment)-specific needs and challenges.

#### Sustainable Development Goals

The Sustainable Development Goals (SDGs) are a collection of 17 global goals set by the United Nations. The broad goals are interrelated though each has its own targets. The SDGs cover a broad range of social and economic development issues. These include poverty, hunger, health, education, climate change, water, sanitation, energy, environment and social justice.

#### Sustainable Innovation

Sustainable Innovation is the Research & Development spend related to the development of new generations of products and solutions that address the United Nations Sustainable Development Goals 3 (Ensure healthy lives and promote well-being for all at all ages) or 12 (Ensure sustainable consumption and production patterns). This includes all Diagnosis & Treatment and Connected Care innovation spend. In addition, innovation spend that contributes to Green Products and healthy living at Personal Health is included. Finally, innovation spend at Other that addresses the SDGs 3 and 1 is included.

#### vor

Volatile organic compounds (VOCs) are organic chemicals that have a high vapor pressure at ordinary room temperature. Their high vapor pressure results from a low boiling point, which causes large numbers of molecules to evaporate or sublimate from the liquid or solid form of the compound and enter the surrounding air, a trait known as volatility.

#### Voluntary turnover

Voluntary turnover covers all employees who resigned of their own volition.

#### Waste Electrical and Electronic Equipment (WEEE)

The Waste Electrical and Electronic Equipment Directive (WEEE Directive) is the European Community directive on waste electrical and electronic equipment setting collection, recycling and recovery targets for all types of electrical goods. The directive imposes the responsibility for the disposal of waste electrical and electronic equipment on the manufacturers of such equipment.

#### Weighted Average Statutory Tax Rate (WASTR)

The reconciliation of the effective tax rate is based on the applicable statutory tax rate, which is a weighted average of all applicable jurisdictions. This weighted average statutory tax rate (WASTR) is the aggregation of the result before tax multiplied by the applicable statutory tax rate without adjustment for losses, divided by the group result before tax.

# 15 Exhibits

## Index of exhibits

Exhibit 1	English translation of the Articles of Association of the company (incorporated by reference to Exhibit 1 to the Annual Report on Form 20-F (File No. 001-05146-01) filed with the Securities and Exchange Commission on February 27, 2019)
Exhibit 2	Description of securities registered under Section 12 of the Exchange Act (Incorporated by reference to Exhibit 2 to the Annual Report on Form 20-F (File No. 001-05146-01) filed with the Securities and Exchange Commission on February 25, 2020)
	The total amount of long-term debt securities of the company and its subsidiaries authorized under any instrument does not exceed 10% of the total assets of Philips and its subsidiaries on a consolidated basis.
	Philips agrees to furnish copies of any or all such instruments to the Securities and Exchange Commission upon request.
Exhibit 4	Material Contracts.
Exhibit 4 (a)	meterial Unitralia.  Services contract between the company and RWO, Jakob
EXHIBIT 4 (a)	Services contract, per ween the company and n.vy.c., Jacob
Exhibit 4 (b)	Services contract between the company and A. Bhaltacharya (Incorporated by reference to Exhibit 4 (b) to the Annual Report on Form 2D-F (File No. 001-05146-01) filed with the Securities and Exchange Commission on February 25, 2020)
Exhibit 4 (c)	Services contract between the company and M.J. van Glinicken
	(Incorporated by reference to Exhibit 4 (c) to the Annual Report on Form 20-F (File No. 001-05146-01) filed with the Securities and Exchange Commission on February 22, 2022)
Exhibit 4 (d)	Global Philips Performance Share Plan applicable to the Board of Management of Koninklijke Philips N.V. (Incorporated by reference to Exhibit 4(4) to the Annual Report on Form 20+ [File No. 001-05146-01] filed with the Securities and Exchange Commission on February 23, 2021)
Exhibit 4 (e)	Services contract between the company and F.A. van Houten (incorporated by reference to Exhibit 4 (a) to the Annual Report on Form 20-F (File No. 001-05146-01) filed with the Securities and Exchange Commission on February 25, 2020)
Exhibit 8	List of Subsidiaries,
Exhibit 12 (a)	Certification of R.W.O. Jakobs filed pursuant to 17 CFR 240, 13a-14(a).
Exhibit 12 (b)	Certification of A. Bhattacharys filed pursuant to 17 CFR 240. 13a-14(a).
Exhibit 13 (a)	Certification of R.W.O. Jakobs furnished pursuant to 17 CFR 240, 13a-14[b].
Exhibit 13 (b)	Certification of A. Bhattacharya furnished pursuant to 17 CFR 240. 13a-14[b].
Exhibit 15 (a)	EY Consent of independent registered public accounting firm.
101.INS	XBRL Instance Document - the instance document does not appear in the interactive Data File because its XBRL tags are embedded within the inline XBRL document.
101,SCH	XBRL Taxonomy Extension Schema Document.
101.CAL	XBRL Taxonomy Extension Calculation Linkbase Document.
101.DEF	XBRI, Taxonomy Extension Definition Linkbase Document.
101.LAB	XBRI. Taxonomy Extension Label Linkbase Document.
101.PRE	XBRI Taxonomy Extension Presentation Linkbass Document
Signature	
Report on it	hereby certifies that it meets all of the requirements for filing on Form 20-F and that it has duly caused and authorized the undersigned to sign this Annual ehalf.
KONINKLIJKE P	S N.M.
/s/ R.W.O. Jakol	/s/ A. Bhattacharya
R.W.O. Jakobs (Chief Executive	A. Bhaittacharya forcer, Chairman of the Board of Management and the Executive Committee) (Chief Financial Officer, Member of the Board of Management and the Executive Committee)
Date: February	2023

## Exhibit 8

## List of subsidiaries

The following is a list of the company's subsidiaries (except for certain subsidiaries that, in the aggregate, would not be a "significant subsidiary" as defined in rule 1-02 (w) of Regulations S-X as of 31 December 2022). Unless otherwise stated, the company holds directly or indirectly 100% of the subsidiaries listed below, as of December 31, 2022.

hillps company		Country
Philips Argentina Sociedad Anónima		Argontin
ustralian Pharmacy Sleep Services Pty. Ltd apsuleTech Australia Pty Ltd	on the control of the	Australi
scus Dental Australia Pty. Limited	yrannannannannannannannannannannannannann	Australi
illips Electronics Australia Limited	The state of the s	Australi
illips Saeco Australia Pty. Limited DT Pty Ltd.		Australi
NC Australia PTY LTD	A STATE OF THE STA	Australi Australi
illips Austria GmbH	te market visit a substitution of mathematical and the state of the st	Austri
ectranetics Austria GmbH		Austri
llips Electronics Bangladesh Private Limited		Banglades
reign consulting-trade unitary enterprise "Philip oTelemetry Belgium BV	-Belorussia" of company Philips' Radio 6.V.	Belaru Delgiun
illips Belgium Commercial NV		Belgiun
lcano Europe		Belgiun
llips Clinical Informatics - Sistemas de Informaçã	o Ltda.	Braz
llips do Brasil Ltda.		Braz
ilips Medical Systems Ltda. Ilips Bulgaria EOOD		Braz Bulgari
In-American Holdings Corporation		Canac
lips Electronics Ltd		Canac
lips Innovative Imaging Technologies Ltd.		Canac
lips Overseas Holdings Corporation		Сапас
llips Trans-America Holdings Corporation nobiliaria Philips Chilena Limitada		Canad
lips Chilena S.A.		СН
lips (China) Investment Company, Ltd.	Approximation of the contract	Chir
lips Domestic Appliances and Personal Care Cor		Chi
lips Electronics Trading & Services (Shanghai) Co	v Ltd	Chli
lips Enterprise Service (Suzhou) Co., Ltd. lips Goldway (Shenzhen) Industrial Inc.		Chi Chi
lips Goldway (Shenzhen) industrial Inc. Ilips Health Technology (China) Co., Ltd.		Chi
lips Healthcare (Suzhou) Co., Ltd.	TO COMMENT OF THE PROPERTY OF	Chi
lips Ultrasound (Shanghal) Co., Ltd.		Chi
pironics Medical Products (Shenzhen) Ltd.	, and a state of the state of t	Chi
lips Colombiana S.A.S., lips de Costa Rica S.R.L.		Colomb Costa Ri
lips d.o.o.		Croa
lips Ceská republika s.r.o.	Con	ech Repub
geist Health SE	Can Can	ech Reput
to Medical A/S	A 2 1 2 1 1 1 1 1 1 1 1 1 1 1 1 1 1 1 1	Denma
Telemetry Technology ApS lips Danmark A/S		Denma
ctranetics Denmark ApS		Denma
lips Dominicana S.R.L.	Domfaic	can Repub
lips Egypt (Limited Liability Company)		Egy
lips Egypt Investment Company		Egy
ilips Oy		Finia
osuleTech SAS rdiologs Technologies SAS		Fran Fran
ergences Medicales et Technologies (70%)		Fran
lips France Commercial SAS		Fran
lips Santé@Domicile		Fran
ectranetics France SARL care GmbH		Fran
lips GmbH		Germa
lips Medical Systems DMC GmbH		Germa
ips Medizin Systeme Böblingen GmbH		Germa
ips Medizin Systeme Hofheim-Wallau GmbH		Germa
lips SC Unterstützungskasse GmbH Deutschland GmbH & Co, KG		Germa
Verwaltungsgesellschaft mbH		Germa
pironics Deutschland GmbH & Co., KG		Germ
pironics Deutschland Verwaltungsgeseilschaft r	No.	Germ
ATEC Imaging Systems GmbH		Germ
ips Ghana Ltd Ins Hellas Single Momber Commercial and Indu	strial Societe Anonyme of Electrotechnical Products and Medical Systems	Gh:
ips Heiras Single (viember Contraction and Indu ips Electronics Hong Kong Limited	личновический под стором на при	Gre Hong Ki
pironics (HK) Ltd.		Hong K
ps Magyarország Kereskedelmi Kft.		Hung
ips Global Business Services LLP		, In
ips India Limited (95.13%) ips VitalHealth Software India Private Limited		In
ps Vitalificalth Software India Private Limited Philips Industries Batam	The first over the first of the state of the	II Hobert
Philips Indonesia Commercial		Indon
estine Ireland Ltd.		irel
ps Accounting Services Limited	The second secon	irel
ps Electronics   reland Limited	TARREST AND TO AN ARCHITECTURE OF THE CONTROL OF TH	irei
ps Radio Communication Systems Ireland Limi pironics (Ireland) Limited	ER	irel 
o IPR Limited		Irel
o Strategic Services Limited		irei
on 6203 Limited		hel
ney Ireland Ltd.	The second of th	Ire
stern Biomedical Technologies Limited	aktorianianianianianianianianianianianianiani	lrel
Research Ltd. Watch Technologies, Ltd.	*** *** **** **************************	l5
Watch Technologies, Ltd. ips Electronics (Israel) Ltd.	The second secon	IS
ips Medical Systems Technologies Ltd.		15
c-Rx Ltd.		ls
cano Israel Holdings Ltd.		. 6
lips Innovations S.p.A.	The second of th	i
lips Societa per Azlani	and a second control of the control	il lai
		Jaj
Telemetry Research Japan G.K. lips Japan, Ltd.		Jaj

hilips East Africa Limited hilips Fast Africa Limited hilips Balits SIA	Kenya Kerea, Republic of Latyla
lips Lighting Maseru Pty. Ltd.	Lesotho
lips Luxembourg S.A. Watch MK DOGEL	Luxembourg
lips Malaysia Sdr., Bhd.	Malaysia
ips México Commercial, S.A. de C.Y.	Mexico
lips North Africa SARL	Marocca Myanmar
go myaninar Contrainty uniness of obsard Europe B.V.	Notherlands
us Dental Europe B.V.	Natherlands
Medico B.V.	Netherlands
care Holding B.V.	Netherlands Netherlands
care international B.V. Levu Import Export B.V.	Netherlands
taaldraadhampenfabriek "Volk" B.V.	Netherlands
lps Canade Holding B.V.	Netherlands
ips Capital NV.	Netherlands
ips Components B.V.  tips Consumer Lifestyle B.V.	Netherlands Netherlands
ips Consumer Lifestyle International B.V.	Nethorlands
ps QAP Zhuhal Holding B.V.	Netherlands
ps Electronics China 6.M.	Netherlands
ps Electronics Middle East & Africa B.V. ps Electronics Nederland B.V.	Netherlands Netherlands
ps Electronics Technology Shanghai Holding B.V.	Notherlands
ps Export B.V.	Metherlands
ps (maging Systems Chine Holding B.V.	Netherlands
os International B.V. os IP Venturos B.V.	Netherlands Matherlands
ps IP Yentures 8.V. ps Medical Systems International B.V.	Notherlands Motherlands
is interuied system in the fraction of W.  Special Control of Special	Netherlands
ps Nederland B.V.	Netherlands
ps Oral Healthcare B.V.	Netherlands
ps Participations B.V.	Notherlands Notherlands
ps Patient Monitoring Systems China Holding B.V. ps 'Radio B.V.	Netherlands
ps Real Estate Investment Management 8.W.	Netherlands
ps USA Export Holding 8.V.	Net herlands
ps Venture Capital Fund B.V.	Netherlands
ps Warehouse & Services B.V. Nanoimprint B.V.	Net herlands Net herlands
rearrongmin 5.v. tranelis il B.V.	Netherlands
ctranetics international 8.V.	Netherlands
der Heem B.V.	Netherlands
Health Software B.V.	Netherlands
ilHealth Software Holding B.V. Ips New Zealand Commercial Limited	Netherlands New Zealand
lijs Norge AS	Norway
lips Carlibbean Panamá, Inc.	Panama
lips SEM S.A.	Panama
ips del Paraguay S.A.	
	Paraguay
lips Peruano S.A.	Peru
ps Philippiaes, inc.	
ingeneration of the contract o	Peru Philippines
ips Philippines, Inc. Ips Polska Sp. z.o.o. plrantk sp. z.o.o. Ips Portuguesa, S.A.	Peris Philippines Poland Poland Pottugal
ps Philippines, Inc. ps Folska Sp. z.o.o. ptrantk sp. z.o.o. ps Portuguesa, S.A.	Peria Philippines Poland Poland
ps Philippines, inc. ps Polska Sp.2.o.o. strontk Sp. z o.o. ps Polska Sp. z o.o. ps Portuguesa, S.A. ps Medical Systems Puerto Rico, inc. ps Romania S.R.L.	Perii Philippines Poland Poland Petitugal Puerto Rico Romania
ps Philippines, inc. ps Polska Sp. 2.o.o. sprontka p. 2.o.o. ps Portuguesa, S.A. ps Medical Systems Puerto Rico, inc. ps Medical Systems Puerto Rico, inc. ps Romania S.R.L. ted Liability Company "PilLLPS"	Peru Philippines Poland Poland Potugal Pretro Rico Romania Russia
ps Philippines, Inc. ps Polska Sp.2.o.o. piromix sp. z o.o.	Perii Philippines Poland Poland Petitugal Puerto Rico Romania
ps Politippines, inc. ps Politip Sp. 2.0.0. ps Politip Sp. 2.0.0. ps Politip Sp. 2.0.0. ps Politip Sp. 2.0.0. ps Medical Systems Puerto Rico, Inc. ps Romania S.R.L ted Liability Company "PillLiPS" Phillips Imnovation Labs RUS ps Healthcare Saudi Arabia Limited (50%) ps doo Beograd	Peu Philippines Poland Poland Potugal Puerto Rico Romania Russia Russia Saudi Arabia Scriba
ps Philippines, Inc. ps Polsks Sp.z.o.o. ps Polsks Sp.z.o.o. promik Sp.z.o.o. ps Polsks Sp.z.o.o. ps Medical Systems Puerto Rico, Inc. ps Romania S.R.L. ted Liability Company "Pillurs" Philips Innovation Labs RUS ps Healthrare Sausil Arabia Limited (\$0%) ps Goo Beograd sulferech Asia Pacific Pto. Ltd.	Peru Philippines Poland Poland Poland Poland Poland Poland Poland Romania Russia Russia Saudi Arabia Scribia Scribia Singapore
ps Philippines, Inc. ps Polisk Sp. z.o.o.   Ironik Sp. z.o.o.o.   Ironik Sp. z.o.o.o.o.o.o.o.o.o.o.o.o.o.o.o.o.o.o.	Peu Philippines Poland Poland Poland Pestugal Puerto kito Romania Russia Russia Saudi Arabia Scriba Singapore Singapore
ss Philippines, Inc. ps Polsk Sp. z.o.o. from k.sp. z.o.o. ps Polsk Sp. z.o.o. ps Medical Systems Puerto Rico, Inc. ps Med	Peru Philippines Poland Poland Poland Poland Poland Poland Poland Romania Russia Russia Saudi Arabia Scribia Scribia Singapore
ss Polispines, Inc. ss Polisk Sp. 2.0.0. Iromk Sp. 2.0.0. Sp Polisk Sp Polisk Sp. 2.0.0. Sp Polisk Sp Po	Peru Philippines Poland Poland Poland Pettugal Puerto Rico Romania Russia Russia Savuli Arabia Scribia Singapore Singapore Sibuenia
ss Polisk Sp. z.o.o.  ss Polisk Sp. z.o.o.  ss Polisk Sp. z.o.o.  ss Polisk Sp. z.o.o.  ss Addical Systems Puerto Rico, Inc. ss Romania S.R.L. ss Healthcare Saudi Arabia Limited (\$0%) ss Healthcare Saudi Arabia Limited (\$0%) ss doe Beograd  ubstech Asia Pecific Pto. Ltd. ss Electronics Singapore Pte Ltd PS SLOVENIAN trgovina, d.o.o. ss Africa (Proprietary) Limited ss South Africa Commercial (Proprietary) Ltd. (\$996) no Therapeutics South Africa Pty Ltd	Peru Philippines Poland Poland Poland Postugal Puerto kiko Romania Russia Russia Saudi Arabia Scriba Singapore Singapore Siovenia South Africa South Africa
ss Polisk Sp. z.o. o.  from k. sp. z.o. o.  sp Polisk Sp. z.o. o.  s	Peru Philippines Poland Poland Poland Pettugal Puerto Rico Romania Russia Saudi Arabia Scribia Singapore Singapore South Africa South Africa South Africa South Africa South Africa
is Philippines, Inc. is Polisk Sp. 2.0.0. is Polisk Sp. 2.0.0. is Polisk Sp. 2.0.0. is Fortuguess, S.A. is Medical Systems Puerto Rico, Inc. is Romanda S.R. I. is Healthcare Saudi Arabia Limited (50%) is Healthcare Saudi Arabia Limited (50%) is Adaption of Laboratory (50%) is Alaboratory (50%) is Alaboratory (50%) is Alaboratory (50%) is South Africa Commercial (70pprietary) Ltd. (89%) ino Therapeutics South Africa Pty Ltd is Ebelica, S.A.U. is E	Peru Philippines Poland Poland Poland Postugal Puerto kiko Romania Russia Russia Saudi Arabia Scriba Singapore Singapore Siovenia South Africa South Africa
is Polisk Sp. 2.0.0.  is Forlisk Sp. 2.0.0.	Peru Philippines Philippines Poland Poland Poland Poland Poland Revisible Remails Russia Russia Sauli Arabia Scribia Scribia Singapore Singapore Singapore South Africa South Africa South Africa South Africa Spain Spain
ss Philippines, Inc. ss Poilsk Sp. 2.0.0. formNs Sp. 2.0.0. formNs Sp. 2.0.0. ss Poilsk Sp. 2.0.0. ps Medical Systems Puerto Rico, Inc. ps Medical Systems Puerto Rico, Inc. ps Medical Systems Puerto Rico, Inc. ps Romania S.R.L. each Liability Company "PHILIPS" hillips Innovation Labs RUS ps Healthcare Saudi Arabia Limited (\$00%) ps doe Beograd ubleTech Asla Pecific Pto. Ltd. ps Electronics Singapore Pte Ltd ps SLOVENIM trgovina, d.o.o. ps Africa (Proprietary) Limited ps South Africa Commercial (Proprietary) ttd. (\$9%) into Therapeutics South Africa Pty Ltd ps Lanka Solutions (Private) Limited ps Lanka Solutions (Private) Limited ps Lanka Solutions (Private) Limited	Peru Philippines Poland Poland Poland Poland Poland Poland Poland Russia Russia Russia Saudi Arabia Scribia Singapore Sibeenia South Africa South Af
is Philippines, Inc. is Folisk Sp. 2.0.0. is Fortuguess, S.A. is Medical Systoms Puerto Rico, Inc. is Romania S.R.L. is	Peru Philippines Poland Poland Poland Poland Poland Poland Rousel
ss Polisk Sp. 2.0.0.  ss Polisk Sp. 2.0.0.  ss Polisk Sp. 2.0.0.  ss Polisk Sp. 2.0.0.  ss Medical Systems Puerto Rico, Inc.  ss Homania S.R.L.  ss Homania S.R.L.  ss Homania S.R.L.  ss Healthcare South Arise (S0%)  ss Goo Beograd  ulerech Asia Pacific Pto. Ltd.  ss Heattronics Singapore Pte Ltd  pts SLOVENIM trgovina, dio.o.  sa Arica (Proprietary) Limited  ss South Africa Commercial (Proprietary) Ltd. (89%)  no Therapeutics South Africa Pty Ltd  st Licking, S.A.U.  ss Larka Solutions (Private) Limited  ss Adde Addebolag  AG  AG  AG  Atch of Miles (South Africa Pty Ltd)  ss AG	Peru Philippines Poland Poland Poland Postugal Puerto kito Russia Russia Russia Saudi Arabia South Arabia South Arica South Africa
ss Polisk Sp. z.o.o.  ss Polisk Polisk Sp. z.o.o.  ss Polisk Polisk Polisk Sp. z.o.o.  ss Africa (Proprietary) Limited  ss Sp. z.o.o.o.  ss Sp. z.o.o.o.o.o.  ss Africa (Proprietary) Limited  ss Sp. z.o.o.o.o.o.  ss Sp. z.o.o.o.o.o.o.o.o.o.o.o.o.o.o.o.o.o.o.	Penn Philippines Philippines Poland Poland Poland Poland Poland Ressla Ressla Ressla Saudi Arabia Scribia Singapore Singapore Singapore South Africa
se Philippines, Inc. se Poilsk Sp. 2.0.0. se Poilsk Sp. 2.0.0. se Poilsk Sp. 2.0.0. se Medical Systems Puerto Rico, Inc. se Healthcare Saudi Arabia Limited (50%) se Jackine (70°) (70°) (70°) (70°) (70°) (70°) (70°) (70°) (70°) (70°) (70°) (70°) (70°) (70°) (70°) (70°) (70°) (70°) (70°) (70°) (70°) (70°) (70°) (70°) (70°) (70°) (70°) (70°) (70°) (70°) (70°) (70°) (70°) (70°) (70°) (70°) (70°) (70°) (70°) (70°) (70°) (70°) (70°) (70°) (70°) (70°) (70°) (70°) (70°) (70°) (70°) (70°) (70°) (70°) (70°) (70°) (70°) (70°) (70°) (70°) (70°) (70°) (70°) (70°) (70°) (70°) (70°) (70°) (70°) (70°) (70°) (70°) (70°) (70°) (70°) (70°) (70°) (70°) (70°) (70°) (70°) (70°) (70°) (70°) (70°) (70°) (70°) (70°) (70°) (70°) (70°) (70°) (70°) (70°) (70°) (70°) (70°) (70°) (70°) (70°) (70°) (70°) (70°) (70°) (70°) (70°) (70°) (70°) (70°) (70°) (70°) (70°) (70°) (70°) (70°) (70°) (70°) (70°) (70°) (70°) (70°) (70°) (70°) (70°) (70°) (70°) (70°) (70°) (70°) (70°) (70°) (70°) (70°) (70°) (70°) (70°) (70°) (70°) (70°) (70°) (70°) (70°) (70°) (70°) (70°) (70°) (70°) (70°) (70°) (70°) (70°) (70°) (70°) (70°) (70°) (70°) (70°) (70°) (70°) (70°) (70°) (70°) (70°) (70°) (70°) (70°) (70°) (70°) (70°) (70°) (70°) (70°) (70°) (70°) (70°) (70°) (70°) (70°) (70°) (70°) (70°) (70°) (70°) (70°) (70°) (70°) (70°) (70°) (70°) (70°) (70°) (70°) (70°) (70°) (70°) (70°) (70°) (70°) (70°) (70°) (70°) (70°) (70°) (70°) (70°) (70°) (70°) (70°) (70°) (70°) (70°) (70°) (70°) (70°) (7	Peru Philippines Poland Poland Poland Postugal Puerto kito Russia Russia Russia Saudi Arabia South Arabia South Arica South Africa
se Polisk Sp. 2-0.0.	Peru Philippines Philippines Poland Poland Poland Poland Petutyal Puero Mico Remania Russia Russia Susia Arisa Sorbia Singapore Singapore Singapore Sioucha Africa South Africa The Africa South Africa South Africa South Africa South Africa The Africa South Africa South Africa South Africa The Africa South Africa South Africa The Africa South Africa The Afri
S Philipphies, Inc. S Polsks Sp.20.0. S Postuguesa, S.A. S Medical Systems Puerto Rico, Inc. S Portuguesa, S.A. S Medical Systems Puerto Rico, Inc. S Commanda S.R.L. S Commanda S.R.L. S Commanda S.R.L. S diability Company "Pillurs" Milips Innovation Labs RUS S Healthcare Squid Arabia Limited (50%) S do Beograd IleTech Asia Pacific Pto. Ltd. S Electronics Singapore Pte Ltd S SOVENIA trgovina, d.o.o. S Africa (Proprietary) Limited S Sovith Africa Commercial (Proprietary) Ltd. (89%) No Therapeutics South Africa Pty Ltd S Electronics Singapore Pte Ltd S Sovith Africa Commercial (Proprietary) Ltd. (89%) No Therapeutics South Africa Pty Ltd S Leina Solutions (Private) Limited S Sovith Africa Pty Ltd S Leina Solutions (Private) Limited S Commercial (Proprietary) Ltd. (89%) No Therapeutics South Africa Pty Ltd S Africa (Proprietary) Ltd. (89%) No Therapeutics South Africa Pty Ltd S Africa (Proprietary) Limited S Town Ltd. S Africa (Proprietary) Limited S Town Ltd. S (This Indian) Ltd. S This Indian) Ltd. S (This Indian) Ltd. S Limited S Town Ltd. S (This Indian) Ltd. S Limited S Town S The Ltd. S Limited S Limited S Town S The Ltd. S Limited S Limited S Town S The Ltd. S Limited S Limited S Town S This Ltd. S Limited S Limited S Town S This Ltd. S Limited S Limited S Town S This Ltd. S Limited S Limited S Town S This Ltd. S Limited S Limited S Town S This Ltd. S Limited S Limited S Limited S Limited S This Ltd. S Limited S L	Pena Philippines Philippines Philippines Poland Poland Poland Poland Revision Remains Remains Remains Resident Philippines Phi
as Politippines, Inc. as Fostas Sp. 20.0. as Fostas Sp. 20.0. as Fostaguesa, S.A. as Medical Systems Puerto Rico, Inc. as Fostaguesa, S.A. as Medical Systems Puerto Rico, Inc. as More and Sp. 20.0. as Fostaguesa, S.A. as L. ad Liability Company "Pillups" hillips Innovation Labs RIUS as Identification and Sp. 20.0. as Good Beograd utelized Asia Pacific Pico, Ltd. as Electronics Singapore Pie Ltd PS SLOVENIMA tigovina, d.o.o. as Africa (Proprietary) Limited as South Africa Commercial (Proprietary) Ltd. (29%) non Theorypeutics South Africa Pit Utd as South Africa Commercial (Proprietary) Ltd. (29%) non Theorypeutics South Africa Pit Utd as Indiano, S.A.J. as Laka Soutions (Private) Limited  Eleurope AB as Aktiebolog AG	Peru Philippines Philippines Poland Poland Poland Poland Revisia Revisia Revisia Revisia Revisia South Arrica South Africa Third Third Third Third Third Third Third Utrabe Utrabe
as Philippines, Inc. as Fostas Sp.Zo.o. as Fostuguesa, S.A. as Medical Systems Puerto Rico, Inc. as Medical Systems Puerto Rico, Inc. as Medical Systems Puerto Rico, Inc. as Memaria S.R.L. ed Liability Company "Pillips" hillips Innovation Labs RUS as Healthcare Saudi Arabia Limited (50%) as Good Beografi Lieffech Asia Pedific Pto. Ltd. as Electronics Singapare Pte Ltd best Postugues Pte Ltd best Electronics Singapare Pte Ltd best El	Peru Philippines Poland Poland Poland Poland Poland Poland Russia Russia Russia Saudi Arabia South Africa Sou
per Philipprines, Inc. per Folder Sp. 20.0. per Fol	Penn Philippines Philippines Poland Poland Poland Poland Poland Ressla Russla Russla South Arbis South Arbis South Africa Towned Sweeden Sweeden Sweeden Sweeden Towned Tablaad Turkey Utrake
ps Politipprins, Inc. ps Folitis Sp.Z.o. ps Fortuguesa, S.A. ps Medical Systems Puerto Rico, Inc. ps Fortuguesa, S.A. ps Medical Systems Puerto Rico, Inc. ps Moralisal Skil. ps Led Liability Company "Pillups" "Millips Innovation Labs RUS ps Healthcare Sauici Arabia Limited (190%) ps Led Beografi  Ulbitrach Asia Pacific Plo. Ltd. ps Electronics Singapore Pre Ltd PS SLOVENIA Rigorina, d.o. o. ps ps Africa (Proprietary) Limited ps South Africa Commercial (Proprietary) Ltd. (89%) ps Can Beografie Plo. Ltd. ps Sauth Africa Commercial (Proprietary) Ltd. (89%) ps Jania Solutions (Private) Limited el Europo Africa (Proprietary) Limited el Europo Africa (Private) Limited el Europo Africa (Private	Pena Philippines Philippines Poland Poland Poland Poland Poland Resida Resida Resida Resida Resida South Arbida Sorbida South Africa The Landa The Landa The Landa The Landa The Landa The Landa United Magadem United Magadem United Magadem United Magadem
ps Philippnines, Inc. ps Forbitas \$5,0.2.0. ps Forbitas \$5,0.2.0.0. ps Forbitas \$5,0.2.0.0. ps Forbitas \$5,0.2.0.0.0. ps Forbitas \$5,0.2.0.0.0. ps Forbitas \$5,0.2.0.0.0.0.0.0. ps Forbitas \$5,0.2.0.0.0.0.0.0.0.0.0.0.0.0.0.0.0.0.0.0	Penn Philippines Philippines Poland Poland Poland Poland Poland Ressla Russla Russla South Arbis South Arbis South Africa Towned Sweeden Sweeden Sweeden Sweeden Towned Tablaad Turkey Utrake
ps Policy Sp. 20.0. ps Pol	Peru Philippines Philippines Poland Poland Poland Poland Poland Rossia Russia Russia Saudi Arabia Sorbia Sorbia Sorbia Singapore Singapore Singapore South Africa The South Africa South Africa South Africa South Africa South Africa South Africa The South Africa South Africa South Africa South Africa South Africa South Africa The South Africa
ps Polising Sp. 20.0.	Peru Philippines Philippines Poland Poland Poland Poland Poland Revisia Remania Russia Russia Saudi Arabia Scribia Scribia Singapore Singapore Singapore Singapore South Africa Lost Africa South Africa Lost A
ps Polisips, 5, 0.0 ps Marian Systams Puerto Rico, Inc. ps Romand S.K.I. to Hability Company "Pilluts" Philips Invovation Labs RUS ps Healthcare Saudi Arabis Intilide (50%) ps Hole Bergard subfresh Asia Predite Pto, Ltd. ps Hatorian Signapure Pte Ltd. ps SLOVERUA Vigovina, d.o.o. ps Africa (Proprietary) Unrited ps Africa (Proprietary) Unrited ps South Africa Commercial (Proprietary) Ltd. (89%) ano Therapeutics South Africa Pty Ltd ps Islain, S.A.J. ps Lanka Southen (Provide) Invited el Europe Ab ps Aktiebolog lAG Aktiebolog lAG Aktiebolog LAG US (Halland) Ltd. ps Talawan Ltd. ps (Talahand) Ltd. ps Talawan Ltd. ps (Talahand) Ltd. ps Companents Unrited ps Companents Unrited ps Companents Unrited ps Deptile (UK Unrited) ps Deptile (UK Unrited ps Deptile (UK Unrited) ps Deptile (UK Unrited ps Deptile (UK Unrited)	Peru Philippines Poland Poland Poland Poland Poland Poland Poland Russia Russia Russia Saudi Arabia Sorbia Sorbia Singapore United Kingdom
ps Polisprens, Inc. ps Foots 5, 20.0. ps Footsprens, S.A. ps Books 5, 20.0. ps Footsprens, S.A. ps Books 5, 20.0. ps Maintel Systams Puertor Rico, Inc. ps Books 6, 20.0. ps Healthrane Saudi Arabis United (50%) ps Healthrane Saudi Arabis United (50%) ps Healthrane Saudi Arabis United (50%) ps Gooksprend	Penn Philippines Philippines Poland Poland Poland Poland Poland Ressla Ressla Ressla South Arbis South Arbis South Africa The County of
ps Polipipans, Inc. ps Forting Sp.zo. o. Stromk Sp. zo. o. ps Bornard Sp.R.L. ps Medical Systams Puerto Rico, Inc. ps Romand Sp.R.L. ps Polipipans (Proceedings of the Polipipans) ps Healthrane Sacial Apolis Limited (50%) ps Politarian Sacial Apolis Limited (50%) ps Politarian Sacial Apolis Limited (50%) ps Romand Rom	Peru Philippines Poland Poland Poland Poland Poland Poland Poland Russia Russia Russia Saudi Arabia Sorbia Sorbia Singapore United Kingdom
ps Philippins, Inc. ps Foliation Sp. 25, 25, 00. fromk sp. 7 on. ps Fortugess, S.A. ps Fortugess, S.A. ps Hoteland Systams Puseto Rico, Inc. ps Homeland S.R.L. dell Libbility Company "PHILIPS" hillips Incovation Labs RUS ps Healthcare Saudi Arabis Limited (SOK) ps Good Beograd ultificial Asia Pacific Plot. Lut. ps Electronics Singapore Pet Ltd ps Good Beograd ultificial Asia Pacific Plot. Lut. ps Electronics Singapore Pet Ltd ps South Africa Commercial (Proprietary) United ps Indian South Africa Pt Lut. ps Landa Southont (Private) Limited ps Indian Southont (Private) Limited ps Additional ps Additional ps Additional ps Additional ps Additional ps Additional ps Talvent Ltd. ps Components Limited ps Compo	Pena Philippines Philippines Poland Poland Poland Poland Poland Reside R
ps Philippines, Inc. ps Folials 5,2,0,0 ps Fortugues, 5,A ps Medical System Puerto Rico, Inc. ps Roman's S.R.I. tel Liability Company "Pillups" Philips Invovadion Labs RUS ps Healthean Saudi Arabis Initied (50%) ps Africa (70%) ps Healthean Saudi Arabis Initied (50%) ps Africa (70%) ps Healthean Saudi Arabis Initied (50%) ps Africa (70%) ps Labs South Africa (70%) ps Afr	Peru Philippines Philippines Poland Poland Poland Poland Poland Revisia Revisia Revisia Revisia South Africa

spironics (UK) Limited	United Kingo
spironics Ltd.	United Kingo
spironics Respiratory Drug Delivery (UK) Ltd.	United Kingo
spironics UK Holding Company Limited	United Kingo
O West Trimble Road LLC	United St
arts Medicai, LLC	United 54
erican Color & Chemical, L.L.C.	United Sta
International U.C	United St
Ultrasound, Inc.	United St
Tel INR, LLC	United St
Tel Research, LLC	United St
Telemetry Care Management, LLC	United St
Felemetry, Inc.	United St.
- Willow Sytems LC	United St
omer Manufacturing, LLC	United St
sule Technologies, Inc.	United St
suleTech Inc.	United St
fac Monitoring Holding Company, LLC	United St
ttologs Technologies Inc.	United St
fioNet, LLC	Unitled St.
ioProlific, Inc.	United St.
Ira   Data Systems, Inc. (93%)	United St
Biomedical LLC	United 5t
us Dental Catrada, LLC	United St
us Dental, LLC	United 51
us Hokifings, LLC	United SI
	I I SECRET L. LIKE CO. C.
us International, LLC	United St
trical Geodesics, LLC	United St
eya Healthcare, LLC	United St
ct Vascular, Inc.	United St
Watch Corp.	United St
Watch Services Inc.	United St
ps CS Comporation	United 5t
ps OS North America LLC	United St
ips Electronics Realty, LLC	United 51
ips Healthcare Informatics, Inc.	United 51
Ips Holding USA Inc.	United St
ips Image Guided Therapy Corporation	United 5t
lps Medical Systems (Claveland), Inc.	United 51
Anna anna a' a company and a c	
jus Medical Systems Export, Inc.	United St
ps Medical Systems MR, Inc.	United St
ps MPEG Inc.	United St
ps North America LLC	United St
ps Oral Healthcare, LLC	United St
· · · · · · · · · · · · · · · · · · ·	
ps Project Management, LLC	United 51
ps RS North America Holding Corporation	United St
ps RS North America LLC	United St
ps Semiconductors Inc.	United St
ps Ultrasound LLC	United S
ps USA Export Corporation	United 51
ote Diagnostic Technologies LLC	United St
piratory Technologies, Inc.	United St
Ironics California, LLC	United St
olironies Colorado, Inc.	United Si
pironics Logistics Services, LLC	United St
	United St
ironier Neumantriu III	
	United St
tranetics LLC	United St
tranetics LLC re Medical Supply, LLC	United St
tranetics LLC re Medical Supply, LLC	
ranettes LLC re Medical Supply, LLC re, LLC	United St
ranettes LLC re Medical Supply, LLC re, LLC ec Corporation	United St
Iranetics LLC re Medical Supply, LLC re, LLC ec Corporation anagement Company, LLC	United St
tranetics LLC re Medical Supply, LLC re, LLC ec Corporation an agement Company, LLC	United St United St United St
tranetics LLC  re Medical Supply, LLC  re, LLC  tec Corporation  tonagement Company, LLC  Philips Corporation  or Medical, inc.	
tranetics LLC  re Medical Supply, LLC  re, LLC  tec Corporation  tonagement Company, LLC  Philips Corporation  or Medical, inc.	United 5t
tranettes LLC are Medical Supply, LLC are, LLC te Corporation danagement Company, LLC Philips Corporation are Medical, Inc. JasSopies, LLC	United St United St United St
pironies Novemetris, LLC  ctranettes LLC  are, LLC  tes Corporation  danagement Company, LLC  Philips Corporation  per Medical, Inc.  uniScapies, LLC  CU, Inc.	United St United St United St United St
ctranetics LLC are Medical Supply, LLC are, LLC tec Corporation (amagement Company, LLC Philips Corporation are Medical, Inc. LasScapies, LLC CU, Inc. ULB Corporation  Health Software Corp.	United St United St United St United St United St
ctramettes LLC are Medical Supply, LLC are, LLC tec Corporation dunagement Company, LLC Philips Corporation are Medical, inc. uniscopies, LLC CLJ, inc. Health Software Corp.	United St United St United St United St United St United St
ctranetes LC are Medical Supply, LC are, LLC tec Corporation Management Company, LLC Philips Corporation per Medical, Inc. Lus Scoperation	United St United St United St United St United St
tranetts LLC are Medical Supply, LLC are Medical Supply, LLC te Corporation fanagement Company, LLC Philips Corporation  Par Medical, Inc.  JaiScopies, LLC TU, Inc. Health Software Corp. ano Atteromed, Inc.	United St United St United St United St United St United St
ctramettes LLC are Medical Supply, LLC are, LLC tec Corporation dunagement Company, LLC Philips Corporation are Medical, inc. uniscopies, LLC CLJ, inc. Health Software Corp.	United St United St United St United St United St United St United St United St
ctranetics LLC are Medical Supply, LLC are, LLC tec Corporation fanagement Company, LLC Philips Corporation per Medical, inc. LabScaples, LLC LU, inc. Heakth Software Corp. and Atheromed, inc. centive LLC Contine OR, LLC	United St United St United St United St United St United St United St

### Exhibit 12 (a)

### Certification

I, R.W.O. Jakobs, certify that:

- 1. I have reviewed this Annual Report on Form 20-F of Koninklijke Philips N.V., a company incorporated under the laws of The Netherlands;
- 2. Based on my knowledge, this report does not contain any untrue statement of a material fact or omit to state a material fact necessary to make the statements made, in light of the circumstances under which such statements were made, not misleading with respect to the period covered by this report;
- 3. Based on my knowledge, the financial statements, and other financial information included in this report, fairly present in all material respects the financial condition, results of operations and cash flows of the registrant as of, and for, the periods presented in this report;
- 4. The registrant's other certifying officer and I are responsible for establishing and maintaining disclosure controls and procedures (as defined in Exchange Act Rules 13a-15(e) and 15d-15(e)), and internal control over financial reporting (as defined in Exchange Act Rules 13a-15(f) and 15d-15(f)) for the registrant and have:
  - a) Designed such disclosure controls and procedures or caused such disclosure controls and procedures to be designed under our supervision, to ensure that material information relating to the registrant, including its consolidated subsidiaries, is made known to us by others within those entities, particularly during the period in which this report is being prepared;
  - b) Designed such internal control over financial reporting, or caused such internal control over financial reporting to be designed under our supervision, to provide reasonable assurance regarding the reliability of financial reporting and the preparation of financial statements for external purposes in accordance with generally accepted accounting principles;
  - c) Evaluated the effectiveness of the registrant's disclosure controls and procedures and presented in this report our conclusions about the effectiveness of the disclosure controls and procedures, as of the end of the period covered by this report based on such evaluation; and
  - d) Disclosed in this report any change in the registrant's internal control over financial reporting that occurred during the period covered by the Annual Report that has materially affected or is reasonably likely to materially affect, the registrant's internal control over financial reporting; and
- 5 The registrant's other certifying officer and I have disclosed, based on our most recent evaluation of internal control over financial reporting, to the registrant's auditors and the audit committee of the registrant's board of directors (or persons performing the equivalent functions):
  - a) All significant deficiencies and material weaknesses in the design or operation of internal control over financial reporting which are reasonably likely to adversely affect the registrant's ability to record, process, summarize and report financial information; and
  - b) Any fraud, whether or not material, that involves management or other employees who have a significant role in the registrant's internal control over financial reporting.

Date: February 21, 2023

	/s/RWO.10	drobe
	/s/ K.ve.u. ;e	IKODS
	Name: R.W.O. Ja	kobs
	Title: Chief Executive Ot	fficer,
4	Chairman of the Board of Management and the Executive Comm	

# Exhibit 12 (b)

### Certification

I, A. Bhattacharya, certify that:

- 1. I have reviewed this Annual Report on Form 20-F of Koninklijke Philips N.V., a company incorporated under the laws of The Netherlands;
- 2. Based on my knowledge, this report does not contain any untrue statement of a material fact or omit to state a material fact necessary to make the statements made, in light of the circumstances under which such statements were made, not misleading with respect to the period covered by this report;
- 3. Based on my knowledge, the financial statements, and other financial information included in this report, fairly present in all material respects the financial condition, results of operations and cash flows of the registrant as of, and for, the periods presented in this report;
- 4. The registrant's other certifying officer and I are responsible for establishing and maintaining disclosure controls and procedures (as defined in Exchange Act Rules 13a-15(e)) and 15d-15(f)) for the registrant and have:
  - a) Designed such disclosure controls and procedures or caused such disclosure controls and procedures to be designed under our supervision, to ensure that material information relating to the registrant, including its consolidated subsidiaries, is made known to us by others within those entities, particularly during the period in which this report is being prepared;
  - b) Designed such internal control over financial reporting, or caused such internal control over financial reporting to be designed under our supervision, to provide reasonable assurance regarding the reliability of financial reporting and the preparation of financial statements for external purposes in accordance with generally accepted accounting principles;
  - c) Evaluated the effectiveness of the registrant's disclosure controls and procedures and presented in this report our conclusions about the effectiveness of the disclosure controls and procedures, as of the end of the period covered by this report based on such evaluation; and
  - d) Disclosed in this report any change in the registrant's internal control over financial reporting that occurred during the period covered by the Annual Report that has materially affected or is reasonably likely to materially affect, the registrant's internal control over financial reporting; and
- 5. The registrant's other certifying officer and I have disclosed, based on our most recent evaluation of internal control over financial reporting, to the registrant's auditors and the audit committee of the registrant's board of directors (or persons performing the equivalent functions):
  - a) All significant deficiencies and material weaknesses in the design or operation of internal control over financial reporting which are reasonably likely to adversely affect the registrant's ability to record, process, summarize and report financial information; and
- b) Any fraud, whether or not material, that involves management or other employees who have a significant role in the registrant's internal control over financial reporting.

Date: February 21, 2023

/5/ A. Bhattacharya
Name: A. Dhattacharya
Title: Chief Financial Office;
Member of the Board of Management and the Executive Committee

# Exhibit 13 (a)

# Certification

Pursuant to Section 906 of the Sarbanes-Oxley Act of 2002

(Subsections (a) and (b) of Section 1350, Chapter 63 of Title 18, United States Code)

Pursuant to section 906 of the Sarbanes-Oxley Act of 2002 (subsections (a) and (b) of section 1350, chapter 63 of title 18, United States Code), the undersigned officer of Koninklijke Philips N.V., a company incorporated under the laws of The Netherlands (the "Company"), hereby certifies, to such officer's knowledge, that:

The Annual Report on Form 20-F for the year ended December 31, 2022 (the "Report") of the Company fully complies with the requirements of section 13(a) or 15(d) of the Securities Exchange Act of 1934 and information contained in the Report fairly presents, in all material respects, the financial condition and results of operations of the Company.

Date: February 21, 2023

/s/ R.W.O. Jakob:
Name: R.W.O. Jakob
Title: Chief Executive Officer
Chairman of the Board of Management and the Executive Committee
The state of the s

The foregoing certification is being furnished solely pursuant to section 906 of the Sarbanes-Oxley Act of 2002 (subsections (a) and (b) of section 1350, chapter 63 of title 18, United States Code) and is not being filled as part of the Report or as a separate disclosure document.

# Exhibit 13 (b)

# Certification

Pursuant to Section 906 of the Sarbanes-Oxley Act of 2002

(Subsections (a) and (b) of Section 1350, Chapter 63 of Title 18, United States Code)
Pursuant to section 906 of the Sarbanes-Oxley Act of 2002 (subsections (a) and (b) of section 1350, chapter 63 of title 18, United States Code), the undersigned officer of Koninklijke Philips N.V., a company incorporated under the laws of The Netherlands (the "Company"), hereby certifies, to such officer's knowledge, that:

The Annual Report on Form 20-F for the year ended December 31, 2022 (the "Report") of the Company fully compiles with the requirements of section 13(a) or 15(d) of the Securities Exchange Act of 1934 and information contained in the Report fairly presents, in all material respects, the financial condition and results of operations of the Company.

Date: February 21, 2023

/s/ A. Bhattacharya
Name: A. Bhattacharya /s/ A. Bhattacharya Name: A. Bhattacharpya
Title: Chief Financial Officer,
Mamber of the Board of Management and the Newton Committee Member of the Board of Management and the Executive Committee

The foregoing certification is being furnished solely pursuant to section 906 of the Sarbanes-Oxley Act of 2002 (subsections (a) and (b) of section 1350, chapter 63 of title 18, United States Code) and is not being filed as part of the Report or as a separate disclosure document.

# Exhibit 15 (a)

Consent of Independent Registered Public Accounting Firm

We consent to the incorporation by reference in the Registration Statements (Form S-B Nos. 333-140784, 333-151797, 333-157477, 333-165017, 333-172329, 333-179692, 333-186849) of Koninklijke Philips N.V. of our reports dated February 21, 2023, with respect to the consolidated financial statements of Koninklijke Philips N.V. and the effectiveness of internal control over financial reporting of Koninklijke Philips N.V. included in this Annual Report (Form 20-F) of Koninklijke Philips N.V. for the year ended December 31, 2022.

/s/ Ernst & Young Accountants LLP

Amsterdam, the Netherlands February 21, 2023

# Exhibit 4 (a)

Services contract between the company and Mr R.W.O Jakobs

The following contract is the services contract of Mr R.W.O Jakobs, containing terms and conditions for the provision of services and other arrangements that apply with effect from October 15, 2022 ("the Commencement Date") as member of the Board of Management of Royal Philips ("Koninklijke Philips N.V.", hereinafter also referred to as "the Company").

### 1. Commencement of Engagement

- a. Subject to the terms and conditions of this contract for the provision of services (the "Contract") the Company hereby engages you as independent contractor starting on the Commencement Date to fulfill the role of member of the Board of Management of the Company as President & Chief Executive Officer and, in conjunction with such role, of member of the Executive Committee of the Company. As a member of the Executive Committee you will perform your duties and responsibilities attached to that function within the corporate governance framework of the Company. In your capacity as member of the Board of Management of the Company you will have and observe all rights and obligations pursuant to the articles of association of the Company, the Rules of Procedure of the Board of Management and Executive Committee, and statutory provisions. By signing this Contract, you declare that you have received a copy of the Company's articles of association and abovementioned Rules of Procedure and that you are familiar with their content.
- b. By entering into this Contract all prior contracts of employment and/or prior contracts for the provision of services (if any) with other companies are explicitly terminated. Furthermore, the terms and conditions set forth in this Contract and its annexes are an integral part of this Contract.
- c. This Contract is a contract for the provision of services, as defined in articles 7:400 and further of the Dutch Civil Code ("DCC"). You acknowledge and agree that, pursuant to article 2:132 section 3 DCC, your relationship with the Company and/or this Contract cannot be regarded an employment agreement as defined in article 7:510 DCC and further
- d. In this Contract the Company and you are together referred to as the "Parties" and each of you as a "Party".

# 2. Duration of the Engagement

- a. The Contract shall be entered into for a fixed period of time. The Contract shall start on the Commencement Date and shall terminate by operation of law, without any prior notice being required, on the last day of the quarter in which the Annual General Meeting of Shareholders of the Company in the fourth calendar year following the Commencement Date takes place (the "Contract End Date"), it being understood that for the period between such Annual General Meeting of Shareholders and the Contract End Date you shall act as an advisor to the Company.
- b. No later than six months before the Contract End Date the Parties will discuss a possible extension of the Contract. The Contract will terminate in any event, without prior notice of termination being required, at the first day of the month following the month in which you have reached the state pension age based on the AOW ("Algemene Ouderdomswet") or future legislation amending the state pension age based on the AOW.
- c. Both Parties shall have the right to terminate this Contract before the Contract End Date or (if renewed) before any later Contract expiration date against the end of a calendar month by giving written notice of termination. In this respect, the Parties agree to adhere to a notice period of six (6) months. If notice of termination is given by a Party for urgent cause ('dringende reden'), no notice period applies for the Party giving notice. For the definition of urgent cause ('dringende reden'), reference is made to article 7:678 DCC and further.
- d. If you are dismissed by the General Meeting of Shareholders of the Company, or if you resign, as member of the Board of Management of the Company (and, in direct relation thereto, as member of the Executive Committee of the Company) this Contract is terminated by operation of law without any prior notice of termination being required, which termination shall take effect (i) as per the date six (6) months after the end of the calendar month in which the General Meeting of Shareholders has adopted the resolution pursuant to which you are dismissed as member of the Board of Management of the Company, or, as the case may be, (ii) as per the date six (6) months after the end of the calendar month in which you have submitted your written resignation as member of the Board of Management of the Company. In deviation from the previous sentence, this Contract shall terminate with immediate effect as from the date per which (i) the General Meeting of Shareholders has dismissed you as member of the Board of Management of the Company, or, as the case may be, (ii) you have resigned as member of the Board of Management of the Company, in the event such dismissal or resignation (as the case may be) is given/made for urgent cause ('dringende reden'). For the definition of urgent cause ('dringende reden'), reference is made to article 7:678 OCC and further.
- e. In deviation from clause 2 (c), the Company cannot terminate this Contract during the first two (2) years of your sickness or incapacity for work (although it can already give notice of termination), except when notice of termination is given by the Company (i) for urgent cause ('dringende reden') or (ii) prior to the first day of your sickness/incapacity for work. In deviation from clause 2 (d), in the event of your dismissal as member of the Board of Management of the Company by the General Meeting of Shareholders during your sickness or incapacity for work other than for urgent cause ('dringende reden') and after the first day of your sickness/incapacity for work, this Contract shall terminate at the later of (i) the date which is six (6) months after the end of the calendar month in which the General Meeting of Shareholders has adopted the resolution pursuant to which you are dismissed as member of the Board of Management of the Company, or (ii) the date of your recovery from sickness/incapacity for work, but no later than at the date on which the Incapacity for work has lasted for two (2) years. For the definition of urgent cause ('dringende reden'), reference is made to article 7:678 DCC and further. The Parties acknowledge and agree that this clause does not prevent the competent body from dismissing you as member of the Board of Management of the Company.
- f. If the Contract is terminated at the initiative of the Company (whereby your dismissal by the General Meeting of Shareholders as member of the Board of Management of the Company shall also be deemed a termination "at the initiative of the Company" for the purposes of this clause) or by mutual agreement (at the initiative of the Company) before the Contract End Date, or before any other expiration date if the Contract has been renewed, other than for urgent cause ('dringende reden'), you shall be entitled to a one off compensation in the amount of one time your Annual Base Compensation as defined in clause 3 hereof. For the definition of urgent cause ('dringende reden'), reference is made to article 7:678 DCC and further. You shall not be entitled to such payment if the Contract is terminated immediately following a period of your long lasting sickness or disability which has lasted two years or longer (periods of incapacity for work that follow one another at intervals of less than four weeks shall be deemed one consecutive period of incapacity for work for the purposes of this clause).
- g. If the Company does not elect to renew the Contract (e.g. because you are not re- appointed by the General Meeting of Shareholders of the Company as member of the Board of Management of the Company upon expiration of your term of appointment) you shall not be entitled to the compensation referred to above under f. but shall instead be entitled to a lump sum of one time your Annual Base Compensation divided by 12, times the number of months you still have to serve before reaching the state pension age based on the AOW ("Algemene Ouderdomswet") or future legislation amending the state pension age based on the AOW, with a maximum of one time your Annual Base Compensation.
- h. In case of termination of the Contract, you will resign, with effect from a date to be determined by the Company but ultimately per the effective date of such termination, as member of the Board of Management and, in direct relation thereto, as member of the Executive Committee of the Company.
- i. The compensation as referred to in clauses f) and g) above, shall be deemed to include any amounts that may be payable to you in connection with the enforcement of the non-competition clause as set forth in the General Terms of Employment that are mutatis mutandis applicable to you.

# 3. Compensation

Your annual compensation as of the Commencement Date amounts to EUR 1,200,000 gross, which amount includes holiday allowances, to be paid in twelve equal monthly

installments after deduction of the statutory tax and social security premiums to be withheld by the Company. Annual review and subsequent upwards adjustment, if any, of your annual compensation, will be determined at the discretion of the Supervisory Board of the Company and on the advice of the Remuneration Committee of the Supervisory Board. Only compensation increases determined and approved by the Supervisory Board will replace the compensation amount mentioned above. You will be informed in writing by means of a compensation statement. The annual compensation as may be amended on the basis of this clause from time to time shall be referred to as the Annual Base Compensation.

### 4. Annual Incentive

In addition to the Annual Base Compensation, you shall be eligible each year for an annual incentive, subject to certain targets being met. This incentive shall be determined annually by the Supervisory Board. You shall be notified in writing of these annual incentive targets.

The on-target (= 100% score) annual incentive amount to be realized by you is currently set by the Supervisory Board at 100% of your Annual Base Compensation,

The Supervisory Board shall determine in its sole reasonable discretion to what extent the annual incentive targets have been met.

### 5. Long Term Incentive Plan

The Supervisory Board, where relevant within the framework approved by the Company's General Meeting of Shareholders, can decide by discretion to grant Performance Shares under the Global Philips Performance Share Plan and/or other equity related Incentives to the members of the Board of Management on a year-to-year basis. As a member of the Board of Management you are in principle eligible to participate in such plan.

The Long Term Incentive grant value equals 200% of your Annual Base Compensation.

The Company will provide you, on the first grant date following your appointment by the General Meeting of Shareholders, a new hire grant. This equals the Long Term Incentive grant value, pro-rated for time, reduced with the Long Term Incentive grant that you received earlier this year, pro-rated for time. This new hire grant amounts to EUR 314.137.

To improve Philips' Corporate Governance and to further align the interests of senior Philips Executives with the interests of our shareholders, you are required to hold a certain level of Philips shares equal to 400% of your actual Annual Base Compensation. The Supervisory Board may decide to adapt the Philips Share Ownership Guidelines on an annual basis.

The minimum number of Philips shares required to be held can be accumulated by:

- Shares acquired pursuant to any grants under the Philips Long Term Incentive Plan;
- · Shares currently owned;
- · Shares purchased on the stock market or acquired in any other way.

For further details you are referred to the Philips Share Ownership Guidelines Executive Committee in the enclosed Information Package.

### 6. Claw back

The Supervisory Board may in its sole discretion but acting in good faith, resolve to recoup some or all of the incentive compensation -including any benefits derived therefrom- in all appropriate cases (taking into account all relevant factors, including whether the assertion of a recoupment claim may in its opinion prejudice the interests of the Company and its group companies in any related proceeding or investigation), granted to you as an Annual Incentive, as Performance Shares grants, as shares acquired by you under such grants, as other equity related incentive or otherwise (hereinafter referred to as 'Incentive Compensation'), if:

a. The Incentive Compensation has been paid, granted, vested and/or delivered on the basis of incorrect financial or other data; or

b. In assessing the extent to which the relevant performance conditions and/or targets in relation to the payment, grant, vesting and/or delivery of the Incentive Compensation was satisfied, such assessment was based on an error, inaccurate or misleading information or assumptions and that such error, information or assumptions would have resulted or did in fact result either directly or indirectly in that payment, grant, vesting and/or delivery (or being capable thereof) to a greater degree than would have been the case had that error not been made; or

- c. There are circumstances which would allow the Company to terminate this Contract for urgent cause ('dringende reden') (whereby for the definition of urgent cause ('dringende reden') reference is made to article 7:678 DCC and further), where such circumstances arose in, or related to, a period relevant to the date of payment, grant, vesting and/or delivery; or
- d. You were involved in, or directly or indirectly responsible for a serious violation of the Phillips General Business Principles or applicable law; or
- e. The Company or the business in which you work/worked, or for which you were responsible, suffered a material failure of risk management, or
- f. Something which occurred in the period relevant to the payment, grant, vesting and/ or delivery has a sufficiently significant impact on the reputation of the Company or its group members to justify the operation of a recoupment claim.

By accepting a payment, grant, vesting and/or delivery of the Incentive Compensation, you agree to fully co-operate with the Company in order to give effect to this clause.

Furthermore by accepting any payment, grant, vesting and/or delivery of the Incentive Compensation you provide an irrevocable power of attorney to the Company to transfer any shares held by you in the account administered by the Company's global plan administrator and to perform any other acts necessary or desirable to give effect to this clause. This power of attorney is governed by Dutch law exclusively.

# 7. Pension Rights

As from the Commencement Date, you shall be included in the Pension Regulations of "Stichting Philips Pensioenfonds" applicable to executives, in respect of your pensionable salary up to the current statutory limit of EUR 114,866 which may change from time to time ("Statutory Pensionable Salary") if and as soon as you meet the requirements set out in those pension regulations. In respect of your pensionable salary exceeding the Statutory Pensionable Salary, you shall be entitled to the pension allowance applicable to members of the Executive Committee, in accordance with the rules and conditions governing this pension allowance. The level of the pension allowance is and remains at the discretion of the Company. Currently the pension allowance for the part of your Annual Base Compensation exceeding the Statutory Pensionable Salary is set at 25% of your Annual Base Compensation exceeding the Statutory Pensionable Salary.

# 8. Car/Mobility Allowance

You are entitled to a monthly Car/Mobility Allowance amounting to EUR 3,080. The Car/ Mobility allowance can be used for a leasing an electric Vehicle or can be paid out in monthly (gross) installments.

### 9 Allowances

Business Entertainment Expenses Allowance

With respect to your position within the Company, you may be eligible for a fixed allowance for business entertainment expenses. Currently the tax-free allowance in your case is EUR 29,040 per annum. This sum is meant to enable you amongst others to cover the expenses you incur in entertaining guests on behalf of the Company.

· For the use of your home for representative purposes

You may be eligible for a fixed allowance of EUR 6,800 tax-free per annum to cover use of your own home for representative purposes.

The above-mentioned allowances will be paid in four equal installments at the end of each quarter.

Parties agree that changes in fiscal legislation could make it necessary or desirable for the Company to change the above arrangement.

10. Senior Executive Ambassador Program

You are invited to participate in the Senior Executive Ambassador Program to use Philips products that will be made available to you at your home.

### 11. Insurances

### a. Accident Insurance

You will be covered by a 24-hours accident insurance policy. The maximum sum insured is three times your gross Annual Base Compensation. We refer you to the chapter benefits in the information Package.

### b. Directors and Officers Liability Insurance

You will be an Insured Person under the Directors and Officers liability insurance taken out by the Company. Subject to its terms and conditions, the Directors and Officers liability insurance policy protects your personal assets against liabilities and reimburse defense costs that arise based on your acts or omissions in your capacity as member of the Board of Management and Executive Committee. A copy of the Directors and Officers liability insurance policy (or a summary thereof) will be made available upon your request.

### 12. Incapacity for work

The present Company policy for Executive Committee members with regard to incapacity for work or sickness is that for a maximum period of three years from the start of disablement, but at the very latest up to the end of the Contract, the balance between your Annual Base Compensation at the start of the total disability and the aggregate amount of any statutory allowance distributed to you on account of the total disablement together with possible allowances distributed for the same reason by the Philips Pension Fund will - subject to your compliance with the Company's directives - be paid by the Company.

The Company shall not be bound by the aforesaid obligation if you have a claim against third parties in respect of your disablement. Upon surrender to the Company of such claim - in so far as it relates to loss of Annual Base Compensation - an amount equal to the aforesaid balance shall - but for no longer than the period stated in the foregoing clause - be paid by the Company in advance.

This policy is subject to change at the discretion of the Company. No compensation will be paid in case the new policy is less favorable than the present policy.

# 13. Holidays

The holiday entitlement for members of the Board of Management is 25 working days per calendar year.

# 14. General Terms of engagement

By signing the Contract, you declare to have received, to have read and to agree with the General Terms of Employment of the Company, which apply mutatis mutandis to your engagement and are attached to this Contract as Annex 1. These General Terms of Employment amongst others contain a non-competition clause. You hereby acknowledge and agree that you are fully bound by the restrictions set out in the aforementioned non-competition clause for the duration of such non-competition clause as set out in the clause itself.

15. Philips rules about corporate governance and corporate citizenship

Underpinning Philips' commitment to responsible corporate citizenship, integrity and transparency, the following terms and principles have been set.

- · General Business Principles;
- Financial Code of Ethics;
- Procurement Code of Ethics;
- Rules of Conduct with respect to Inside Information;
- Rules governing Internal and External Directorships;
- Rules of Procedure of the Board of Management and Executive Committee.

These terms and principles apply equally to corporate actions and to the behavior of members of the Executive Committee in conducting Philips' business. By signing this Contract, you declare that you are bound by, and that you shall adhere to and act according to, the terms and principles mentioned above. The Company may after the terms and principles unilaterally at its discretion. For more information on the terms and principles, we refer you to the Information Package. Any changes will be available on the Philips Global Intranet website. In addition, you are expected to embrace the Philips Business System (see Information Package). The Compliance Officer with respect to Inside Information will contact you, as you are designated as "Qualified Insider".

# 16. Privacy and data protection

You acknowledge that Philips may process your personal data for legitimate business purposes, such as human resources and personnel management, business process execution and internal management, internal communications, health safety and security, compliance with legal obligations, exercise or defense of legal claims. The processing of such personal data is further described in the relevant privacy notice(s) which is attached to this agreement or otherwise made available to you. By signing this agreement, you acknowledge to have read and agreed with the processing of your personal data, as described in the relevant privacy notice(s) attached to this agreement or otherwise made available to you.

During your employment with Philips, you agree to comply with all Philips privacy and security related policies, procedures, rules and regulations (including the Philips Privacy Rules), as announced by Philips from time to time or made available to you. At all times, you must maintain the confidentiality of the personal data that you have access to and cannot share, disclose or otherwise transfer personal data to any unauthorized third parties.

- 17. Applicable Law and jurisdiction
- a. This Contract is governed by the laws of the Netherlands.

b. All disputes arising from this Contract, including disputes concerning the existence and validity thereof, shall be resolved in accordance with the Arbitration Rules of the Netherlands Arbitration Institute.

# **PRINCIPAL QUESTIONNAIRE FORM**

All questions on these questionnaires must be answered by all officers and any individuals who hold a ten percent (10%) or greater ownership interest in the proposer. Answers typewritten or printed in ink. If you need more space to answer any question, make as many photocopies of the appropriate page(s) as necessary and attach them to the questionnaire.

COMPLETE THIS QUESTIONNAIRE CAREFULLY AND COMPLETELY. FAILURE TO SUBMIT A COMPLETE QUESTIONNAIRE MAY MEAN THAT YOUR BID OR PROPOSAL WILL BE REJECTED AS NON-RESPONSIVE AND IT WILL NOT BE CONSIDERED FOR AWARD

Date of bir	LL 04/4	ph E. Innamorati				
		.4/1956				
Home addi	ress: <u>8 Ch</u>	arcoal Hill Common				
			State/Province/		Zip/Postal	•
City:	_Westport		Territory:	СТ	Code:	06886
Country:	US					······································
Business A	ddr <u>ess:</u>	222 Jacobs Street				
			. State/Province/		Zip/Postal	
City:	Cambridg	ge	Territory:	MA	Code:	0214
Country	US					
Telephone	20325789	970				
Other pres	ent address(es	s):				
			State/Province/		Zip/Postal	_
City:			Territory:		Code:	
Country:						<u> </u>
Telephone	•					
LIST OF OTHE	er addresses ar	nd telephone numbers	attached			
		·	attached ng date of each (check all ap	oplicable)		
		·		pplicable)		
Positions h	eld in submitti	·	ng date of each (check all ap			
Positions h	eld in submitti of Board	·	ng date of each (check all ap		2005	
Positions h President Chairman c Chief Exec.	eld in submitti of Board	·	ng date of each (check all ap Treasurer Shareholder		2005	
Positions h President Chairman c Chief Exec.	eld in submitti of Board Officer icial Officer	·	ng date of each (check all ap Treasurer Shareholder Secretary		2005	
Positions h President Chairman c Chief Exec. Chief Finan	eld in submitti of Board Officer icial Officer	ing business and starti	ng date of each (check all ap Treasurer Shareholder Secretary		2005	
Positions h President Chairman of Chief Exec. Chief Finan Vice Presid (Other)	eld in submitti of Board Officer icial Officer ent	ing business and starti	ng date of each (check all ap Treasurer Shareholder Secretary	10/01/	2005	

5. Within the past 3 years, have you been a principal owner or officer of any business or notfor-profit organization other than the one submitting the questionnaire?

YES [X] NO [] If Yes, provide details.

I am also a Vice President of the U.S. affiliates of Philips North America LLC. See attached list.

- 2 File(s) uploaded: PHUSA.SUBS.DirectIndirectlyOwned 12-31-23.pdf, PHUSA.SUBS.DirectIndirectlyOwned 12-31-23.pdf
- 6. Has any governmental entity awarded any contracts to a business or organization listed in Section 5 in the past 3 years while you were a principal owner or officer?

YES [X] NO [] If Yes, provide details.

Philips North America LLC provides healthcare technology, including through contracts with states and the federal government. Contracts include those with the state of NY, among others.

NOTE: An affirmative answer is required below whether the sanction arose automatically, by operation of law, or as a result of any action taken by a government agency. Provide a detailed response to all questions checked "YES". If you need more space, photocopy the appropriate page and attach it to the questionnaire.

- 7. In the past (5) years, have you and/or any affiliated businesses or not-for-profit organizations listed in Section 5 in which you have been a principal owner or officer:
  - a. Been debarred by any government agency from entering into contracts with that agency?
    YES [] NO [X] If yes, provide an explanation of the circumstances and corrective action taken.
  - b. Been declared in default and/or terminated for cause on any contract, and/or had any contracts cancelled for cause?

YES [] NO [X] If yes, provide an explanation of the circumstances and corrective action taken.

- c. Been denied the award of a contract and/or the opportunity to bid on a contract, including, but not limited to, failure to meet pre-qualification standards?
  - YES [] NO [X] If yes, provide an explanation of the circumstances and corrective action taken.
- d. Been suspended by any government agency from entering into any contract with it; and/or is any action pending that could formally debar or otherwise affect such business's ability to bid or propose on contract?

  YES [] NO [X] If yes, provide an explanation of the circumstances and corrective action taken.
- 8. Have any of the businesses or organizations listed in response to Question 5 filed a bankruptcy petition and/or been the subject of involuntary bankruptcy proceedings during the past 7 years, and/or for any portion of the last 7 year period, been in a state of bankruptcy as a result of bankruptcy proceedings initiated more than 7 years ago and/or is any such business now the subject of any pending bankruptcy proceedings, whenever initiated?

YES [] NO [X] If 'Yes', provide details for each such instance. (Provide a detailed response to all questions check "Yes". If you need more space, photocopy the appropriate page and attached it to the questionnaire.)

	a.	Is there any felony charge pending against you?  YES [] NO [X] If yes, provide an explanation of the circumstances and corrective action taken.
	b.	Is there any misdemeanor charge pending against you? YES [] NO [X] If yes, provide an explanation of the circumstances and corrective action taken.
	c.	Is there any administrative charge pending against you? YES [] NO [X] If yes, provide an explanation of the circumstances and corrective action taken.
	d.	In the past 10 years, have you been convicted, after trial or by plea, of any felony, or of any other crime, an element of which relates to truthfulness or the underlying facts of which related to the conduct of business?  YES [] NO [X] If yes, provide an explanation of the circumstances and corrective action taken.
	e.	In the past 5 years, have you been convicted, after trial or by plea, of a misdemeanor? YES [] NO [X] If yes, provide an explanation of the circumstances and corrective action taken.
	f.	In the past 5 years, have you been found in violation of any administrative or statutory charges?  YES [] NO [X] If yes, provide an explanation of the circumstances and corrective action taken.
i a	subject investig at, for,	tion to the information provided in response to the previous questions, in the past 5 years, have you been the cof a criminal investigation and/or a civil anti-trust investigation by any federal, state or local prosecuting or gative agency and/or the subject of an investigation where such investigation was related to activities performed or on behalf of the submitting business entity and/or an affiliated business listed in response to Question 5?  NO [X] If yes, provide an explanation of the circumstances and corrective action taken.
i } }	Questic investig you we YES [X] From ti	tion to the information provided, in the past 5 years has any business or organization listed in response to on 5, been the subject of a criminal investigation and/or a civil anti-trust investigation and/or any other type of gation by any government agency, including but not limited to federal, state, and local regulatory agencies while ere a principal owner or officer?  NO [] If yes, provide an explanation of the circumstances and corrective action taken.  ime to time, Philips North America LLC and certain affiliates have been subject to FDA inspections or gations. Any issues raised by the FDA have been addressed following such administrative procedures.
	sanctio	past 5 years, have you or this business, or any other affiliated business listed in response to Question 5 had any on imposed as a result of judicial or administrative proceedings with respect to any professional license held? NO [X] If yes, provide an explanation of the circumstances and corrective action taken.
. 1	local ta	e past 5 tax years, have you failed to file any required tax returns or failed to pay any applicable federal, state or axes or other assessed charges, including but not limited to water and sewer charges?  NO [X] If yes, provide an explanation of the circumstances and corrective action taken.

Page **3** of **5** Rev. 3-2016

Page **4** of **5** Rev. 3-2016

I, Joseph E. Innamorati	, hereby acknowledge that a materially false statement
willfully or fraudulently made in connection with this form may r	esult in rendering the submitting business entity and/or any
affiliated entities non-responsible, and, in addition, may subject	me to criminal charges.
I, Joseph E. Innamorati	, hereby certify that I have read and understand all the
items contained in this form; that I supplied full and complete ar	
information and belief; that I will notify the County in writing of	
this form; and that all information supplied by me is true to the l	
the County will rely on the information supplied in this form as a	dditional inducement to enter into a contract with the
submitting business entity.	
CERTIFICATION	WAAAAA CANA CANA CANA WAXAA AA WAXAA AA
A MATERIALLY FALSE STATEMENT WILLFULLY OR FRAUDULENTLY	
RESULT IN RENDERING THE SUBMITTING BUSINESS ENTITY NOT	
BIDS, AND, IN ADDITION, MAY SUBJECT THE PERSON MAKING TH	TE PALSE STATEMENT TO CRIMINAL CHARGES.
Philips North America LLC	•
Name of submitting business	
<b>3</b>	
Electronically signed and certified at the date and time indicated	l by:
Joseph E. Innamorati JOSEPH.INNAMORATI@PHILIPS.COM	
Vice President	
Title	
02/06/2024 05:45:58 pm	
Date	

# PHILIPS HOLDING USA INC. Subsidiaries

(72 Directly and Indirectly Owned 51% +greater)

- 1. 370 West Trimble Road LLC
- 2. AliParts Medical, LLC
- 3. BioTelemetry, Inc.
  - i. BioTelemetry Care Management, LLC
    - a. Telcare Medical Supply, LLC
    - b. Telcare, LLC
  - ii. BioTelemetry Research Japan G.K. (Japan)
  - iii. Braemar Manufacturing, LLC
    - a. BioTelemetry Technology ApS (Denmark)
  - iv. Cardiac Monitoring Holding Company, LLC
    - a. LifeWatch GmbH (Switzerland)
      - i. LifeWatch Technologies, Ltd. (Israel)
        - 1. Card Guard Europe BV (Netherlands)
          - a. LifeWatch Corp. (73.46%)
            - I. LifeWatch Services, Inc.
        - 2. LifeWatch Corp. (26.54%)
          - a. LifeWatch Services, Inc.
  - v. Cardiocore Lab Limited (UK)
  - vi. Cardiologs Technologies, Inc.
  - vii. CardioNet, LLC
    - a. BioTel INR, LLC
  - viii. Geneva Healthcare, LLC
- 4. Blue Willow Systems LLC
- 5. Discus Holdings, LLC
  - i. Discus Dental, LLC
  - ii. Discus International, LLC
    - a. Discus Dental Canada, LLC
- 6. Electrical Geodesics LLC
  - i. Cerebral Data Systems, Inc. (CDS)
- 7. Intact Vascular, Inc.
- 8. Philips CS Corporation
  - i. Capsuletech, Inc.
- 9. Philips Healthcare Informatics, Inc.
- 10. Philips Image Guided Therapy Corporation
  - i. Cardioprolific Inc.
  - ii. Crux Biomedical, LLC
  - iii. Spectranetics LLC
    - a. SPNC Australia Pty Ltd (Australia)
  - iv. Volcano Atheromed, Inc.
- 11. Philips Medical Systems (Cleveland), Inc.
- 12. Philips Medical Systems MR, Inc.
  - i. Philips DS North America LLC

- 13. Philips North America LLC
  - American Color & Chemical, L.L.C.
  - ii. ATL Ultrasound, Inc.
    - a. Philips Ultrasound LLC
      - i, ATL International LLC
  - iii. Philips Electronics North America Foundation
  - iv. Philips Electronics Realty, LLC
  - v. Philips Medical Systems Export, Inc.
  - vi. Philips MPEG Inc.
  - vii. Philips Project Management, LLC
- 14. Philips Oral Healthcare, LLC
- 15. Philips RS North America Holding Corporation
  - i. Philips RS North America LLC
    - a. Australian Pharmacy Sleep Solutions Pty Ltd (Australia)
    - b. Respironics California, LLC
    - c. Respironics Colorado, Inc.
    - d. Respironics Logistics Services, LLC
    - e. Respironics Novametrix, LLC
      - i. Emergences Medicales et Technologies (France) (70%)
    - f. Western Biomedical Technologies Limited (Ireland)
      - i. Respironics (Ireland) Limited (Ireland)
- 16. Philips Semiconductors Inc.
- 17. Remote Diagnostics Technologies LLC
- 18. Respiratory Technologies, Inc.
- 19. Tomtec Corporation
- 20. TR Management Company, LLC
- 21. U.S. Philips Corporation
- 22. Vesper Medical, Inc.
- 23. VISICU, Inc.
- 24. VitalHealth Software Corp.
- 25. Wellcentive LLC
  - i. Wellcentive QR, LLC

# COUNTY OF NASSAU

# CONSULTANT'S, CONTRACTOR'S AND VENDOR'S DISCLOSURE FORM

1. Name of the Entity: Philips Healthcar	e a division of Philips North An	erica LLC		
Address: 222 Jacobs street, 3rd floor	\_b^		-	
City: Cambridge	State/Province/Territory:	MA	Zip/Postal Code:	02141
Country: US				
2. Entity's Vendor Identification Number:	13-3429115			
3. Type of Business: Ltd. Liability Co	(specify)			
4. List names and addresses of all principals; partners and limited partners, all corporate of liability companies (attach additional sheets in the liability companies).	officers, all parties of Joint Vent	n the Board of Di ures, and all mer	rectors or comparable nbers and officers of li	body, all mited
5. List names and addresses of all shareholde the individual shareholders/partners/member this section. If none, explain.	ers, members, or partners of th ers. If a Publicly held Corporatio	e firm. If the sha on, include a cop	reholder is not an indiv y of the 10K in lieu of c	vidual, list completing
Philips Holdings USA, Inc., is the sole member	er of Philips North America LLC	, owning 100% o	f Philps North America	LLC
6. List all affiliated and related companies an a separate disclosure form for each affiliated disclosure shall be updated to include affiliat performance of the contract.	or subsidiary company that ma	ay take part in th	ne performance of this	contract. Such
see attached				

1 File(s) uploaded: Associated Entities Report 20231103.pdf

7. List all lobbyists whose services were utilized at any stage in this matter (i.e., pre-bid, bid, post-bid, etc.). If none, enter "None." The term "lobbyist" means any and every person or organization retained, employed or designated by any client to influence - or promote a matter before - Nassau County, its agencies, boards, commissions, department heads, legislators or committees, including but not limited to the Open Space and Parks Advisory Committee and Planning Commission. Such matters include, but are not limited to, requests for proposals, development or improvement of real property subject to County regulation, procurements. The term "lobbyist" does not include any officer, director, trustee, employee, counsel or agent of the County of Nassau, or State of New York, when discharging his or her official duties.

	Are there lobbyists involved in this matter? YES [ ] NO [X]
	(a) Name, title, business address and telephone number of lobbyist(s):
	(b) Describe lobbying activity of each lobbyist. See below for a complete description of lobbying activities.
	(c) List whether and where the person/organization is registered as a lobbyist (e.g., Nassau County, New York State):
	ON: This section must be signed by a principal of the consultant, contractor or Vendor authorized as a signatory of the irpose of executing Contracts.
	ed affirms and so swears that he/she has read and understood the foregoing statements and they are, to his/her ue and accurate.
	signed and certified at the date and time indicated by: AURA.HAYS@PHILIPS.COM]
Dated:	01/12/2024 08:46:49 am
Title:	Contract Manager

The term lobbying shall mean any attempt to influence: any determination made by the Nassau County Legislature, or any member thereof, with respect to the introduction, passage, defeat, or substance of any local legislation or resolution; any determination by the County Executive to support, oppose, approve or disapprove any local legislation or resolution, whether or not such legislation has been introduced in the County Legislature; any determination by an elected County official or an officer or employee of the County with respect to the procurement of goods, services or construction, including the preparation of contract specifications, including by not limited to the preparation of requests for proposals, or solicitation, award or administration of a contract or with respect to the solicitation, award or administration of a grant, loan, or agreement involving the disbursement of public monies; any determination made by the County Executive, County Legislature, or by the County of Nassau, its agencies, boards, commissions, department heads or committees, including but not limited to the Open Space and Parks Advisory Committee, the Planning Commission, with respect to the zoning, use, development or improvement of real property subject to County regulation, or any agencies, boards, commissions, department heads or committees with respect to requests for proposals, bidding, procurement or contracting for services for the County; any determination made by an elected county official or an officer or employee of the county with respect to the terms of the acquisition or disposition by the county of any interest in real property, with respect to a license or permit for the use of real property of or by the county, or with respect to a franchise, concession or revocable consent; the proposal, adoption, amendment or rejection by an agency of any rule having the force and effect of law; the decision to hold, timing or outcome of any rate making proceeding before an agency; the agenda or any determination of a board or commission; any determination regarding the calendaring or scope of any legislature oversight hearing; the issuance, repeal, modification or substance of a County Executive Order; or any determination made by an elected county official or an officer or employee of the county to support or oppose any state or federal legislation, rule or regulation, including any determination made to support or oppose that is contingent on any amendment of such legislation, rule or regulation, whether or not such legislation has been formally introduced and whether or not such rule or regulation has been formally proposed.

# PHILIPS NORTH AMERICA LLC

# U.S. Associated Entities Report

Company Name         Federal Tax         Pumber           American Color & Chemical, L.L.C.         13-3990810         Re           1 Mount Vernon Street         em         em           Lockhaven, PA 17745         91-2163010         Ho           ATL International L.C.         91-2163010         Ho           22100 Bothell Everett Highway         En         En           ATL Ultrasound, Inc.         13-4017931         En           22100 Bothell Everett Highway         me           Bothell, WA 98021         me         an           Bothell, WA 98021         an         ac			
ical, L.L.C. 13-3990810 lighway 13-4017931	Purpose	Parent(s)/Ownership%	Common Business Entity Officials or Principal Owners <sup>1</sup>
91-2163010	Remediation of environmental sites	Philips North America LLC (100%)	Paul Cavanaugh, Ling Liu, Joseph E. Innamorati, Irma I. Gomez
13-4017931	Holding company	Philips Ultrasound LLC (100%)	Paul Cavanaugh, Ling Liu, Joseph E. Innamorati, Irma I. Gomez
	Engaged in the high-technology medical systems business. Develops, manufactures, markets and services diagnostic medical ultrasound systems and related accessories and supplies worldwide.	Philips North America LLC (100%)	Paul Cavanaugh, Ling Liu, Joseph E. Innamorati, irma I. Gomez
Philips Electronics North America Foundation 13-2961300 No 222 Jacobs Street Cambridge. MA 02141	Not-for-profit corporation.	Philips North America LLC (100%)	Paul Cavanaugh, Ling Liu, Joseph E. Innamorati, Irma I. Gomez, Philips North America LLC
Ity, LLC 13-3893220	Real estate activities for its parent and other third parties	Philips North America LLC (100%)	Paul Cavanaugh, Ling Liu, Joseph E. Innamorati, Irma I. Gomez, Philips North America LLC
13-3867295	Holding company	Koninklijke Philips N.V. (100%)	Paul Cavanaugh, Ling Liu, Joseph E. Innamorati, Irma I. Gomez
Is Export, Inc. 20-0446444	Sales of products to Latin America	Philips North America LLC (100%)	Paul Cavanaugh, Ling Llu, Joseph E. Innamorati, Irma I. Gomez, Philips North America LLC
13-3916988	Holds Philip's investment in MPEG LA, L.L.C. (a joint licensing	Philips North America LLC (100%)	Paul Cavanaugh, Ling Liu, Joseph E. Innamorati, Irma I. Gomez, Philips North

Company Name	Federal Tax	Purpose	Parent(s)/Ownership%	Common Business Entity Officials or Principal
	Number			Owners <sup>1</sup>
Cambridge, MA 02141		organization formed by various		America LLC
		cos. Including Philips in the field		
		of MPEG patents).		
Philips North America LLC	13-3429115	Manufacture and sale of	Philips Holding USA Inc. (100%)	Paul Cavanaugh, Ling Liu, Joseph E.
222 Jacobs Street		healthcare, lighting and		Innamorati, Irma I. Gomez, Philips Holding
Cambridge, MA 02141		consumer lifestyle products and		USA Inc.
		solutions		
Philips Project Management, LLC	46-3750141	Managing contractor licensing	Philips North America LLC (100%)	Paul Cavanaugh, Ling Liu, Joseph E.
222 Jacobs Street				Innamorati, Irma I. Gomez, Philips North
Cambridge, MA 02141				America LLC
Philips Ultrasound LLC	91-0895332	Manufacturing, sales and	ATL Ultrasound, Inc. (100%)	Paul Cavanaugh, Joseph E. Innamorati,
22100 Bothell Everett Highway		servicing of medical ultrasound		Irma I. Gomez
Botheil, WA 98021		equipment		

Titles for individuals may vary for each entity.

# FORMAL SEALED BID PROPOSAL

STATE OF NEW YORK



# COUNTY OF NASSAU

BIDS WILL BE RECEIVED AND OPENED AT OFFICE OF PURCHASING, 1 WEST STREET, NORTH ENTRANCE, MINEOLA, NEW YORK 11501 OFFICE HOURS 9 AM - NOON & 1 PM - 4:45 PM

> TELEPHONE 516 571 6103

BID NUMBER 46514-07133-127

Dated: 06/15/23

**BID OPENING DATE** 07/13/23 11:00 A.M. E.D.S.T.

REPUBLICAN NUMBER
ROPUZZUROWE PURCHASING

PREPARE YOUR BID ON THIS FORM USING BLACK INK OR TYPEWRITER

BID TITLE: Cardiac Monitors

**BUYER** 

Anette Sullivan

ALL BIDS MUST BE F.O.B. DESTINATION AND INCLUDE DELIVERY WITHIN DOORS UNLESS OTHERWISE SPECIFIED

THE UNDERSIGNED BIDDER AFFIRMS AND DECLARES THAT HE/SHE HAS CAREFULLY EXAMINED THE ADVERTISED INVITATION FOR BIDS, THE BID TERMS AND CONDITIONS, AND DETAILED SPECIFICATIONS, AND CERTIFIES THAT THIS BID IS SIGNED WITH FULL KNOWLEDGE AND ACCEPTANCE OF ALL THE PROVISIONS THEREOF AND OFFERS AND AGREES, IF THIS BID IS ACCEPTED WITHIN NINETY (90) DAYS FROM THE BID OPENING DATE TO FURNISH ANY OR ALL THE ITEMS UPON WHICH PRICES ARE HEREINAFTER QUOTED IN THE QUANTITY AND AT THE PRICES BID.

CASH DISCOUNT OF 0 PERCENT WILL BE ALLOWED FOR PROMPT PAYMENT WITHIN 20 BUSINESS DAYS.

THE BIDDER CERTIFIES THAT: (A) THE BID HAS BEEN ARRIVED AT BY THE BIDDER INDEPENDENTLY AND HAS BEEN SUBMITTED WITHOUT COLLUSION WITH ANY OTHER VENDOR OF MATERIALS, SUPPLIES OR EQUIPMENT OF THE TYPE DESCRIBED IN INVITA-TION FOR BIDS, AND (B) THE CONTENTS OF THE BID HAVE NOT BEEN COMMUNICATED BY THE BIDDER, NOR, TO ITS BEST KNOWLEDGE AND BELIEF, BY ANY OF ITS EMPLOYEES OR AGENTS, TO ANY PERSON NOT AN EMPLOYEE OR AGENT OF BIDDER OR ITS SURETY ON ANY BOND FURNISHED HEREWITH PRIOR TO OFFICIAL OPENING OF THE BID.

DELIVERY MADE TO: NCPD EMERGENCY AMBULANCE BUREAU 1490 Franklin Avenue Mineola NY 11501 J. O'Melia 516 573-3161

GUARANTEED Expected\* DELIVERY DATE

210 DAYS AFTER RECEIPT OF ORDER

\*Philips expects to ship Tempus devices on or about March

**EMPLOYERS FEDERAL TAX ID NUMBER 13-3429115** 

TOLL FREE TELEPHONE NUMBER: BIDS MUST BE SIGNED BY PROPRIETOR, PARTNER OR OFFICER AUTHORIZED TO SIGN FOR CORPORATION

NAME OF BIDDER Philips Healthcare

ADDRESS 222 Jacobs Street, 3rd Floor

CITY Cambridge

STATE MA

**ZIP CODE 02141** 

TELEPHONE 914-204-2046

SIGNATURE OF AUTHORIZED INDIVIDUAL

Heather Watts, Proposal Management Leader

PRINT OR TYPE NAME OF SIGNER AND TITLE

IN EXECUTING THIS BID. THE BIDDER WARRANTS THAT THE PRICES SUBMITTED HEREIN ARE NOT HIGHER THAN THOSE OFFEREI TO ANY GOVERNMENTAL OR COMMERCIAL CONSUMER FOR LIKE DELIVERIES. THE PRICES HEREIN SHOULD NOT INCLUDE AN" FEDERAL EXCISE TAXES OR SALES TAXES IMPOSE BY ANY STATE OR MUNICIPAL GOVERNMENT. SUCH TAXES, IF INCLUDED, MUST BE DEDUCTED BY THE BIDDER WHEN SUBMITTING BID. BIDDERS ARE REQUESTED TO ALSO READ THE TERMS AND CONDITIONS.

County Attorney Versus 3/13/24

\_LH\_\_

# **BID TERMS AND CONDITIONS**

- 1. Bids on equipment must be on standard new equipment, latest model, except as otherwise specifically stated in proposal or detailed specification. Where any part of nominal appurtenances of equipment is not described, it shall be understood that all equipment and appurtenances which are usually provided in the manufacturer's stock model shall be furnished.

  2. Bids on materials and supplies must be for new items except as otherwise specifically stated in bid or detailed specifications.

  3. Bidder declares that the bid is made without any connection with any other Bidder, submitting a bid for the same items, and is in all respects fair and without collusion or fraud.
- 6. SAMPLES Samples, when required, must be submitted strictly in accordance with instructions; otherwise bid may not be considered. If samples are requested subsequent to bid opening they shall be delivered within five (5) days of the request for bid to have consideration. Samples must be furnished free of charge and must be accompanied by descriptive memorandum invoices indicating if the Bidder desires their return; also specifying the address to which they are to be returned, provided they have not been used or made useless by tests. Award samples may be held for comparison with deliveries, Samples will be returned at the Bidders risk and expense.
- 7. Award The Director, Office of Purchasing reserves the right before making award to make investigations as so whether or not the items, qualifications or facilities offered by the Bidder meet the requirements set forth berein and are sample and sufficient to insure the proper performance in the event of oward. The Bidder must be prepared, if requested by the Director, to present evidence of experience, ability and financial standing, as well as a statement as to plant, machinery and capacity of the manufacturer for the production and distribution of the material on which he is bidding. Upon request of the Director, successful bidder shall file certification from the manufacturer relative to authorization, delivery, service and guarantees. If it is found that the conditions of the bids are not complied with or that articles or equipment proposed to be lumished do not meet the requirements called for, or that the qualification, financial standing or facilities are not satisfactory, the Director may reject such bids. It is distinctly understood, however, that nothing in the foregoing, shall mean or imply that it is obligatory upon the Director to make any examinations, before award; and it is further understood that, if such examination is made, it in no way relieves the Bidder from fulfilling all requirements and conditions of the bid.
- 8. Awards will be made to the lowest responsible Bidder. Cash discounts will not be a factor in determining awards, except in the bids. Consideration will be given to the reliability of the Bidder, the quantities of the materials, equipment or supplies to be furnished, their conformity with the specifications, the purpose for which required and the terms of delivery.
- The Director reserves the right to reject and all bids in whole or in part and to waive technical
  defects, irregularities and omissions if in his judgment the best interests of the County will
  be served.
- 10. Unless otherwise indicated herein, the Director reserves the right to make award by items, by classes, by group of items, or as a whole.
- 11. DELIVERIES 1 pon failure of the Vendor to deliver within the time specified, or within reasonable time as interpreted by the Director, or failure to make replacement of rejected orticles, when so requested immediately or as directed by the Director, the Director may purchase from other sources to take the place of the item rejected or not delivered. The Director reserves the right to authorize immediate purchase from other sources against rejections on any order when necessary. On all-such purchases, the Vendor agrees to promptly reimburse the County for excess cost occasioned by such purchases. Should the cost be less, the Vendor shall have no claim to the difference. Such purchases will be deducted from order quantity.
- 12. An order may be canceled at the Vendors expense upon nonperformance. Failure of the Vendor to furnish additional surety within ten (10) days from date of requested, shall be sufficient cause for the cancellation of the order.
- 13. When in the determination of the Director, the articles or equipment delivered fail to meet County specifications or, if in the determination of the Director, the Vendor consistently fails to deliver as ordered, the Director reserves the right, to cancel the order and purchase the balance from other sources at Vendor expense.
- 14. Delivery must be made as ordered and in accordance with the bid. If delivery instructions do not appear on order. It will be interpreted to mean prompt delivery. The decision of the Director us to reasonable compliance with delivery terms shall be final. Burden of proof of delay in receipt of order shall rest with the Yendor.
- 15. The County Agencies will not schedule any deliveries for Saturdays, Sundays or Legal Holiday, except commodities required for daily consumption or where the delivery is an emergency, a replacement, or is overdoe, in which event the convenience of the Agency will govern.
- 16. Supplies shall be securely and properly packed for shipment, according to accepted commercial practice, without extra charge for packing cases, reels, bailing or sacks, the containers to remain the property of the agency unless definitely stated otherwise in the 164.
- 17. The Vendor shall be responsible for delivery of supplies in good condition at point of destination. The Vendor shall file all claims with carrier for breakage, imperfections and other losses, which will be deducted from invoices. The receiving Agency will note for the

- 4. PRICES The provisions of the New York State Fair Trade Law (Fed-Crawford Act) and the federal price discrimination law (Robinson-Patman Act) do not apply to purchases made by the County.
- Purchase reserves the right to request successful bidders to post, within one week, security for faithful performance, with the understanding that the whole or any part thereof may be used by the County of Nassau to supply any deficiency that may arise from any default on the part of the Bidder. Such security must meet all the requirements of the County Attorney and be approved by the County Attorney.

benefit of Vendor when packages are not received in good conditions.

- 18.All supplies which are customartly labeled or identified must have securely affixed, thereto, the original un-mutilated label or marking of the manufacturer.
- 19. Billings for deliveries must be rendered on County claim forms.
- 20.Furniture, machines, and other equipment must be delivered, installed and set in place as directed, ready for use unless otherwise specified.
- 21. Deliveries are subject to reweighing at destination by the County and payment will be made on the basis of materials delivered. Normal shrinkage will be allowed in such instances where shrinkage is possible. Short weight shall be sufficient cause for cancellation of order at Vendors expense.
- 22.GUARANTEES BY BIDDER Bidder hereby guarantees: (a) To save the County, its agents and employees harmless from liability of any nature or kind for the use of any copyrighted or un-copyrighted composition, secret process, patented or unpatiented invention, article or appliance furnished or used in the performance hereof of which the Bidder is not the Patentee, assignee or licensee, and to defend any action brought against the County in the name of the County and under the direction of the County Autorney at the sole cost of the Bidder or in the sole option of the Director to pay the cost of such defense to the County. (b) His products against defense material or workmanship and to repair any damages or marring occasioned in transit.
- (c) To furnish adequate protection from damage for all work and to repair damages of any kind, for which he or his workmen are responsible, to the building or equipment, to this own work or the work of other Vendors, or in the opinion of the Director to pay for the same by deductions in payments due under this contract.
- (d) To pay for all permits, licenses and fees and give all notices and comply with all laws ordinances, rules and regulations of the city, village or town in which the installation his to be made, and of the County of Nassau and the State of New York.
- ter fo carry proper insurance in the opinion of the Director, and approved by the County Attorney to protect the County from loss in case of accident, tire and theft.
- (f) That he will keep himself fully informed, of all municipal ordinances and regulations, state and national laws in any manner affecting the work or goods, herein specified, and any extra work contracted for by him, and shall at all times, observe and comply with said ordinances, laws and regulations, including all provisions of the Workmen Compensation and Labor Laws, and shall indemnify and save harmless the County of Nassau and the Nassau County Legislature from loss and liability upon any and all Claims on account of any physical injury to persons, including death, or damage to property and from all cost and expenses in suits which may be brough against the same on account of such injuries irrespective of the actual cost of the same and irrespective of whether the same, shall have been due to the negligence of the Bidder or his agents.
- (g) That the items lumished shall conform to all the provisions of the bid and this warranty shall survive acceptance, or use of any material so furnished.
- th) That all deliveries will not be inferior to the accepted bid sample.
- 23.LABOR LAWS and ANTIDISCRIMINATION. Upon the vendor acceptance hereof, the vendor agrees to comply with Article IX. Section 2 C of the Constitution of the State of New York, Section 220 220a, 220b 220b and 230 of the Labor Law. Section 5 and 12 of the Lien Law. Article 2 of the Uniform Commercial Code, Sections 10k and 109 as well as Article 18 of the General Municipal Law. Section 2218 of the County Government Law of Nassau County. Section 224.2 of the Nassau County, Administrative Code, the provisions of the anti-Discrimination Order of Nassau County, and the vendor shall keep himself fully informed of all additional municipal ordinances and regulations. State and National Laws in any manner affecting this order and the goods or services delivered or rendered in to be delivered or rendered, there under, and shall at all, times observe and comply with said ordinances, laws and regulations at his sole, cost and expense.
- 24. ASSIGNMENT. The contractor is hereby prohibited from assigned, transferring, conveying, subletting or otherwise disposing of this contract or his right, title, or interest therein, or his power to execute such contract, to any other person or corporation without the previous consent in writing of the officer, board or agency, awarding the contract.
- 25. The County of Nassau will not be responsible nor liable for any shipment or delivery of any materials, supplies, or equipment without it's express written instructions or valid Purchase Order.
- 26. No agreements, changes, modifications or alterations shall be deemed effective nor shall the same be binding upon the County onless in writing and signed by the Director, Office of Purchasing or his duly designated representative.

Director, Office of Purchasing

# **DISCLOSURE STATEMENT**

THE NASSAU COUNTY LEGISLATURE REQUIRES THE FOLLOWING INFORMATION PRIOR TO CONSIDERATION FOR AN AWARD.

	AWARD.
thcare, a division of Philips North America LLC	Bidders Name: Philips Healthcare, a div
3rd Floor, Cambridge, MA 02141	Address: 222 Jacobs Street, 3rd Floor, C
Fax No: Email to ed.mackin@philips.com	Telephone No: <u>914-204-2046</u>
Corporation Philips North America is a Limited Liability Company (LLC)	1. State Whether: A Corporation
Individual	Individual
Partnership	Partnersh
GUIDELINES FOR DISCLOSURE	GU
EGISLATURE REQUIRES THE NAMES AND HOME* ADDRESSES OF ALL PRINCIPALS. PROVIDED AS INDICATED BY TYPE OF OWNERSHIP. (PLEASE LIST ALL REQUIRED PARATE SHEET AND ATTACH TO BID.) Pent Structure List."	DISCLOSURE MUST BE PROVIDED
nip/Individual. The Name and Home Address of the Sole Proprietorship/Individual.	1) Sole Proprietorship/Individu
poration. The Name and Home Addresses of all Shareholders, Officers and Directors.	2) Closely Held Corporation.
Corporation. Only the page(s) of the SEC FORM 10-K setting forth the name of all officers and	3) Publicly Traded Corporation directors.
rporation. The Names and Home Addresses of all members, Officer and Directors.	4) Not for Profit Corporation.
e Names and Home Address of all General and Limited Partners.	5) Partnership. The Names a
Company. The Names and Home Addresses of all Members.	6) Limited Liability Company.
Partnership. The Name and Home Addresses of all Members.	7) Limited Liability Partnershi
The Names and Home Addresses of all Joint Ventures.	8) Joint Venture. The Names
S TIERED, YOU MUST ALSO LIST ALL INDIVIDUAL PRINCIPALS OF THE TIERED ENTITY. ICLY TRADED CORPORATIONS THE SEC FORM 10K SUFFICES AND HOME ADDRESSES ARE NOT	*IN THE CASE OF PUBLICLY TRAD
X_LH_	
	Apparent descriptions and a contract of the co
PTO DOSAT MATAGEMENT CEASES	BIDDER SIGN HERE
e Names and Home Address of all General and Limited Partners.  Company. The Names and Home Addresses of all Members.  Partnership. The Name and Home Addresses of all Members.  The Names and Home Addresses of all Joint Ventures.  S TIERED, YOU MUST ALSO LIST ALL INDIVIDUAL PRINCIPALS OF THE TIERED ENTITY.  ICLY TRADED CORPORATIONS THE SEC FORM 10K SUFFICES AND HOME ADDRESSES ARE NO.  X  B. DESTINATION AND INCLUDE DELIVERY WITHIN DOORS UNLESS OTHERWISE SPECIFIED.	5) Partnership. The Names a 6) Limited Liability Company. 7) Limited Liability Partnership 8) Joint Venture. The Names NOTE: IF ANY ENTITY IS TIERED, *IN THE CASE OF PUBLICLY TRAD NECESSARY.  ALL BIDS MUST BE F.O.B. DESTINA

# FORMAL SEALED BID PROPOSAL 25726-06293-111

BIC	OUALIFICATION STATEMENT BIDDER'S NAME: Philips North America LLC					
ADI	DRESS: 222 Jacobs Stre	eet, 3rd Floor, Cambridge, M.	A 02141			
1.	STATE WHETHER:	CORPORATION X	INDI	VIDUAL	PARTNERSHIP	Miles and the second se
	Koninklijke Philips N.V. ( under the supervision o been appointed to supp	OR PARTNERSHIP LIST Royal Philips) is the parent or f an independent Supervisor ort the Board of Managemer key officers together constit	ompany of the Philips Gro y Board (link). Certain key at in the fulfilment of its n	up. Royal Philips has a Boa officers from Functions, B nanagerial duties. The men	rd of Management that usinesses and Markets h bers of the Board of	nave.
,	VICE PRESIDENT		ANALYS .			<u></u>
**************************************	SECRETARY					
	TREASURER	3.334.44.40.44.40.44.40.44.40.44.40.44.40.44.40.44.40.44.40.44.40.44.40.44.40.44.40.44.40.44.40.44.40.44.40.44.40.44.40.44.40.44.40.44.40.44.40.44.40.44.40.44.40.44.40.44.40.44.40.44.40.44.40.44.40.44.40.44.40.44.40.44.40.44.40.44.40.44.40.44.40.44.40.44.40.44.40.44.40.44.40.44.40.44.40.44.40.44.40.44.40.44.40.44.40.44.40.44.40.44.40.44.40.44.40.44.40.44.40.40	MANAGE TO SERVICE THE SERVICE	andranda angula (in-lapa) kilinda (in-lapa) kili	Location Location Commission Comm	
	HAVE YOU FILED A IF SO WHEN? Not to	QUALIFICATION STATE Philips' knowledge	EMENT WITH THE CO	UNTY OF NASSAU? _		
		HAS YOUR ORGANIZAT IR FIRM, EVER FAILED TO WHY?			69/count/69/delicinos	name also required and an account of the control of
6.	IN WHAT OTHER LI	NES OF BUSINESS ARE	YOU OR YOUR FIRM	INTERESTED? <u>N/A</u>		·
	WHAT IS THE EXPE THIS BID?	RIENCE OF THE PRINCI	PAL INDIVIDUALS OF	YOUR ORGANIZATIO	N RELATING TO TH	E SUBJECT
INI	DIVIDUALS NAME Ed Mackin E	PRESENT POSITION MS/Fire Account Manager	YEARS OF EXPERIENCE 21 Years	MAGNITUDE AN TYPE OF WORK Sales		WHAT PACITY upport
8.	Philips currently has had partnership. In addition the United States Food inspection where neces	HAVE YOU INSPECTED of a relationship with Nassau of Philips designs and manufar and Drug Administration, who sary. Medical devices release Evaluation Reports are comp	County Police Departmen ctures its medical systems ich mandates a quality sy ed and marketed by Philip	t since 1999, and we appro in compliance with the O stem covering design and	eciate the opportunity to uality System Regulation manufacturing, including	promulgated by s testing and ance with such a
	ALL BIDS MUST BE F.O	.B. DESTINATION AND IN	<u>CLUDE DELIVERY W</u> ITH	IN DOORS UNLESS OTH	Westernania	FWC 9
	BIDDER SIGN HERE	the Wile	manus, ducidibilità communa e e e e e e e e e e e e e e e e e e e	Proposal Ma	nagement Leader	

TITLE

BIDDER

# FORMAL SEALED BID PROPOSAL 25726-06293-111

BIDDER	TITLE
BIDDER SIGN HERE ALL WAL	Proposal Management Leader
	DE DELIVERY WITHIN DOORS UNLESS OTHERWISE SPECIFIED.
e de la companya della companya della companya de la companya della companya dell	XLH
and belief and are made in good faith, including de	ocument are true, complete and correct to the best of my knowledge ata contained in the Organization's Relevant Experience. A false be grounds for disqualification or termination of any award.
	AGE IF ADDITIONAL SPACE IS NEEDED.
CONTRACT DATE: February 2021	AMAZANNA MARANA
TELEPHONE: (516) 676-2822 CONTACT	PERSON <u>Paul Ditrano</u>
A MARINE AND A MAR	
ADDRESS: 72 Schoolhouse Rd., Glenwood Landing, NY	11547
AL ADMENIATION TO THE ADMINISTRATION OF A MARKET AND A STOCK AS A	
3. REFERENCE'S NAME: Glenwood Fire Co.	
TELEPHONE: (585) 334-4190 CONTACT CONTRACT DATE: .11/2020	PERSON Blake Nelson, Emergency Medical Technician
ADDRESS: 280 Calkins Road, Rochester, NY 14623	SANS THE THE PROPERTY OF THE PROPERTY OF THE
2. REFERENCE'S NAME: CHS Mobile Integrated Healthca	are
	CT PERSON <u>Steve Perrone</u> , Director of the Bureau of Technical Services.  ACT DATE: 9/2004
ADDRESS: 34-11 47th Ave., Long Island City, NY 11101	
1. REFERENCE'S NAME: Fire Department City of New York	ork (FDNY)
NASSAU COUNTY (AND ANY OF ITS AGENCIES) MASSAUTUTED FOR ANY OF THE THREE REQUIRES	AY BE LISTED AS AN ADDITIONAL REFERENCE, BUT MAY NOT BE D REFERENCES.
REFERENCES SHOULD INVOLVE PROJECTS AND/C REFERENCES MUST HAVE HAD DEALING WITH TH COUNTY RESERVES THE RIGHT TO CONTACT ANY	FORM PROVIDING THREE (3) REFERENCES OF PAST PERFORMANCE. OR SERVICE SITUATIONS OF SIMILAR SIZE AND SCOPE TO THIS BID. HE BIDDER WITHIN THE LAST THIRTY-SIX (36) MONTHS. THE Y OR ALL OF THE REFERENCES SUPPLIED FOR AN EVALUATION OF HE RESPONSIBILITY OF THE BIDDER BEFORE THE ACTUAL AWARD OF THE REFERENCE FORM IS REQUIRED.
9. THE CONTRACT, IF AWARDED TO YOU OR YOU NAME AND PRESENT POSITION Ed Mackin, EMS/Fire Account Manager	JR FIRM, WILL HAVE THE PERSONAL SUPERVISION OF WHOM? GIVE

# FORMAL SEALED BID PROPOSAL 25726-06293-111

# IRAN DIVESTMENT ACT COMPLIANCE CERTIFICATION

Pursuant to General Municipal Law Section 103-g, which generally prohibits the County from entering into contracts with persons engaged in investment activities in the energy sector of Iran, the Bidder submits the following certification:

person	s engaged in investment activities in the energy sector of	n man, the blue	der additions the following certificat	Oil	
PLEAS	SE CHECK ONE:				
X	By submission of this Bid, I certify, and in the case of a joint Bid each party thereto certifies as to its own organization, under penalty of perjury, that to the best of my knowledge and belief, that the Bidder is not on the list created pursuant to paragraph (b) of subdivision 3 of Section 165-a of the State Finance Law.				
OR					
	I am unable to certify that the Bidder does not appear to paragraph (b) of subdivision 3 of Section 165-a of the signed statement setting forth in detail why I cannot set	ne State Finance			
		Ath Who			
Dated:	07/10/2023	(Signature o	f Bidder)		
		Print Name:	Heather Watts		
		Print Title	Proposal Management Leader		
		_			
-				х	_LH
`	OYNG MIIGT BE E O D. DESTYNATION AND YNG HDS DEI TUSDY	WITHIN BOOK	HMI ECC OTHEDWICE CRECKERS		
	BIDS MUST BE F.O.B. DESTINATION AND INCLUDE DELIVERY	AATIUTU DOOKS			
BID	DER SIGN HERE HAWAS BIDDER		Proposal Management Leader TITLE		

# FORMAL SEALED BID PROPOSAL 25726-06293-111

X LH

# Appendix EE

# EQUAL EMPLOYMENT OPPORTUNITIES FOR MINORITIES AND WOMEN

Philips does not qualify as a Minority Owned Business; however; Philips has made a concerted effort to continually improve the subcontracting plan for minority, small business, and female owned business in compliance with state and federal laws. It is Philips' intention that a fair proportion of contracts and purchases for material and services are placed with Small Business concerns, Small Disadvantaged Business concerns, Women-Owned Small Business concerns, Historically Underutilized Business Zone Small Business concerns and Veteran-Owned Small/Veteran-Owned Small Disadvantaged Business concerns.

The provisions of this Appendix EE are hereby made a part of the document to which it is attached.

The Contractor shall comply with all federal, State and local statutory and constitutional anti-discrimination provisions. In addition, Local Law No. 14-2002, entitled "Participation by Minority Group Members and Women in Nassau County Contracts," governs all County Contracts as defined by such title and solicitations for bids or proposals for County Contracts. In accordance with Local Law 14-2002:

- (a) The Contractor shall not discriminate against employees or applicants for employment because of race, creed, color, national origin, sex, age, disability or marital status in recruitment, employment, job assignments, promotions, upgradings, demotions, transfers, layoffs, terminations, and rates of pay or other forms of compensation. The Contractor will undertake or continue existing programs related to recruitment, employment, job assignments, promotions, upgradings, transfers, and rates of pay or other forms of compensation to ensure that minority group members and women are afforded equal employment opportunities without discrimination.
- (b) At the request of the County contracting agency, the Contractor shall request each employment agency, labor union, or authorized representative of workers with which it has a collective bargaining or other agreement or understanding, to furnish a written statement that such employment agency, union, or representative will not discriminate on the basis of race, creed, color, national origin, sex, age, disability, or marital status and that such employment agency, labor union, or representative will affirmatively cooperate in the implementation of the Contractor's obligations herein.
- (c) The Contractor shall state, in all solicitations or advertisements for employees, that, in the performance of the County Contract, all qualified applicants will be afforded equal employment opportunities without discrimination because of race, creed, color, national origin, sex, age, disability or marital status.
- (d) The Contractor shall make Best Efforts to solicit active participation by certified minority or women-owned business enterprises ("Certified M/WBEs") as defined in Section 101 of Local Law No. 14-2002, including the granting of Subcontracts.
- (e) The Contractor shall, in its advertisements and solicitations for Subcontractors, indicate its interest in receiving bids from Certified M/WBEs and the requirement that Subcontractors must be equal opportunity employers.
- (f) Contractors must notify and receive approval from the respective Department Head prior to issuing any Subcontracts and, at the time of requesting such authorization, must submit a signed Best Efforts Checklist.
- (g) Contractors for projects under the supervision of the County's Department of Public Works shall also submit a utilization plan listing all proposed Subcontractors so that, to the greatest extent feasible, all Subcontractors will be approved prior to commencement of work. Any additions or changes to the list of subcontractors under the utilization plan shall be approved by the Commissioner of the Department of Public Works when made. A copy of the utilization plan any additions or changes thereto shall be submitted by the Contractor to the Office of Minority Affairs simultaneously with the submission to the Department of Public Works.
- (h) At any time after Subcontractor approval has been requested and prior to being granted, the contracting agency may require the Contractor to submit Documentation Demonstrating Best Efforts to Obtain Certified Minority or Women-owned Business Enterprises. In addition, the contracting agency may require the Contractor to submit such documentation at any time after Subcontractor approval when the contracting agency has reasonable cause to believe that the existing Best Efforts Checklist may be inaccurate. Within ten working days (10) of any such request by the contracting agency, the Contractor must submit Documentation.
- (i) In the case where a request is made by the contracting agency or a Beputy County Executive acting on behalf of the contracting agency, the Contractor must, within two (2) working days of such request, submit evidence to demonstrate that it employed Best Efforts to obtain Certified M/WBE participation through proper documentation.

garanga galakhin 1 (Ali 1 (Ali 1 An	•	
ALL BIDS MUST BE F.	O.B. DESTINATION AND INCLUDE DELIVERY WITHIN DOC	RS UNLESS OTHERWISE SPECIFIED.
BIDDER SIGN HERE	ALA Wike BIDDER	Proposal Management Leader TTTLE
	7	

# FORMAL SEALED BID PROPOSAL 25726-06293-111

- (j) Award of a County Contract alone shall not be deemed or interpreted as approval of all Contractor's Subcontracts and Contractor's fulfillment of Best Efforts to obtain participation by Certified M/WBEs.
- (k) A Contractor shall maintain Documentation Demonstrating Best Efforts to Obtain Certified Minority or Women-owned Business Enterprises for a period of six (6) years. Failure to maintain such records shall be deemed failure to make Best Efforts to comply with this Appendix EE, evidence of false certification as M/WBE compliant or considered breach of the County Contract.
- (I) The Contractor shall be bound by the provisions of Section 109 of Local Law No. 14-2002 providing for enforcement of violations as follows:
  - a. Upon receipt by the Executive Director of a complaint from a contracting agency that a County Contractor has failed to comply with the provisions of Local Law No. 14-2002, this Appendix EE or any other contractual provisions included in furtherance of Local Law No. 14-2002, the Executive Director will try to resolve the matter.
  - b. If efforts to resolve such matter to the satisfaction of all parties are unsuccessful, the Executive Director shall refer the matter, within thirty days (30) of receipt of the complaint, to the American Arbitration Association for proceeding thereon.
  - c. Upon conclusion of the arbitration proceedings, the arbitrator shall submit to the Executive Director his recommendations regarding the imposition of sanctions, fines or penalties. The Executive Director shall either (i) adopt the recommendation of the arbitrator (ii) determine that no sanctions, fines or penalties should be imposed or (iii) modify the recommendation of the arbitrator, provided that such modification shall not expand upon any sanction recommended or impose any new sanction, or increase the amount of any recommended fine or penalty. The Executive Director, within ten days (10) of receipt of the arbitrators award and recommendations, shall file a determination of such matter and shall cause a copy of such determination to be served upon the respondent by personal service or by certified mail return receipt requested. The award of the arbitrator, and the fines and penaltics imposed by the Executive Director, shall be final determinations and may only be vacated or modified as provided in the civil practice law and rules ("CPLR").
- (m) The contractor shall provide contracting agency with information regarding all subcontracts awarded under any County Contract, including the amount of compensation paid to each Subcontractor and shall complete all forms provided by the Executive Director or the Department Head relating to subcontractor utilization and efforts to obtain M/WBE participation.

Failure to comply with provisions (a) through (m) above, as ultimately determined by the Executive Director, shall be a material breach of the contract constituting grounds for immediate termination. Once a final determination of failure to comply has been reached by the Executive Director, the determination of whether to terminate a contract shall rest with the Deputy County Executive with oversight responsibility for the contracting agency.

Provisions (a), (b) and (c) shall not be binding upon Contractors or Subcontractors in the performance of work or the provision of services or any other activity that are unrelated, separate, or distinct from the County Contract as expressed by its terms.

The requirements of the provisions (a), (b) and (c) shall not apply to any employment or application for employment outside of this County or solicitations or advertisements therefore or any existing programs of affirmative action regarding employment outside of this County and the effect of contract provisions required by these provisions (a), (b) and (c) shall be so limited.

The Contractor shall include provisions (a), (b) and (c) in every Subcontract in such manner that these provisions shall be binding upon each Subcontractor as to work in connection with the County Contract.

As used in this Appendix EE the term "Best Efforts Checklist" shall mean a list signed by the Contractor, listing the procedures it has undertaken to procure Subcontractors in accordance with this Appendix EE.

X\_\_\_*LH*\_\_

ALL BIDS MUST BE F.O.B. DESTINATION AND INCLUDE DELIVERY WITHIN DOORS UNLESS OTHERWISE SPECIFIED.

BIDDER SIGN HERE With With

# FORMAL SEALED BID PROPOSAL 25726-06293-111

As used in this Appendix EE the term "County Contract" shall mean (i) a written agreement or purchase order instrument, providing for a total expenditure in excess of twenty-five thousand dollars (\$25,000), whereby a County contracting agency is committed to expend or does expend funds in return for labor, services, supplies, equipment, materials or any combination of the foregoing, to be performed for, or rendered or furnished to the County; or (ii) a written agreement in excess of one hundred thousand dollars (\$100,000), whereby a County contracting agency is committed to expend or does expend funds for the acquisition, construction, demolition, replacement, major repair or renovation of real property and improvements thereon. However, the term "County Contract" does not include agreements or orders for the following services: hanking services, insurance policies or contracts, or contracts with a County contracting agency for the sale of bonds, notes or other securities.

As used in this Appendix EE the term "County Contractor" means an individual, business enterprise, including sole proprietorship, partnership, corporation, not-for-profit corporation, or any other person or entity other than the County, whether a contractor, licensec or any other party, that is (i) a party to a County Contract, (ii) a bidder in connection with the award of a County Contract, or (iii) a proposed party to a County Contract, but shall not include any Subcontractor.

As used in this Appendix EE the term "County Contractor" shall mean a person or firm who will manage and he responsible for an entire contracted project.

As used in this Appendix EE "Documentation Demonstrating Best Efforts to Obtain Certified Minority or Women-owned Business Enterprises" shall include, but is not limited to the following:

- a. Proof of having advertised for bids, where appropriate, in minority publications, trade newspapers/notices and magazines, trade and union publications, and publications of general circulation in Nassau County and surrounding areas or having verbally solicited M/WBEs whom the County Contractor reasonably believed might have the qualifications to do the work. A copy of the advertisement, if used, shall be included to demonstrate that it contained language indicating that the County Contractor welcomed bids and quotes from M/WBE Subcontractors. In addition, proof of the date(s) any such advertisements appeared must be included in the Best Effort Documentation. If verbal solicitation is used, a County Contractor's affidavit with a notary's signature and stamp shall be required as part of the documentation.
- b. Proof of having provided reasonable time for M/WBE Subcontractors to respond to bid opportunities according to industry norms and standards. A chart outlining the schedule/time frame used to obtain bids from M/WBEs is suggested to be included with the Best Effort Documentation
- c. Proof or affidavit of follow-up of telephone calls with potential M/WBE subcontractors encouraging their participation. Telephone logs indicating such action can be included with the Best Effort Documentation
- d. Proof or affidavit that M/WBE Subcontractors were allowed to review bid specifications, blue prints and all other bid/RFP related items at no charge to the M/WBEs, other than reasonable documentation costs incurred by the County Contractor that are passed onto the M/WBE.
- e. Proof or affidavit that sufficient time prior to making award was allowed for M/WBEs to participate effectively, to the extent practicable given the timeframe of the County Contract.
- f. Proof or affidavit that negotiations were held in Best Efforts with interested M/WBEs, and that M/WBEs were not rejected as unqualified or unacceptable without sound business reasons based on (1) a thorough investigation of M/WBE qualifications and capabilities reviewed against industry custom and standards and (2) cost of performance. The basis for rejecting any M/WBE deemed unqualified by the County Contractor shall be included in the Best Effort Documentation.
- g. If an M/WBE is rejected based on cost, the County Contractor must submit a list of all sub-bidders for each item of work solicited and their bid prices for the work.

9

Please see Philips F.O.B Statement on Page 3:

X\_\_\_LH\_\_

ALL BIDS MUST BE F.O.B. DESTINATION AND INCLUDE DELIVERY WITHIN DOORS UNLESS OTHERWISE SPECIFIED.

BIDDER SIGN HERE MANSE

BIDDER

# FORMAL SEALED BID PROPOSAL 25726-06293-111

- h. The conditions of performance expected of Subcontractors by the County Contractor must also be included with the Best Effort Documentation
- County Contractors may include any other type of documentation they feel necessary to further demonstrate their Best Efforts regarding their bid documents.

As used in this Appendix EE the term "Executive Director" shall mean the Executive Director of the Nassau County Office of Minority Affairs; provided, however, that Executive Director shall include a designee of the Executive Director except in the case of final determinations issued pursuant to Section (a) through (l) of these rules,

As used in this Appendix EE the term "Subcontract" shall mean an agreement consisting of part or parts of the contracted work of the County Contractor.

As used in this Appendix EE, the term "Subcontractor" shall mean a person or firm who performs part or parts of the contracted work of a prime contractor providing services, including construction services, to the County pursuant to a county contract. Subcontractor shall include a person or firm that provides labor, professional or other services, materials or supplies to a prime contractor that are necessary for the prime contractor to fulfill its obligations to provide services to the County pursuant to a county contract. Subcontractor shall not include a supplier of materials to a contractor who has contracted to provide goods but no services to the County, nor a supplier of incidental materials to a contractor, such as office supplies, tools and other items of nominal cost that are utilized in the performance of a service contract.

Provisions requiring contractors to retain or submit documentation of best efforts to utilize certified subcontractors and requiring Department head approval prior to subcontracting shall not apply to inter-governmental agreements. In addition, the tracking of expenditures of County dollars by not-for-profit corporations, other municipalities, States, or the federal government is not required.

Prohibition of Gifts. In accordance with County Executive Order 2-2018, the Contractor shall not offer, give, or agree to give anything of value to any County employee, agent, consultant, construction manager, or other person or firm representing the County (a "County Representative"), including members of a County Representative's immediate family, in connection with the performance by such County Representative of duties involving transactions with the Contractor on behalf of the County, whether such duties are related to this Agreement or any other County contract or matter. As used herein, "anything of value" shall include, but not be limited to, meals, holiday gifts, holiday baskets, gift cards, tickets to golf outings, tickets to sporting events, currency of any kind, or any other gifts, gratuities, favorable opportunities or preferences. For purposes of this subsection, an immediate family member shall include a spouse, child, parent, or sibling. The Contractor shall include the provisions of this subsection in each subcontract entered into under this Agreement.

<u>Disclosure of Conflicts of Interest</u>. In accordance with County Executive Order 2-2018, the Contractor has disclosed as part of its response to the County's Business History Form, or other disclosure form(s), any and all instances where the Contractor employs any spouse, child, or parent of a County employee of the agency or department that contracted or procured the goods and/or services described under this Agreement. The Contractor shall have a continuing obligation, as circumstances arise, to update this disclosure throughout the term of this Agreement.

X\_\_\_*LH*\_\_\_

Please see Philips F.O.B Statement on Page 3.

ALL BIDS MUST BE F.O.B. DESTINATION AND INCLUDE DELIVERY WITHIN DOORS UNLESS OTHERWISE SPECIFIED.

BIDDER SIGN HERE WALL

BIDDER

# FORMAL SEALED BID PROPOSAL 25726-06293-111

# INDEMNIFICATION:

Contractor agrees to indemnify and hold harmless County and its agents, officers and employees, from and against any and all losses, costs, expenses (including attorneys' fees and disbursements), damages and liabilities, arising out of or in connection with any acts or omissions of Contractor, its officers, agents or employees, provided, however, that Contractor shall not be responsible for that portion, if any, of a loss that is caused by the negligence of the County; and provided, further, that Contractor shall not be liable for consequential, indirect or special damages. Contractor shall, at County's demand and at County's direction, defend at its own risk and expense any and all suits, actions or legal proceedings which may be brought against County, its agents, officers or employees in for which Contractor is responsible loss EXCEPT TO THE EXTENT PROHIBITED BY APPLICABLE LAW OR REGULATION AND EXCEPT FOR LIABILITY TO THIRD PARTIES FOR THEIR CLAIMS, PHILIPS SHALL NOT BE LIABLE FOR ANY INDIRECT, PUNITIVE, INCIDENTAL, EXEMPLARY, SPECIAL OR CONSEQUENTIAL DAMAGES AND/OR FOR ANY DAMAGES INCLUDING, LOSS OF PROFITS, REVENUE, BUSINESS INTERRUPTION OR USE IN CONNECTION WITH OR ARISING OUT OF THESE CONDITIONS OF SALE, NEGLIGENCE, BREACH OF CONTRACT, AT LAW OR IN EQUITY.

IH**DEFINITIONS**;

- The term "County" as used herein, shall be deemed as reference to the County of Nassau, State of New York.
- The term "Contractor" as used herein, shall be deemed as reference to the successful bidder, vendor, proprietor, partnership, or corporation receiving an award to perform any or all of the services specified herein in accordance with the terms of this agreement.
- The term "agency" as used herein, shall be deemed as the department, division, bureau, office, agency or other Nassau County establishment authorized to receive the service specified herein.
- The term "Director" as used herein, shall be deemed as reference to the Director of the Office of Purchasing.
- The term "Blanket Order" as used herein, shall be deemed as the multiple use pricing agreement as a result of this bid.
- The term "Purchase Order" as used herein, shall be deemed as the single use pricing agreement as a result of this bid.
- The term "complete" as written in this bid must include all equipment, delivery and installation of same in its entirety, as listed in the contract documents, and is to include all supervision, labor, materials, plant equipment, transportation, testing, (if required) incidentals, and other facilities as necessary and/or required to execute all the work as herein specified, or as incidentally required to provide a complete operating installation.

NOTE: INSERT FEDERAL IDENTIFICATION NUMBER IN SPACE PROVIDED ON PAGE 1.

M/WBE, SDVOB and DBE Participation: The County encourages the participation of certified Service-Disabled Veteran-Owned Businesses ("SDVOB"), Minority or Women-Owned Business Enterprises ("M/WBE"), and Disadvantaged Business Enterprises ("DBE") in the bidding process. A Contractor that is certified by New York State or the County as a SDVOB, M/WBE, and/or DBE should include this information in their bid. For more information regarding the County's SDVOB, M/WBE, or DBE programs, please visit the Nassau County Office of Minority Affairs website

# **IMPORTANT**

PRICE MUST BE INSERTED WITH TYPEWRITER OR INK, BIDS MUST BE SIGNED IN INK, TO ASSURE OFFER REACHING IN TIME, YOU ARE URGED TO MAIL YOUR FORMAL SEALED BID EARLY. THIS FORMAL SEALED BID MUST REACH OUR OFFICE BY 11:00 A.M. LATE FORMAL SEALED BIDS WILL NOT BE ACCEPTED.

$X_{-}$	LH	

ALL BIDS MUST BE F.	O.B. DESTINATION	AND INCLUDE DELIVER	<u>RY WITHIN DOORS</u>	UNLESS OTHERWISE SPECI	EIED.
BIDDER SIGN HERE	ghi wites			Proposal Management Leader	٤

# FORMAL SEALED BID PROPOSAL 25726-06293-111

# REQUIRED VENDOR DISCLOSURE FORMS

Prior to the bid opening, the following disclosure forms (the "Disclosure Forms") must be submitted in the Nassau County Vendor Portal at

# https://apex5.nassaucountyny.gov/ords/f?p=312:LOGIN\_DESKTOP:3445712403627:

- a. A duly completed and verified Business History Form, together with a current certified or verified financial statement and/or other commercially reliable written evidence of the bidder's credit, financial standing and capacity to perform in accordance with the terms of the Contract.
- b. All officers, and any individuals who hold a ten percent (10%) or greater ownership interest in the bidder, shall complete and verify the Principal Questionnaire.
- c. The County of Nassau Consultant's, Contractor's and Vendor's Disclosure Form
- d. Additionally, if the bidder utilizes the services of any individual or organization for the purposes of conducting lobbying activities and is awarded the contract, the successful proposer will be required to provide a copy of the <u>Lobbyist Registration and Disclosure Form</u>, completed and verified by that individual/organization.

Philips has completed and certified the above forms in the Nassau County Vendor Portal.

# PLEASE NOTE:

• If a bidder has previously submitted the Disclosure Forms in the Nassau County Vendor Portal, the bidder must ensure that the forms on file in the Portal are current, accurate, and have been recertified within three (3) months prior to the bid opening date. The bidder must also ensure that their response to question 7, and its subparts, on the Consultant's, Contractor's, and Vendor's Disclosure Form is provided in relation to the specific solicitation under consideration.

# PLEASE FILL OUT THE ABOVE FORMS THEY MUST BE FILLED OUT IN THE PORTAL PRIOR TO THE BID OPENING.

X	I.H
	····

ALL BIDS MUST BE F.O.E	I. DESTINATION AND	INCLUDE DELIVERY WITHIN	DOORS UNLESS OTHER)	NISE SPECIFIED

BIDDER SIGN HERE ALL WE

BIDDER

# REQUESTS FOR INFORMATION OR CLARIFICATION

Before bidding, bidders must examine all of the Contract documents, including the specifications, any drawings, and all instructions. If the bidder finds any inconsistency, ambiguity, omission or error in the specifications, drawings, instructions or any other Contract

document, or if the bidder is in doubt as to the meaning of any term or condition of the Contract, the bidder must promptly so notify the **Office of Purchasing** in writing prior to the bid opening. The failure of the bidder to notify the **Office of Purchasing**, prior to the bid opening of any inconsistency, ambiguity, omission or error that the bidder actually found, or that should have been discovered by a reasonably prudent bidder, will preclude and negate acceptance of the bidder's claim.

If the **Office of Purchasing** receives a notification from a bidder of a differing site condition or an inconsistency, ambiguity, omission or error in the Contract documents, the **Office of Purchasing** will, as it deems necessary or desirable, issue a written interpretation or correction to the Contract documents as an amendment to the Contract documents. Any such amendment will be made available electronically to each person that received a copy of the Contract documents as reflected in the records of the **Office of Purchasing**, and any such amendment will also be available at the place where the Contract documents are available for inspection by prospective bidders.

Upon such mailing or delivery, such amendment shall become part of the Contract documents and shall be binding on all bidders, whether or not they have had actual notice of such addendum.

Please note that all bidder requests for information or clarification must be received by the Authority at least 72 hours prior to the bid opening. Any bidder requests for information or issues with the contract documents presented after that time may not be addressed by the Office of Purchasing.

# Ordinance # 153-2018

Pursuant to Ordinance # 153-2018, a bidder that is awarded a contract under this bid is required to pay the County an administrative service charge in accordance with the following schedule:

<u>Administrative</u> Fee
\$0
\$160
\$266
\$533

Philips takes exception and does not agree to pay administrative service fees:

X\_\_\_*LH*\_\_

After an award, the successful bidder(s) will be notified by the Director of Shared Services, or their designee, when payment of the administrative charge is due. Please note, if you are a religious, charitable, nonprofit, or not-for-profit organization, please include this information in your bid for consideration by the Director of the Shared Services to waive the fee.

Please see Philips F.O.B Statement on Page 3.

X\_\_\_*LH*\_\_

ALL BIDS MUST BE F.O.B. DESTINATION AND INCLUDE DELIVERY WITHIN DOORS UNLESS DTHERWISE SPECIFIED.

BIDDER SIGN HERE MANGE

BIDDER

#### FORMAL SEALED BID PROPOSAL 25726-06293-111

LH\_

**SCOPE:** It is the intent of the County of Nassau to properly describe by these specifications and terms an adequate method of providing: Cardiac Monitors.

**AWARD:** Award, if any, will be made to the lowest responsible bidder, who in the opinion of the Director of Purchasing, meets the specifications and qualifications stated herein. The Director of Purchasing reserves the right to make an award be items, groups, or classes of items or as a whole. Awards will be made in accordance with the terms and conditions attached hereto and made part hereof.

**PURPOSE:** The purpose of this bid is to establish a price structure on which items and/or services listed herein will be purchased at once by Purchase Order.

**DELIVERY:** Bidders are required to state guaranteed delivery date in terms of days after receipt of order in the space provided below and on page one. Bidders are cautioned to post realistic delivery dates. Guaranteed delivery dates will be strictly enforced. Must be made within 15 days A/R/O unless stated otherwise below:

#### Delivery expected\* to be made 210 Days A/R/O.

\*Philips expects to ship Tempus devices on or about March 2024.

Delivery shall be made **ONLY** upon receipt of a Purchase Order, or in the case of a Blanket Order, upon receipt of a Direct Purchase Order(s) from a using agency authorized to use the Blanket Order which will be issued to the successful bidder. Purchase Order and Direct Purchase Order shall indicate the destination address. Inside delivery is required on

Bidders agree that all orders shall be effective and binding upon the contractor when PLACED IN THE MAIL addressed to the Contractor at the address shown on the Blanket Order/Purchase Order PRIOR TO MIDNIGHT OF THE FINAL DAY OF CONTRACT.

**BILLING:** Shall be made on County claim forms or Certified Invoices to the individual using County Agency upon completion of deliveries made against applicable Purchase Order(s) or Direct Purchase Order(s).

### NO PARTIAL PAYMENTS WILL BE PAID. IF A CLAIM VOUCHER IS NOT BEING SUBMITTED, THE FOLLOWING CERTIFICATION MUST APPEAR ON THE INVOICE: I HEREBY CERTIFY THAT ALL ITEMS OR SERVICES WERE DELIVERED OR RENDERED AS SET FORTH IN THIS CLAIM; THAT THE PRICES CHARGED ARE IN ACCORDANCE WITH REFERENCED PURCHASE ORDER, DIRECT PURCHASE ORDER OR CONTRACT, THAT THE CLAIM IS JUST, TRUE AND CORRECT: THAT THE BALANCE STATED HEREIN IS ACTUALLY DUE AND OWING AND HAS NOT BEEN PREVIOUSLY CLAIMED; THAT NO TAXES FROM WHICH THE COUNTY IS EXEMPT ARE INCLUDED; AND THAT ANY AMOUNTS CLAIMED FOR DISBURSEMENTS HAVE ACTUALLY AND NECESSARILY BEEN MADE. CLAIMANT NAME DATE BY (SIGNATURE) TITLE \*CLAIM VOUCHERS AND CERTIFIED INVOICES NOT PROPERLY COMPLETED WILL BE RETURNED TO YOU UNPAID\*\*

Vendors may download claim form NIFS560 at the following URL:

http://www.nassaucountyny.gov/agencies/Comptroller/Docs/PDF/ClaimVoucherFormBlank.pdf

	i•		
ALL BIDS MUST BE F.	D.B. DESTINATION AND INC	LUDE DELIVERY WITHIN DOORS UNLESS OTHERWISE SPECIFIED.	
BIDDER SIGN HERE	de si lita	Proposal Management Leader	

TITLE

BIDDER

#### FORMAL SEALED BID PROPOSAL 25726-06293-111

**TOTAL CONSUMPTION:** Total consumption of order awarded may be PLUS/MINUS those quantities without any price change.

INSPECTION: Bidders should be aware of Inspection and Delivery requirements as stipulated.

**PRICE DISCREPANCY**: In the event of a discrepancy between the unit price and the extension price, the unit price will govern.

**RETENTION OF BID:** Vendor is required to make a copy of his completed bid document and applicable attachments. Any purchase orders issued against this bid will refer to the bid and attachments to designate items awarded.

METHOD OF BIDDING: Please submit unit price in the appropriate column.

**ADDITIONAL BIDS:** The County reserves the right, for any un-contemplated additional requirements of extraordinary quantities of particular items to call for new bids, therefore, whenever in the opinion of the Director of the Office of Purchase it is in the best interests of the County of Nassau to do so.

**TAX PROVISION:** Purchases made by the County of Nassau are not subject to State, Local Sales Taxes or Federal Excise Taxes. Federal Exemption #A-109538 State Exemption #EX 7213062C. The County of Nassau is not subject to any Existing "Fair Trade Agreements" and bidders should be governed accordingly.

**SPECIFICATIONS:** Submit complete specifications and illustrations of products offered with the bid. Acceptance of a bid and designation of a manufacturer's catalog description, brand name or number in any Purchase or Blanket Order resulting there-from shall not be construed as qualification of the specifications of this bid or relief there-from, except as specifically stated in the Purchase or Blanket Order.

**PRODUCT IDENTIFICATION:** If a product(s) is identified by a BRAND NAME, a substitute of equal quality, construction, finish, composition, size, workmanship and performance characteristics may be acceptable. In submitting a bid, each bidder warrants that the substitute product being offered is an equal. Bid sheets shall be so noted of the manufacturer's name and brand of the product offered as an equal. If as a result of an award, a delivery is made of a brand or product represented as an equal which is subsequently deemed to be unacceptable, the Contractor shall be required, at his expense, to pick up the rejected item and replace it with brand(s) listed in this bid, or an acceptable equal which will have the approval of the Director.

**PROTECTION FROM CLAIM AGAINST "OR EQUAL":** In the event of any claim by any unsuccessful bidder concerning or relating to the issue of "equal or better" or "or equal", the successful bidder agrees, at his own cost and expense, to defend such claims or claims and agrees to hold the County of Nassau free and harmless from any and all claims for loss or damage arising out of this transaction for any reason whatsoever.

**ALTERNATIVE ITEM:** In submitting a bid on a commodity other than as specified, bidder shall furnish complete data and identification with respect to the alternate commodity he proposes to furnish. Consideration will be given to proposals submitted on alternate commodities to the extent that such action is deemed to serve the best interests of the County. If a bidder does not indicate that the commodity he proposes to furnish is other than as specified, it will be construed to mean that the bidder proposes to furnish the exact commodity as described. Consideration of the alternate shall be at the sole discretion of the Director. MORE THAN ONE (1) BID ON EACH ITEM WILL NOT BE CONSIDERED, UNLESS OTHERWISE SPECIFIED BY THE COUNTY.

Philips reserves the right to enter into good faith negotiation with Nassau County to come to ag	eement on final contract terms.	X <i>LH</i>
Please see Philips F. O. B. Statement on Page 3.		
ALL BIDS MUST BE F.O.B. DESTINATION AND INCLUDE DELIVERY WITHIN DOORS UI BIDDER SIGN HERE HAWK BIDDER	NLESS OTHERWISE SPECIFIED.  Proposal Management Leader TTH F	X <i>LH</i>

### FORMAL SEALED BID PROPOSAL 25726-06293-111

**EQUIVALENT BIDS:** Bidders may offer a product of the same capability, but of different manufacture and model than that specified in this bid. The use of the name of a manufacturer, brand, make or catalog designation is specifying items described herein does not restrict or preclude bidders from offering equivalent or better product bids. Such a designation is used only to indicate the character, quality and minimum performance desired. Equal or better product bids are permissible. A bidder submitting an equal or better product shall, at his own cost and expense be responsible for submitting proof and/or a demonstration of equivalence, compatibility and performance. However, acceptance of an equivalent product shall be strictly at the discretion of the Director. Any omission of the term "or equal" in any specific bid item listing should be disregarded by the bidder. All bidders shall have an absolute right to submit "equivalent" bids notwithstanding any other provision of the bid specifications.

**WARRANTY:** The successful bidder warrants the equipment furnished and all associated equipment against any defects in design, workmanship and materials against failure to operate satisfactorily for one (1) year from the date of acceptance by the using department and/or agency of the equipment, other than defects or failure shown by the Contractor that have arisen solely from accident or abuse occurring after delivery to the Nassau County agency. Contractor agrees to replace any parts, which in the opinion of the user, shall fail from the above reasons.

IMPORTANT NOTES: If a company policy or trade practice requires a different warranty period, the bidder may so state without fear of disqualifications. However, the bidder is cautioned that the length of warranty may, in some cases, be a deciding factor in making an award.

Equipment furnished hereunder shall meet the standards set forth in the Occupational Safety and Health Act of 1970.

BIDDER SHALL STATE WARRANTY PERIOD: The Tempus ALS system comes with a one-year Onsite repair warranty.

NOTE: All warranties take effect only upon written acceptance of equipment by using agency and shall run full term from that point.

BIDDER SHALL INDICATE COST AND TERM OF ANY EXTENDED WARRANTY OPTION, IF AVAILABLE:

Comprehensive Onsite Service Agreement – 4 years of Service after Warranty: \$187,840.00 Performance Assurance (PA) During Warranty – 1 year of Service: \$26,240.00 Unit Exchange – 3 years of Service: 40,560.00

**REDUCTION IN PRICES:** If an award is made, the Contractor agrees, should prices be reduced to the general trade during the requirement period, the County shall receive the benefit of such reduction immediately upon effect. It shall be incumbent upon the Contractor to notify the Purchasing Department of such price reductions.

**NON-ASSIGNMENT:** In accordance with Section 138 of the State Finance Law, the contract may not be assigned by the Contractor or its right, title or interest therein assigned, transferred, conveyed, subjet or otherwise disposed of without the previous consent, in writing, of Nassau County and any attempts to assign the contract without the County's written consent are null and void.

**SAMPLES:** Samples, when required, must be submitted strictly in accordance with instructions **otherwise the bid may not be considered**. If samples are requested subsequent to bid opening, they shall delivered within five (5) business days of the request for the bid to be considered. Samples must be furnished free of charge and must be accompanied by descriptive memorandum indicating if the bidder desires their return, also specifying the address to which they are to be returned, provided they have not been used or made useless by testing. Award samples may be held for comparison with deliveries. Samples will be returned at bidders' request and expense.

Please see Philips F.O.& Statement on Page 3-

X\_\_\_*LH*\_\_

ALL DYNC MILET DE E A D.	DECTINATION AND INCI U	AE DELIVEDY WITHIN MAADG	UNLESS OTHERWISE SPECIFIED

BIDDER SIGN HERE WAS

BIODER

Proposal Management Leader

#### FORMAL SEALED BID PROPOSAL 25726-06293-111

#### NY STATE HEALTH CODE

Section 400.4. a. (4) of the State Health Code calls for the following:

Contractors to perform any services for a medical facility issued an operating certificate or certificate of approval shall include the following language notwithstanding any other provision in this contract, the facility remains responsible for ensuring that any service provided pursuant to this contract complies with all pertinent provisions of Federal, State, and Local statues rules and regulations.

**PRICE PROTECTION:** Bidders are required to state period of price protection (in terms of days) after the bid opening.

### STATE PRICE PROTECTION PERIOD: 90 DAYS AFTER BID OPENING

**INSURANCE AND WORKERS COMPENSATION:** The successful bidder agrees to obtain from an insurance company, authorized to do business in the State of New York, and keep in force during the term of any agreement, a policy of Comprehensive and Commercial, and General Liability Insurance naming the Contractor as an insured, and naming the County of Nassau as an additional insured, including but not limited to the torts and negligence of Contractor's personnel, with a combined minimum single limit of three million dollars (\$3,000,000.00) for bodily injury and property damage for any one occurrence at the Contractor's sole cost and expense. Evidence of insurance may be required prior to Notice of Award or issuance of a Purchase Order.

The Contractor shall comply with all provisions of the Workers' Compensation Law and shall furn current coverage.	istra certificate showing evidence of
	X
PRODUCT LIABILITY INSURANCE: The successful bidder agrees to obtain from an insurance	re company authorized to do business
in the State of New York, and keep in force during the term of an agreement, a policy of Produc objects, with a combined minimum single limit of one million dollars (\$1,000,000.00) for each oc and expense, and shall furnish a certificate showing evidence of current coverage. Evidence of 1	t Liability Insurance, including foreign currence, at the Contractor's sole cost
in the State of New York, and keep in force during the term of an agreement, a policy of Product objects, with a combined minimum single limit of one million dollars (\$1,000,000.00) for each oc	t Liability Insurance, including foreign currence, at the Contractor's sole cost

specifications, as attached and made part of this bid. An arrangement for the inspection of the listed trade-ins can be made by contacting: J. O'Melia at (516) 573-3161.

Philips' bid includes a trade-in allowance of \$92,000.00 (\$2,000.00 per MRx monitor for 46 units).

.The successful bidder shall be responsible for the decontamination(s); as required by Federal Law, preparation, packaging, and shipment of trade-in equipment to the Contractor's facility.

Please see Philips F.O.B Statement on Page 3.

X\_\_\_\_LH\_

ALL BIDS MUST BE F.O.B. DESTINATION AND INCLUDE DELIVERY WITHIN DOORS UNLESS OTHERWISE SPECIFIED.

BIDDER SIGN HERE ALL WAS

BIDDER

Proposal Management Leader

17

### FORMAL SEALED BID PROPOSAL 25726-06293-111

**NEW YORK STATE PRICES:** Bidders must represent and warrant that if they are under contract with New York State for items specified herein, that the price quoted to the County is not higher than the price per unit quoted to New York State for like quantities.

Not applicable; Philips is not under contract with the New York State for items specified herein.

**VENDOR RESPONSIBILITY CRITERIA:** The Director of Purchasing reserves the right before making an award to make investigations as to whether or not the qualifications, services, facilities or items offered by the bidder meet the requirements set forth herein and are ample and sufficient to ensure the proper performance in the event of an award. The bidder must be prepared, if requested by the Director of Purchasing, to present evidence of experience, ability, financial standing, as well as a statement as to plant, machinery, trained personnel and capacity for the rendition of the service on which the vendor is bidding. Upon request of the Director, the successful bidder shall file certification from the manufacturer relative to authorization, delivery, service and guarantees. If it is found that the conditions of the tid a not complied with or that the services or equipment proposed to be furnished do not meet the requirements called for that the qualifications, financial standing, or facilities are not satisfactory, the Director may reject such bids. It is distinctly understood, however, that nothing in the forgoing shall mean or imply that it is obligatory upon the Director make any examinations before an award; and it is further understood that, if such examination is made, it in no were relieves the bidder from fulfilling all requirements and conditions of the bid.

X\_\_\_\_LH\_\_

### NON-COLLUSIVE BIDDING CERTIFICATION REQUIRED BY SECTION 139-D OF THE STATE FINANCE LAW

BY SUBMISSION OF THIS BID, BIDDER AND EACH PERSON SIGNING ON BEHALF OF BIDDER CERTIFIES, AND IN THE CASE OF A JOINT BID, EACH PARTY THERETO CERTIFIES AS TO ITS OWN ORGANIZATION, UNDER PENALTY OR PERJURY, THAT TO THE BEST OF HIS/HER KNOWLEDGE AND BELIEF:

- [1] The prices of this bid have been arrived at independently, without collusion, consultation, communication, or agreement for the purposes of restricting competition, as to any matter relating to such prices with any other Bidder or with any competitor;
- [2] Unless otherwise required by law, the prices which have been quoted in this bid have not been knowingly disclosed by the Bidder and will not knowingly be disclosed by the Bidder prior to opening, directly or indirectly, to any other Bidder or to any competitor; and
- [3] No attempt has been made or will be made by the Bidder to induce any other person, partnership or corporation to submit or not to submit a bid for the purpose of restricting competition.

A BID SHALL NOT BE CONSIDERED FOR AWARD NOR SHALL ANY AWARD BE MADE WITH [1], [2], [3] ABOVE HAVE NOT BEEN COMPLETE WITH; PROVIDED HOWEVER, THAT IF IN ANY CASE THE BIDDER(S) CANNOT MAKE THE FOREGOING CERTIFICATION, THE BIDDER SHALL SO STATE AND SHALL FURNISH BELOW A SIGNED STATEMENT WHICH SETS FORTH IN DETAIL THE REASONS THEREFORE:

[AFFIX ADDENDUM TO THIS PAGE IF SPACE IS REQUIRED FOR STATEMENT]

Subscribed to under pe	enalty of perjury under the laws of the S	tate of New York,		
This10	day of July	, 2023	as the act and deed of said Corporation	or
Partnership.				
Identifying Data	<b>富</b> 元			
Potential Contractor	or:	***************************************		
Address:				
222 Jacobs Street, 3rd	Floor, Cambridge, MA, 02141			
Telephone: <u>914-204</u>	-2046	Title:	Fire/EMS Account Manager	
If applicable, respo	onsible Corporate Officer			
Name Heather Wa	itts	Title	Proposal Management Leader	
が Signature:	VAS		Sign Hav	
mgrideorer			Sign Her	Ġ
FAILURE	•	1 AND SIGN IN APPROI	PRIATE PLACE MAY RESUL BID.	T IN
P <del>lease see Philips F.O.</del> .	B Statement on Page 3.		X <i>LH</i> _	
ALL BIDS MUST B	E F.O.B. DESTINATION AND INCLU	DE DELIVERY WITHIN DOORS	UNLESS OTHERWISE SPECIFIED.	
BIDDER SIGN HE	RE ALL WE		Proposal Management Leader	
	BIDDER		7771 F	

### FORMAL SEALED BID PROPOSAL 25726-06293-111

#### GENERAL INSTRUCTIONS: All bidders must adhere to the following conditions:

As per New York State Municipal Law 103, no exception can be taken to any material term and/or condition of this bid with the exception of any warranties as presented in this bid for the specific commodity or service required.

Any language in any proposal or document submitted by a bidder as part of their bid that is accepted by the County of Nassau cannot be in conflict with any material term and/or condition relevant to this bid with the exception of any warranties or the specifications of the commodity of service required by this bid. If there is any conflict between the bidder's terms and conditions and the terms and conditions of this bid shall govern.

Bidders must insert **FEDERAL IDENTIFICATION NUMBER** in the space provided on page one of this bid.

Late Formal Sealed Bids will NOT be accepted. Bidders are urged to mail bids early to assure delivery on time. Bids must be received by 11:00 A.M. on the bid opening date.

Prices <u>MUST</u> be inserted with <u>TYPEWRITER OR INK</u>. Entries with <u>WHITE OUT</u>, <u>CROSS-OUTS OR LIFT-OFF TAPE</u> <u>MUST</u> BE INITIALED or that entry will be disqualified.

Bidders should submit bid with unit price in the appropriate column on bid pages or forms attached hereto. In the event of a discrepancy between the unit price and the extension, the unit price shall govern. Bidders shall submit one (1) original bid document and all applicable attachments. Any order issued against this bid will refer to the bid and attachments to designate items awarded. Bidders agree that all, Direct Purchase Orders and/or Purchase Orders shall be effective and binding upon the Contractor when place in the mail, addressed to the Contractor at the address shown on the Direct Purchase Order or the Purchase Order.

Bidders MUST state manufacturer's name and catalog number of each item bid.

#### ABSOLUTELY NO MINIMUM ORDERS shall be applied to this bid.

Purchases made by Nassau County are not subject to State or Local Sales Tax or Federal Excise Taxes.

Federal Exemption Number: A-109538 State Exemption Number: EX 7213062C

Inside (receiving dock) delivery is required on all orders.

--- Oblig C O O Ctatamant on Dage 3

The rights and obligations of the parties under this agreement shall be governed by the laws of the State of New York.

Bids are hereby solicited for the commodities and/or services specified herein which are to be delivered and/or performed at the locations indicated, and in strict accordance with all specifications, terms and conditions attached hereto and made part hereof.

Bid document must be signed by proprietor, partner or corporate officer.

The clauses contained in these bid forms set forth the wishes of the County of Nassau in regard to the purchase and/or services required. However, the Director reserves the right to waive irregularities, omissions, or other technical defects if, in its judgment, the best interest of the County of Nassau will be served accordingly.

Bidders may take exception to paragraphs of the bid under a separate cover letter to be attached to this bid, indicating the specific bid page, paragraph and the exception(s). In any event, the decision of the Director will be final.

Qualification statement **MUST BE COMPLETED** and submitted with bid. See page 4 for further details

Similard Son Andrew 1 2 445 (great great g
THE NAME AND PARTY AS A SECTIONATION AND THE INCIDENT WITHOUT AND ADDRESS OF ATHERISTICS CHECIFTED

ALL BIDS MUST BE F.O.B. DESTINATION AND INCLUDE DELIVERY WITHIN DOORS UNLESS OTHERWISE SPECIFIED.

BIDDER SIGN HERE Proposal Management Leader

BIDDER

20

TITLE

X LH

#### FORMAL SEALED BID PROPOSAL 25726-06293-111

**IMPORTANT NOTE:** The Director reserves the right to accept or reject any and all bids, or separable portions of offers, and waive technicalities, irregularities, and omissions if the Director determines the best interests of the County of Nassau will be served. The Director, in his sole discretion, may accept or reject illegible, incomplete or vague bids and his decision shall be final. A conditional or revocable bid which clearly communicates the terms or limitations of acceptance may be considered and contract award may be made in compliance with the bidder's conditional or revocable terms in the offer. Prior to award, the Director reserves the right to seek clarifications, request bid revisions, or to request any information deemed necessary for proper evaluation of bids from all bidders deemed to be eligible for contract award. Failure to provide requested information may result in rejection of the bid.

#### **EVALUATION:**

The Director of the Office of Purchasing (hereinafter known as the Director) reserves the right before making award to make investigations as to whether or not the items, qualifications, services or facilities offered by the Bidder meet the requirements set forth herein and are ample and sufficient to insure the proper performance in the event of an award. The Bidder must be prepared, if requested by the Director, to present evidence of experience, ability and financial standing, as well as a statement as to plant, machinery, trained personnel and capacity for the rendition of the service on which he his bidding. Upon request of the Director of Purchasing, successful bidder shall file certification from the manufacturer relative to authorization, delivery, service and guarantees. If it is found that the conditions of the bids are not complied with or that the services or equipment proposed to be furnished do not meet the requirements called for, or that the qualifications, financial standing or facilities are not satisfactory, the Director may reject such bids. It is distinctly understood, however, that nothing in the foregoing shall mean or imply that it is obligatory upon the Director to make any examinations before award; and it is further understood that, if such examination is made, it in no way relieves the Bidder from fulfilling all requirements and conditions of the bid.

Contractor shall retain complete and accurate records and documents related to this Agreement for six (6) years following the later of termination or final payment. Such records shall at all times be available for audit and inspection by the County.

Governing Law — Consent to Jurisdiction and Venue; Governing Law. Unless otherwise specified in this Agreement or required by Law, exclusive original jurisdiction for all claims or actions with respect to this Agreement shall be in the Supreme Court in Nassau County in New York State and the parties expressly waive any objections to the same on any grounds, including venue and forum non conveniens. This Agreement is intended as a contract under, and shall be governed and construed in accordance with, the Laws of New York State, without regard to the conflict of laws provisions Thereof

Please see Phillips F.O.B Statement on Page 3.

X\_*LH*\_\_\_\_

ALL BIDS MUST BE COD	DESTINATION AND	INCLUDE DELIVERY WITH	TN BOODS HALFES	OTHERWICE COSCIETED
ALL BLUS MUST BE F.U.E	), DESTINATION AND	THACKONE DEFTACK LANTIL	コリ レンしべつ ひりにこうご	O LUCKAATSE SECCIETED.

21

### SPECIFICATIONS: Cardiac Monitors as per specs or equal

Item # Description	Oty	Unit Price	Total Price
Please also reference our attached Formal Quotation for full pricing details, to	erms and conditions.		
CARDIAC MONITOR / DEFIBRILLATOR SPECS			
#1 PHILIPS TEMPUS PRO CARDIAC MONITOR W/ PRINTER B73 EMS US PKG7 CO2 XT & QT REAL TIME LICENSE E04 INSEEGO 4G DONGLE KIT M04 SPCO FACTORY LICENSE INCLUDE TRADE IN CREDIT FOR 48 MRX UNITS See Trade In Clause, if interested in an inspection	50 units:	<u>\$22,310.65</u>	<u>\$1,115,532.50</u>
#2 PHILIPS TEMPUS LS MANUAL DEFIBRILLATOR	50 units:	<u>\$6,745.00</u>	\$337,250.00
#3 PHILIPS TEMPUS LS-MANUAL ELECTRODES – ADULT	2000 units:	<u>\$34.79</u>	\$69,580.00
#4 PHILIPS TEMPUS LS ELECTRODES-PEDIATRIC	100 units:	\$39.05	\$3,905.00
#5 MASIMO RAINBOW SPCO PROBE DCI ADULT-CLIP 3FT	60 units:	<u>\$710.00</u>	\$42,600.00

<u>Please see Philips F.O.B Statement on Page 3.</u>

X\_\_\_*LH*\_\_\_

ALL BIDS MUST BE F.O.B. DESTINATION AND INCLUDE DELIVERY WITHIN DOORS UNLESS OTHERWISE SPECIFIED.

BIDDER SIGN HERE ALL WILL

BIDDER

Proposal Management Leader

TITLE

### FORMAL SEALED BID PROPOSAL 25726-06293-111

#6 MASIMOSET SPO2 PROBE M-LNCS DMI ADT RESUABLE SENSOR	100 units:	<u>\$273_35</u>	\$27,335.00
#7 MASIMOSET SPO2 PROBE M-LNCS DCI-P PED 3FT – CLIP	60 units:	<u>\$259.15</u>	\$15,549.00
#8 MASIMO RAINBOW SPCO CBL M-LNCS EMS 25-PIN 4FT	10 units:	\$276,90	\$2,769.00
#9 PHILIPS TEMPUS PRO 3 LEAD ECG CABLE (AAMI) 8FT	10 units:	<u>\$152.65</u>	\$1,526.50
#10 PHILIPS TEMPUS 4 LEAD ECG TRUNK CABLE (AAMI) 8FT	10 units:	\$233.59	\$2,335.90
#11 PHILIPS TEMPUS 6-LEAD ECG MODULAR CABLE (AAMI) 8FT	10 units:	\$168.98	\$1,689.80
#12 PHILIPS TEMPUS REUSABLE NIBP CUFF - LARGE ADULT	150 units	<u>\$56.09</u>	\$8,413.50
#13 PHILIPS TEMPUS REUSABLE NIBP CUFF – ADULT	100 units	<u>\$41.18</u>	\$4,118.00
#14 PHILIPS TEMPUS REUASBLE NIBP CUFF – CHILD	150 units	\$36.92	\$5,538.00
#15 PHILIPS TEMPUS NIBP HOSE 8FT	10 units	<u>\$52.54</u>	\$525.40
#16 PHILIPS TEMPUS PRO LITHIUM-ION BATTERY	10 units	<u>\$447.30</u>	\$4,473.00
#17 PHILIPS TEMPUS LS BATTERY	10 units	\$390.50	\$3,905.00
#18 PHILIPS TEMPUS BATTERY CHARGER	5 units	\$184.60	<u>\$923.00</u>
#19 PHILIPS TEMPUS 2-CORE BATTERY CHARGER CABLE-US	5 units	<u>\$37.63</u>	<u>\$188.15</u>

Please-see Philips F.O.B-Statement on Page 3.

X\_\_LH\_\_\_\_

ALL BIDS MUST BE F.O.B. DESTINATION AND INCLUDE DELIVERY WITHIN DOORS UNLESS OTHERWISE SPECIFIED.

BIDDER SIGN HERE MANS

BIDDER

Proposal Management Leader

BIDDER SIGN HERE WALLS

#### FORMAL SEALED BID PROPOSAL 25726-06293-111

#20 PHILIPS TEMPUS PRO SMARTMOUNT	50 units	\$1,207.00	\$60,350.00
#21 PHILIPS TEMPUS PRINTER PAPER GRID 110MM (BOX 10)	50 units	<u>\$48.28</u>	\$2,414.00
#22 INTELLISPACE CORSIUM REACHBAK (NA)	50 units	<u>\$568.00</u>	<u>\$28,400.00</u>
#23 1 YEAR ONSITE WARRANTY	50 units	<u>\$0.71</u>	<u>\$35.50</u>
#24 PHILIPS CONNECTED CARE SERVICE AGREEMENT COVERING ALL TEMPUS PRO UNITS B04 COMPREHENSIVE ONSITE A12 4 YEARS OF SERVICE (AFTER FIRST YEAR)	1 unit	\$ <u>187</u> .840.00	<u>\$187,840.00</u>
#25 PHILIPS CONNECTED CARE SERVICE AGREEMENT FOR ALL 50 TEMPUS PRO UNITS A09 1 YEAR OF SERVICE CO2 PA DURING WARRANTY	1 unit	\$26,240.00	<u>\$26,240.00</u>
#26 PHILIPS CONNECTED CARE SERVICE AGREEMENT FOR ALL 50 TEMPUS LS UNITS A11 3 YEARS (AFTER FIRST 2 YEARS) B02 UNIT EXCHANGE	1 unit	\$40,560.00	<u>\$40,560.00</u>
#27 MASIMO RAINBOW SPCO DCIP PED 3FT - CLIP	1 unit	<u>\$816.50</u>	<u>\$48,990.00</u>
Grand Total For Lines 1- 27 \$2,042,986.25			
If equal items are offered, please indicate the line #, manufactor	urer, model and in	dude specifications b	pelow.
	What has closed the control of the c	Commence of the Commence of th	
Alle March Control of the Control of			жения алимания предолжения предолжения предолжения предолжения предолжения предолжения предолжения предолжения
		approximate supplements and	
Please see Philips F.O.B Statement on Page 3.			X <i>LH</i>
ALL BIDS MUST BE F.O.B. DESTINATION AND INCLUDE DELIVERY	<u>WITHIN DOORS UN</u>	LESS OTHERWISE SPEC	<u>lfied</u> .

BIDDER

Proposal Management Leader

### **Formal Quotation**

Document number: 2301348919 Date of issue: 07/06/2023

Item	Product and Description	Quantity UoM		Price/Unit	Amount Currency: USD
40	989706010050	100 PCE	List Price	55.00/1 PCE	5,500.00
	Tempus LS Electrodes-Pediatric		Dollar Commit Disc. (29%)		-1,595.00
	UPC code: 5060472441942		Cash Price Net Amount	39.05/1 PCE	3,905.00
	Old material number: 1-3021 Commodity code (HS/HTS): 9018906400		Credit Card Price Net Amount	39.83/1 PCE	3,983.10
50	989706000611	60 PCE	List Price	1,000.00/1 PCE	60,000.00
	Masimo Rainbow DCI Adult-Clip 3ft		Dollar Commit Disc. (29%)		-17,400.00
	UPC code: 843997004855		Cash Price Net Amount	710.00/1 PCE	42,600.00
	Old material number: 1-2086 Commodity code (HS/HTS): 90229020		Credit Card Price Net Amount	724.20/1 PCE	43,452.00
60	989706000631	100 PCE	List Price	385.00/1 PCE	38,500.00
	MasimoSET M-LNCS DBI Adt Reusable Sensor		Dollar Commit Disc. (29%)		-1.1,165.00
	UPC code: 843997003698		Cash Price Net Amount	273.35/1 PCE	27,335.00
	Old material number: 1-2089 Commodity code (HS/HTS): 90229020		Credit Card Price Net Amount	278.82/1 PCE	27,881.70
70	989706000721	60 PCE	List Price	365.00/1 PCE	21,900,00
	MasimoSET M-LNCS DCI-P Ped 3ft - Clip		Dollar Commit Disc. (29%)		-6,351.00
	UPC code: 843997003209 Old material number: 1-2124		Cash Price Net Amount	259.15/1 PCE	15,549.00
	Commodity code (HS/HTS): 90229020		Credit Card Price Net Amount	264.33/1 PCE	15,859.98
80	989706010120	10 PCE	List Price	390.00/1 PCE	3,900.00
	Masimo rainbow Cbl M-LNC5 EMS 25-Pin 4ft		Dollar Commit Disc. (29%)		-1,131.00
	UPC code: 843997013420 Old material number: 1-2267		Cash Price Net Amount	276.90/1 PCE	2,769.00
	Commodity code (HS/HTS): 9018906400		Credit Card Price Net Amount	282.44/1 PCE	2,824.38
90	989706000531	10 PCE	List Price	215.00/1 PCE	2,150.00
	Tempus Pro 3 Lead ECG Cable (AAMI) 8ft		Dollar Commit Disc. (29%)		-623.50
	UPC code: 5060472440211		Cash Price Net Amount	152.65/1 PCE	1,526.50
	Old material number: 1-2058 Commodity code (HS/HTS): 8544429090		Credit Card Price Net Amount	155.70/1 PCE	1,557.03
100	989706000901	10 PCE	List Price	329.00/1 PCE	3,290.00
	4 Lead ECG Trunk Cable (AAMI) 8ft		Dollar Commit Disc. (29%)	000 4	-954.10
	UPC code: 5060472441195 Old material number: 1-2177		Cash Price Net Amount Credit Card Price Net Amount	233.59/1 PCE	2,335.90
	Ord material number: 1-21//		Credit Card Price Net Amount	238.26/1 PCE	2,382.62

PMSNA-Customer Service SPS Americas 222 Jacobs St Cambridge, MA 02141-2296 Via ACH/EFT: Payee: Philips Healthcare Bank: Bank of America Account#: 3750202223 ABA#: 1110-0001-2



### **Formal Quotation**

Document number: 2301348919 Date of issue: 07/06/2023

ltem	Product and Description	Quantity UoM		Price/Unit	Amount Currency: USD
	Commodity code (HS/HTS): 8544429090				
110	989706000921 6-Lead ECG Modular Cable (AAMI) 8ft UPC code: 5060472441218	10 PCE	List Price Dollar Commit Disc. (29%)	238.00/1 PCE	2,380.00 -690.20
	Old material number: 1-2179 Commodity code (HS/HTS): 8544429090		Cash Price Net Amount Credit Card Price Net Amount	168.98/1 PCE 172.36/1 PCE	1,689.80 1,723.60
120	989706000241 Reusable NIBP Cuff - Large Adult	150 PCE	List Price Dollar Commit Disc. (29%)	79.00/1 PCE	11,850.00 -3,436.50
	UPC code: 10840935103912 Old material number: 1-1003 Commodity code (H\$/HT\$): 9018199530		Cash Price Net Amount Credit Card Price Net Amount	56.09/1 PCE 57.21/1 PCE	8,413,50 8,581.77
130	989706000231 Reusable NIBP Cuff - Adult	100 PCE	List Price Dollar Commit Disc. (29%)	58.00/1 PCE	5,800.00
	UPC code: 10840935103899 Old material number: 1-1002 Commodity code (HS/HTS): 9018199530		Cash Price Net Amount Credit Card Price Net Amount	41.18/1 PCE 42.00/1 PCE	-1,682.00 4,118.00 4,200.36
140	98970600025 <b>1</b> Reusable NIBP Cuff - Child	150 PCE	List Price Dollar Commit Disc. (29%)	52.00/1 PCE	7,800.00
	UPC code: 10840935103875 Old material number: 1-1004 Commodity code {H\$/HT\$}: 9018199530		Cash Price Net Amount Credit Card Price Net Amount	36.92/1 PCE 37.66/1 PCE	-2,262.00 5,538.00 5,648.76
<b>1</b> 50	989706000571 NIBP Hose 8ft	10 PCE	List Price Dollar Commit Disc. (29%)	74.00/1 PCE	740.00
	Old material number: 1-2074 Commodity code (HS/HTS): 3917330000		Cash Price Net Amount Credit Card Price Net Amount	52.54/1 PCE 53.59/1 PCE	-214.60 525.40 535.91
160	989706000421 Tempus Pro Lithium-ion Battery <b>UPC code:</b> 5060472440297	10 PCE	List Price Dollar Commit Disc. (29%)	630.00/1 PCE	6,300.00 -1,827.00
	Old material number: 1-2051 Commodity code (HS/HTS): 8507600020		Cash Price Net Amount Credit Card Price Net Amount	447.30/1 PCE 456.25/1 PCE	4,473.00 4,562.46
1.70	989706001101 Tempus LS Battery	10 PCE	List Price Dollar Commit Disc. (29%)	550.00/1 PCE	5,500.00 -1,595.00

PMSNA-Customer Service SPS Americas 222 Jacobs St Cambridge, MA 02141-2296

Via ACH/EFT: Payee: Philips Healthcare Bank: Bank of America Account#: 3750202223 ABA#: 1110-0001-2



### **Formal Quotation**

Document number: 2301348919 Date of issue: 07/06/2023

Item	Product and Description	Quantity UoM		Price/Unit	Amount Currency: USD
	Old material number: 1-3011		Cash Price Net Amount	390.50/1 PCE	3,905.00
	Commodity code (HS/HTS): 8507600020		Credit Card Price Net Amount	398.31/1 PCE	3,983.10
180	989706000271	5 PCE	List Price	260.00/1 PCE	1,300.00
	Battery Charger		Dollar Commit Disc. (29%)		-377.00
	Old material number: 1-1012		Cash Price Net Amount	184.60/1 PCE	923.00
	Commodity code (HS/HTS): 8504409580		Credit Card Price Net Amount	188.29/1 PCE	941.46
190	989706000891	5 PCE	List Price	53.00/1 PCE	265,00
	2-Core Battery Charger Cable - US		Dollar Commit Disc. (29%)		-76,85
	Old material number: 1-2161		Cash Price Net Amount	37.63/1 PCE	<b>188</b> ,15
	Commodity code (H\$/HT\$): 85444290		Credit Card Price Net Amount	38.38/1 PCE	191.91
200	989706001071	50 PCE	List Price	1,700.00/1 PCE	85,000.00
	Tempus Pro SmartMount		Dollar Commit Disc. (29%)	•	-24,650.00
	UPC code: 5060472441256		Cash Price Net Amount	1,207.00/1 PCE	60,350,00
	Old material number: 1-2244 Commodity code (HS/HTS): 9018199560		Credit Card Price Net Amount	<b>1,231</b> .14/1 PCE	61,557,00
210	989706000961	50 PCE	List Price	68.00/1 PCE	3,400.00
	Tempus Printer Paper Grid 110mm (Box 10)		Dollar Commit Disc. (29%)		-986.00
	UPC code: 15060472441147		Cash Price Net Amount	48.28/1 PCE	2,414.00
	Old material number: 1-2187 Commodity code (HS/HTS): 90229020		Credit Card Price Net Amount	49.25/1 PCE	2,462.28
220	989706010005	50 PCE	List Price	800.00/1 PCE	40,000.00
	IntelliSpace Corsium ReachBak (NA)	* * * * ***	Dollar Commit Disc. (29%)	000,0071102	-11,600,00
	Old material number: 5-2071		Cash Price Net Amount	568.00/1 PCE	28,400.00
	Commodity code (HS/HTS): 49070090		Credit Card Price Net Amount	579.36/1 PCE	28,968.00
230	989803207791	50 PCE	List Price	1.00/1 PCE	50.00
	1-year Onsite Warranty		Dollar Commit Disc. (29%)	·	-14.50
			Cash Price Net Amount	0.71/1 PCE	35.50
			Credit Card Price Net Amount	0.72/1 PCE	36.21
240	890416 Connected Care Service Agreement	1 PCE	List Price	234,800.00/1 PCE	234,800.00
	B04 Comprehensive Onsite	1 PCE		0.00/1 PCE	0.00
	A12 4 Years of Service	1 PCE		0.00/1 PCE	0.00
	TOOK OF TOMES OF SALEVICE	71.00		0.00/1 PCE	0.00

PMSNA-Customer Service SPS Americas 222 Jacobs St Cambridge, MA 02141-2296 Via ACH/EFT: Payee: Philips Healthcare Bank: Bank of America Account#: 3750202223 ABA#: 1110-0001-2



### **Formal Quotation**

Document number: 2301348919 Date of issue: 07/06/2023

item	Product and Description	Quantity UoM		Price/Unit	Amount Currency: USD
			Dollar Commit Disc. (20%)		-46,960.00
	,		Cash Price Net Amount	187,840.00/1 PCE	187,840.00
			Credit Card Price Net Amount	191,596.80/1 PCE	191,596.80
250	890416	1 PCE	List Price	32,800,00/1 PCE	32,800.00
	Connected Care Service Agreement				
	A09 1 Year of Service	1 PCE		0.00/1 PCE	0.00
	CO2 PA During Warranty	1 PCE	v	0.00/1 PCE	0.00
			Dollar Commit Disc. (20%)		-6,560.00
			Cash Price Net Amount	26,240.00/1 PCE	26,240.00
			Credit Card Price Net Amount	26,764.80/1 PCE	26,764.80
260	890416 Connected Care Service Agreement	1 PCE	List Price	50,700.00/1 PCE	50,700.00
	A11 3 Years of Service	1 PCE		0.00/1 PCE	0.00
	BO2 Unit Exchange	1 PCE		0.00/1 PCE	0.00
	boz om Exchange	1102	Dollar Commit Disc. (20%)	0.00/11 CL	-10,140.00
			Cash Price Net Amount	40,560.00/1 PCE	40,560.00
			Credit Card Price Net Amount	41,371.20/1 PCE	41,371.20
270	989706000841	60 PCE	List Price	1,150.00/1 PCE	69,000.00
270	Masimo Rainbow DCIP Ped 3ft - Clip	50 1 52	Dollar Commit Disc. (29%)	w/1150.00/ 11 01	-20,010,00
	UPC code: 843997004862		Cash Price Net Amount	816.50/1 PCE	48,990.00
	Old material number: 1-2137		Credit Card Price Net Amount	832.83/1 PCE	49,969.80
	Commodity code (HS/HTS): 90229020			·	•
			Total Cash Price Net Amount		2,042,986.25
			Total Credit Card Price Net Amount		2,083,845.98

<sup>\*</sup>The above indicates net prices that are each associated with a payment method. Philips will invoice Customer, and Customer will pay the net price that corresponds to the payment method that Customer elected in its purchase order or signed quote. Prior to invoice, Customer may modify the payment method by providing Philips with an amended purchase order that reflects the new payment method and the corresponding price.

Philips Healthcare is pleased to inform you that financing of its products and services is available to qualified applicants. To obtain more information contact Philips Medical Capital @ 866-513-4PMC.

The discount quoted herein is/are a combination of the Purchase Agreement Discount and a Special Negotiated Discount.

MD Buyline -- Please be aware that MD Buyline utilizes Philips current list prices as the basis of calculation for discount comparisons. If you are a customer utilizing a GPO contract with fixed pricing, it is likely that the list price on this quotation is based on an older published price list, and may

PMSNA-Customer Service SPS Americas 222 Jacobs St Cambridge, MA 02141-2296 Via ACH/EFT: Payee: Philips Healthcare Bank: Bank of America Accountil: 3750202223 ABA#: 1110-0001-2



### **Formal Quotation**

Document number: 2301348919 Date of issue: 07/06/2023

be considerably less than the current list pricing that MD Buyline uses in its analysis. As such, the MD Buyline discount recommendation may be higher than the Philips offering for your particular purchase. If you have a question, please ask your Sales Representative for clarification. Should you have concerns or want additional information relative to how discount comparisons are calculated at MD Buyline, please call your analyst at MD Buyline.

All work is scheduled within normal working hours; Monday through Friday, 8 a.m. to 5 p.m. excluding Philips

holidays.

All pricing is based on travel zones 1-3. For travel zones beyond 1-3, consult your Philips sales rep for alternate pricing.

It is the customers responsibility to provide Philips with

the access necessary to complete the quoted work in a

continuous start to finish manner.

Excessive delays and multiple visits will result in additional charges.

All prices are based upon 'adequate access' to work areas that are free from obstruction.

If it is determined, during the implementation that asbestos removal is required; Philips will suspend performance until the Customer remediates the asbestos.

Philips will work with the customers staff to reduce the downtime during the system transition.

#¢

Products are for USA end-use only. Taxes, if applicable, are not included unless noted but will be added to the invoice. The Purchase Order must reference the Quote Number and your Purchase Agreement. Please indicate your requested delivery date and your preference, if any, to accept and pay for partial shipments. If this quote includes Value-Added Services, they may be invoiced separately. Additional sold training must be completed within twelve months of delivery/installation. System cabling, if included, is specified at the standard grade unless noted otherwise.

This quote specifically excludes Licensing & Permit Fees, Prevailing Wage Compensation and Union Labor.

IMPORTANT NOTICE: Health care providers are reminded that if the transactions herein include or involve a loan or a discount (including a rebate or other price reduction), they must fully and accurately report such loan or discount on cost reports or other applicable reports or claims for payment submitted under any federal or state health care program, including but not limited to Medicare and Medicaid, such as may be required by state or federal law, including but not limited to 42 CFR 1001.952(h).

If a Premier or Vizient group purchasing organization Contract # is listed above, this Formal Quotation (Quotation) and any related accepted purchase order (PO) are subject to the terms and conditions of such Premier or Vizient Contract #, as well as Philips Terms and Conditions of Sale posted at http://www.usa.philips.com/healthcare/about/terms-conditions ("Philips Terms"). If a Contract # is listed above with no reference to Premier or Vizient, this Quotation and any related accepted PO are subject to the terms and conditions of such Contract #. If no specific Contract # is listed above, this Quotation and any related accepted PO are subject to Philips Terms.

This Quotation contains confidential and proprietary information of Philips Healthcare and is intended for use only by the customer whose name appears on this Quotation. It may not be disclosed to third parties without prior written consent of Philips Healthcare.

Save time and effort on your next order.

Try online ordering!

The Philips Healthcare Store has many of the consumables and supplies you order as a healthcare professional. Check out the store today; it's easy to register!

http://www.patientcare.shop.philips.com/

PMSNA-Customer Service SPS Americas 222 Jacobs St Cambridge, MA 02141-2296 US Via ACH/EFT: Payee: Phillips Healthcare Bank: Bank of America Account#: 3750202223 ABA#: 1110-0001-2



### **Formal Quotation**

Document number: 2301348919 Date of issue: 07/06/2023


Please send purchase orders via email, fax or mail to:

Email: Healthcare.Orders@philips.com

Fax: 1-800-947-3299

Philips Healthcare A division of Philips North America LLC 414 Union St, 2nd Floor Nashville, TN 37219





# Monitor/defibrillator system Modular form-factor

Tempus ALS, US specifications



### Bid Attachments

### Formal Quotation

### **Formal Quotation**

Document number: 2301348919 Date of issue: 07/06/2023

Sold to (94043217):

Nassau County Police Department 1490 Franklin Ave MINEOLA NY 11501-4818 UNITED STATES Last updated: 07/06/2023 19:03:23 Expiration date: 09/19/2023

Our contact details Account Manager: Ed Mackin Telephone: 914-204-2046

Incoterms: CIP MINEOLA

Payment terms: Within 30 Days Due Net

ltem	Product and Description	Quantity UoM		Price/Unit	Amount Currency: USD
10	867422	50 PCE			
	Tempus Pro, Printer				
	B73 EMS US Pkg7	50 PCE		29,400,00/1 PCE	1,470,000.00
	CO2 ST & QT Real Time License	50 PCE		525.00/1 PCE	26,250.00
	E04 Inseego 4G Dongle Kit	50 PCE		690.00/1 PCE	34,500.00
	M04 5pCO Factory License .	50 PCE		3,400.00/1 PCE	170,000.00
			Gross amount	34,015.00/1 PCE	1,700,750.00
	UPC code: 5060472442925		Dollar Commit Disc. (29%)	, ,	-493,217.50
			Trade-in Allowance		-92,000.00
			Cash Price Net Amount	22,310.65/1 PCE	1,115,532,50
			Credit Card Price Net Amount	22,756.86/1 PCE	1,137,843.15
20	989706001681	50 PCE	List Price	9,500.00/1 PCE	475,000.00
	Tempus LS Man Defibrillator		Dollar Commit Disc. (29%)		-137,750.00
	UPC code: 7613365002737		Cash Price Net Amount	6,745.00/1 PCE	337,250.00
	Old material number: -3020 Commodity code (H5/HT\$): 9018906400		Credit Card Price Net Amount	6,879.90/1 PCE	343,995.00
30	989706010040	2,000 PCE	List Price	49.00/1 PCE	98,000.00
	Tempus LS-Manual Electrodes-Adult		Dollar Commit Disc. (29%)	13100/11/01	-28,420.00
	UPC code: 5060472441959		Cash Price Net Amount	34.79/1 PCE	69,580.00
	Old material number: 1-3020 Commodity code (HS/HTS): 9018906400		Credit Card Price Net Amount	35.49/1 PCE	70,971.60

PMSNA-Customer Service SPS Americas 222 Jacobs St Cambridge, MA 02141-2296 IN Via ACH/EFT: Payee: Philips Healthcare Bank: Bank of America Account#: 3750202223 ABA#: 1110-0001-2



### **Detailed Specifications**

Here are the responses -

- 1) Vendor to provide a statement regarding FCPA \$62M settlement; to be addressed in an AI memo
- Philips puts in very elaborate efforts through its compliance programs to prevent non-compliance. When Philips is confronted with non-compliance it always follows up with appropriate remediation and / or the imposition of disciplinary measures. Information on Philips' compliance program can be found in its Annual Report (section 6.6) as well as information on the number of remedial measures (section 12.5.1).

More specifically in relation to the mentioned settlement (see press release link below), Philips undertook a thorough internal investigation into the matter, supported by third-party experts, and took remedial measures. Philips has substantially invested in adherence to the General Business Principles through the deployment and enhancement of various compliance policies, procedures, controls, and awareness programs, which are regularly reviewed and updated. To address the concerns raised by the SEC, we have taken appropriate actions against employees, distributors, and sub-dealers that were subject to the allegations of tender irregularities in China. This includes disciplinary measures against employees such as termination and warnings, additional training and management meetings. With regard to third parties, this includes termination and blacklisting of distributors and sub-dealers and additional due diligence screening on partners. Furthermore, we have implemented the China Compliance Program ('CCP') which has been presented to the SEC as part of the settlement discussions. Philips will continue to update the SEC in the reports we are required to submit up to May 2025 on the basis of which the SEC can monitor and assess whether Philips' policies and procedures are reasonably designed to detect and prevent violations of the FCPA and other applicable anti-corruption laws (par. 22-a-d of the SEC Order). https://www.philips.com/a-w/about/news/archive/standard/news/press/2023/20230513-philipsstatement-on-recent-settlement-with-the-u-s-securities-and-exchange-commission.html

- 2) Are any of the recalled items included in this bid? If so, vendor to provide a statement in this regard as well, which information also would be included in the Al memo
- None of the recalled items are included in this bid.

Learn more about ISEG

Healthcare & Pharmaceuticals | Product Liability | Corporate Structure | Lawsuits | Health

### Philips to pay \$62 mln to resolve charges it violated US law

Reuters



Q, ≡



The seal of the U.S. Securities and Exchange Commission (SEC) is seen at their headquarters in Washington, D.C., U.S., May 12, 2021. Picture taken May 12, 2021. REUTERS/Andrew Kelly Purchase Licensing Rights [2]

Companies

Law Firms



Koninklijke Philips NV

Follow

WASHINGTON, May 11 (Reuters) - Dutch medical device maker Philips (PHG.AS) will pay \$62 million (56 million euros) to resolve charges it violated the Foreign Corrupt Practices Act over its conduct related to sales of medical equipment to China, the U.S. Securities and Exchange Commission said on Thursday.

#### 2/9/24, 4:17 PM

Philips to pay \$62 mln to resolve charges it violated US law | Reuters

Philips said the settlement related to allegations of "irregularities in the medical device industry" in China between 2014 and 2019, for which it took a provision in the fourth quarter of last year.

"Without admitting or denying the SEC's allegations, Philips will pay a total amount of approximately \$62 million in disgorgement, civil penalties, and pre-judgment interest", the company said in a statement released on Friday.

The U.S. Department of Justice (DoJ) had now closed its parallel inquiry into the matter, the Amsterdam-based company added.

In its 2022 annual report Philips said it had made a provision of 60 million euros regarding SEC and DoJ investigations into alleged tender irregularities it said it was addressing in China, Brazil and Bulgaria.

Advertisement · Scroll to continue

(1 euro = \$1.1008)

Reporting by Rami Ayyub

Our Standards: The Thomson Reuters Trust Principles. 🖰

**Purchase Licensing Rights** 

#### Read Next

Healthcare & Pharmaceuticals

Roche cutting jobs in product development - media

12:23 PM UTC

Public Health

Moderna shares slide on concerns over drop in RSV vaccine efficacy

9:43 PM UTC

Corporate Structure

Bayer CEO says company stands behind glyphosate

9:00 PM UTC

Markets

Astrazeneca says Catalent deal shows need for in-house capacity

February 8, 2024

Learn more about LSEG

Healthcare & Pharmaceuticals | Product Liability | Regulatory Oversight | Regulatory | Approvals

### US FDA says 561 deaths related to Philips machines since 2021

#### Reuters


January 31, 2024 3:57 PM EST - Updated 9 days ago











Signage is seen outside of the Food and Drug Administration (FDA) headquarters in White Oak, Maryland, U.S., August 29, 2020. REUTERS/Andrew Kelly//File Photo Purchase Licensing Rights [\*]

#### Companies

ala ala

Koninklijke Philips NV

Follow

U.S. Food and Drug Administration

Follow

Jan 31 (Reuters) - The U.S. Food and Drug Administration said on Wednesday there have been 561 deaths reported since 2021 related to the use of Philips' (PHG.AS) [2] recalled ventilators and machines for treating obstructive sleep apnea.

The health regulator added that in 2023, between July and September, it received more than 7,000 medical device reports, including 111 reports of deaths related to the use of these machines.

"Philips Respironics received and continues to receive device associated complaints that have subsequently been filed as medical device reports with the U.S. health regulator," the company said.

The FDA said the medical device reports had limitations and the incidence or cause of an event cannot typically be determined from this system alone due to under-reporting of events, inaccuracies and lack of verification that the device caused the events.

Advertisement · Scroll to continue

"Philips investigates all received complaints and allegations of malfunction, serious injury or death...and has found no conclusive data linking these devices and the deaths reported," the company said.

The company faces cases brought by patients who said their health has suffered due to the use of the devices, and also following the outcome of an investigation by the U.S. Department of Justice into the handling of the recall.

 $\mbox{ Advertisement} \cdot \mbox{Scroll to continue}$ 

Earlier this week, Philips said it <u>would not sell</u> new devices to treat sleep apnea in the U.S. in the coming years as it works to comply with a settlement with the FDA. Philips said it had reached what is known as a consent decree that spells out the improvements it needs to make at its Respironics plants in the U.S.

The agreement followed the recall of millions of breathing devices and ventilators used to treat sleep apnea in 2021 because of concerns that foam used to reduce noise from the devices could degrade and become toxic, carrying potential cancer risks.

Reporting by Christy Santhosh and Pratik Jain in Bengaluru; Editing by Krishna Chandra Eluri and Shilpi Majumdar

Our Standards: The Thomson Reuters Trust Principles.

Purchase Licensing Rights

# ntroduction

Tempus ALS is an advanced monitor/defibrillator system, designed to enable prehospital caregivers to deliver care more efficiently.

### Key features

Filth binger of situl signs markening paramotes with manuel swithmoused cardioversitated parameters something in a small Different frim withing used, fow onergy 200 Togshass STE ingitisy retainst peoplange

Small anought to enable new choices in transport and

Long Lettory life (R) 7, facur of moniforing with decidery at 647° tenginese (Temples Per) and 200 shocks with invition anorgy (Temples ES)

When and colid object ingress protocion for anishes escribiaries of with falsing of 1966 for mentor (dens) and scator protocion with ration; of 1965 for defaullator) Phy, in sensor allows roat thing CPR repassionnent and Finables that casumo of all vindingon amore and obedition) or orgin in any object from the sent out of the color of the co

Equiv anexested communications capability orbibles the transmission of althoritical and sites signs data in real-time?

enger delpisky with multiple waveform configuration

Displays Ultravorum and video laryasoscopy timagos on the time coker display utitizing third party utisasoums probes and video larythyoscopy uticoscomes





fauge, fluids, therapies and undergrations (untibly added to the patient record through the Event button on moustor सीमधीन घटन छोठा कि छ। प्राथमधित के उत्तर्धि प्र कार्या नार्य भागकोर झानक्रीमओं क्रिलीख्र क्यांकार Deliathath interferes vie douby tabelled buttons.

## Monitor Alarms

User contigurable visual and auditale atoms Addut pediating and negocate settings, Actistable danns 485 dBA at lin 300 alarm visible indicator lights

Mountos codor 165 nem (6.5°) 540x480 pazels. 130 ktuz dalylapis readebie drypież Defibilition color (45 mm (57") 640x480 prosts

Multiple user saled seble desplay formats


High controst mode, NVC compatible

### Printer

High resolution 4-3) retergrated thremal purior

# On-Screen Trends & Events

traphant and tobular formal fre all vital ages paramoters Summary record of care of things. Brigh, Bereapies, and interwiptions thinyrided



# Tempus LS-Manual<sup>6</sup>

# Manual Defibrillation

P.200] Luser camparable choigs levels (1.10-75-20, 33) 50. At 90, 100, 120, 150, 170 & 200, 13 Three or where them cold ware up - 14 seconds to 200 i Biglissii Trinçakol Experioaliaj (BTE) waseloro foi Rolfshilahon ahd serchenistol (ardioenson Chappainte 9 seconds to 200 Thom and chape कात्री क्राड क्रिक्सिस (मध्येल, नव्यक्तिक Disposably askil and child parts

# Defibriliator ECG Monitoring

ECG inordioring value pads or 3 Lead on fempus Pro-ीर्या स्मरण्यात्री है जाति देवतार हत्या सम्बद्धा किया है Special Dampage 25 milyar 30 innyar 30,750 Hp तस्याष्ट तीएक A runacy 10%

D AN MA 10% on 15 th (higher value apprehen) Fixee and domest mander provided 40 180 ppm 415 5 mmge 20 ms puise width 15%

# Synchronized Cardioversion

alionning also invents to propertionous cielerong after shock Inis term provided Synchronizes to it wave majkers displayed not seemed r fait ins from R weare parek

### CWW Poodback

Optional situation provides on screen freatback of compressions that depot partiquality Auchinis fowelback and on serven norskäpping is provided to insure entablante in ATA/EBC spiriteburs. Aklader bingeling getingen en besigderel lingspiller with a meraler bing propited coffwar bilder

### Tempus Pro

## ECG Monitoring

Common mode rejection. Of distribution, additional filters, erelates pushes, praeche and low and light pack. 3 4 5 raid 12 Lond mountoing via remend oness on electrodes, with indentity leads of dejocation अक्षा एक्ट्रियोगात्क अविधिक्षित्र छित्राधातार स्वतिक म्ड क्षांचे तर U. Northerophyllen, and U. Leadhhamperhalem -51 elevation and depression and OT segment Emphasis y response 0.0% Ke to 175 Mz + 348 Accusery 13%, DC offset 100 mV do Acquisition Sample rate 500 Hz Arthythnan munigoring & aleuns संक्रमा स्टब्स अनुष्ठ अप्राचिताम एक्टिस्ट्राइनास्ट श्रोति संस्थात

### Impedance Respiration Range 1 150 RPM

ACCREASE > A RPM OL + 29, WIRCHOVEL IS DIRECT

## Pulse Oximetry

Actuacy (adult/claid) to moters or loss profusion 2 digits 70 (00% motion 5 digits 70 100% Range 1 100%

Accident frequents) matron to motan and fow perfusion (3.5 digner 2). 100%

Signed strongth made attac

Paylarina pates 0.62 20 t

Employs patented Masters cantone SFT for Inchoopy Perguine at second abley

thes confortable waterprised self for sensor

Pleth Variability ardox (PV)

### Pulse Rate

Arrenary (all ages) its motion \* Salgas mation \$5 digas Pange 25 - 239 bpm

# fotzi hemoglobîn (SpHb g/di)

Accusing (adulty alianty predicting) B 17 gASL 11 gAN Ringe C 35 g/di

# Methersoglabin (SpiMet)

A curacy (adults/infants/pecharics/naconales) | 15% + 3% Remerch 50%

# Carboxyhemogłobin (SpCO)

Ar rimacy (adults/instants/podiatnes) 1 - 40% - 3% निकादर छ न्यु पन्

# Total Chygen Content (SpOC)<sup>s</sup>

Range ti Paul of O /dL of blond

# Non-Invasive Blood Pressure

Cuffs, neonate disposable sizes i 5, miana, child, adult tarpp adult bhigh, cuff hit Probates twee 70 230 miles Мергоме гал*ее 20* 130 инини Achat senae 20 260 mmHr. Accuracy 13 mming



### Capnometry

## Respiration Rate

ACCURICY O 70 BPM +1 BPM, 71 120 BPM+2 BPM, 121 145 Pange 1 40 Breaths Per Minute (BPM)

## Microstream ESCO.

Flow File 90 (425 # flow # 65) infrint. flow nightured Range 0 - 150 remitte

ACHERY O 28 mm/4g · 2 mm/4g 35 450 winkg · 5% of reading · 0.05% per limithy over \$8 mm/4g Uses Ordion Misjoraniami'' fedinology

## Contact Temperature

Persolutions (OT CA 0.3 E. Accordoy (DT C Mewsuperison raign 20 45 C/58 113 F I charage YSI 400 series comparible?

## invasive Pressure

Charmets, 5 (9/V/mm4g Response G 20 Mz.( 1u8) Filters 50 60 Hz notch, Range 99 310 mmHg Experiosole up to 4 chambels the USB module

# frauma Record - Summary Record of Care

Umpao, adomatically updating electronic training record User inentily interface and contribing configurable through separate PC applica

Seas autometic patient record completions Operable with a gloved band

Records at the pussion from device to accompant Record can be whalled as staned with any ePCB system firstight an easy to implement software development for the patient through the echetoris of rister Data can be output as a POF capout

אפנחער הוח לוח ביות היא זיאי איז איזוא האואראים להיה האול אפנה א

# integral Digital Cemera

Sirvany video usage the F-264 algorithm Color 3.2M pixel cumera

Instages are rectuded in the pasient record

(worthour accessories)

### Tempus Pro

Channal Kad Starz C. M&C aden largngoscope mages and

Spirit in Middle

Patennal Interson ultrassent probes genomi purpose 3 B Mills and Imp placement 75 Mils

Citrasound and Video Laryngoscopy<sup>s</sup>

Standafone weight. I livs nominal instituting battery and princis, excluding ID module and accessors, (willing) prince 6.4 lbs.)

At long 300 thooks at 250 J from a fielly charged battery

Operating Time - Tempus LS-Manual

Battery and Power

#42 hours ECG manifeming from a fully charged ballery

Operating feruperature range प १ कि 50 र Rokative fumidity 15% 95% कृतन condensing) operating Altaude - 200 in in 15486 in [ 656 to 180007] and stradge

When and solid object misers protection for anxions enumer to with saleng of 1956 for enginter (clost-smil water protection with rating of 1955 for refull adultor Storage Day of the State of the Fig.

> Al Jessel 10 1/, Frans (display brightness at 60%, ECG 500) EL(1), Joinp v Zahad MRP resery 15 minutes) At inext 11 % Innus (Orghay bogitness at 30% FCG SpD), EICEE remp x 2 not NISP every 15 minites)

Operating Time - Tempus Pro"

# Medical fluctural Equipment, IFC 60600-1-12

Exceeds requirements of Mil. STB BING, 122 m.H.) 36 dietes all contess expressional Excess

Operational shock 40 g per Mil. STD 8405, 6 g per RTC A. DO 160F. Veration Mil. STD RIGG rotary wing (UH, 60 & (H, 47) feet wing (lef purish) fact wing (tarboprop pusin) compartle Wheeled vehicle Ground Vehicle per EN1789

### Mounts and Bags

Machancal and olectionecharis भी भागभार प्रजाना भी भागभार दिया भागि भाग हाजाति के अस्ता स्थान ਮੁਕਾਲੇ ਇਕਾਨਜ਼ ਵਕਤਰਾ ਜ਼ੁਜ਼ਹੀ ਵਕਵੀਗੀਦ ਨੌਕਲਾ, ਬਹੁਕੀਕੀਦ

# Physical Dimensions

Physical Denominants

Tempus L5-Manual

Standalane size 200 mm (79°) wade v 164 (66°) high x 22 (28°) sieng, cube 142° (excluding mas dist)

Standaforn weight 4 3 fbs. with battery

Standahane sye (panjer model) 263 mai (10.37) water s. 216 ajia (8.57) high x. 102 mai (3.97) deep. cube 3467

Environment - Tempus L5-Manual and Tempos Pro

# Tempus LS-Martual and Tempus Pro

Authorite equipment, RTCA (no. 1800s, 2010) section 21 cart M

Cossis Safety 20 g per DO1608 Sec 7 Cat B

Power Supply - Tempus LS-Manual and Tempus Pro

Small size 133 x 60 7 x 41 mm (5 24" x 2.39" x 162") Rated 90 - 264 Vac. 47 - 440 Hz massavers 0 6.A.

Vehicle artigities 11-27 Vint, available

Opmonel external battery chargers

External Charger

Recturection, usor replaceable lithius and bottony

Charge blace 3 hours to 90%"

Ap to 14 figure with thattery seasing mode activators Battery - Tempus LS-Manual and Tempus Pro-

# ntelliSpace Corsium licence options

# Intellispace Corsium ReachBak intence

All machinal moratoring dates, what state 14 Gs. Sommany Record of Caro, and images, are bostsomitised to reall another Pransmiss ID Lead ECO in new Tribe and acquires 10 seconds of all ID Paxies

Privides 10.4 end ECS analysis and measurement tents on the transmitted VCG FEG review results can be sent tack to the Terribus Pro-

intellispace Corsium acia licance\* provide extension than of arrives

Tryngius Pho sporator can as knowledge E.C. results and

Provider 12 Lead ECG analysis and measureniem tools on Tempore Prolitiser cast transmit to Lond ECGs SET PRIMITED FOR

Also transmits basic vitals recorded at the trace of the

transmitted ECG

# Communications

### integral Stuetooth

their for communication with the device's ancestainer Version VZEDR class 2

## Voice Communications

Compatible with mistary heardwise (Poster I therafor etc.) Votes compute stions provided by an optional wired or

Von enthreel is full dupley with low bandwidth utilization WIFEGES BURDONN PERIOSET (1) Abos

Ven extransement en real-breez

## image Communications

insiges are evend from the Templass, can be amont sted with test celefts, shapes and grapitics which can be sent back.

ए प्रकार जिल्लामा प्रति। प्रकल् प्रसामाधिक है। स्था पिस्

Control Manufacture and Control Manufacture in Control Manufacture (Approximate Property Control Manufacture )
 Control Manufacture (Approximate Manufacture )
 Control Manufacture )
 Control Manufacture (Approximate Manufacture )
 Control Manufacture )
 Cont

The control of the state of the

Anderson and Antonia in the organization of the Control of the Order of Antonia in Anna and Anna a

integral Ethernet

Compatible with Inmascaf, BGAN, V SAT and other

i ow bandwirth rompalible (5 little) I AN MANAGER MIGRAMATX

Tompus can connect direct to a radio or via an access point or exitor. Considered the an Ed. Advontage from

Integral USB

2 Cals treet was kern. 115810220

For user with plug- in invasive pressure mortales. CPR server 1558 sticks, video laryngasscope liftersoland

integral Wi-Fi

Uses 128, bit encryption, WPA2 and WFP standards to RU2 8:15/2

Smirt Will Hamagelowit Allows the isor to scan and commed to apalable intractions

## Integral SPS Positioning

Provides, possism via ReachBak and allows, enfortheir sen leaguing of drigs and thompines in the patient revold? Actuary 10 m<sup>3</sup>

# integral 36/65M Cell Phone\*\*

Abin to connect over 3G GPRS privacely (UMTS 950) Band V Hidt's 900/Rand VH UMTS 9500/ Rand II & UMTS 2100/ Beat ii Able to renness survivos US GPRS networks (ISSM 85G. EUSM 900 DCS 1800 8 PCS 1900)




Remote Diagnostic Technologies

Tempus ALS, US

Capture. Connect. Decide

Tempus ALS monitor/defibrillator system with IntelliSpace Corsium



# **Tempus ALS**system in a modular form-factor

ક્ષિમભૂકમન્દ્ર કર્લ્ડ વિસ્તામ કૃષ્ણ જ ત્યારુ છે. 203 કેલ્પ્ર. કામજમાં ભાગ પત્ર કરાક White Fempins Al S you don't novel to Tempar ALS not modern apportable to prehinspillar inspillation and defendables. The application are applications of the preparation of the preparation of the defendance of the prevention of the enterprise of the prevention and Societies in committee of all progressing energy prevention and societies from modellar fempara. ALS section is committeed of all formstats from another and a Tempara LS. Wartuslip professaring derivation and a Tempara LS. Martuslip professaring derivation.

Each deurca car he used to preform in minimier or through burst took soprately. Table device sor insues without sockely when together to stude data. With how systems withing as one Tennar Al Sprontels, a uptquin solution for emergency awdie of perioders. The Temptive Pro-mismuse can be carried on a sheed-deviction While the Temptive U.S. Margard LeftEnhaldories until and light versuath to be stored us first in bage. This index reference policy list in the second carried public equipment to scene-and Americal life second aquipment protective and Americal life second aquipment protective and ancessable.

CHerrang harselling beviefts whate after keeping years central Bready device professional and althaws on fund, this tempers Al's provision a powerful system. That can be despinged across semicate entiminers, responses volleties. In user, the Tempus ALS doot servens allow for promore violability to presentablize research despite it focused on referentiation therapy and the other on patient representing value, reflected that set is opportunities table, against refer promote it moves it shown it show that

With reliable traisants that can be weeked in a tion from the formal throughout the palient poursey without the liend fix additional software on a PC, tablet or stratefrome.

Using exclusive data; conjinunicalina fechinologies—(eopise ALS allows for each time-sloodining of what, wormerins and insiges to Philips intellishace Corount web; has each chincib dashiboeits

Designed will, proverful security probodes, forgus ALS with intelligace Consum data management provides intensive EC measurement damposes and two ways communicative sounders also from to Patient Care Record (RPCR) integration supports inproved accuracy of recomb, and pothers in an entitled contains and supporting in Calabidopids, can samplify and support scalabile deprogrammy and tallutation.


The Tempus ALE, although small, is extremely durable and packed with all the functionality you need.



### Bid Attachments

### Formal Quotation

### **Detailed Specifications**



# Monitor/defibrillator system

**Modular form-factor** 

Tempus ALS, US specifications

# Introduction

Tempus ALS is an advanced monitor/defibrillator system, designed to enable prehospital caregivers to deliver care more efficiently.

#### Key features

Full range of vital signs monitoring parameters with manual, synchronized cadioversion and pacing in a small, highly tobust package.

Utilizes the widely used. low energy 200 J biphasic BTE

Long battery life - 10 ½ bour of monitoring with display at 60% brightness (Tempus Pro) and 300 shocks with Small enough to enable new choices in transport and

Water and solid object ingress protection for austere environments with rating of IPS6 for monitor (dust and water protection with rating of IPS5 for defibrillator)


Plug-in sensor allows real-time CPR measurement and

Enables the capture of all vital signs, images, and electronic records in an easy to use format that can be easily transmitted or shared with other devices and systems

Fully integrated communications capability enables the transmission of allmedical and vital signs data in real-time\*

Large cofor display with multiple waveform configurations

Displays utrasound and video taryngoscopy imagos on the targe color display utilizing third party uttrasound probes and video laryngoscopy accessores."



#### Control Interface

Momfor user interface is provided by a fouch screen and Delibrillator interface is via clearly labelled buttons simple graphically labelled buttons Drugs, fluids, therapies and interventions quickly added to the patient record through the Event button on monitor

#### Monitor Alarms

User configurable visual and audible alarms Adult, pediatric and neonate settings Adjustable alarms ±85 dBA at Im 360" alarm visible indicator lights

#### Display

Monstor - color 165 ram (6.5") 640×480 pixels 130 klux Defibrillator -- color 145 mm (5.7"), 640x480 pixels daylıght readable display

Multiple user-selectable display formats

# High contrast mode, NVG compatible

#### Printer<sup>3</sup>

High resolution 4.3" integrated themsal puniter

On-Screen Trends & Events

Graphical and fabular format for all vital signs parameters. Summary record of care of drugs fluids, therapies and interventions provided

# Tempus LS-Manual<sup>6</sup>

## Manual Defibrillation

1-200 J user configurable energy levels (1 10, 15, 20, 30, 50 )0, 90, 900, 120, 150, 170 & 200 J) Bipbasic Truncated Exponential (BTE) waveform for defibrillation and synchronized cardroversion

Titen to shock from cold start 4th + 15 seconds to 200.1 Charge time 9 seconds to 200.1 from first charge Adult and pediatric modes available Disposable adult and child pads

## Defibrillator ECG Monitoring

ECG monitoring using pack or 3-Lead via Tempus Pro-compatible ECG rable

Heart rate range: 15-300 beats per minute (bpm) +5, Accuracy: ±10% Speed 12.5 mm/sec 25.mm/sec 50.mm/sec

50/50 Hz mains filler

0-200 mA +10% or +5 mA (inghor value applies) Fixed and demand modes provided 40-180 ppm +15% range 20 ms pulse width +5%

## Synchronized Cardioversion

Automatically reverts to asynchronous delivery after shock has been provided Synchronizes to Riwave markers displayed on screen -60 ms from R wave peak

#### CPR Feedback

Audible feedback and on screen messaging is provided to ensure compliance to AHA/ERC guidebnes. Optional plug-in-serieor provides on screen fendback of compressions, rate, depth and quality

AHA/ERC guideline settings can be updated through USB with a manufacturer provided software update

#### **Fempus Pro**

## ECG Monitoring

3 · 4 · 5 · and 12 Lead monitoring via standard snap-on electrodes with automatic leadset detection Heart rate range 30-300 bpm

Input impedance >100 MQ, Dynamic range: +5 mV 4c 12 Lead acquisition, and 12-Lead interpretation Accuracy: +3%, DC offset: +300 mV dc.

Common mode rejection: 95 dB minimum, additional filters Frequency response 0.05 Hz to 175 Hz + 3dB Acquisition Sample rate 500 Hz

metude mains, muscle and low and high pass

ST elevation and depression and QT segment Arriythma monitomig & alarms measurement with alarms

## Impedance Respiration

Ringe 3 - 150 RPM

Accuracy: +2 RPM or +2% whichever is greater

## Pulse Oximetry

Range 1 -- 100%

Accuracy (adults/child) no motion or low perfusion (2 digits 70 100%, motion +3 digits 70 100%)

A citra y (neonate), motion, no motion and low perfusion +3 digits 70, 100%.

Signal strength indicator

Porfusion undex 0.02, 20%

Employs patented Masimo rambow SET technology Responser <1 second delay

Uses comfortable, waterproof soft tip sensor

Pleth Variability Index (PVI)

#### **Pulse Rate**

Accuracy (all ages): no motion \$3 digits, motion \$5 digits Range: 25 - 239 bpm

## Total hemoglobin (SpHb g/dl)

Accuracy (adults/infants/pediatrics) 8 - 17 g/dL + 1 g/dl Range 0 - 25 g/dl

## Methemoglobin (SpMet)<sup>8</sup>

Accuracy (adults/infants/pediatrics/neonates) 1 - 15% ± 1% Range 0 - 99%

## Carboxyhemoglobin (SpCO)<sup>5</sup>

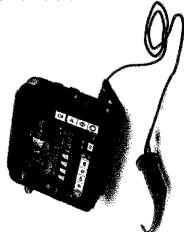
Accuracy (adults/infants/pediatrics) 1 - 40% ± 3% Range 0 - 99.9%

## Total Oxygen Content (SpOC)

Range U 35ml of O /dL of bload

## Non-Invasive Blood Pressure

Cuffs: neonate disposable sizes 1-5; infant. child, adult, large adult, thigh, cuff kit Pediatric range: 20 - 230 mmHg Neonate range, 20-130 immHg Adult range: 20 -- 260 mmHg Accuracy: +3 mmHg



#### Capnometry

## Respiration Rate

Accuracy: 0.70 BPM ±1 BPM, 71-120 BPM ±2 BPM, 121-149 BPM+3 BPM Range: 1 - 149 Breaths Per Minute (BPM)

#### Microstream EtCO,

Flow rate: 50 (42.5 s flow s 65) ml/min, flow measured Range: 0 - 150 mmHg

Accuracy, 0-38 mmHg +2 mmHg, 39-150 mmHg +5% of reading +0.08% per 1 mmHg over 38 mmHg Uses Oridion Microstream"" (echnology

## Contact Temperature

Measurement range: 20 - 45 °C/68 - 113 °F 2 channel YSI 400 series companible?

Resolution; ±0.1 °C/±0.2 °F. Accuracy ±0.1 °C

#### Invasive Pressure<sup>5</sup>

2 channels, 5 yV/V/mmHg, Responser 0-20 Hz (-3 dB) Filtors: 50-60 Hz notch, Range: -99 - 310 mmHg Expandable up to 4 channels via USB module:

# Trauma Record - Summary Record of Care

Unique, automatically updating electronic trauma record User friendly interface and completely configurable Semi-automatic patient record completion through separate PC application

Record can be passed from device to device to accompany through an easy to implement software development kit Record can be emailed or shared with any ePCR system

Operable with a gloved hand

Data can be output as a PDF report Record can be streamed for rest-time decision support the patient through the echelons of care

## Integral Digital Camera

Streams video using the H264 afgurithm (bandwidth dependent)" Color 3 2M pixel camera

lmages are included in the patient record

# Ultrasound and Video Laryngoscopy<sup>5</sup>

Optional Interson ultrasound probes general purpose 3.5 MHz and hije placement 75 MHz.

Optional Karl Storz C-MAC video latyngoscopo imager and single rise blades

## Battery and Power

# Operating Time - Tempus LS-Manual

At least 300 shocks at 200 J from a fully charged battery >12 hours ECG monitoring from a fully charged battery

## Operating Time - Tempus Pron

At least 10 1/4 hours (display brightness at 60%, ECG 5pO ELCO , temp x 2 and NIBP every 15 minutes)

At least 117, hours (display brightness at 30%, ECG, SpO<sub>2</sub>, ECCO, temp x 2 and NIBP every 15 minutes) Up to 14 hours with battery saving mode activated.

# Battery - Tempus LS-Manual and Tempus Pro

Rechargeable, user replaceable trimum ion battery Charge time, 3 hours to 90% " .

# Power Supply - Tempus LS-Manual and Tempus Pro

Small size: 13.3 × 60.7 × 41 mm (5.24" × 2.39" × 1.62") Rated 90 - 264 Vac. 47 -- 440 Hz. maximum 0.6 A Vehicle adaptor 11-27 V dc available?

#### External Charger<sup>5</sup>

Optional external battery chargers

## Physical Dimensions

## Tempus LS-Manual

Standalone size; 200 mm (79") wide x 164 (6.5") high x 72 (2.8") doep, cube 142" (excluding near city) Physical Dimensions

Standalone weight: 4.3 lbs. with battery (without accessories)

#### Tempus Pro

Standalone size (punter model): 263 nm (10 3°) wide x 216 mm (8.5°) high x 102 mm (39°) deep cube 346°

Standalone weight, 7 lbs. nominal including battery and printer, excluding IP module and accessories (without printer 6.4 lbs.)

# Environment - Tempus LS-Manual and Tempus Pro

Relative humidity: 15%- 95% (non-condensing) operating Altitude: -200 m to +5486 m (-656' to +18000') Operating temperature range; 0°C to 50°C

Water and solid object ingress protection for anistere environments with rating of 1966 for monitor (dust and water protection with rating of 1965 for defibrillator. Storage temperature range, 37°C to +73.3°C

# Tempus LS-Manual and Tempus Pro

Airbonne equipment: RTCA DO-160G, 2010 section 21 rat. M. Medical Flectnical Equipment: IEC 60601-1-12

Exceeds requirements of MIL-STD 810G L22 in (4) 2G drops all corners, edges and faces Vibration MIL-STD 810G totary wing (UH-60 & CH-47). Crash Safety: 20 giper DO160E Sec 7 Cat B

Operational shock: 40 g per Mil -51D 810G, 5 g per RTCA DO 160E fixed wing (let profile), fixed wing (turboprop profile) composite wheeled vehicle; Ground Vehicle per EN1789

#### Mounts and Bags

Hard transit cases and saddle bags available

Mechanical and electroniechanical mounts compliant with ground and air (fixed and rotary wing) vehicles available:

# IntelliSpace Corsium licence options

# IntelliSpace Corsium ReachBak licences

All medical monitoring data, what signs, ECGs Summary Record of Care and images are fransmitted in real-time

Transmits 12-Lead ECG in real-time and acquires 10 seconds of all 12-Leads Provides 12-Lead ECG analysis and measurement tools on

Tempus Pro operator can acknowledge ECG results and provide estimated time of arrival ECG review results can be sent back to the Tempus Pro

## IntelliSpace Corsium ECG licence

Jempus Pro user can fransmit 12-Lead ECGs

Provides 12 Lead ECG analysis and measurement tools on

Also transmits basic vitals recorded at the time of the transmitted ECG

## Communications

#### integral Bluetooth

Used for communication with the device's accessories Version V2 EDR class 2

## Voice Communications

Compatible with military headsets (Peltor, Liberator etc.) Vaice communications provided by an optional wired or wireless Bluetooth headset!

Voice channel is full duplex with low bandwidth utilization

Voice fransantted in real-time?

## Image Communications

linages received from the Tempus can be annotated with text, colors, shapes and graphics which can be sent back to the Tempus Pro

Video transmitted in real time<sup>12</sup>

#### Integral Ethernet

Compatible with inmarsat, BGAN, V-SAT and other

LAN mierface, 100Base FX

point or router

USB 10 & 20

For use with plug-in invasive pressure modules. CPR sensor, USB sticks, video laryingoscope, ultrasound probes etc.

#### Integral Wi-Fi

802.11b/g

Uses 128 bit encryption, WPA2 and WEP standards to ensure security

## Integral GPS Positioning

Finance of the comprehensive of years for extraord between the faith decreases of the flats.

Finance of the comprehensive of years for extraord between explanative states are detecting a threater. Here, the comprehensive of the comprehensi

A finisher on out of A

nergy and more questioned sufficiency or the method hearth

Low bandwidth compatible (3 kbps)

Connected via an RJ-45 connection

Tempus can connect direct to a radio or via an access

#### Integral USB

2 latched sockets

Smart Wi-Fi management allows the user to scan and connect to available networks

Provides position via ReachBak and allows automatic geo. Lagging of drugs and therapies in the patient record/ Accuracy  $\pm i \theta$  m<sup>3</sup>.

## Integral 3G/GSM Cell Phone\*\*

Able to connect over 26 GPRs networks (GSM 850, EGSM 900, DCS 1800 & PCS 1900)

Able to connect over 3G GPRS networks (UMTS 850/ Band V. UMTS 900/Band VIII UMTS 1900/ Band II & UMTS 2100/

**Formal Quotation** 

Document number: 2301348919 Date of issue: 07/06/2023

Sold to (94043217):

Nassau County Police Department 1490 Franklin Ave MINEOLA NY 11501-4818 UNITED STATES Last updated: 07/06/2023 19:03:23 Expiration date: 09/19/2023

Our contact details

Account Manager: Ed Mackin
Telephone: 914-204-2046

Incoterms: CIP MINEOLA

Payment terms: Within 30 Days Due Net

Item	Product and Description	Quantity UoM		Price/Unit	Amount Currency: USD
10	867422	50 PCE			
	Tempus Pro, Printer				
	B73 EMS US Pkg7	50 PCE		29,400.00/1 PCE	1,470,000.00
	CO2 ST & QT Real Time License	50 PCE		525.00/1 PCE	26,250.00
	E04 Inseego 4G Dongle Kit	50 PCE		690.00/1 PCE	34,500.00
	M04 SpCO Factory License	50 PCE		3,400.00/1 PCE	170,000.00
			Gross amount	34,015.00/1 PCE	1,700,750.00
	UPC code: 5060472442925		Dollar Commit Disc. (29%)		-493,217.50
			Trade-in Allowance		-92,000.00
			Cash Price Net Amount	22,310.65/1 PCE	1,115,532.50
			Credit Card Price Net Amount	22,756.86/1 PCE	1,137,843.15
20	989706001681	50 PCE	List Price	9,500.00/1 PCE	475,000.00
	Tempus LS Man Defibrillator		Dollar Commit Disc. (29%)		-137,750.00
	UPC code: 7613365002737		Cash Price Net Amount	6,745.00/1 PCE	337,250.00
	Old material number: -3020 Commodity code (HS/HTS): 9018906400		Credit Card Price Net Amount	6,879.90/1 PCE	343,995.00
30	989706010040	2,000 PCE	List Price	49.00/1 PCE	98,000.00
	Tempus LS-Manual Electrodes-Adult		Dollar Commit Disc. (29%)		-28,420.00
	UPC code: 5060472441959		Cash Price Net Amount	34.79/1 PCE	69,580.00
	Old material number: 1-3020 Commodity code (HS/HTS): 9018906400		Credit Card Price Net Amount	35.49/1 PCE	70,971.60



Via ACH/EFT: Payee: Philips Healthcare Bank: Bank of America Account#: 3750202223 ABA#: 1110-0001-2



#### **Formal Quotation**

Document number: 2301348919 Date of issue: 07/06/2023

ltem	Product and Description	Quantity UoM		Price/Unit	Amount Currency: USD
40	989706010050	100 PCE	List Price	55.00/1 PCE	5,500.00
	Tempus LS Electrodes-Pediatric		Dollar Commit Disc. (29%)		-1,595.00
	UPC code: 5060472441942		Cash Price Net Amount	39.05/1 PCE	3,905.00
	Old material number: 1-3021 Commodity code (HS/HTS): 9018906400		Credit Card Price Net Amount	39.83/1 PCE	3,983.10
50	989706000611	60 PCE	List Price	1,000.00/1 PCE	60,000.00
	Masimo Rainbow DCI Adult-Clip 3ft		Dollar Commit Disc. (29%)		-17,400.00
	UPC code: 843997004855		Cash Price Net Amount	710.00/1 PCE	42,600.00
	Old material number: 1-2086 Commodity code (HS/HTS): 90229020		Credit Card Price Net Amount	724.20/1 PCE	43,452.00
60	989706000631	100 PCE	List Price	385.00/1 PCE	38,500.00
	MasimoSET M-LNCS DBI Adt Reusable Sensor		Dollar Commit Disc. (29%)		-11,165.00
	UPC code: 843997003698		Cash Price Net Amount	273.35/1 PCE	27,335.00
	Old material number: 1-2089 Commodity code (HS/HTS): 90229020		Credit Card Price Net Amount	278.82/1 PCE	27,881.70
70	989706000721	60 PCE	List Price	365.00/1 PCE	21,900.00
	MasimoSET M-LNCS DCI-P Ped 3ft - Clip		Dollar Commit Disc. (29%)	000 40 40 000	-6,351.00
	UPC code: 843997003209 Old material number: 1-2124		Cash Price Net Amount	259.15/1 PCE	15,549.00
	Commodity code (HS/HTS): 90229020		Credit Card Price Net Amount	264.33/1 PCE	15,859.98
80	989706010120	10 PCE	List Price	390.00/1 PCE	3,900.00
	Masimo rainbow Cbl M-LNCS EMS 25-Pin 4ft		Dollar Commit Disc. (29%)		-1,131.00
	UPC code: 843997013420		Cash Price Net Amount	276.90/1 PCE	2,769.00
	Old material number: 1-2267 Commodity code (HS/HTS): 9018906400		Credit Card Price Net Amount	282.44/1 PCE	2,824.38
90	989706000531	<b>10</b> PCE	List Price	2 <b>15</b> .00/1 PCE	2,150.00
	Tempus Pro 3 Lead ECG Cable (AAMI) 8ft		Dollar Commit Disc. (29%)		-623.50
	UPC code: 5060472440211		Cash Price Net Amount	152.65/1 PCE	1,526.50
	Old material number: 1-2068 Commodity code (HS/HTS): 8544429090		Credit Card Price Net Amount	155.70/1 PCE	1,557.03
100	989706000901	10 PCE	List Price	329.00/1 PCE	3,290.00
	4 Lead ECG Trunk Cable (AAMI) 8ft UPC code: 5060472441195		Dollar Commit Disc. (29%)	222 50/4 805	-954.10
	Old material number: 1-2177		Cash Price Net Amount Credit Card Price Net Amount	233.59/1 PCE 238.26/1 PCE	2,335.90 2,382.62

PMSNA-Customer Service SPS Americas 222 Jacobs St Cambridge, MA 02141-2296 Via ACH/EFT: Payee: Philips Healthcare Bank: Bank of America Account#: 3750202223 ABA#: 1110-0001-2



#### **Formal Quotation**

Document number: 2301348919 Date of issue: 07/06/2023

989706000921 6-Lead ECG Modular Cable (AAMI) 8ft UPC code: 5060472441218 Old material number: 1-2179 Commodity code (HS/HTS): 8544429090 989706000241 Reusable NIBP Cuff - Large Adult UPC code: 10840935103912 Old material number: 1-1003 Commodity code (HS/HTS): 9018199530	10 PCE	List Price Dollar Commit Disc. (29%) Cash Price Net Amount Credit Card Price Net Amount List Price Dollar Commit Disc. (29%) Cash Price Net Amount	238.00/1 PCE 168.98/1 PCE 172.36/1 PCE 79.00/1 PCE 56.09/1 PCE	2,380.00 -690.20 1,689.80 1,723.60 11,850.00 -3,436.50
989706000241 Reusable NIBP Cuff - Large Adult JPC code: 10840935103912 Old material number: 1-1003	150 PCE	Dollar Commit Disc. (29%) Cash Price Net Amount	,	11,850.00
Reusable NIBP Cuff - Large Adult JPC code: 10840935103912 Old material number: 1-1003	150 PCE	Dollar Commit Disc. (29%) Cash Price Net Amount	,	•
		Condit Cond Date - Net Acces	うひ,ひぎ/エ としど	8,413.50
		Credit Card Price Net Amount	57.21/1 PCE	8,581.77
989706000231	100 PCE	List Price	58.00/1 PCE	5,800.00 -1,682.00
JPC code: 10840935103899		Cash Price Net Amount	41.18/1 PCE	4,118.00
Commodity code (HS/HTS): 9018199530		Credit Card Price Net Amount	42.00/1 PCE	4,200.36
989706000251 Reusable NIBP Cuff - Child	150 PCE	List Price Dollar Commit Disc. (29%)	52.00/1 PCE	7,800.00 -2,262.00
JPC code: 10840935103875		Cash Price Net Amount	36.92/1 PCE	5,538.00
Commodity code (HS/HTS): 9018199530		Credit Card Price Net Amount	37.66/1 PCE	5,648.76
989706000571 NIRP Hose Aft	10 PCE	List Price  Pollar Commit Disc (29%)	74.00/1 PCE	740.00 -214.60
Old material number: 1-2074		Cash Price Net Amount	52.54/1 PCE	525.40
Commodity code (HS/HTS): 3917330000		Credit Card Price Net Amount	53.59/1 PCE	535.91
989706000421 Tempus Pro Lithium-ion Battery	10 PCE	List Price  Dollar Commit Disc (29%)	630.00/1 PCE	6,300.00 -1,827.00
JPC code: 5060472440297		Cash Price Net Amount	447.30/1 PCE	<b>4</b> ,473.00
Old material number: 1-2051 Commodity code (HS/HTS): 8507600020		Credit Card Price Net Amount	456.25/1 PCE	4,562.46
989706001101	10 PCE	List Price	550.00/1 PCE	5,500.00 -1,595.00
	Reusable NIBP Cuff - Adult  JPC code: 10840935103899 Did material number: 1-1002 Commodity code (HS/HTS): 9018199530  R89706000251 Reusable NIBP Cuff - Child DPC code: 10840935103875 Did material number: 1-1004 Commodity code (HS/HTS): 9018199530  R89706000571 RIBP Hose 8ft Did material number: 1-2074 Commodity code (HS/HTS): 3917330000  R89706000421 Rempus Pro Lithium-ion Battery RPC code: 5060472440297 Did material number: 1-2051 Commodity code (HS/HTS): 8507600020	Reusable NIBP Cuff - Adult  JPC code: 10840935103899 Did material number: 1-1002 Commodity code (HS/HTS): 9018199530  150 PCE Reusable NIBP Cuff - Child DPC code: 10840935103875 Did material number: 1-1004 Commodity code (HS/HTS): 9018199530  10 PCE RIBP Hose 8ft Did material number: 1-2074 Commodity code (HS/HTS): 3917330000  89706000421 Rempus Pro Lithium-ion Battery	Reusable NIBP Cuff - Adult  JPC code: 10840935103899  Cash Price Net Amount Credit Card Price Net Amoun	Dollar Commit Disc. (29%)   Cash Price Net Amount   41.18/1 PCE

PMSNA-Customer Service SPS Americas 222 Jacobs St Cambridge, MA 02141-2296 US Via ACH/EFT: Payee: Philips Healthcare Bank: Bank of America Account#: 3750202223 ABA#: 1110-0001-2



#### **Formal Quotation**

Document number: 2301348919 Date of issue: 07/06/2023

ltem	Product and Description	Quantity UoM		Price/Unit	Amount Currency: USD
	Old material number: 1-3011		Cash Price Net Amount	390.50/1 PCE	3,905.00
	Commodity code (HS/HTS): 8507600020		Credit Card Price Net Amount	398.31/1 PCE	3,983.10
180	989706000271	5 PCE	List Price	260.00/1 PCE	1,300.00
	Battery Charger		Dollar Commit Disc. (29%)		-377.00
	Old material number: 1-1012		Cash Price Net Amount	184.60/1 PCE	923.00
	Commodity code (HS/HTS): 8504409580		Credit Card Price Net Amount	188.29/1 PCE	941.46
190	989706000891	5 PCE	List Price	53.00/1 PCE	265.00
	2-Core Battery Charger Cable - US		Dollar Commit Disc. (29%)		-76.85
	Old material number: 1-2161		Cash Price Net Amount	37.63/1 PCE	188.15
	Commodity code (HS/HTS): 85444290		Credit Card Price Net Amount	38.38/1 PCE	191.91
200	989706001071	50 PCE	List Price	1,700.00/1 PCE	85,000.00
	Tempus Pro Smart Mount		Dollar Commit Disc. (29%)		-24,650.00
	UPC code: 5060472441256		Cash Price Net Amount	1,207,00/1 PCE	60,350.00
	Old material number: 1-2244 Commodity code (HS/HTS): 9018199560		Credit Card Price Net Amount	1,231.14/1 PCE	61,557.00
210	989706000961	50 PCE	List Price	68.00/1 PCE	3,400.00
	Tempus Printer Paper Grid 110mm (8ox 10)		Dollar Commit Disc. (29%)	·	-986.00
	UPC code: 15060472441147		Cash Price Net Amount	48.28/1 PCE	2,414.00
	Old material number: 1-2187 Commodity code (HS/HTS): 90229020		Credit Card Price Net Amount	49.25/1 PCE	2,462.28
220	989706010005	50 PCE	List Price	800.00/1 PCE	40,000.00
	IntelliSpace Corsium ReachBak (NA)		Dollar Commit Disc. (29%)		-11,600.00
	Old material number: 5-2071		Cash Price Net Amount	568.00/1 PCE	28,400.00
	Commodity code (HS/HTS): 49070090		Credit Card Price Net Amount	579.36/1 PCE	28,968.00
230	989803207791	50 PCE	List Price	1.00/1 PCE	50.00
	1-year Onsite Warranty		Dollar Commit Disc. (29%)		-14.50
	•		Cash Price Net Amount	0.71/1 PCE	35.50
			Credit Card Price Net Amount	0.72/1 PCE	36.21
240	890416	1 PCE	List Price	234,800.00/1 PCE	234,800.00
	Connected Care Service Agreement	4 bcc		0.00/4.005	0.00
	804 Comprehensive Onsite A12 4 Years of Service	1 PCE 1 PCE		0.00/1 PCE 0:00/1 PCE	0.00 0.00
	FIRE WINDOWS OF SELVICE	1100		0.00/1700	0.00

PMSNA-Customer Service SPS Americas 222 Jacobs St Cambridge, MA 02141-2296 Via ACH/EFT: Payee: Philips Healthcare Bank: Bank of America Account#: 3750202223 ABA#: 1110-0001-2



#### **Formal Quotation**

Document number: 2301348919 Date of issue: 07/06/2023

Item	Product and Description	Quantity UoM		Price/Unit	Amount Currency: USD
			Dollar Commit Disc. (20%)		-46,960.00
			Cash Price Net Amount	187,840.00/1 PCE	187,840.00
			Credit Card Price Net Amount	191,596.80/1 PCE	191,596.80
250	890416	1 PCE	List Price	32,800.00/1 PCE	32,800.00
	Connected Care Service Agreement				
	A09 1 Year of Service	1 PCE		0.00/1 PCE	0.00
	CO2 PA During Warranty	1 PCE		0.00/1 PCE	0.00
			Dollar Commit Disc. (20%)		-6,560.00
			Cash Price Net Amount	26,240.00/1 PCE	26,240.00
			Credit Card Price Net Amount	26,764.80/1 PCE	26,764.80
260	890416 Connected Care Service Agreement	1 PCE	List Price	50,700.00/1 PCE	50,700.00
	A11 3 Years of Service	1 PCE		0.00/1 PCE	0.00
	B02 Unit Exchange	1 PCE		0.00/1 PCE	0.00
	222 01/10 2.1011/a1/g0	2102	Dollar Commit Disc. (20%)	0.0071102	-10,140.00
			Cash Price Net Amount	40,560.00/1 PCE	40,560.00
			Credit Card Price Net Amount	41,371.20/1 PCE	41,371.20
270	989706000841	60 PCE	List Price	1,150.00/1 PCE	69,000.00
270	Masimo Rainbow DCIP Ped 3ft - Clip	00 1 CL	Dollar Commit Disc. (29%)	1,130.00/11 CL	-20,010.00
	UPC code: 843997004862		Cash Price Net Amount	816.50/1 PCE	48,990.00
	Old material number: 1-2137		Credit Card Price Net Amount	832.83/1 PCE	49,969.80
	Commodity code (HS/HTS): 90229020		S. CO.L. COLO. I FIGE MEET MITOUR	002.00, 11 02	15,505.00
	. /		Total Cash Price Net Amount		2,042,986.25
			Total Credit Card Price Net Am	ount	2,083,845.98

<sup>\*</sup>The above indicates net prices that are each associated with a payment method. Philips will invoice Customer, and Customer will pay the net price that corresponds to the payment method that Customer elected in its purchase order or signed quote. Prior to invoice, Customer may modify the payment method by providing Philips with an amended purchase order that reflects the new payment method and the corresponding price.

Philips Healthcare is pleased to inform you that financing of its products and services is available to qualified applicants. To obtain more information contact Philips Medical Capital @ 866-513-4PMC.

The discount quoted herein is/are a combination of the Purchase Agreement Discount and a Special Negotiated Discount.

MD Buyline -- Please be aware that MD Buyline utilizes Philips current list prices as the basis of calculation for discount comparisons. If you are a customer utilizing a GPO contract with fixed pricing, it is likely that the list price on this quotation is based on an older published price list, and may

PMSNA-Customer Service SPS Americas 222 Jacobs St Cambridge, MA 02141-2296 Via ACH/EFT:
Payee: Philips Healthcare
Bank: Bank of America
Account#: 3750202223
ABA#: 1110-0001-2



#### **Formal Quotation**

Document number: 2301348919 Date of issue: 07/06/2023

be considerably less than the current list pricing that MD Buyline uses in its analysis. As such, the MD Buyline discount recommendation may be higher than the Philips offering for your particular purchase. If you have a question, please ask your Sales Representative for clarification. Should you have concerns or want additional information relative to how discount comparisons are calculated at MD Buyline, please call your analyst at MD Buyline.

All work is scheduled within normal working hours; Monday through Friday, 8 a.m. to 5 p.m. excluding Philips holidays.

All pricing is based on travel zones 1-3. For travel zones beyond 1-3, consult your Philips sales rep for alternate pricing.

It is the customers responsibility to provide Philips with

the access necessary to complete the quoted work in a

continuous start to finish manner.

Excessive delays and multiple visits will result in additional charges.

All prices are based upon 'adequate access' to work areas that are free from obstruction.

If it is determined, during the implementation that asbestos removal is required; Philips will suspend performance until the Customer remediates the asbestos.

Philips will work with the customers staff to reduce the downtime during the system transition.

.

Products are for USA end-use only. Taxes, if applicable, are not included unless noted but will be added to the invoice. The Purchase Order must reference the Quote Number and your Purchase Agreement. Please indicate your requested delivery date and your preference, if any, to accept and pay for partial shipments. If this quote includes Value-Added Services, they may be invoiced separately. Additional sold training must be completed within twelve months of delivery/installation. System cabling, if included, is specified at the standard grade unless noted otherwise.

This quote specifically excludes Licensing & Permit Fees, Prevailing Wage Compensation and Union Labor.

IMPORTANT NOTICE: Health care providers are reminded that if the transactions herein include or involve a loan or a discount (including a rebate or other price reduction), they must fully and accurately report such loan or discount on cost reports or other applicable reports or claims for payment submitted under any federal or state health care program, including but not limited to Medicare and Medicaid, such as may be required by state or federal law, including but not limited to 42 CFR 1001.952(h).

If a Premier or Vizient group purchasing organization Contract # is listed above, this Formal Quotation (Quotation) and any related accepted purchase order (PO) are subject to the terms and conditions of such Premier or Vizient Contract #, as well as Philips Terms and Conditions of Sale posted at http://www.usa.philips.com/healthcare/about/terms-conditions ("Philips Terms"). If a Contract # is listed above with no reference to Premier or Vizient, this Quotation and any related accepted PO are subject to the terms and conditions of such Contract #. If no specific Contract # is listed above, this Quotation and any related accepted PO are subject to Philips Terms.

This Quotation contains confidential and proprietary information of Philips Healthcare and is intended for use only by the customer whose name appears on this Quotation. It may not be disclosed to third parties without prior written consent of Philips Healthcare.

Save time and effort on your next order.

Try online ordering!

The Philips Healthcare Store has many of the consumables and supplies you order as a healthcare professional. Check out the store today; it's easy to register!

http://www.patientcare.shop.philips.com/





Filters: 50-60 Hz notch, Range: -99 310 mmHg	
	Filters: 50-60 Hz notch, Range: -99 310 mmHg

# Trauma Record - Summary Record of Care

Unique, autoniatically-updating electronic trauma record User-friendly interface and completely configurable through separate PC application

Sente automatic patient record completion

Record can be emailed or shared with any ePCR system through an easy to implement software development kit Operable with a glowed hand

Record can be passed from device to device to accompany the patient through the echelons of care Data can be output as a PDF report

Record can be streamed for real-time decision support

## Integral Digital Camera

Streams video using the H264 algorithm Cofor 3.2M pixel camera

Images are included in the patient record (bandwidth dependent)13

# Ultrasound and Video Laryngoscopy<sup>a</sup>

Optional Intersor ultrasound probes general purpose 3.5 MHz and line placement 7.5 MHz.

Optional Karl Storz C-MAC video łaryngoscope imager and single use blades

## Battery and Power

# Operating Time - Tempus LS-Manual

At least 300 shocks at 200 J from a fully charged battery >12 hours ECG monitoring from a fully charged battery

## Operating Time -- Tempus Pro<sup>14</sup>

At least 10 ½, hours (display brightness at 60%, ECG. SpO), ECCO, temp  $\times$  2 and MIBP every 15 minutes)

At least 11 % hours (display brightness at 30%, ECG, SpO), EtCO, temp x 2 and NIBP every 15 minutes)

Battery - Tempus LS-Manual and Tempus Pro

Up to 14 hours with battery saving mode activated!"

Rechargeable, user replaceable lithium ion battery Charge time: 3 hours to 90%"

₹

# Power Supply - Tempus LS-Manual and Tempus Pro

Sinall size: 133 x 60.7 x 41 mm (5.24" x 2.39" x 162") Rated 90 264 Vac. 47 440 Hz, maximum 0.6 A Vehirle adaptor 11-27 V dr. available

#### External Charger<sup>8</sup>

Small size: 133 x 60.7 x 41 nin (5.24" x 2 39 ' x 1.62")

## Physical Dimensions

## Tempus LS-Manual

Standalone size. 7.9" wide x 6.5" high x 2.8" deep cube 142" (excluding rear clip)

Standalone weight 4.3 lbs with battery (without accessories)

#### **Tempus Pro**

Standalone size (printer model): 10.3" wide x 8.5" high x 3.9" deep, cube 346"

Standalone weight. 7 Bs. nominal including battery and printer, excluding IP module and accessories (without printer 6.4 Bs.).

# Environment - Tempus LS-Manual and Tempus Pro

Relative humidity: 15% 95% (non-condensing) operating Operating remperature range, 0 °C to 50 °C and storage

Altitude, 200 in to +5486 m ( 656 to +180001) Storage temperature range: -3710 to +73,310 Water and solid object ingress protection for austere environments with rating of IP66 for monitor (dust and water protection with rating of IP65 for defibrillator)

## Tempus LS-Manual and Tempus Pro

Airboine equipment: RTCA DO-160G, 2010 section 21 cat. M. Exceeds requirements of MIL STD 810G 1.22 m (4") 26 drops Medical Electrical Equipment: IEC 60601-1-12

Crash Safety, 20 g per DO160E Sec 7 Cat B

47), fixed wing (jet profile), fixed wing (turboprop profile) composite wheeled vehicle, Ground Vehicle per EN1789 Vibration, MfL-STD 810G rotary wing (UH- 60 and CH-Operational shock 40 giper MIL-STD 810G-6 giper RTCA DO-160E

Mounts and Bags<sup>a</sup>

Mechanycal and electromechanical mounts compliant with prouted and air (fixed and rotary wing) vehicles available Hard fransit cases and saddle lags available

# IntelliSpace Corsium licence options

# IntelliSpace Corsium ReachBak licence:

All medical monitoring data, vital agins, ECGs, Summary Record of Care and images are transmitted in real, time

Transmits 12 Lead ECC in real time and a quires

Provides 12-1 ead ECG analysis and measurgment tools on the transmitted ECG

ECG review results can be sent back to the Tempus Pro

Tempus Pro operator can acknowledge ECS results and provide estimated time of arrival

## IntelliSpace Corsium ECG licence:

Proyides 12 Lead ECG analysis and measurement tools on Tempus Pro user can transmit 12 Lead ECGs

the transmitted ECG

Also transmits basic vitals recorded at the time of the transmitted ECG

Communications

#### integral Bluetooth

ation with the device's accessomes Version: V2 EDR class 2

## Voice Communications

Compatible with military headsets (Pelfor, Liberator etr.) Voice communications provided by an optional wired or wireless Bluetooth headsot?

Voice channel is full duplex with low bandwidth utilization

Voir e fransmitted in real-time"

## Image Communications

Images received from the Tempus can be annotated with text, colors, shapes and graphics which can be sent back to the Tempus Piol.

Video transmitted in real-lime

## Integral Ethernet

Compatible with frinansal, BGAN, V-SAI and other meter sharp communications system

Low bundwidth compatible (3 kbps) LAN interface: 100Base 1X Connected via an RJ 45 connection

Tempus can connect direct to a radio or via an access point or route:

#### Integral USB

2 Eutched sockets

For use with plug in invasive pressure modules, CPR sensor. USB sticks, video laryngoscope, ulhasound probes etc. USB 10 and 2.0

#### Integral Wi-Fi

Uses 128-bit encryption, WPA2 and WEP standards to 802 Hb/g

Smart Wi-Fi management allows the user to scan and connect to available networks

## Integral GPS Positioning

Provides position via ReachBak and allows automatic geo-tagging of drugs and therapies in the patient record/ Accuracy 10 m

## Integral 3G/GSM Cell Phone\*

Abla to connect over 26 GPRs networks (65M 850, EGSM 990, DCS 1800 and PCS 1900)

Able to connect over 3G GPRS networks (UMTS 850) fund V. UMTS 900/Band VIII, UMTS 1900/ Band II and UMTS 2100/ Band I)

#### **Formal Quotation**


Document number: 2301348919 Date of issue: 07/06/2023

Please send purchase orders via email, fax or mail to:

Email: Healthcare.Orders@philips.com


Fax: 1-800-947-3299

Philips Healthcare A division of Philips North America LLC 414 Union St, 2nd Floor Nashville, TN 37219



Capture. Connect. Decid

Tempus ALS monitor/defibrillator system with IntelliSpace Corsium



## Tempus ALS

# system in a modular form-factor

Irragine not having to carry a 20+ lbs, monitor to scene. With Tempus ALS you don't need to

Tempors Al. Si is a modern approach to prefusipital intentioring and definifiation. Designed to empower caregivers to forcits on the patient and not be nistracted or buddened by the captomic they need to use, the modular Tempors ALS system is comprised of a Tempors Pro monitor and a Tempors I.S. Manuelt professional definitiator.

Earth device can he used to perform is monitioning or therapy functions separately. But devices connect wiredesely when loggillen to share daile. With two systems working as one. Temple AI. 5 provides a unique solution for emergency medical providers.

The Tempus Pro monitor can be carried on a shoulder strep, while the Tempus LS. Manual definding is wrell and light enough to be stored in a first-in bag. This helps reduce potential risks associated with certiving buildy equipment to scene and keep critical life-swing equipment protected and accessible.

Offering handling benefits while also keeping your critical therapy device profet field and always on hand the Tempus ALS provides a powerful system, that can be deployed across serious entergency response vehicles.

In use, the Tempus ALS dual screens allow for greater visibility. In resuscription cases one display is for used on defibrillation theapy and the other on patient monitoring, while additional data entry opportunities help capture rich event of friven data.

With reliable transmission, data can be viewed in a user-friendly format throughout the patient journey without the need for additional software on a PC, tablet or smartphone.

Using exclusive data communication technologies. Tengus, ALS adiows for real-time streaming of vitals, waveforms and images to Philips: Italificase Corsumweb-lased clinical dashboards.

Designed with powerful security protocols, Tempus ALS with Intelligipsee Constant data management provides interactive FCG neasurement, diagnosis and two way communication. Searnless electronic Patient Care Record (ePCR) integration supports improved accuracy of records and patient care transfer Clinical and operational desibloards, can simplify and support scalable deployment and utilization.

The Tempus ALS, atthough small, is extremely durable and packed with all the functionality you need.

# resuscitation in a compact solution Advanced monitoring and

## Tempus Pro Monitor

## Compact and lightweight Standalone size: 10.3" wide

x 8.5° high x 3.9° deep Standatone weight. 7 lbs. nominal including battery and printer, excluding IP module and accessores (without printer 6.4 lbs.)

130 Ktux daylığlıt readable display Color Display Color 6.5" 640x480 pixels

## On-Screen Trends & Events

Graphical and tabular format for all vitat signs parameters TCCC data capture format. Summary record of care of drugs, fluids, therapies and interventions provided

## Enhanced Data Service (EDS)

EDS is a proprietary and secure data transfer protocol, which is unique to Tempus Pro. It reduces risk of patient data loss caused by poor signal strength when transmitting dala

Integrated Camera and 4.3" thermal printer, plug-in Utrasound and Advanced features

#### Video Laryngoscopy

At least 10.75 hours Lr-Ion battery with a drsplay brightness of 60% Long-life battery

Extended secondary display
Up to 6 waveforms can be displayed to an android tablet via Corsium Crew app where avantable\*

#### Smart Mount

Decking and charging station compliant with ground and air (fixed and rotary wing) vehicles:





#### Tempus LS-Manual Defibrillator

Standalone weight 4.3 lbs with battery (without accessories) Compact and lightweight Standalone 572: 7.9" wide x 6.5" high x 2.8" deep (oxcluding rear chp)

#### Easy to Use

Connects wirelessly to Tempus Pro Mondor when in use

All resuscitation data automatically Data flow

rusted high performance BTE flows in to the SRoC Biphasic waveform

#### Long-life battery

biphasic waveform

a fully charged battery or >12 hours At least 300 shocks at 200J from ECG monitoring from a fully charged battery

Mounting solution Docking and charging station for all types of volucies<sup>8</sup>



# support clear and documented Advanced capabilities to help decision making

# A platform for growth

0 2 | a | a | a | a | a |

needs and budget. By adopting universal technology standards and connectors, The Tempus ALS was designed with growth in mind to help accommodate your the Tempus ALS is built to evolve along with your needs.

communication technologies mean data can be USB and wireless interfaces allow for expanded monitoring and diagnostics, without having to stored, viewed and shared in alternative ways. manage separate devices, such as a video laryngoscope or an ultrasound device and displays. Moreover, the proprietary

### Ultrasound and vascular examinations

uttrasound assessment when a detailed, high can be used to extend the capabilities of the Tempus Pro platform to provide basic quality image is not required


- 3.5 MHz uttrasound probe for general
- 7.5 MHz ultrasound probe for line placement
- for automatic inclusion in the record of care! FAST exam report can be transmitted in Automatic creation of a FAST exam report
  - real- time or post event?



## Video Laryngoscopy

An optional plug in Karl Storz: C-MAC \* video laryngoscope imager can be used to give video taryngoscopy support during airway management.

- available to enable video laryngoscope images to be visualised on the Tempus Pro display A range of disposable Macinitosh and 0-blades are
  - View vitals, including capnography and SpO, white intubating the patient
- Shift images can be captured and automatically included
- in the record of care. Still images can be transmitted in real-time or post event



## Benefits

contact and experience. patient. diagnosis. on-site

Philips Intellispace Corstum is a web based software platform that unfocks the power of the Tempur ALS With the ability to capture cut levels of on-scene clinical and patient data, intellispace Corstum allows Tempus ALS tisers to quickly share data and collaborate.

Using proprietary encryption and data transmission forthologies, rich event driven clinical data, including virals and insages, can be securely shared in real-time and reviewed for two-way consultation, enabling rapid clinical and fransport decision support and helping provide seamless ePCR integration.

care transfer simplifies patient

想起的 が開発を No. of the last

State Charles SALES OF SERVICE

Climical

# Adding an extra layer of confidence

You are expected to make important decisions every day, every m Whether you're a field medic seeking medical guidance, an operat manager deploying equipment across a system or a medical direct understanding a clinical challenge, IntelliSpace Corsium is here to I support your clinical decisions with rich data and clear guidance.


















Event synchromized physiological data



Optimize and streamline patient care





# Tempus ALS with IntelliSpace Corsium

# Multiple benefits for different stakeholders

Challenges	Tempus ALS and IntelliSpace Corsium solution
Manual handing issues Equipment carried on-scene is heavy.	Modular system 7 lbs monitor for shoulder carry and 4.3 lbs, professional defibrillator in a medical response bag, only taking up a small amount of space.
Clinical decision support Imited data transmitted for on-scene support.	Preh, evenit driven data collected, time, synchronized to patienti plivsiological data. Secure two way transmission mabbles quink review and decision support. Ability to extend the capabilities to plup in USB and video laryngoscopy.
Reliabitfy Equipment is damaged as used in unpredictable conditions	The Tempus Pro is 1966 rated and tested to high durability standards. It is the monitor of choice for a number of militaries, across the globe with reputation for reliability and robustiness. Emplus, Lesharusal is small enough to two in a modical response bag, where it remains until regulated and connects wirelessly with the Tempus Pro when in use
Ctinical decision making Alot to do on-scene. Ilmited time/ capacity to deliver optimal care and complete records	Time synchronized physiological data is collected automatically and augmented with manual event driven data collected directly on the monitor All data can be streamed directly wa a web browser for quick review and in to ePCR.  No double documentation inceded When deployed in resist station cases, one display is focused on defibrillation. Tempus LS-Manual therapy and the other on patient monitoring (Fengus Pro) impoving visualization of events enables a caregiver to focus precisely on the care with minimal distraction. All resuscitation data is automatically captured, Iransmitted and easily exported in to ePCR.
Governance Record keeping can be inaccurate and documented post-event.	Tempus ALS provides automated, time synchronized collection of everifs, diagnostic assessment and patient physiological data. Along with flexible manual notation, all stamped resuscitation data can be automatically streamed into intiellispace corsum for immediate review and analysis.
Data and Connectivity Unreliable data transmission and comms.	Tempus ALS enables rit it data transmission and encryption. Our data platform has been developed and tested in conjunction with military and FMS.
<b>Worktlow</b> Patient cave transfer can be a lengthy process	The Summary Record of Care (SPOC) can be automatically flowed in to an ePCR with the intellispace Corsum software. On score data and an accurate real time view of patient status can be monitored directly in the Emergency Department.
Standardization Need to have a standard of care across all responder vehicle types,	The Tempus ALS can be deployed in to any emergency vehicle and merits al responso bay, Wob-based data review can minimize operational down time.

# Specifications

## Tempus ALS is a small, fully-featured biphasic defibrillator/monitor, designed to enable prehospital caregivers to deliver care more efficiently:

- nianual. synchronized cardioversion and pacing in a small. highly robust packago Full hange of vital signs monitoring parameters with
  - Utilizes the widely used, low energy 200 J biphasic
- Small enough to enable new choices in transport
- and deployment Long battery life 10-7. Four of monitoring with display
  - at 60%, brightness (Tempus Pro) and 300 shocks with maximum energy (Tempus I.S-Manual). Water and solid object ingress protection for austere
- environments with rating of IP66 for monitor (dust and water protection with rating of IPS5 for defibrillator)
  - Plug-in sensor allows real time CPR measurement
- and feedback from the signs, images and electronic frietsles the capture of all vital signs, images and electronic
  - records in an easy to use format that can be easily transmitted or shared with other devictors and systems Fully integrated communications copedia; enables the transmission of all modical and vital signs data an
- Large color display with multiple waveform configurations
- and large numeric view. Displays ultrasound and video larynigoscopy images on the large color display utilizing third party utrasound probes and video laryngoscopy accessones?

Drugs fluids, therapies and therventions quickly added to the patient record through the Event button on monitor Monitor user interface is provided by a touch screen and Defibriliator interface is via clearly labelled buttons simple graphically labelled buttons

#### Monitor Alarms

User configurable visual and audible alarms Adult, pediatric and neonate settings 360" alarm visible indicator lights Adjustable alarms \$85 dBA at Im

Defibrillator color 5.7", 640x480 pixets

Monitor color 6.5" 640x480 pixels 130 klux daylight Multiple user-selectable display formats High contrast mode. NVG compatible

High resolution 4.3" integrated thermal printer

=

## On-Screen Trends and Events

Graphical and tabular format for all vital signs parameters

Summary record of care of drugs, fluids, therapies and

## Tempus LS-Manual

## Manual Defibrillation

Biphasic Teincated Exponential (BTE) waveform for defibrillation and synchronized cardioversion 1-200 J user configurable energy levels (1 10, 15, 20, 30, 50, 70, 90, 100, 120, 150, 170 and 200 J)

Adult and pediatric modes available

Time to shock from cold start, up. <15 seconds to 200 J Charge time, 9 seconds to 200 J from first charge

## Defibrillator ECG Monitoring

Disposable adult and child pads

ECG monitoring using pads or 3. Lead via Tempus Procompatible ECG cable

Heart rate range, 15-300 beats per minute (bpm) 15, Speed-12.5 mm/sec. 25 mm/sec, 50 mm/sec

50/50 Hz mains filter Accuracy ±10%

0 200 mA 110% or 15 mA (higher value applies) Fixed and demand modes provided 40-180 ppm ±1.5% range 20 ms pulse width +5%

## Synchronized Cardioversion

Automatically reverts to asynchronous delivery after shock has been provided Synchronizes to R wave markers displayed on screen <60 nis from R wave peak

# Total Hemoglobin (SpHb g/dl)<sup>8</sup>

Accusary (adiats/infants/pediatrics) 8 17 g/dt, ± 1 g/dt

## Methemoglobin (SpMet)<sup>8</sup>

Aurible feedback and on screen messaging is provided to ensure compliance to ANA/FRC guidelines.

Ophtonal plug-in-sensor provides on-screen feedback of

AHA/ERC guideline settings can be updated through USB with a manufacturer provided software update.

**Tempus Pro** ECG Monitoring

Range 0 99 z.

Accuracy (adults/infants/pediatrics/neonates) 1 15% + 1% Carboxyhemoglobin (SpCO)\*

## Total Oxygen Content (SpOC)8

3.,4 5. and 12 Lead monitoring via standard snap-on

electrodes with automatic leadset detection

Heart rate range: 30, 300 bpm

Input impedance >100 My, Dynamic range +5 mV ac

Frequency response; 0.0% Hz to 175 Hz + 3dB

Acquisition Sample rate: 500 Hz

Accuracy ±3%, DC offset, ±300 tnV dr

12-Lead acquisition" and 12-Lead interpretation

Accuracy (adults/infants/pediatrics) 1 - 40% + 3%

Range 0 99.9%

## Range 0 35ml of O /dL of blood

Pediatric range: 20 · 230 inmHg Non-Invasive Blood Pressure Adult range 20 260 mmHg Ассывасу 13 тінінд

Cuffs neonate disposable sizes I 5, infant, child, adult, large adult, thigh, cuff kit Neonate range; 20-130 numHg

Common mode rejection, 95 dB minimum, additional filters include mains, muscle and low and high pass

ST elevation and depression and QT segment

measurement with alarms

Impedance Respiration

Range, 3 ISO RPM

Arrivthma monitoring and alarms

#### Capnometry

## Respiration Rate

Accuracy, 0.70 BPM ±1 BPM 71-120 BPM ±2 BPM, 121-149 BPM ±3 BPM Range 1 149 Breaths Per Minute (RPM)

Accuracy: ±2 RPM or ±2% whichever is greater

Pulse Oximetry

## Microstream EtCO,

Ramge 0 150 mmHg

Flow rate, 50 (42.5 s flow ≥ 65) ml/mm, flow measured by

Accuracy: 0-38 minHg +2 minHg, 39-150 minHg +5% of reading +0.08% per 1 minHg over 38 minHg Uses Oridion Microstream" technology

### Contact Temperature

Accuracy (neonate) motion no motion and low perfusion +3 digits 70 100%

Accuracy (adults/child): no motion or low perfusion +2 digits 70-100%, motion ±3 digits 70-100%.

Range 1 -- 100%,

2 channel YSI 400 series compatible?

Resolution: +0.1 °C/+0.2 °F. Accuracy, +0.1 °C Measurement range: 20 - 45 °C/68 113 °F

Employs patented Masimo rambow SET technology

Response: <1 second detay Perfusion index: 0.02, 20%

Signal strength indicator

Uses comfortable, waterproof soft-tip sensor

Pleth Variability Index (PVI):

#### Pulse Rate

Range, 25 239 bpm

Ancuracy (all ages) no motion +3 digits, motion <5 digits



- - Not yet available in the US
- Tempus LS-Manual for manual defibrillation only

#### Management Structure List



#### **Management Structure**

Koninklijke Philips N.V. (Royal Philips) is the parent company of the Philips Group. Royal Philips has a Board of Management that acts under the supervision of an independent Supervisory Board Certain key officers from Functions, Businesses and Markets have been appointed to support the Board of Management in the fulfilment of its managerial duties. The members of the Board of Management and these key officers together constitute the Executive Committee

#### **Executive Committee**

The Executive Committee operates under the chairmanship of the Chief Executive Officer and supports the Board of Management in the deployment of Philips' strategy and policies, and the achievement of its objectives and results.

Roy Jakobs, Chief Executive Officer - Amsterdam, The Netherlands

Willem Appelo - Chief Operations Officer - Amsterdam, The Netherlands

Abhijit Bhattacharya - Chief Financial Officer - Amsterdam, The Netherlands

Steve C de Baca - Chief Patient Safety & Quality Officer - Minnesota, United States

Jeff DiLullo - Chief Market Leader of Philips North America - Tennessee, United States

Marnix van Ginneken - Chief ESG & Legal Officer - Amsterdam, The Netherlands

Andy Ho - Chief Market Leader of China - Shanghai, China

Deeptha Khanna -- Chief Business Leader Personal Health -- Amsterdam, The Netherlands

Bert van Meurs – Chief Business Leader of Image Guided Therapy – Best, The Netherlands

Edwin Paalvast - Chief of International Markets - Amsterdam, The Netherlands

**Shez Partovi** – Chief Innovation & Strategy Officer and Chief Business Leader of Enterprise Informatics -- Amsterdam, The Netherlands

Daniela Seabrook - Chief Human Resources Officer - Amsterdam, The Netherlands

Julia Strandberg - Chief Business Leader Connected Care - Colorado, United States







#### **Supervisory Board**

As a separate and independent body, the Supervisory Board supervises the policies of the executive management and the general course of affairs of Philips and advises the executive management.

Feike Sijbesma - Chairman

Born 1959, Dutch

Chua Sock Koong - Member of Supervisory Board

Born 1957, Singaporean

Liz Doherty - Chairwoman of the Audit Committee

Born 1957, British/Irish

Marc Harrison - Member

Born 1964, American

Peter Löscher - Member

Born 1957, Austrian

Indra Nooyi - Member

Born 1955, American

Sanjay Poonen - Member

Born 1969, American

David Pyott - Chairman of the Quality & Regulatory Committee

Born 1953, British/American

Paul Stoffels - Vice Chairman and Secretary, Chairman of Remuneration Committee

Born 1962, Belgian

Herna Verhagen - Member

Born 1966, Dutch

#### Certificate of Liability Insurance



#### CERTIFICATE OF LIABILITY INSURANCE

DATE (MM/DD/YYYY) 04/04/2024

THIS CERTIFICATE IS ISSUED AS A MATTER OF INFORMATION ONLY AND CONFERS NO RIGHTS UPON THE CERTIFICATE HOLDER, THIS CERTIFICATE DOES NOT AFFIRMATIVELY OR NEGATIVELY AMEND, EXTEND OR ALTER THE COVERAGE AFFORDED BY THE POLICIES BELOW. THIS CERTIFICATE OF INSURANCE DOES NOT CONSTITUTE A CONTRACT BETWEEN THE ISSUING INSURER(S), AUTHORIZED

REPRESENTATIVE OR PRODUCER, AND THE CERTIFICATE HOLDER. IMPORTANT: If the certificate holder is an ADDITIONAL INSURED, the policy(ies) must have ADDITIONAL INSURED provisions or be endorsed. If SUBROGATION IS WAIVED, subject to the terms and conditions of the policy, certain policies may require an endorsement. A statement on this certificate does not confer rights to the certificate holder in lieu of such endorsement(s). PRODUCER
MARSH USA, LLC. PHONE (A/C, No, Ext): E-MAIL ADDRESS: FAX (A/C, No): 1166 Avenue of the Americas New York, NY 10036 Fax: 212-948-0500 Attn: NewYork.Certs@marsh.com INSURER(S) AFFORDING COVERAGE NAIC# 19445 INSURER A: National Union Fire Insurance Company of Pittsburgh, INSURED 15105 INSURER B: Safety National Casualty Corp. Philips North America LLC 222 Jacobs Street, 3rd Floor Cambridge, MA 02141 INSURER C : INSURER D : INSURER E : INSURER F: COVERAGES **CERTIFICATE NUMBER:** NYC-011723965-14 **REVISION NUMBER: 3** THIS IS TO CERTIFY THAT THE POLICIES OF INSURANCE LISTED BELOW HAVE BEEN ISSUED TO THE INSURED NAMED ABOVE FOR THE POLICY PERIOD INDICATED. NOTWITHSTANDING ANY REQUIREMENT, TERM OR CONDITION OF ANY CONTRACT OR OTHER DOCUMENT WITH RESPECT TO WHICH THIS CERTIFICATE MAY BE ISSUED OR MAY PERTAIN, THE INSURANCE AFFORDED BY THE POLICIES DESCRIBED HEREIN IS SUBJECT TO ALL THE TERMS, EXCLUSIONS AND CONDITIONS OF SUCH POLICIES, LIMITS SHOWN MAY HAVE BEEN REDUCED BY PAID CLAIMS. ADDL SUBR POLICY EFF POLICY EXP
(MM/DD/YYYY) (MM/DD/YYYY) TYPE OF INSURANCE LIMITS POLICY NUMBER Α COMMERCIAL GENERAL LIABILITY 12/31/2023 12/31/2024 Χ 536-18-48 2,000,000 EACH OCCURRENCE \$ DAMAGE TO RENTED 3,000,000 CLAIMS-MADE X OCCUR PREMISES (Ea occurrence) \$ 10,000 MED EXP (Any one person) \$ 2,000,000 PERSONAL & ADV INJURY \$ 5,000,000 GENERAL AGGREGATE GEN'L AGGREGATE LIMIT APPLIES PER: \$ PRO-JECT 5,000,000 POLICY PRODUCTS - COMP/OP AGG \$ S OTHER: COMBINED SINGLE LIMIT (Ea accident) CA6675481 12/31/2023 В AUTOMOBILE LIABILITY 12/31/2024 \$ 2,000,000 ANY AUTO BODILY INJURY (Per person) \$ OWNED AUTOS ONLY HIRED AUTOS ONLY SCHEDULED AUTOS NON-OWNED AUTOS ONLY BODILY INJURY (Per accident) \$ PROPERTY DAMAGE (Per accident) UMBRELLA LIAB 041233782 12/31/2024 10.000.000 12/31/2023 Χ X OCCUR EACH OCCURRENCE EXCESS LIAB 10,000,000 AGGREGATE CLAIMS-MADE \$ DED RETENTION \$ \$ WORKERS COMPENSATION 12/31/2023 12/31/2024 В LDS4047559 (AOS) X PER STATUTE AND EMPLOYERS' LIABILITY Y/N R PS4047560 (WI) 12/31/2023 12/31/2024 ANYPROPRIETOR/PARTNER/EXECUTIVE OFFICER/MEMBER EXCLUDED? 2,000,000 E.L. EACH ACCIDENT \$ N N/A OFFICERMENDERS AND ADDRESS OF THE MANAGEMENT OF OPERATIONS below 2,000,000 E.L. DISEASE - EA EMPLOYEE \$ 2,000,000 E.L. DISEASE - POLICY LIMIT DESCRIPTION OF OPERATIONS / LOCATIONS / VEHICLES (ACORD 101, Additional Remarks Schedule, may be attached if more space is required) All operations in the United States and Canada (see attached). County of Nassau named below is Additional Insured where required by written contract or agreement under the Vendors' Broad Form referenced on the attached. Coverage includes Host Liquor Liability. See Acord 101 CANCELLATION **CERTIFICATE HOLDER** County of Nassau SHOULD ANY OF THE ABOVE DESCRIBED POLICIES BE CANCELLED BEFORE THE EXPIRATION DATE THEREOF, NOTICE WILL BE DELIVERED IN ACCORDANCE WITH THE POLICY PROVISIONS. 1 West Street Mineola, NY 11501 AUTHORIZED REPRESENTATIVE Marsh USA LLC

AGENCY CUSTOMER ID: CN101736188

LOC#: New York



#### **ADDITIONAL REMARKS SCHEDULE**

Page 2 of 2

AGENCY MARSH USA, LLC.		NAMED INSURED Philips North America LLC 222 Jacobs Street, 3rd Floor Cambridge, MA 02141								
POLICY NUMBER		Cambridge, MA 02141								
CARRIER	NAIC CODE	EFFECTIVE DATE:								
ADDITIONAL REMARKS	<u> </u>	ETTEVITYS PATIS								
THIS ADDITIONAL REMARKS FORM IS A SCHEDULE TO ACC	ORD FORM.									
ORM NUMBER: 25 FORM TITLE: Certificate of Liability Insurance										
The policies on Page 1 of the Certificate provide coverage for:										
- All operations of the Insured Including Independent Contractors, Products, Completed Operations and Contractual Liability.										
- The Additional Interest of Lessor as respects premises leased to the Insured.										
- Automobile Coverage for all owned, non-owned and hired automobiles.										
- The Additional Interest of Lessor as respects vehicles leased to the Insured.										
- WC in ALL states excluding Monopolistic States where the insured is not a qualified s	self-insurer and Can	adian Accident Fund.								

THIS ENDORSEMENT CHANGES THE POLICY. PLEASE READ IT CAREFULLY.

#### ADDITIONAL INSURED - OWNERS, LESSEES OR CONTRACTORS - SCHEDULED PERSON OR ORGANIZATION

This endorsement modifies insurance provided under the following:

COMMERCIAL GENERAL LIABILITY COVERAGE PART

#### **SCHEDULE**

Name Of Additional Insured Person(s) Or Organization(s)	Location(s) Of Covered Operations
ANY PERSON OR ORGANIZATION REQUIRED BY A WRITTEN CONTRACT OR AGREEMENT	
Information required to complete this Schedule, if not	t shown above, will be shown in the Declarations.

- A. Section II Who is An insured is amended to include as an additional insured the person(s) or organization(s) shown in the Schedule, but only with respect to liability for "bodily injury", "property damage" or "personal and advertising injury" caused, in whole or in part, by:
  - 1. Your acts or omissions: or
  - The acts or omissions of those acting on your behalf;

in the performance of your ongoing operations for the additional insured(s) at the location(s) designated above.

#### However:

- 1. The insurance afforded to such additional insured only applies to the extent permitted by law; and
- If coverage provided to the additional insured is required by a contract or agreement, the insurance afforded to such additional insured will not be broader than that which you are required by the contract or agreement to provide for such additional insured.

**B.** With respect to the insurance afforded to these additional insureds, the following additional exclusions apply:

This insurance does not apply to "bodily injury" or "property damage" occurring after:

- All work, including materials, parts or equipment furnished in connection with such work, on the project (other than service, maintenance or repairs) to be performed by or on behalf of the additional insured(s) at the location of the covered operations has been completed; or
- 2. That portion of "your work" out of which the injury or damage arises has been put to its intended use by any person or organization other than another contractor or subcontractor engaged in performing operations for a principal as a part of the same project.

- C. With respect to the insurance afforded to these additional insureds, the following is added to Section III Limits Of Insurance:
  - If coverage provided to the additional insured is required by a contract or agreement, the most we will pay on behalf of the additional insured is the amount of insurance:
  - 1. Required by the contract or agreement; or
- 2. Available under the applicable limits of insurance;

whichever is less.

This endorsement shall not increase the applicable limits of insurance.

THIS ENDORSEMENT CHANGES THE POLICY. PLEASE READ IT CAREFULLY.

#### ADDITIONAL INSURED - OWNERS, LESSES OR CONTRACTORS - COMPLETED OPERATIONS

This endorsement modifies insurance provided under the following:

COMMERCIAL GENERAL LIABILITY COVERAGE PART PRODUCTS/COMPLETED OPERATIONS LIABILITY COVERAGE PART

#### **SCHEDULE**

Name Of Additional Insured Person(s) Or Organization(s)	Location And Description Of Completed Operations
ANY PERSON OR ORGANIZATION REQUIRED BY A WRITTEN CONTRACT OR AGREEMENT	ANY LOCATIONS REQUIRED BY A WRITTEN CONTRACT OR AGREEMENT
Information required to complete this Schedule, if no	shown above, will be shown in the Declarations.

A. Section II – Who is An insured is amended to include as an additional insured the person(s) or organization(s) shown in the Schedule, but only with respect to liability for "bodily injury" or "property damage" caused, in whole or in part, by "your work" at the location designated and described in the Schedule of this endorsement performed for that additional insured and included in the "products-completed operations hazard".

#### However:

- The insurance afforded to such additional insured only applies to the extent permitted by law; and
- If coverage provided to the additional insured is required by a contract or agreement, the insurance afforded to such additional insured will not be broader than that which you are required by the contract or agreement to provide for such additional insured.

B. With respect to the insurance afforded to these additional insureds, the following is added to Section III – Limits Of Insurance:

If coverage provided to the additional insured is required by a contract or agreement, the most we will pay on behalf of the additional insured is the amount of insurance:

- 1. Required by the contract or agreement; or
- Available under the applicable limits of insurance;

whichever is less.

This endorsement shall not increase the applicable limits of insurance.



#### FORMAL BID RECOMMENDATION

TITLE: Cardiac Monitors

DATE: 02/20/24 TO: BUYER -Anette Sullivan

FROM: ADMINISTRATION

PLEASE REVIEW ATTACHED BID RESULT. NOTE YOUR RECOMMENDATION FOR AWARD.

FORWARD THIS TRANSMITTAL SHEET TOGETHER WITH BID FILE. RETAIN REQUISITION.

Date: 2/20/24 To: Supervisor Anette Sullivan  List of recommended awards in accordance with the attached summary is shown in column at right. The reason for award to other than low bidder is indicated on the reverse side of this page.  Date:  To: Director  To: Director  From: Supervisor  Concur  Disagree (See Reverse)  Date:  To: Buyer  From: Director  Approved for Award  Hold award pending discussion  Subject to Legislature Approval			
Anette Sullivan  List of recommended awards in accordance with the attached summary is shown in column at right. The reason for award to other than low bidder is indicated on the reverse side of this page.  Date:  To: Director  To: Director  To: Buyer  To: Buyer  To: Buyer  From: Director  Approved for Award  Hold award pending discussion			Bid Results
List of recommended awards in accordance with the attached summary is shown in column at right. The reason for award to other than low bidder is indicated on the reverse side of this page.  Date:  To: Director  To: Buyer  To: Buyer  From: Director  Approved for Award  Hold award pending discussion  Recommendation of an award made to Philips Healthcare as the lowest responsible vendor meeting specs. Bid reviewed and approved by J. O'Melia PD See email attached.  Contract exceptions taken were reviewed & approved by County Attorney on 12/13/23.		Item	Bidder
attached summary is shown in column at right. The reason for award to other than low bidder is indicated on the reverse side of this page.  Bid reviewed and approved by J. O'Melia PD  See email attached.  Contract exceptions taken were reviewed 8 approved by County Attorney on 12/13/23.  Date:  To: Director From: Supervisor  Concur Disagree (See Reverse)  Date:  To: Buyer From: Director Approved for Award  Hold award pending discussion	7 Hotto Gamvati		Recommendation of an award made to
reason for award to other than low bidder is indicated on the reverse side of this page.  Bid reviewed and approved by J. O'Melia PD  See email attached.  Contract exceptions taken were reviewed & approved by County Attorney on 12/13/23.  Date:  To: Director  From: Supervisor  Concur  Disagree (See Reverse)  Date:  To: Buyer  From: Director  Approved for Award  Hold award pending discussion			Philips Healthcare as the
on the reverse side of this page.  See email attached.  Contract exceptions taken were reviewed & approved by County Attorney on 12/13/23.  Date:  To: Director From: Supervisor  Concur Disagree (See Reverse)  Date:  From: Director  Approved for Award  Hold award pending discussion			
Date:  Contract exceptions taken were reviewed & approved by County Attorney on 12/13/23.  Date:  To: Director From: Supervisor  Concur Disagree (See Reverse)  Date:  To: Buyer From: Director Approved for Award  Hold award pending discussion	· · - · · · · · · / / / ~ /		· · · · · · · · · · · · · · · · · · ·
Contract exceptions taken were reviewed & approved by County Attorney on 12/13/23.  Date:  To: Director From: Supervisor  Concur Disagree (See Reverse)  Date:  To: Buyer From: Director Approved for Award  Hold award pending discussion	$\mathcal{A} \mathcal{A} \mathcal{A} \mathcal{A}$		See email attached.
Date:  To: Director From: Supervisor  Concur Disagree (See Reverse)  Date:  To: Buyer From: Director Approved for Award  Hold award pending discussion	Buyer		
To: Director From: Supervisor  Concur Disagree (See Reverse)  Date: From: Director Approved for Award  Hold award pending discussion			
To: Director From: Supervisor  Concur Disagree (See Reverse)  Date: From: Director Approved for Award  Hold award pending discussion			
Concur Disagree (See Reverse)  Date: To: Buyer From: Director Approved for Award  Hold award pending discussion	Date:		
Concur Disagree (See Reverse)  Date: To: Buyer From: Director Approved for Award  Hold award pending discussion	To Director Erom: Supervisor		
To: Buyer From: Director Approved for Award Hold award pending discussion	170. Director 170m. Supervisor		
To: Buyer From: Director Approved for Award Hold award pending discussion	- AUGUSTA PROGRAMMA		
To: Buyer From: Director Approved for Award Hold award pending discussion	Concur Disagree (See Reverse)		
Approved for Award  Hold award pending discussion	Date: Old G		
Approved for Award  Hold award pending discussion	To: Buyer 1 From: Director		
* Mendomann	1 1 2 2 3 7 5 7 1		
. Mendomann	Hold award pending discussion		
Subject to Legislature Approval	- Management		
	Subject to Legislature Approval		
Director	Director		
Laula (Kull)	Loula Ckull		

#### Sullivan, Anette

From:

O'Melia, James < JOMelia@PDCN.ORG>

Sent:

Thursday, August 31, 2023 9:38 AM

To:

Sullivan, Anette

Cc:

Colasurdo, Claudia; EAB SA

Subject:

RE: Phillips Cardiac Monitors

#### Good morning,

After review of the submitted bids for Cardiac Monitors, EAB recommends accepting the lowest bidder which meets all of the requirements. Philips Medical is \$589,000.00 less expensive than the 2<sup>nd</sup> lowest bidder and the 2<sup>nd</sup> lowest bidder did not include subscription to the Philips cloud system which is needed – a cost of \$28,400.00 per year making the difference over \$600,000.00. We are not interested in the alternate product as it does not include all the functions we require as well as it is an end of life unit and would need to be replaced in the very near future. In addition to those reasons it is also close to \$900,000.00 more expensive.

My Contact at Philips is: Ed Mackin ed.mackin@philips.com 914-204-2046

Please let me know if you need further.

Jim



James B. O'Melia, EMT-P Assistant Director Deputy Commanding Officer Emergency Ambulance Bureau Nassau County Police Department

O 516.573.3161 C 516.729.5225 F 516.573.3145 JOMelia@pdcn.org

From: Sullivan, Anette <asullivan1@nassaucountyny.gov>

Sent: Wednesday, August 30, 2023 3:04 PM To: O'Melia, James < JOMelia@PDCN.ORG>

Cc: Colasurdo, Claudia <ccolasurdo@nassaucountyny.gov>

Subject: Phillips Cardiac Monitors

**CAUTION:** This email originated from outside the organization. Do not click links or open attachments unless you recognize the sender and know the content is safe.

Hi James,

Can you please send me your contact info for Phillips and your evaluation of the three cardiac monitor bids?

I am out next week and want to forward it to the County Attorney before I leave.

Thanks Anette

CONFIDENTIALITY NOTICE: This transmission (including any attachments) may contain confidential information, privileged material (including material protected by the attorney-client or other applicable privileges), or constitute non-public information. Any use of this information by anyone other than the intended recipient is prohibited. If you have received this transmission in error, please immediately reply to the sender and delete this information from your system. Use, dissemination, distribution, or reproduction of this transmission by unintended recipients is not authorized and may be unlawful.

OPENED: July 13, 2023 AT 11:00 A.M. BID NO: 46514-07133-127 REG. NO: RQPD23000094 OFFICE OF PURCHASING SUMMARY OF BIDS H METI 25 2 ಬ 123 22 23 19 25 17 5 5 4. ದ <del>...</del> 10 A09 1 YEAR OF SERVICE CO2 PA DURING WARRANTY B04 COMPREHENSIVE ONSITE A12 4 YEARS OF SERVICE (AFTER FIRST YEAR) PHILIPS CONNECTED CARE SERVICE AGREEMENT FOR ALL 50 PHILIPS TEMPUS PRINTER PAPER GRID 110MM (BOX 10) PHILIPS TEMPUS PRO SMARTMOUNT PHILIPS TEMPUS 2-CORE BATTERY CHARGER CABLE-US PHILIPS TEMPUS BATTERY CHARGER PHILIPS TEMPUS LS BATTERY PHILIPS TEMPUS PRO LITHIUM-ION BATTERY PHILIPS TEMPUS NIBP HOSE 8FT PHILIPS TEMPUS REUSABLE NIBP CUFF - ADULT PHILIPS TEMPUS REUASBLE NIBP CUFF - CHILD PHILIPS TEMPUS REUSABLE NIBP CUFF - LARGE ADULT PHILIPS TEMPUS 6-LEAD ECG MODULAR CABLE (AAMI) 8FT PHILIPS TEMPUS 4 LEAD ECG TRUNK CABLE (AAMI) 8FT MASIMO RAINBOW SPCO CBL M-LNCS EMS 25-PIN 4FT TEMPUS PRO UNITS 1 YEAR ONSITE WARRANTY PHILIPS CONNECTED CARE SERVICE AGREEMENT COVERING ALL INTELLISPACE CORSIUM REACHBAK (NA) PHILIPS TEMPUS PRO 3 LEAD ECG CABLE (AAMI) 8FT MASIMOSET SP02 PROBE M-LNCS DCI-P PED 3FT - CLIP MASIMOSET SPO2 PROBE M-LNCS DMI ADT RESUABLE SENSOR MASIMO RAINBOW SPCO PROBE DCI ADULT-CLIP 3FT PHILIPS TEMPUS LS ELECTRODES-PEDIATRIC PHILIPS TEMPUS LS MANUAL DEFIBRILLATOR EMPUS PRO UNITS PHILIPS TEMPUS LS-MANUAL ELECTRODES - ADULT See Trade In Clause, if Interested in an inspection E04 INSEEGO 4G DONGLE KIT PHILIPS TEMPUS PRO CARDIAC MONITOR W/ PRINTER Cardiac Monitors INCLUDE TRADE IN CREDIT FOR 47 MRX UNITS M04 SPCO FACTORY LICENSE CO2 XT & QT REAL TIME LICENSE B73 EMS US PKG7 ARTICLE 2,000 50 50 10 형 150 150 100 7 10 100 ᇹ 60 10 100 QTY UNIT 60 10 8 8 Units Year Units 187840.00 26240.00 568.00 1207.00 447.30 152.65 22,310.65 37.63 184.60 390.50 48.28 52.54 41.18 168.98 276.90 259.15 273.35 0.71 36.92 56.09 233.59 710.00 39.05 34.79 Phillips Health Care 7067.75 1059.00 2709.28 42718.08 24.60 \* 122.18 51.66 51.66 784.74 51.66 178.76 152.52 295.20 127.10· 245.18 1793.34 843.78 71.25 밁 ji, 87.75 S B iπc ij ij Zoll Medical Corporation 4210.00 113.50 1283.50 33080.00 1524.00 1395.00 485.00 820.00 102.00 110.00 353.00 465.00 1102.00 12120.00 785.00 385.00 412.00 98.00 120.00 320.00 98.00 482.00 69.00 62.00 귱 Altima Care Inc. ග 5 DETAILS OF AWARD TO NO. AMOUNT

OFFICE OF PURCHASING   SUMMARY OF BIDS   SUMMA			PRPARED BY		27	26			11 CW #		TITLE	REQ. NO:	BID NO:	OPENED:	SUMMAR	OFFICE C
TERMS   NET   NE			DBY		MASIMO RAINBOW SPCO DCIP PED 3ET _ CLIP	A11 3 YEARS (AFTER FIRST 2 YEARS) B02 UNIT EXCHANGE	TEMPUS LS UNITS	PHILIPS CONNECTED CARE SERVICE AGREEMENT FOR	ı		Cardiac Monitors	): RQPD23000094	46514-07133-127	): July 13 2023 AT 44.00 A M	RY OF BIDS	OF PURCHASING
Units   40560.00   na   2230.00   2230.00   NET   NE							\ \\ \\ \\ \\ \\ \\ \\ \\ \\ \\ \\ \\ \	  -			-					
Phillips Health Care   DETAILS		덮	-	1 Ur		·		1-				···.		_		
Zoll Medical Corporation  2 2 3 4 5 6 7 8 9 10 TONO.  NET				†				SIT.					_	-	_	
Corporation   Altima Care Inc.   DETAILS   AWARD		H			50.00	-		1		Philli Care	ps i	Hea	alth	_	$\frac{1}{2}$	
4 5 6 7 8 9 10 TONO.  NET NET NET NET NET NET		NET I	_					2								
4 5 6 7 8 9 10 TONO.  NET NET NET NET NET NET		NET		1120.00	2230.00			ω	A	dtim	a Ci	are	lno	:.		
6 7 8 9 10 TONO. NET NET NET NET NET		NET					1.									
6 7 8 9 10 TONO. NET NET NET NET NET	2	NEI NEI		+			-		_							
DETALS AWARD 7 8 9 10 TONO. NET NET NET NET		N	-				6	,	·			_		-		
B 9 10 TONO.  NET NET NET NET		·		+			-		_							
DETAILS AWARD 9 10 TONO.		+	+	-		<del></del> -								_		
DETAILS AWARD 10 TO NO.		7	ļ	-			8									
DETAILS AWARD TO NO.							9									
DETAILS OF AWARD TO NO. AMOU	j	Z T T					ð				,	į.				
Z Z							_ .	~	AWARD	DETAILS OF	_ ,	•				

Claudia Colasurdo hereby certifies that the bids listed above were opened at the time and place specified therein and that the above is a correct transcription from all original bids received.

PUBLIC BID OFFICER



Melissa Gallucci
Commissioner of Shared
Services

Melissa Gallucci
Commissioner of Shared
Services

Market

Ma

#### OFFICE OF PURCHASING

1 West Street Mineola, NY 11501 (516) 571-7720 Fax (516) 571-4263

#### AMENDMENT NO. 1 6/19/23

FORMAL SEALED BID NO. 46514-07133-127

FOR:

**Cardiac Monitors** 

ISSUED:

June 15,2023

OPENING:

July 13, 2023

#### TO ALL BIDDERS:

- 1) Line #1 Trade ins are 47 units not 48.
- 2) Line # 24 should include a line for the price per year for the following 4 years after year one.
- 3) All other terms and conditions of the Formal Sealed Bid to remain unchanged.
- 4) A copy of this Amendment must be signed by the Bidder and included with the bid.

Meuric Calacurata

Technical Coordinator

Date & Sign\_\_\_\_\_

	RULES COMMITTEE 04.15.2024
1	NOBES COMMITTEE 04.13.2024
2	NASSAU COUNTY LEGISLATURE
3	
4	COMMITTEES MEETING
5	
6	****
7	HOWARD KOPEL
8	PRESIDING OFFICER
9	***
10	CHAIRMAN
11	
12	*****
13	RULES COMMITTEE
14	
15	County Executive and Legislative Building
16	1550 Franklin Avenue
17	Mineola, New York
18	
19	*****
20	
21	Monday, April 15, 2024
22	1:43 p.m.
23	
24	TAKEN BY: KAREN LORENZO, OFFICIAL COURT REPORTER
25	

\_\_\_\_\_\_TOP KEY COURT REPORTING, INC. (516)414-3516 \_\_\_\_\_1 \_\_

1	RULES COMMITTEE 04.15.2024
1	
2	APPEARANCES
3	
4	CHAIRMAN HOWARD KOPEL
5	VICE CHAIRMAN THOMAS MCKEVITT
6	LEGISLATOR JOHN FERRETTI (EXCUSED)
7	LEGISLATOR JOHN GIUFFRE (SUB)
8	LEGISLATOR JAMES KENNEDY
9	LEGISLATOR DELIA DERIGGI-WHITTON
10	LEGISLATOR SIELA BYNOE
11	LEGISLATOR ARNOLD DRUCKER
12	****
13	MICHAEL PULITZER Clerk of the Legislature
14	
15	
16	
17	
18	
19	
20	
21	
22	

 $\underline{\hspace{0.1cm}}$ TOP KEY COURT REPORTING, INC. (516)414-3516  $\underline{\hspace{0.1cm}}$ 2 =

1	RULES COMMITTEE 04.15.2024	
1	ROLES COMMITTED 04.13.2024	
1		
2	CHAIRMAN KOPEL: We're now going to	
3	have a very brief Rules Committee	
4	meeting. We have a couple of items we	
5	need to deal with.	
6	Mr. Pulitzer, would you please call	
7	the roll?	
8	CLERK PULITZER: Thank you,	
9	Presiding Officer. Rules Committee:	
10	Legislator Arnold Drucker?	
11	LEGISLATOR DRUCKER: Here.	
12	CLERK PULITZER: Legislator Siela	
13	Bynoe?	
14	LEGISLATOR BYNOE: Here.	
15	CLERK PULITZER: Ranking member	
16	Delia DeRiggi-Whitton?	
17	LEGISLATOR DERIGGI-WHITTON: Here.	
18	CLERK PULITZER: Legislator John	
19	Giuffre?	
20	CHAIRMAN GIUFFRE: Here.	
21	CLERK PULITZER: Legislator James	
22	Kennedy?	
23	LEGISLATOR KENNEDY: Here.	
24	CLERK PULITZER: Vice Chairman	
25	Thomas McKevitt?	

2

3

5 6

8

10

11 12

13

14

15

16

17 18

19

20 21

22

23

2.4

25

LEGISLATOR MCKEVITT: Here.

CLERK PULITZER: Chairman Howard Kopel.

CHAIRMAN KOPEL: Here.

CLERK PULITZER: We have a quorum,

sir.

CHAIRMAN KOPEL: Thank you.

We have two items. First is Item A15, and that is a resolution authorizing Commissioner of Shared Services to award a purchase order between the County of Nassau and Philips Healthcare.

Motion on that by Mr. McKevitt, seconded by Mr. Kennedy.

INSPECTOR FIELD: Good afternoon, William Field, Inspector with the Police Department.

Item A15-2024 is a request to authorize an award of purchase order for cardiac monitors to the Nassau County Police Department's Emergency Ambulance Bureau. The maximum amount authorized under this purchase order is \$2,042,986.25. It is capital funded. The

/

vendor with the lowest responsible bid meeting specifications is Philips
Healthcare.

CHAIRMAN KOPEL: Okay. Any questions?

LEGISLATOR DRUCKER: Howard, excuse me. Thank you, Presiding Officer.

I know this was not within your purview, but I've been reading or hearing a lot about this Philips Healthcare recently with regard to the recall of CPAP machines. The backup also indicates that there's a little bit of a checkered past of Philips. I know this is not within your jurisdiction, but was there any deliberation or thought given to this particular vendor? Maybe someone from the administration might be able to answer that.

MR. CLEARY: Thank you. Robert
Cleary Chief Procurement and Compliance
Officer.

The information that was provided, the information that we found, involves

products that have nothing to do with this particular procurement and parts of the company that have nothing to do with this particular procurement. So we found that they were not germane for this particular issue. And this vendor is responsible for this particular product and this service.

Yes. There is no question that

Philips, the the larger corporation,

certainly has had some issues in China,

had some issues with CPAPs and

defibrillators and what have you, but not

with the products that we're buying for

this particular contract and also not

with this particular branch of the

company.

LEGISLATOR DRUCKER: That's great.

Listen nothing more important the having the Police Department have more than the resources that they need to save lives.

So I'm all for it. But I just want to make sure that due diligence was exercised with regard to the vendor and

RULES COMMITTEE 04.15.2024

1	
2	you know, that you guys had both eyes
3	open on this.
4	MR. CLEARY: Absolutely.
5	LEGISLATOR DRUCKER: Thank you.
6	CHAIRMAN KOPEL: Okay. Anyone else?
7	(Whereupon, no verbal
8	response.)
9	CHAIRMAN KOPEL: Okay. Hearing none.
10	All those in favor, please say,
11	"Aye".
12	(Whereupon, all members of
13	the Rules Committee respond in
14	favor with, "Aye".)
15	CHAIRMAN KOPEL: Any opposed?
16	(Whereupon, no verbal
17	response.)
18	CHAIRMAN KOPEL: That item is
19	unanimous.
20	
21	****
22	
23	
24	
25	

\_\_\_\_\_TOP KEY COURT REPORTING, INC. (516)414-3516 \_\_\_\_\_\_7 =

2

3

5

6

8

10

11

12

13 14

15

16

17

18

19

20

21

22

23

2.4

25

CHAIRMAN KOPEL: All right, the next item is 80 of 24, which is determination pursuant to the State Environmental Quality Review Act authorizing execution of a storage space license agreement between Nassau County as tenant and 1001 Realty for the District Attorney's Office.

That motion is made by Mr. McKevitt, seconded by ranking member DeRiggi-Whitton.

MR. K. WALSH: Good afternoon, Legislators. Kevin Walsh, Office of Real Estate Services.

This is a new lease for the District Attorney's Office for storage of their files. It is a five year lease with two five year renewals. We will be relocating the District Attorney's file storage from Cooper Street, which used to share a space with the former office of TPVA to 1001 Franklin Avenue in the lower level, which is actually savings to the County.

/

It would be less rent and also less operating expense.

Any questions?

LEGISLATOR DRUCKER: Hi, Kevin. How are you?

MR. K. WALSH: Good afternoon, Legislator.

LEGISLATOR DRUCKER: Good afternoon.

Just a quick question: The necessity of the retention of these files is pursuant to law?

MR. K. WALSH: Correct. Obviously, today things are more digitized. The County of Nassau, throughout New York State, the Cities, run into the same issue and very aware of this. They have to maintain many files for at least 25 years. I actually have colleagues in the DA who could even give you more specifics. Some files to be kept forever, I think. So obviously we're trying to find a cost effective option, which is a challenge because as you're probably aware, industrial space is the most in

2

3

5

6

8

10

11

12

13

14

15

16

17

18

19

20 21

22

23

2.4

25

demand. Especially since the pandemic.

You know, everybody's looking, the Amazon type services and things like that. So fortunately, we found something in one of the office buildings here on Franklin, which is actually very convenient because the DAs have significant offices at 262 Country Road and in Hempstead. So the nice thing is it's kind of in between both. So this is a very good option.

LEGISLATOR DRUCKER: Okay. Thank you, Kevin.

> CHAIRMAN KOPEL: Anyone else? LEGISLATOR BYNOE: Thank you.

I'm not going to ask that you respond on the record, but I'm just going to state that I hope that this is an extremely secure location and that it has 24 hour security, given the nature of those files and the impacts for not being able to maintain them. So I hope we studied wisely. Thank you.

MR. K. WALSH: That's understood. Thanks, Legislator.

RULES COMMITTEE 04.15.2024 CHAIRMAN KOPEL: All those in favor, please say, "Aye". (Whereupon, all members of the Rules Committee respond in favor with, "Aye".) CHAIRMAN KOPEL: Any opposed? (Whereupon, no verbal response.) CHAIRMAN KOPEL: That item is unanimous. \*\*\*\*\* 

 $\underline{\hspace{0.1cm}}$ TOP KEY COURT REPORTING, INC. (516)414-3516  $\underline{\hspace{0.1cm}}$ 11  $\underline{\hspace{0.1cm}}$ 

	RULES COMMITTEE 04.15.2024
1	
2	CHAIRMAN KOPEL: There are no more
3	items on the Agenda.
4	Legislator Giuffre moves to adjourn,
5	Legislator McKevitt seconds.
6	All those in favor of adjourning the
7	Rules Committee, please say, "Aye".
8	(Whereupon, all members of
9	the Rules Committee respond in
10	favor with, "Aye".)
11	CHAIRMAN KOPEL: Any opposed?
12	(Whereupon, no verbal
13	response.)
14	CHAIRMAN KOPEL: We are adjourned.
15	Thank you.
16	
17	(Whereupon, the Rules
18	Committee is adjourned, 1:50
19	p.m.)
20	
21	
22	
23	
24	
25	
	1 <b>5</b>

	RULES COMMITTEE 04.15.2024
1	
2	CERTIFICATE
3	
4	STATE OF NEW YORK )
5	: SS.:
6	COUNTY OF NASSAU )
7	
8	I, KAREN LORENZO, a Notary Public
9	for and within the State of New York, do
10	hereby certify:
11	That the above is a correct
12	transcription of my stenographic notes.
13	IN WITNESS WHEREOF, I have hereunto
14	set my hand this 15th day of April, 2024.
15	
16	<u>Karen Lorenzo</u>
17	Karen Lorenzo
18	
19	
20	
21	
22	
	II

\_\_\_TOP KEY COURT REPORTING, INC. (516)414-3516 \_\_\_\_\_13 \_\_

	RULES COMMITT	TEE 04.15.2024	
\$	12:6	В	<b>Chief</b> <sub>[1]</sub> - 5:22
\$2,042,986.25[1]	administration	<b>backup</b> [1] - 5:13	<b>China</b> [1] - 6:12
- 4:25	[1] - 5:19	-	<b>Cities</b> [1] - 9:16
- 4.25	afternoon [4] -	<b>between</b> [3] - 4:12,	CLEARY <sub>[2]</sub> -
1	4:16, 8:14, 9:7,	8:8, 10:10	5:21, 7:4
1001 0.0 0.04	9:9	<b>bid</b> <sub>[1]</sub> - 5:2	Cleary [1] - 5:22
<b>1001</b> <sub>[2]</sub> - 8:8, 8:24	<b>Agenda</b> [1] - 12:3	<b>bit</b> [1] - 5:14	Clerk <sub>[1]</sub> - 2:13
<b>15</b> <sub>[1]</sub> - 1:21	agreement <sub>[1]</sub> -	<b>branch</b> <sub>[1]</sub> - 6:17	<b>CLERK</b> <sub>[8]</sub> - 3:8,
<b>1550</b> <sub>[1]</sub> - 1:16	8:7	<b>brief</b> [1] - 3:3	3:12, 3:15, 3:18,
<b>15th</b> <sub>[1]</sub> - 13:14	<b>Amazon</b> <sub>[1]</sub> - 10:3	Building [1] - 1:15	3:21, 3:24, 4:3,
<b>1:43</b> <sub>[1]</sub> - 1:22	Ambulance [1] -	buildings[1] -	4:6
<b>1:50</b> [1] - 12:18	4:22	10:6	colleagues [1] -
	amount <sub>[1]</sub> - 4:23	<b>Bureau</b> [1] - 4:23	9:19
2	<b>answer</b> [1] - 5:19	<b>buying</b> [1] - 6:15	Commissioner
<b>2024</b> <sub>[2]</sub> - 1:21,	<b>April</b> [2] - 1:21,	<b>BY</b> [1] - 1:24	[1] - 4:11
13:14	13:14	<b>Bynoe</b> [1] - 3:13	
<b>24</b> <sub>[2]</sub> - 8:4, 10:20	<b>Arnold</b> [1] - 3:10	<b>BYNOE</b> [3] - 2:10,	1:13
<b>25</b> <sub>[1]</sub> - 9:18	<b>ARNOLD</b> <sub>[1]</sub> - 2:11	3:14, 10:15	Committee [7] -
<b>262</b> <sub>[1]</sub> - 10:8	Attorney's [3] -		3:3, 3:9, 7:13,
	8:9, 8:18, 8:21	С	11:5, 12:7, 12:9,
8	authorize[1] -	capital <sub>[1]</sub> - 4:25	12:18
<b>80</b> <sub>[1]</sub> - 8:4	4:20	<b>cardiac</b> <sub>[1]</sub> - 4:21	
0.014	authorized [1] -	certainly [1] - 6:12	- 1:4
Α	4:23	<b>certify</b> <sub>[1]</sub> - 13:10	<b>company</b> [2] - 6:4,
<b>A15</b> <sub>[1]</sub> - 4:10	authorizing [2] -	_	6:18
A15-2024 <sub>[1]</sub> -	4:10, 8:6	<b>CHAIRMAN</b> <sub>[20]</sub> - 1:10, 2:4, 2:5, 3:2,	Compliance [1] -
4:19	<b>Avenue</b> [2] - 1:16,	3:20, 4:5, 4:8, 5:5,	5:22
	8:24	7:6, 7:9, 7:15,	<b>contract</b> [1] - 6:16
<b>able</b> [2] - 5:19, 10:22	award <sub>[2]</sub> - 4:11,	7:18, 8:3, 10:14,	convenient[1] -
Absolutely <sub>[1]</sub> -	4:20	11:2, 11:7, 11:10,	10:7
7:4	aware <sub>[2]</sub> - 9:17,	12:2, 12:11, 12:14	Cooper <sub>[1]</sub> - 8:22
Act <sub>[1]</sub> - 8:6	9:25	Chairman [2] -	corporation[1] -
	<b>Aye"</b> [6] - 7:11,	3:24, 4:3	6:11
adjourn <sub>[1]</sub> - 12:4	7:14, 11:3, 11:6,	challenge [1] -	<b>correct</b> <sub>[1]</sub> - 13:11
adjourned [2] -	12:7, 12:10	9:24	<b>Correct</b> <sub>[1]</sub> - 9:13
12:14, 12:18		checkered [1] -	cost <sub>[1]</sub> - 9:23
adjourning ্য -		5:14	<b>Country</b> [1] - 10:9
TO	DP KEY COURT REPORTI	∎ NG, INC. (516)414-35	

	RULES COMMITT	TEE 04.15.2024	
<b>COUNTY</b> [2] - 1:2,	- 8:4	F	4:13, 5:4, 5:11
13:6	digitized [1] - 9:14	<b>f</b>	<b>hearing</b> [1] - 5:10
<b>County</b> [6] - 1:15,	diligence[1] -	<b>favor</b> [6] - 7:10,	<b>Hearing</b> [1] - 7:9
4:12, 4:21, 8:8,	6:24	7:14, 11:2, 11:6,	Hempstead [1] -
8:25, 9:15	<b>District</b> [3] - 8:9,	12:6, 12:10	10:9
<b>couple</b> [1] - 3:4	8:17, 8:21	FERRETTI <sub>[1]</sub> -	<b>hereby</b> [1] - 13:10
COURT <sub>[1]</sub> - 1:24	DRUCKER [8] -	2:6	hereunto <sub>™</sub> -
<b>CPAP</b> <sub>[1]</sub> - 5:13	2:11, 3:11, 5:7,	<b>FIELD</b> <sub>[1]</sub> - 4:16	13:13
<b>CPAPs</b> <sub>[1]</sub> - 6:13	6:19, 7:5, 9:5, 9:9,	Field [1] - 4:17	<b>Hi</b> [1] - 9:5
	10:12	file [1] - 8:21	hope <sub>[2]</sub> - 10:18,
D	<b>Drucker</b> <sub>[1]</sub> - 3:10	<b>files</b> <sub>[5]</sub> - 8:19,	10:22
<b>DA</b> <sub>[1]</sub> - 9:20	<b>due</b> [1] - 6:24	9:11, 9:18, 9:21,	hour <sub>[1]</sub> - 10:20
<b>DAs</b> <sub>[1]</sub> - 9.20		10:21	Howard [2] - 4:3,
	E	First <sub>[1]</sub> - 4:9	5:7
deal <sub>[1]</sub> - 3:5	<b>effective</b> [1] - 9:23	<b>five</b> [2] - 8:19, 8:20	HOWARD <sub>[2]</sub> -
defibrillators [1] -	Emergency <sub>[1]</sub> -	<b>forever</b> [1] - 9:21	1:7, 2:4
6:14 DELIA 0:0	4:22	<b>former</b> [1] - 8:23	, 2
<b>DELIA</b> [1] - 2:9	Environmental	fortunately [1] -	I
<b>Delia</b> <sub>[1]</sub> - 3:16	[1] - 8:5	10:5	impacts <sub>[1]</sub> - 10:21
deliberation [1] -	Especially <sub>[1]</sub> -	Franklin [3] - 1:16,	important <sub>[1]</sub> -
5:17	10:2	8:24, 10:6	6:20
<b>demand</b> <sub>[1]</sub> - 10:2	<b>Estate</b> [1] - 8:16	<b>funded</b> [1] - 4:25	IN <sub>[1]</sub> - 13:13
Department <sub>[2]</sub> -	<b>excuse</b> [1] - 5:7	G	indicates <sub>m</sub> -
4:18, 6:21	EXCUSED [1] -	G	5:13
Department's [1]	2:6	<b>germane</b> [1] - 6:6	industrial <sub>[1]</sub> -
- 4:22	execution [1] - 8:6	<b>Giuffre</b> [2] - 3:19,	9:25
<b>DERIGGI</b> <sub>[2]</sub> - 2:9,	Executive [1] -	12:4	information [2] -
3:17	1:15	<b>GIUFFRE</b> [2] - 2:7,	5:24, 5:25
<b>DeRiggi</b> <sub>[2]</sub> - 3:16,	exercised [1] -	3:20	INSPECTOR <sub>[1]</sub> -
8:13 DEDICCI	6:25	<b>given</b> [2] - 5:17,	4:16
DERIGGI-	<b>expense</b> [1] - 9:3	10:20	Inspector <sub>[1]</sub> -
WHITTON [2] -	extremely <sub>[1]</sub> -	<b>great</b> [1] - 6:19	4:17
2:9, 3:17	10:19	<b>guys</b> [1] - 7:2	involves <sub>[1]</sub> - 5:25
DeRiggi-	<b>eyes</b> [1] - 7:2	Н	issue <sub>[2]</sub> - 6:7, 9:17
<b>Whitton</b> [2] - 3:16, 8:13		П	issues <sub>[2]</sub> - 6:12,
determination <sub>[1]</sub>		<b>hand</b> <sub>[1]</sub> - 13:14	6:13
		Healthcare [3] -	
TO	■ )P KEY COURT REPORTI:	■ NG, INC. (516)414-35	16

RULES COMMITTEE 04.15.2024 13:16, 13:17 N item [3] - 7:18, 8:4, lower [1] - 8:24 11:10 **Nassau** [4] - 4:13, larger<sub>[1]</sub> - 6:11 **lowest**[1] - 5:2 **Item**<sub>[2]</sub> - 4:9, 4:19 4:21, 8:8, 9:15 law [1] - 9:12 items [3] - 3:4, 4:9, **NASSAU**<sub>[2]</sub> - 1:2, М lease [2] - 8:17. 12:3 13:6 8:19 machines [1] -J **nature** m - 10:20 **least**[1] - 9:18 5:13 necessity m -Legislative [1] -**James** 111 - 3:21 maintain<sub>[2]</sub> -9:11 1:15 9:18, 10:22 **JAMES** [1] - 2:8 **need**<sub>[2]</sub> - 3:5, 6:22 Legislator 181 maximum<sub>[1]</sub> -**John** [1] - 3:18 **New** [3] - 1:17, 3:10, 3:12, 3:18, 4:23 **JOHN**<sub>[2]</sub> - 2:6, 2:7 3:21, 9:8, 10:25, 9:15, 13:9 MCKEVITT [2] jurisdiction [1] -12:4, 12:5 **new**<sub>[1]</sub> - 8:17 2:5, 4:2 5:16 **LEGISLATOR** [18] **NEW**<sub>[1]</sub> - 13:4 McKevitt [4] -- 2:6, 2:7, 2:8, **next**<sub>[1]</sub> - 8:3 K 3:25, 4:14, 8:11, 2:9, 2:10, 2:11, **nice**[1] - 10:10 12:5 **KAREN**<sub>[2]</sub> - 1:24, 3:11, 3:14, 3:17, **MEETING** 11:4 **none** [1] - 7:9 3:23, 4:2, 5:7, 13:8 **Notary** [1] - 13:8 meeting<sub>[2]</sub> - 3:4, 6:19, 7:5, 9:5, 9:9, **Karen** [2] - 13:16, 5:3 **notes** [1] - 13:12 10:12, 10:15 13:17 member<sub>[2]</sub> - 3:15, **nothing** [3] - 6:2, Legislators m -Kennedy [2] -8:12 8:15 6:4, 6:20 3:22, 4:15 members [3] -LEGISLATURE KENNEDY [2] -7:12, 11:4, 12:8 [1] - 1:2 2:8, 3:23 MICHAEL [1] -Legislature [1] -Obviously [1] **kept**<sub>[1]</sub> - 9:21 2:13 2:13 9:13 **Kevin** [3] - 8:15, **might**<sub>[1]</sub> - 5:19 less<sub>[2]</sub> - 9:2 obviously [1] -9:5, 10:13 **Mineola**[1] - 1:17 **level** [1] - 8:24 9:22 **kind**<sub>[1]</sub> - 10:10 **Monday** [1] - 1:21 **OF**<sub>[2]</sub> - 13:4, 13:6 license [1] - 8:7 Kopel [1] - 4:4 **monitors** [1] - 4:21 office [2] - 8:23, listen<sub>[1]</sub> - 6:20 **KOPEL** [18] - 1:7, 10:6 **most**<sub>[1]</sub> - 9:25 lives [1] - 6:22 2:4, 3:2, 4:5, 4:8, Office [3] - 8:10, motion<sub>[2]</sub> - 4:14, location [1] -5:5, 7:6, 7:9, 7:15, 8:15, 8:18 8:11 7:18, 8:3, 10:14, 10:19 Officer<sub>[3]</sub> - 3:9, 11:2, 11:7, 11:10, **looking** [1] - 10:3 moves [1] - 12:4 5:8, 5:23 12:2, 12:11, 12:14 **MR**<sub>[6]</sub> - 5:21, 7:4, LORENZO [2] -OFFICER<sub>[1]</sub> - 1:8 8:14, 9:7, 9:13, 1:24, 13:8 **offices** [1] - 10:8 10:24 Lorenzo [2] -

TOP KEY COURT REPORTING, INC. (516)414-3516

RULES COMMITTEE 04.15.2024 OFFICIAL<sub>[1]</sub> -6:15 1:24 **share** [1] - 8:22 **provided** [1] - 5:24 **request**<sub>[1]</sub> - 4:19 1:24 **Shared** 111 - 4:11 one [1] - 10:5 **Public**<sub>[1]</sub> - 13:8 resolution m -**SIELA**<sub>[1]</sub> - 2:10 4:10 open<sub>[1]</sub> - 7:3 PULITZER [9] -**Siela**<sub>[1]</sub> - 3:12 2:13, 3:8, 3:12, resources [1] **operating**<sub>[1]</sub> - 9:3 significant<sub>[1]</sub> -3:15, 3:18, 3:21, 6:22 opposed [3] -10:8 3:24, 4:3, 4:6 respond [4] - 7:13, 7:15, 11:7, 12:11 someone [1] -**Pulitzer** [1] - 3:6 10:17, 11:5, 12:9 option<sub>[2]</sub> - 9:23, 5:18 purchase [3] response [4] - 7:8, 10:11 **space** [3] - 8:7, 4:12, 4:20, 4:24 7:17, 11:9, 12:13 order<sub>[3]</sub> - 4:12, 8:23, 9:25 pursuant [2] - 8:5, responsible [2] -4:20, 4:24 specifications [1] 9:12 5:2, 6:8 - 5:3 Ρ **retention**[1] - 9:11 **purview** [1] - 5:10 specifics [1] - 9:21 **Review** [1] - 8:6 **p.m**<sub>[2]</sub> - 1:22, **SS**<sub>[1]</sub> - 13:5 Q **Road**<sub>[1]</sub> - 10:9 12:19 **State** [3] - 8:5, **Quality**<sub>[1]</sub> - 8:6 **Robert** [1] - 5:21 pandemic [1] -9:16, 13:9 10:2 questions [2] **roll** [1] - 3:7 **state**<sub>[1]</sub> - 10:18 5:6, 9:4 particular [7] -**RULES**<sub>[1]</sub> - 1:13 **STATE** [1] - 13:4 5:18, 6:3, 6:5, 6:7, **quick**<sub>[1]</sub> - 9:10 **Rules**<sub>[7]</sub> - 3:3, 3:9, stenographic m 6:8, 6:16, 6:17 **quorum**<sub>[1]</sub> - 4:6 7:13, 11:5, 12:7, - 13:12 parts [1] - 6:3 12:9, 12:17 **storage** [3] - 8:7, R **past**<sub>[1]</sub> - 5:15 **run**<sub>[1]</sub> - 9:16 8:18, 8:21 Philips [5] - 4:13, ranking<sub>[1]</sub> - 8:12 **Street** [1] - 8:22 S 5:3, 5:11, 5:15, **Ranking** [1] - 3:15 **studied** [1] - 10:23 6:11 **save** [1] - 6:22 **reading** [1] - 5:10 **SUB**<sub>[1]</sub> - 2:7 **Police** [3] - 4:17, **savings** [1] - 8:25 **Real**<sub>[1]</sub> - 8:15 4:22, 6:21 Т seconded [2] -**Realty**<sub>[1]</sub> - 8:9 PRESIDING [1] -4:15, 8:12 **recently**[1] - 5:12 **TAKEN**<sub>[1]</sub> - 1:24 1:8 **seconds**<sub>[1]</sub> - 12:5 record<sub>[1]</sub> - 10:17 tenant<sub>[1]</sub> - 8:8 Presiding [2] **secure**<sub>[1]</sub> - 10:19 **regard** [2] - 5:12, **THOMAS**<sub>[1]</sub> - 2:5 3:9, 5:8 **security**<sub>[1]</sub> - 10:20 6:25 **Thomas** [1] - 3:25 Procurement [1] **service** 111 - 6:9 relocating [1] throughout<sub>[1]</sub> -5:22 8:20 services m - 10:4 9:15 procurement<sub>[2]</sub> renewals [1] - 8:20 Services [2] **today** [1] - 9:14 6:3, 6:5 rent<sub>[1]</sub> - 9:2 4:11, 8:16 **TPVA**[1] - 8:23 **product**<sub>[1]</sub> - 6:8 **set**<sub>[1]</sub> - 13:14 REPORTER [1] **products** [2] - 6:2, transcription [1] -

TOP KEY COURT REPORTING, INC. (516)414-3516

RULES COMMITTEE 04.15.2024

13:12 **trying**<sub>[1]</sub> - 9:22 **two**<sub>[2]</sub> - 4:9, 8:19 **type**<sub>[1]</sub> - 10:4

## U

unanimous<sub>[2]</sub> - 7:19, 11:11 under<sub>[1]</sub> - 4:24 understood<sub>[1]</sub> - 10:24

## V

vendor<sub>[4]</sub> - 5:2, 5:18, 6:7, 6:25 verbal<sub>[4]</sub> - 7:7, 7:16, 11:8, 12:12 Vice<sub>[1]</sub> - 3:24 VICE<sub>[1]</sub> - 2:5

## W

WALSH [4] - 8:14, 9:7, 9:13, 10:24 Walsh [1] - 8:15 WHEREOF [1] -13:13 WHITTON [2] -2:9, 3:17 Whitton [2] - 3:16, 8:13 William [1] - 4:17 wisely [1] - 10:23 WITNESS [1] -13:13

## Υ

year<sub>[2]</sub> - 8:19, 8:20 years<sub>[1]</sub> - 9:19 YORK<sub>[1]</sub> - 13:4 York<sub>[3]</sub> - 1:17, 9:15, 13:9

TOP KEY COURT REPORTING, INC. (516)414-3516